Delaware River Basin Commission

Presented to the DRBC Water Management Advisory Committee on February 23, 2017. Contents should not be published or reposted in whole or in part without the permission of DRBC.


Water Utility Auditing in the Delaware River Basin

Kent Barr Water Resource Planner

February 23, 2017 Water Management Advisory Committee









Water Utility Auditing and Water Use Trends in the Delaware River Basin

Today's talk will cover...

- The DRBC water audit
 - Brief history
 - Program Results from CY2014



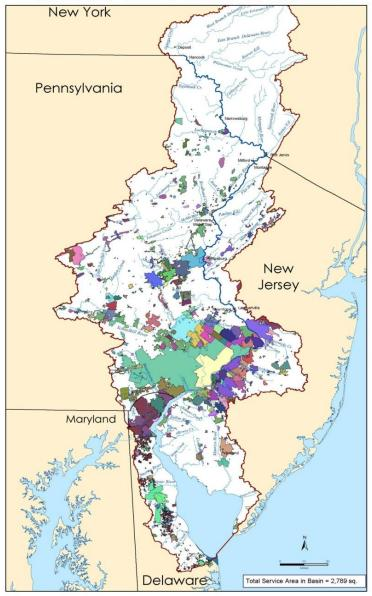
DRBC Water Audit Program: What is it?

The purpose of DRBC's water audit program is to track how efficiently water is moved from its source to the customer (within a public water supply system) and to ensure that systems quantify and are accountable for water losses.



Public Water Supply Service Area in the Delaware River Basin

Water Service Areas in the Delaware River Basin



Presented to the DRBC Water Management Advisory Committee on February 23, 2017. Contents should not be published or reposted in whole or in part without the permission of DRBC.

Total PWS withdrawals:

~850 MGD

- 2nd largest water use sector in the Basin
- Approx. 21% of Basin covered by service area
- Serve 6.7 million customers (80% of basin residents)
- Approx. 306 systems subject to Water Audit Requirement

History of DRBC Water Conservation Regulations

1986: Source & Service Metering

1987: Leak Detection & Repair (UFW)

1988: Conservation Plumbing Standards

1992: Water Conservation Pricing

2006-9: Water Loss Accountability (Committee)

2009-11: "Water Audit" Rule/Outreach

2012: First year for new water audit format

2013: First water audit reports due



DRBC Rule Change

Presented to the DRBC Water Management Advisory Committee on February 23, 2017. Contents should not be published or reposted in whole or in part without the permission of DRBC.

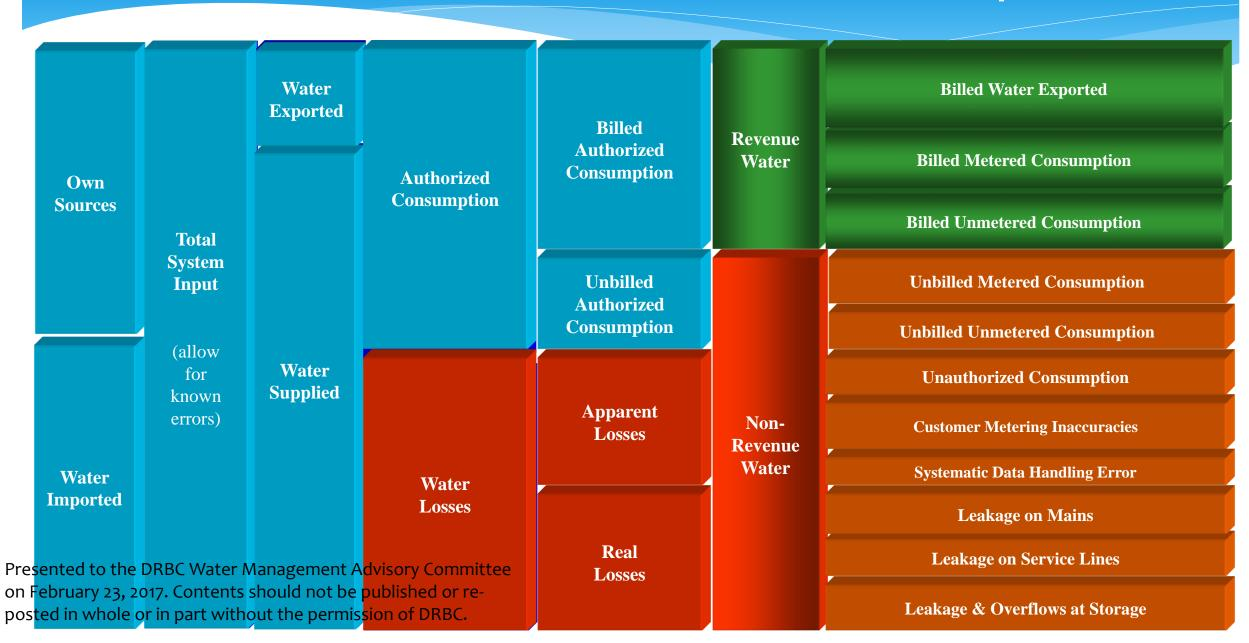


IWA/AWWA Water Audit
Methodology





IWA/AWWA Water Audit Components



Benefits of the IWA/AWWA Water Audit Methodology

Presented to the DRBC Water Management Advisory Committee on February 23, 2017. Contents should not be published or reposted in whole or in part without the permission of DRBC.

• UFW:

- Vague / inconsistent definitions / value
- Negative UFW values reported!?
- AWWA Method:
 - Best Practice Approach
 - Standardized definitions / terminology
 - Meaningful indicators (ILI, gpd/conn)
 - Real losses vs apparent losses
- Better Indicators = better water management






AWWA Resources / Software

Presented to the DRBC Water Management Advisory Committee on February 23, 2017. Contents should not be published or reposted in whole or in part without the permission of DRBC.

- M36 Water Audit manual
- Free interactive audit software available
 - DRBC provided a key role in software design and development
- Data grading capability assesses the validity of the input data
- Instructions, definitions provided in software

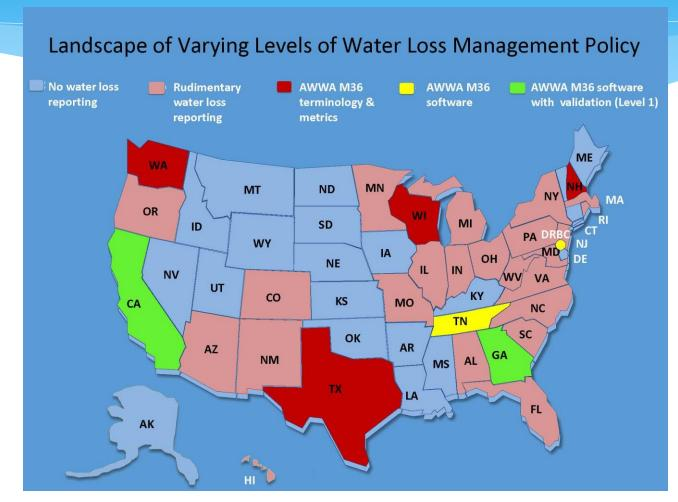
www.awwa.org



Â	AV	WA Free Wat Reporting	ter Audit S Workshee					Cos	V American Water Wo Synght © 2014, All F	/AS v5.0 rks Associat lights Reser
Click to access definition Click to add a comment	Water Audit Report for: Reporting Year:		Department 2013 - 12/2013]	
	elow. Where available, metered values sh onent (n/a or 1-10) using the drop-down lis All volume	st to the left of the inpu	t cell. Hover the r						in the accuracy of	d .
To select the correct data grading for each input, determine the highest grade where the utility meets or exceeds <u>all</u> criteria for that grade and all grades below it.						Master Meter Error Adjustments				-
VATER SUPPLIED		<	 Enter grading 	in column 'E' and 'J'	>	Pent:			Value:	
	Volume from own sources:	. 7 7	87,417.500	MG/Yr	10		0	•	1,304.420	MG/Yr
	Water imported:	1 n/a	0.000	MG/Yr		1		0		MG/Yr
	Water exported:	+ 7 10	5,402.000	MG/Yr	10	1	0	•	-82.580	MG/Yr
					Ent	ter negativ	ve % o	or valu	e for under-reg	istration
	WATER SUPPLIED:		80,628.500	MG/Yr	Ent	ter positiv	e % o	r valu	e for over-regist	ration
								1241	17.0011/2/2	-
UTHORIZED CONSUMPTION	Billed metered:		49.907.000						ck here:	
	Billed metered:	+ 2 n/a							help using option trons below	
	Unbilled metered:	+ 2 n/a		MG/Yr MG/Yr		Pont:		-	Value:	
	Unbilled metered: Unbilled unmetered:	. 7 8				PCIII.	10	_	1.959.000	
			1,959.000				IV	•	1,959.000	MG/Yr
	Unbilled Unmetered volume enter	ed is greater than th	e recommended	default value			•	110-	e buttons to selec	
	AUTHORIZED CONSUMPTION:	2	51,866.000	MG/Yr			l.		rcentage of wate supplied OR	
VATER LOSSES (Water Suppli			51,866.000 28,762.500	E CONTROL	_		1.,			
	AUTHORIZED CONSUMPTION:	2		E CONTROL	<u>-</u> 38	Dent	1		supplied OR value	
WATER LOSSES (Water Suppli				MG/Yr	 38	Pent:	10		supplied OR	MGYY

Water Loss – National Perspective

- * DRBC, California, Georgia and Tennessee all require annual water audits using AWWA M36 software
- * California and Georgia also conduct validation



Water Audit Data Analysis: CY2014 Results for the Delaware River Basin...

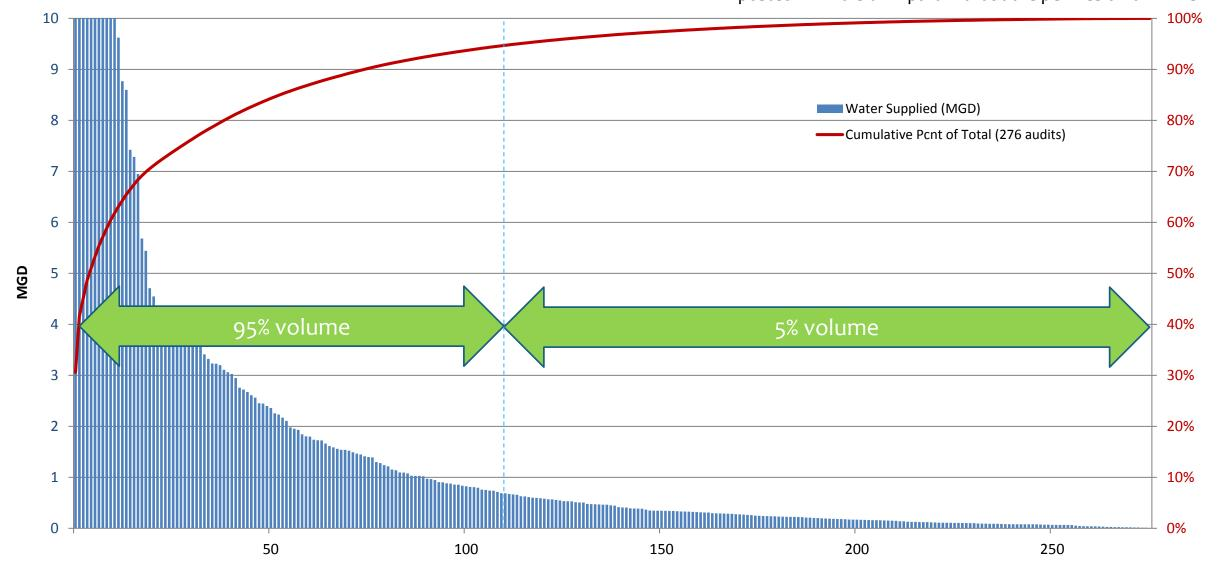






Water Supplied in CY2014 – DRB

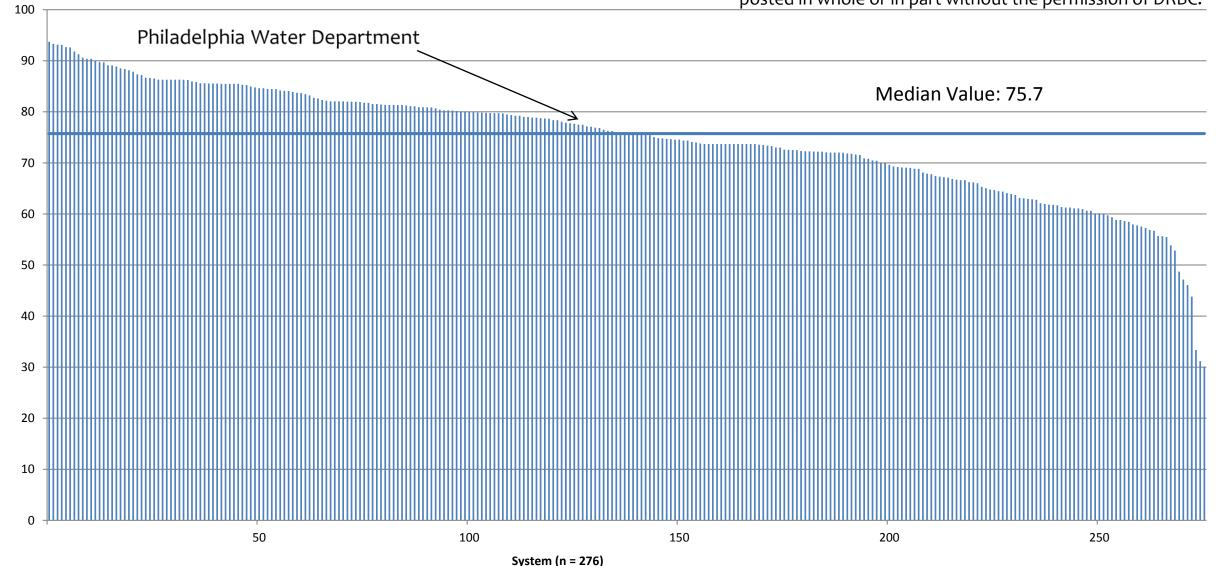
(MGD)





Water Audit Data Validity Score

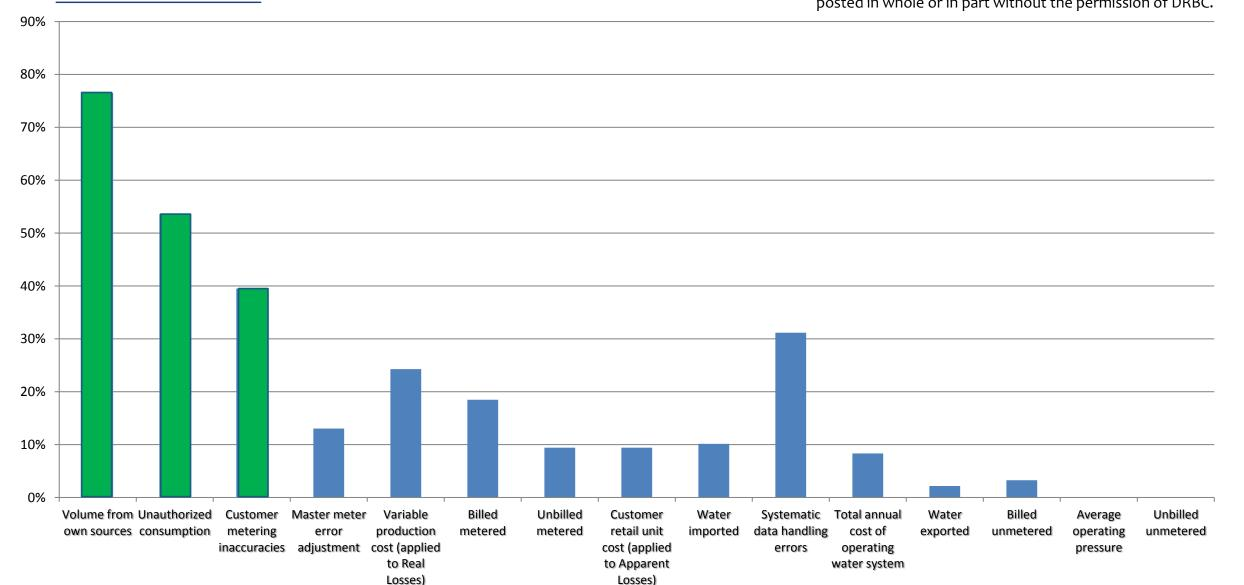
CY2014 - DRB





Priority Areas to Improve Grading Score

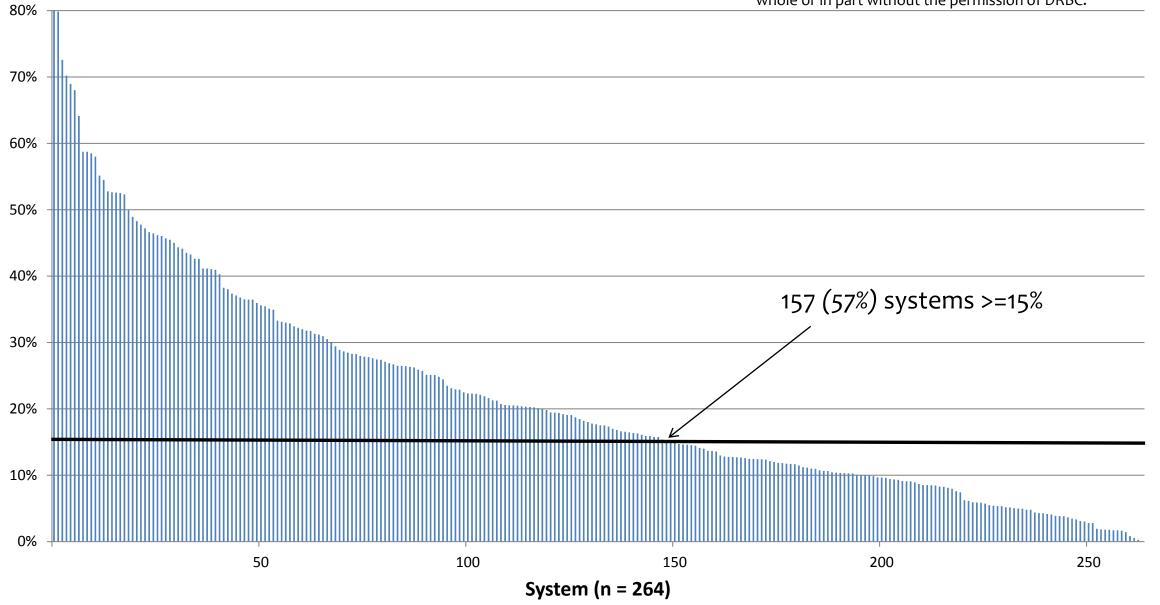
CY2014 - DRB





Non-Revenue Water as % of Water Supplied

CY2014 - DRB



DRBC water audit program summary (CY2014)



Conclusions / Next Steps

- Water Audit:
 - Raising awareness of best practice
 - Continuing trends in conservation
 - Asset Management Tool
 - DRBC leadership in Water Auditing: Training / Support / Validation Program (funding?)



Thank You!



Kent Barr

Delaware River Basin Commission

Kent.Barr@drbc.nj.gov

