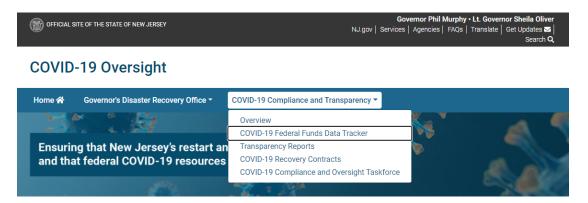
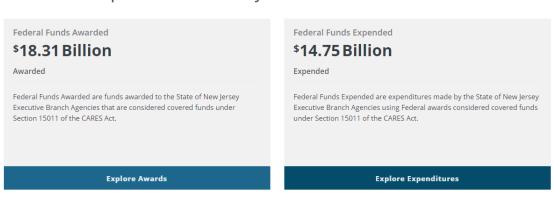


Accessing Breakout of Federal COVID-19 Funds by State Program

- 1. Open https://nj.gov/covid19oversight/.
- 2. Open up the "COVID-19 Compliance and Transparency" drill-down menu and click on "COVID-19 Federal Funds Data Tracker."



3. The following link will open: <u>https://covid19reports.nj.gov/#!/dashboard</u>. The COVID-19 Federal Funds Data Tracker is also accessible directly through this link. Click on "Explore Expenditures."



Awards And Expenditures Summary

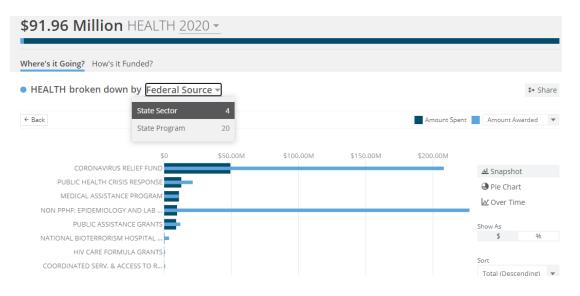
4. The website defaults to expenditures broken out by Federal Source. Click on the drill-down menu and change it to "State Agency."



5. Scroll down to the "Ledger Details" towards the bottom of the site (below the graph) for a list of State Agencies. Select an agency by clicking on it. In this example, we selected "Health" (full list not included in screenshot).

dger Details			∧ Hide		
State Agency	Amount Spent	%	Amount Awarded	%	
DEPARTMENT OF LABOR	\$11,445,299,524	77.59%	\$11,445,299,524	100.00%	
NEW JERSEY TRANSIT	\$630,747,817	4.28%	\$1,475,746,282	42.74%	
HUMAN SERVICES	\$615,754,257	4.17%	\$703,034,783	87.59%	
TREASURY	\$508,533,725	3.45%	\$551,382,725	92.23%	
NEW JERSEY ECONOMIC DEVELOPMENT AUTHORITY	\$228,856,000	1.55%	\$229,100,000	99.89%	
AGRICULTURE	\$219,498,831	1.49%	\$255,536,542	85.90%	
Total	Amount Spent \$14,750,776,146		Amount Awarded \$18,260,137,932		

6. This page is also defaulted to "Federal Source." Click on the drill-down menu to select "State Program."



7. Scroll to the bottom to see "Ledger Details" and the funding is broken out by state programs indicating the Amount Spent and Amount Awarded (full list not included in screenshot below).

ere's it Going? How's it Funded?					
Iger Details		∧ Hide			
State Program	Amount Spent	%	Amount Awarded	9/	
COVID CRF - TESTING AND SAFE ISOLATION	\$35,171,000	38.24%	\$165,000,000	21.329	
PUBLIC HEALTH CRISIS RESPONSE	\$11,498,508	12.50%	\$19,224,891	59.81%	
COVID CRF PSYCHIATRIC HOSPITAL EMERGENCY RATE	\$9,428,319	10.25%	\$26,000,000	36.269	
COVID-19 ELC ENHANCED DETECTION	\$8,469,532	9.21%	\$394,742,638	2.159	
DR4488PA COVID FEMA PSYCH HOSP	\$6,448,747	7.01%	\$7,875,000	81.899	
EARLY INTERVENTION PROGRAM FOR MEDICAID RECIPENTS	\$4,355,500	4.74%	\$4,355,500	100.009	
Total	Amount Spent \$91,962,930		Amount Awarded \$875,637,475		

8. To look up another agency, go back to the original screen by clicking on "Expenditures" on the left side. The screen in Step 4 will appear. Repeat the process to see the breakout for another agency.

