# Jan 1, 2015 thru Mar 31, 2015 Performance Report

Grant Number: B-13-DS-34-0001

Grantee Name: New Jersey

**Grant Award Amount:** \$4,174,429,000.00

LOCCS Authorized Amount: \$1,506,236,000.00

Estimated PI/RL Funds: \$0.00

Total Budget: \$4,174,429,000.00

Grant Status: Active

**QPR Contact:** Paul Regan

Disasters: Declaration Number

FEMA-4086-NJ

Disaster Damage:

,

Housing:

,

,

,

New Jersey's CDBG-DR Action Plan detailed the substantial damage that Superstorm Sandy caused to the State's housing sector. While damage from Superstorm Sandy occurred throughout the state, housing damage was particularly concentrated in communities bordering or near the Atlantic Ocean or the Hudson River. Many of these communities were flooded by Sandy's storm surge. FEMA Individual Assistance data as of March 12, 2013 reflected that the greatest concentrations of housing damage were located in the following counties: Atlantic (12%), Bergen (5%), Cape May (4%), Essex (2%), Hudson (6%), Middlesex (5%), Monmouth (16%), Ocean (35%) and Union (6%).

Superstorm Sandy significantly affected both homeowner and rental properties. Based on FEMA Individual Assistance data effective March 12, 2013, approximately 40,500 owners' primary residences and over 15,600 rental units sustained "severe" or "major" damage according to classifications made by HUD. Moreover, many residences were "substantially damaged," meaning that damages exceed 50% of the homes pre-disaster value. In total, the FEMA data from March 12, 2013 indicated that 59,971 owner-occupied homes and 21,900 rental units sustained some level of physical damage from the storm. As referenced in the State's Action Plan, these figures likely underestimate the breadth of Superstorm Sandy's impact on the housing sector.

The storm's impact on low- to moderate-income (LMI) households in New Jersey was particularly pronounced. FEMA Individual Assistance data as of March 12, 2013 demonstrated that of applicants who reported major or severe damage to their homes, 49% were LMI households. Moreover, 74% of renters that reported damage to their homes to FEMA were LMI households. While LMI households throughout the State were affected by the storm, the most impacted LMI households generally were within the counties with the greatest concentrations of damage, identified above.

Economic Development:

Superstorm Sandy devastated many businesses in New Jersey, causing substantial commercial property damage and short-term and long-term business operations losses. In addition to the physical damage Sandy caused to businesses themselves, widespread power outages resulted in inventory losses and working capital losses. Damage to public infrastructure such as roads, rail and bridges as well as compromised water utility systems and gas unavailability compounded those damages. This explains why data compiled soon after the storm suggested that businesses within 113 of New Jersey's 565 municipalities incurred a combined \$382,000,000 in commercial property losses and another \$63,900,000 in business interruption losses. While Superstorm Sandy caused damage across all state industries, some industries -- particularly the tourism industry -- were substantially affected.

The storm also is estimated to have affected over 1,000,000 employees in New Jersey's workforce. Data compiled in the months after the storm indicates that approximately 138,000 workers filed unemployment claims in November 2012,the first full month after Superstorm Sandy. By comparison, unemployment claims in November 2011 totaled 54,444 claims.

Infrastructure:

# Obligation Date:

Award Date:

**Contract End Date:** 

Reviewed By HUD: Original - In Progress Superstorm Sandy's storm surge and associated flooding extensively impacted New Jersey's infrastructure. Critical facilities and assets throughout the State were directly damaged. Sandy left nearly seventy percent of ratepayers statewide without electricity. Water and wastewater treatment facilities were unable to sustain operations. Roadways experienced significant damage from extensive flooding and sustained winds resulted in debris that made critical evacuation routes impassable. Rail and other public transit systems, which suspended operations in anticipation of the storm, were substantially damaged.

#### **Recovery Needs:**

Housing:

New Jersey estimated in its Action Plan an unmet need in the housing sector totaling \$2,504,993,992. The State calculated that figure by adding estimated repair and replacement costs and estimated costs for required elevations to reach a total need figure. The State then subtracted funding provided from other sources such as private insurance, FEMA, and SBA, to reach the unmet need. As stated in the Action Plan, this figure likely understates the extent of New Jersey's housing needs. Economic: New Jersey estimated in its Action Plan an unmet need in the economic sector of \$1,727,813,413. The State calculated that figure by adding

Economic: New Jersey estimated in its Action Plan an unmet need in the economic sector of \$1,727,813,413. The State calculated that figure by adding estimated commercial losses and business interruption losses to arrive at a total need figure. The State then subtracted funding provided from other sources, such as commercial insurance and SBA. As stated in the Action Plan, this figure does not account for long-term losses or systemic impacts to the State's key economic base, notably the tourism and coastal real estate market. As a result, this figure likely understates the extent of New Jersey's needs in the economic sector.

Infrastructure: New Jersey estimated in its Action Plan an unmet need in the infrastructure sector of \$25,432,594,266. The State calculated that figure by adding estimated damage costs to needed hazard mitigation measures to arrive at a total need figure. The State then subtracted funding provided from other sources, such as FEMA Public Assistance. As stated in the Action Plan, these figures are preliminary and subject to change. Affirmatively Further Fair Housing:

The State is committed to affirmatively further fair housing through its housing programs, following all applicable federal and state statutes and regulations, and enforcing fair housing laws. The State will ensure that housing assistance relating to Superstorm Sandy recovery is prioritized and allocated solely based on disaster-related need, without regard to raise or ethnicity. Information relating to demographics of impacted communities will be utilized to ensure that assistance is accessible and reaches New Jerseyans in need. In support, the State, among other things, has stood up household assistance centers in each of the nine most impacted counties to assist residence and communities with recovery programs and the application process.

Overall	This Report Period	To Date
Total Projected Budget from All Sources	N/A	1,506,236,000
Total Budget	-3,937,790.7	1,506,236,000
Total Obligated	\$17,792,717.00	\$1,496,860,061.00
Total Funds Drawdown	\$174,330,414.45	\$1,199,249,172.87
Program Funds Drawdown	\$174,330,414.45	\$1,199,249,172.87
Program Income Drawdown	\$0.00	\$0.00
Program Income Received	\$0.00	\$0.00
Total Funds Expended	\$180,276,277.43	\$1,206,903,761.02
Match Contributed	\$0.00	\$0.00

#### **Progress Toward Required Numeric Targets**

Requirement	Required	To Date
Overall Benefit Percentage (Projected):		49.31%
Overall Benefit Percentage (Actual):		48.81%
Minimum Non-Federal Match	0	0
Limit on Public Services	626,164,350	89,851,098.7
Limit on Admin/Planning	834,885,800	67,995,426.66
Limit on State Admin	208,721,450	61,118,055.86
Progress Toward Activity Type Targets		
Activity Type	Target	Actual
Progress Toward National Objective Targets		

Target

2,087,214,500

Actual

695,453,136.19

#### National Objective Low/Mod

#### **Overall Progress Narrative:**

Summary for First Quarter 2015 QPR:

The State of New Jersey, Department of Community Affairs (DCA), as the grantee of Community Development Block Grant-Disaster Recovery (CDBG-DR) funding allocated to New Jersey by the U.S. Department of Housing and Urban Development (HUD) for Sandy recovery, has prepared this Quarterly Performance Report addressing CDBG-DR funding and expenditures through the first quarter of 2015 (January-March). The report shows that, through March 31, 2015, New Jersey has expended more than \$1.2B in CDBG-DR funds. Through the end of the first quarter, nearly 90% of Reconstruction, Rehabilitation, Elevation, and Mitigation (RREM) Program applicants who were funded in the first and second rounds of CDBG-DR funding had signed their grant agreement and were entering or under construction. Also in this quarter, the State cleared the RREM Program's waitlist in preparation for HUD approval of the third and final round of discretionary CDBG-DR funds.

Throughout the Superstorm Sandy recovery process, one of the State's top priorities has been to assist families of limited financial means who suffered the greatest damage from the storm. That bedrock principle of the recovery effort continued in the first quarter with the launch of two new recovery programs, one providing rebuilding grants and the other providing rental assistance, specifically for low- and moderate-income (LMI) households. Also, a housing counseling program for Sandy-impacted households that began in December 2014 gained momentum in the first quarter with increasing numbers of people utilizing the free counseling services.

To inform Sandy-impacted households about the new recovery programs and housing counseling services, the State continued its robust outreach and marketing campaign in the first quarter. This data-driven endeavor has identified storm-affected communities that are home to residents of limited English proficiency as well as households with limited financial means or other vulnerabilities. The outreach includes door-to-door canvassing, community events, meetings, and advertisements on radio, cable TV, websites, newspapers, mobile devices, social media, billboards, transit shelters, buses and movie screens.

With the assistance of such community-based outreach partners such as the Housing and Community Development Network of New Jersey, Affordable Housing Alliance, Latino Coalition, and New Jersey Citizen Action, the campaign through the end of the first quarter reached more than 167,000 individuals and distributed more than 135,000 pieces of outreach material in English, Spanish, Vietnamese, Chinese, Korean, Polish, Portuguese, French Creole, Arabic, Tagalog, Gujarati and Italian. Also, ads about the new recovery programs were viewed more than 37 million times.

The State also continues to make strong progress in supporting economic recovery and revitalization of small businesses and impacted communities. The Stronger New Jersey Business Programs were awarded \$100 million to provide assistance to small businesses. With 51% of the funding distributed through grants and loans to over 1,000 business in the region, nearly 3,000 jobs have been retained or created to date – 326 jobs since January 1, 2015.

Looking ahead to the next quarter, the State on April 10, 2015 – a few days after the close of the first quarter – committed more than \$180 million in CBG-DR ds to 18 multifamily affordable housing projects through the Fund for Restoration of Multifamily Housing (FRM) Program. The projects will create approximately 1,500 housing units – most of which will be affordable – in the nine most impacted counties as determined by the federal government. The total development cost of the housing units is estimated at \$413 million, and the projects will generate an estimated 1,740 direct and indirect full-time jobs during construction.

Also in the next quarter, the State plans to announce conditional awards to infrastructure projects and to move forward with neighborhood and community revitalization projects throughout New Jersey that aim to protect and enhance resiliency for residents, businesses and communities from future storms.

#### HOUSING RECOVERY ACTIVITIES:

New Jersey is administering 10 housing recovery programs using the first and second allocations of CDBG-DR funds. The State will also spend \$501.9M in the third round allocation on housing recovery, including \$226.5M for the remaining eligible homeowners in the RREM Program, \$215M for the FRM Program, \$15M for the Sandy Tenant-Based Rental Assistance (TBRA) Program, and \$10M for the Sandy Special Needs Housing Fund (SSNHF). The housing recovery programs primarily focus on the reconstruction or rehabilitation of damaged housing units, and repairing or replacing Sandy-impacted affordable rental housing stock.

The RREM Program, which is the State's largest CDBG-DR program, provides grants of up to \$150,000 to eligible homeowners to reconstruct, repair, elevate or undertake mitigation measures for their storm-damaged primary homes. The RREM Program prioritizes LMI applicants and applicants with homes that sustained the greatest damage.

In the first quarter of 2015, the RREM Program made continued progress in moving program participants past the grant signing phase and into construction. Through the end of the first quarter, nearly 90% of RREM applicants who were funded in the first and second rounds of CDBG-DR funding had signed their grant agreement and were entering or were under construction. The remaining applicants funded in the first and second rounds are being provided considerable assistance to finish the grant signing process.

Also this quarter, the State continued to do proactive outreach and cleared the RREM Program's waitlist in preparation for third round of CDBG-DR funds becoming available. Through this outreach, the State contacted every eligible homeowner who was on the waitlist via regular mail, emails and phone calls to encourage them to return signed Duplication of Benefits (DOB) forms to enable the program to expedite calculating their grant award. The State also urged homeowners who were on the waitlist to return signed Right of Entry forms to enable the program to conduct the necessary inspections required for the environmental review, as well as the on-site inspection to determine what, if any, construction work has been done and what work remains to be completed. Upon receipt of a signed Right of Entry (ROE) forms from homeowners, the State performs both the environmental and on-site inspections. All this outreach and front end work has allowed the RREM Program to get homeowners who will be funded with money from the third round of funding in position to expediently execute their RREM grant.

The State accomplished a rapi inrae in completed construction projects. Despite the brutally cold temperatures and other adverse weather conditions this winter season, approximately 950 RREM homeowners are recorded as completing construction; 419 in the first quarter of 2015 alone. Between the anticipated processing of eligible applicants using third round CDBG-DR funds, the arrival of warmer weather, and the ramp up of construction for the vast majority of projects now beyond the grant signing process, the State expects a continued increase in the tremendous progress RREM will make in the coming months. Currently, the program is finishing approximately 40 homes a week and disbursing over \$5 million a week. More than \$86.1M was disbursed to homeowners in the first quarter of 2015.

Of note, many more homeowners are done with construction than what is reported this quarter. The State is in the process of collecting the necessary documentation for compliance purposes prior to reporting the completed homes.

To help RREM homeowners along in the construction process, the State is also continuing its outreach through the popular RREM Information Sessions, which are held in communities that were hard hit by Sandy. The State had hosted a total of 14 RREM Information Sessions by the end of the first quarter of 2015 and has already held and scheduled additional sessions in the second quarter. Approximately 1,000 homeowners have attended the sessions to receive one-on-one assistance with the program. Homeowners in the program can use the RREM Information Sessions as an additional opportunity to check the status of their application, address challenges they may be facing in their individual rebuilding process, determine new action items, and educate themselves about best practices and key information as they move through the process. They can also meet with representatives from the DCA's Sandy Recovery Division, Housing Recovery Centers, RREM Program Managers, NJ Department of Environmental Protection, NJ Division of Consumer Affairs and HUD-certified housing counseling agencies to get answers to their questions.

In the first quarter of 2015, the State launched the LMI Homeowners Rebuilding Program. Like RREM, the program provides reconstruction, rehabilitation and elevation assistance up to \$150,000 to LMI homeowners whose primary residences were damaged by Superstorm Sandy but who did not apply to the RREM Program. The \$40M program includes an initial reserve of funding for owners of manufactured housing units/mobile homes. Through a robust outreach effort that included door-to-door canvassing, community events and advertisements on multiple media platforms, more than 1,000 families applied by the application deadline of March 20. The applications received are currently under review for eligibility and applicants will be notified of preliminary eligibility determinations in the second quarter.

The State also launched the \$32M Sandy Tenant-Based Rental Assistance Program (TBRA) in the first quarter of 2015. The TBRA program will provide up to 24 months of tenant-based rental assistance to an estimated 1,400 eligible households. It is designed to assist households that were affected by Sandy in one of the nine counties most impacted by the storm, that continue to need rental assistance, and that plan to rent in one of the nine counties. The program is open to eligible LMI households and prioritizes households at or below % f rea Median Income. Following extensive outreach in targeted storm-impacted areas, the program received approximately 3,200 applications when the application period closed on April 6. The State will conduct a lottery in the second quarter to select the applicants, with distribution of assistance by county in proportion to the level of Sandy damage sustained.

Furthermore, another recovery program to help Sandy-impacted households with rental costs started in the first quarter. The Rental Assistance Program (RAP) was launched in March with federal Social Services Block Grant funds appropriated under the Disaster Relief Appropriations Act of 2013. RAP provides financial assistance to Sandy-impacted families in the RREM Program and the LMI Homeowners Rebuilding Program paying both a mortgage and a rent while their primary homes are being repaired, rebuilt or elevated. Through the RAP initiative, homeowners in the RREM Program who have signed a grant agreement and meet other eligibility criteria are eligible for up to \$825 per month for up to six months of rental assistance. A funding reserve is being held for eligible applicants to the LMI Homeowners Rebuilding Program.

The State's largest affordable rental housing recovery program, the FRM Program, continued to make significant progress in the first quarter of 2015. In the aggregate, the State has committed \$594.5M of the three allocations of CDBG-DR funding to the FRM Program, which finances the repair or replacement of affordable rental housing stock in the nine counties most impacted by Sandy. Of this amount, \$30M has been reserved for repairs to public housing developments and other federally funded housing that was impacted by Sandy.

Through the first quarter, FRM funds were committed across 36 projects, of which 23 are under construction. There are six projects that have completed

construction and are in the process of lease up. During the first 90 days of lease-up for FRM projects, priority must be given to Sandy-impacted individuals who registered for Federal Emergency Management Agency (FEMA) assistance or who rented an apartment or owned a primary residence that was no longer habitable because of Sandy damage. Additionally, developers of all FRM projects will affirmatively market the affordable housing units in Sandy-impacted communities to reach those who remain displaced by Sandy. The State anticipates that these 36 projects will increase the supply of affordable housing in the nine most impacted counties, creating approximately 3,000 housing units for low-to-moderate income working families and households on fixed incomes.

In the first quarter of 2015, approximately \$24.4M was disbursed through FRM. More than \$92M has been disbursed through the program to date. Aside from the six FRM projects that have completed construction, the State anticipates six other projects will complete construction in the second quarter. The State also approved another 18 FRM projects on April 10. These projects are expected to result in an additional 1,500 units of housing, most of which will be available at affordable rental rates exclusively prioritized for low- and moderate-income households.

The construction and availability of 4,500 units of rental housing through the FRM Program will also assist in relieving the pressure on the state's overall rental housing market, which will help to moderate rental prices. The FRM Program is alo neftting New Jersey by creating jobs and serving as a source of local and state taxes and economic growth in the local economy.

A companion program to the FRM Program, the Sandy Special Needs Housing Fund (SSNHF), provides funding to repair or replace storm-damaged permanent supportive rental housing units for special needs populations, including individuals with mental, physical, or developmental disabilities. The State has allocated \$50M in the first and second rounds of CDBG-DR funding to the program, and is allocating another \$10M in the third round of CDBG-DR funds. Thus far, SSNHF funds have been committed across 24 projects that are expected to create 254 affordable housing opportunities for individuals with special needs. As of this reporting period, 10 projects financed through SSNHF are under construction and two have completed construction. Approximately \$1.6M in construction and permanent financing was disbursed to these projects in the first quarter of 2015.

The State has also designed and implemented other programs to spur the development of affordable housing in order to address Sandy's impact on rental housing stock, including the Neighborhood Enhancement Program (NEP), which is working to return abandoned and blighted housing to viability. The NEP Program does this by providing no-interest loans to eligible applicants to purchase and rehabilitate foreclosed, vacant or abandoned properties, including underutilized, vacant lots, in participating communities in the nine counties most impacted by Sandy.

Through the program, the State has awarded 33 zero-interest loans totaling \$25.6M that will help finance 170 units of affordable housing. All of the NEP projects will create housing units serving households earning at or below 80% of the area median income. NEP developers must affirmatively market the units in Sandy-impacted communities to people who remain displaced by Sandy. Also, as with the FRM Program, priority in the first 90 days of lease-up will be given to Sandy-impacted individuals who registered for FEMA assistance or who rented an apartment or owned a primary residence that was no longer habitable because of Sandy damage.

In the first quarter of 2015, the NEP Program expended \$2.7M; total funds expended as of the close of the reporting period was \$7.9M. Through March 31, 20 NEP projects were under construction; two projects were completed and occupied; two projects were completed and beginning lease-up; one project was in environmental review; and the remaining projects were in the pre-construction phase. Additionally, the State is currently taking NEP applications from Community Development Financial Institutions (CDFIs) and Community Housing Development Organizations (CHDOs) in order to obligate and expend an additional \$10M of NEP funds toward rehabilitating foreclosed, vacant or abandoned properties.

#### The Landlord Rental Repair Program (LRRP) supports the rehabilitation of damaged rental

properties with 25 units or less by providing grants of up to \$50,000 per unit. The program requires that the rehabilitated housing units be leased at affordable rates to LMI tenants. The program assisted with the rehabilitation of 35 damaged rental properties containing a total of 40 housing units during the first quarter of 2015. By the end of the quarter, 20 of the completed units were leased at affordable rates to LMI tenants. To date, the State has executed 366 gran agreens representing 906 units. Grants awarded totaled more than \$23.3M at the end of the first quarter.

In the first quarter, the Landlord Incentive Program continued to make progress in providing rental property owners with funds to make it possible for them to rent their housing units at rates affordable to LMI families for two years. As of March 31, the State had approved 91 program applications totaling 576 affordable rental units, obligated approximately \$13.7M, and signed leases with 438 low-to-moderate income households. As of the close of the first quarter, there were seven applications totaling 40 units under staff review.

The Predevelopment Loan Fund for Affordable Rental Housing is designed to assist non-profit developers at the early stages of affordable housing projects with the soft costs of development, including site planning and structuring financing. As of this reporting period, \$4.7M of the \$10M allocated to the program has been approved. In the first quarter of 2015, \$130,340 was expended for soft costs associated with the plans for New Community Corporation to support affordable housing for the Manor Project in Essex County.

The Sandy Homebuyer Assistance Program (SHAP) is more than halfway to its goal of assisting LMI families, who were previously renters, become homeowners in the nine counties most impacted by Sandy. The program is helping to make homeownership possible for these families through an interest-free, forgivable mortgage loan of up to \$50,000. As of the end of the first quarter 2015, nearly \$15M had been spent or obligated to assist a total of 285 families. As long as loan recipients abide by the program's terms, including maintaining the home as their primary residence for five years, the mortgage loan will be forgiven. During this reporting period, 26 low and moderate income homebuyers closed on SHAP loans to help buy homes in Sandy affected communities and approximately \$800,000 in funding was disbursed.

The Homeowner Resettlement Program has provided \$10,000 grants to all 18,566 eligible Sandy-impacted homeowners who applied to the program to incentivize them to stay in their home county for three years rather than relocate. The State continues to monitor grant recipients' ongoing residency requirements that are part of the terms for receiving the Homeowner Resettlement funds.

In an effort to provide comprehensive assistance to all residents impacted by the storm, the State launched the Sandy Recovery Housing Counseling Program in December 2014 to help homeowners and tenants apply for the LMI Homeowners Rebuilding Program, Sandy TBRA Program, and affordable housing units at FRM projects. The State's housing counseling partners also provide free HUD-certified guidance on a wide-array of housing-related issues. As part of the counseling process, counselors will ask questions and collect specific information from Sandy-impacted households to develop a customized counseling plan specific to the needs of the household. The counseling plan may include individual or group counseling services in such areas as foreclosure prevention, homelessness prevention, mortgages, budgeting, rental guidance, and pre/post-home purchase counseling.

Lastly, the State committed \$100M in CDBG-DR funding to the Department of Environmental Protection's (DEP) Blue Acres Buyout program to purchase residential properties from willing sellers in repetiive foodn areas. Building on last quarter when 72 properties in the City of Linden and in Union County were identified for acquisition and environmental and historic review processes were completed, in this first quarter of 2015, 29 flood-prone properties in Old Bridge Township completed their environmental and historical reviews and offers are expected to be made in Old Bridge in the second quarter. Also, in this quarter, a Memorandum of Understanding with Linden for the acquisition of 43 flood-prone properties was fully executed. Offers are expected to be made in the City of Linden in the City of Linden for the acquisition of 43 flood-prone properties was fully executed. Offers are expected to be made in the City of Linden for the City of Linden for the acquisition of 43 flood-prone properties was fully executed. Offers are expected to be made in the City of Linden for the City of Linden for the acquisition of 43 flood-prone properties was fully executed.

#### ECONOMIC RECOVERY AND REVITALIZATION ACTIVITIES:

The Stronger NJ Business Grant Program, a \$100M program, provides grants of up to \$50,000 to storm-affected businesses for working capital or construction needs. As of March 31, 2015, the State had disbursed Stronger NJ Business Grants totaling nearly \$60M for approximately 1,040 small businesses. More than \$6.7M in funds was expended during the first quarter. Based on information reported by businesses, the State estimates that, as a result of the grants, 219

jobs were retained, inclusive of 109 jobs classified as benefitting LMI individuals. Additionally, 107 jobs were reported as created in this quarter for a total of 326 jobs impacted by the recovery grants. Since the program launched, the cumulative number of jobs reported as created and retained as a result of the grants is 2,617. The State continues to undertake surveys to help businesses in the program account for those positions that qualify for LMI jobs.

The Stronger NJ Business Loan Program has increased in activity through the first quarter with a strong pipeline of applicants and several projects moving forward. The \$100M program, which provides loans of up to \$5M to help businesses to rebuild and expand, has approved 62 businesses cumulatively and awarded \$49M in assistance to businesses throughout the State. Additionally, 45 businesses have received funding totaling more than \$33M. More than \$14.5M in funds was expended during the first quarter, an increase of over 60% from the previous quarter. As a result of the loans, the businesses have reported that 253 jobs were retained, inclusive of 66 jobs classified as benefitting LMI individuals. Also, 31 jobs were reported by businesses as created in the first quarter, bringing to 284 the total jobs created and retained through the program. This is the first quarter in which the Stat captued jo from businesses participating in the loan program. The State is still in the process of collecting and analyzing job reporting data and will continue to update the figures in the second quarter of 2015.

In addition to the two programs that directly assist businesses, EDA also is administering the Neighborhood and Community Revitalization Program (NCR). Funded with \$75M in CDBG-DR dollars, the NCR Program currently comprises two initiatives to encourage economic recovery and revitalization within communities: the Streetscape Revitalization Program and the Development & Public Improvement Program. The programs have made considerable progress in the first quarter, expending approximately \$220,000 in NCR funds, but also achieving environmental clearance for over 50% of the projects, which allows the projects to move towards closing and construction.

The \$12M Streetscape Program provides grants of up to \$1.5M to support various "Main Street" revitalization projects including streetscapes, lighting, sidewalks, facade enhancements, and code-related and other physical upgrades to commercial areas. Fourteen (14) such projects have been approved in locations such as Belmar, Highlands, Long Branch, Margate, Neptune, and Sea Isle City. By the end of first quarter of 2015, 12 of these projects had completed their environmental clearance and received authorization to proceed from HUD, with 10 of them executing their sub-recipient award agreements. Most of these projects anticipate breaking ground in the summer of 2015.

The Development & Public Improvement Program provides grants and loans to projects that contribute to the revitalization of Sandy-damaged areas and that serve LMI areas, create or maintain LMI jobs, remove slum or blight, or address an urgent need related to Sandy. The program has approved 21 construction-related projects, with two of the projects completed (Seaside Heights and Seaside Park). Of the remaining 19 projects, seven have completed their environmental clearance review and received authorization to proceed from HUD. The State is working with these entities to execute their sub-recipient award argreements so that they can move forward and break ground.

SUPPORTIVE SERVICES, ASSISTANCE TO LOCAL GOVERNMENTS AND PLANNING ACTIVITIES:

In addition to supporting recovery in the housing and economic development and revitalization sectors, the State allocated CDBG-DR funds for programs to support an array of other critical recovery initiatives.

In support of communities hit hard by Superstorm Sandy, the State has allocated \$145M in CDBG-DR funding for the Essential Services Grants Program. The program was created to assist communities where the Community Disaster Loans provided by FEMA were not sufficient to pay for the increase in need and gaps in funding realized as a result of Sandy for essential services such as police, public works and education. Since the program began in May 2013, nearly \$88M in Essential Services Grant awards have been approved for 14 local governmental entities in the first and second rounds of the program. The local governments include Asbury Park, Atlantic City, Brick, Brigantine, Keansburg, Lavallette, Little Egg Harbor, Ocean County, Pinelands Regional, Sea Bright, Seaside Heights, Seaside Park, Toms River Township, and the Toms River Board of Education.

Of the \$44.9M awarded in the Essenial Serices Grt Program's first round, all of the funding was disbursed in previous quarters. DCA awarded \$42 million in Essential Services Grants in the program's second round to eight local government entities, including Atlantic City, Brick, Ocean County, Sea Bright, Seaside Heights, Seaside Park, Toms River Township, and Toms River Board of Education to continue assisting these local governments in maintaining critical services while their communities rebuild. Of the program's second round grant funds, more than \$6.3M was expended in the first quarter, bringing the total of second round expended dollars to \$27M. It is anticipated that the program's remaining second round grant awards will be disbursed next quarter.

There will be a third and final round of grants for the Essential Services Grants Program. The deadline to apply for third round was April 6, a few days after the close of the first quarter. The State anticipates that third round Essential Services grants will be awarded in the second quarter.

To help Sandy-impacted local governments plan rebuilding efforts that promote resilience and encourage economic growth, the State has allocated \$15M to the Post-Sandy Planning Assistance Grant Program. DCA has approved planning grants for 50 local governments, obligating \$5.9M as of the close of the first quarter, which is \$1.5M more than the previous quarter. As of March 31, 41 communities had completed a Strategic Recovery Planning Report, which is the first phase of the program. This Strategic Recovery Planning Report serves as the local government's comprehensive guide for planning initiatives required to move forward to recover from Sandy and to reduce its vulnerability to future disasters.

When their Strategic Recovery Planning Reports are done, local governments become eligible to apply for Phase 2 grants, which directly address the impacts identified in their planning reports. The Phase 2 grants fund activities such as planning initiatives to determine infrastructure needs to protect business districts on the waterfront from future storms; design standards to increase resiliency in storm-affected neighborhoods; topographic surveys and preliminary engineering studies to gauge future infrastructure needs; and capital improvement plans that prioritize needs based on facility inspections and the safety of the residents. As of the first quarter, 36 local governments had applied for Phase 2 grants.

Specifically in the first quarter of 2015, four local governments completed their Strategic Recovery Planning Report and the State executed subrecipient agreements with 10 local governments for Phase 2 planning activities, obligating approximately \$1.4M for these activities. Additionally, approximately \$328,000 in funds was expended in the first quarter.

The State also is administering a building code enforcement initiative to assist hard hit communities in conducting building inspections. The initiative has helped ensure that structures are safe for occupancy and up to code. In the first quarter of 2015, approximately 6,800 building code inspections were conducted under this program. These inspections were completed in Sandy-impacted towns such as Brick, Keansburg, Lavallette, Little Egg Harbor, Manasquan, Mantoloking, Point Pleasant Beach, Point Pleasant Boro, Seaside Heights, Toms River, and Union Beach.

In complement to the building code enforcement initiative, the Stat eveloped the Zoning Code Enforcement Grant Program to provide financial support to municipalities related to the enforcement of state and local development and zoning code regulations. Grant funds are intended to help local governments respond to the increasing zoning approval needs in support of construction and the overall recovery effort. Through the first quarter of 2015, a total of \$200,000 in funding had been expended to assist the Sandy-impacted towns of Brick, Lavallette, Little Egg Harbor, Seaside Park, Toms River, and Union Beach. These towns had submitted invoices to DCA seeking reimbursement. DCA anticipates providing additional assistance to these towns in upcoming quarters. Also, the communities of Highlands, Keansburg, Little Silver, Sea Bright, Seaside Park, Stafford, and West Wildwood have requested assistance through this program and DCA expects to receive invoices for reimbursement in the coming quarters.

Related to the building and zoning code enforcement efforts described above, the State has also sought to help Sandy-impacted communities that are at risk of storm-related blight. The Unsafe Structures Demolition Program was established to tear down storm-damaged vacant and abandoned residential structures in municipalities most impacted by Sandy that were not addressed through FEMA's Private Property Debris Removal Program or by homeowners. Participating municipalities identified vacant, unsafe residential structures in their communities and provided that information to the State. In the previous quarter, the State completed inspections of all buildings identified by the municipalities for demolition and began running title searches on the buildings. This quarter, the State continued running title searches on the buildings identified for demolition and began sending letters to the property owners to seek their consent to the demolition. Lienholders also are notified of demolition efforts. Homeowner consent letters were sent to 24 property owners in the first quarter, and letters to most of the homeowners and lien holders of properties in the program are expected to be sent in the second quarter.

INFRASTRUCTURE ACTIVITIES:

The State continues to prioritize the need to rebuild stronger as well as improve the resiliency of our existing infrastructure and flood protection measures. Several programs have moved forward in the first quarter of 2015 to support these goals.

The State has committed funds to the Non-Federal Cost Share program, which provides the match required by the State to the provision of other federal funds for the repair, rehabilitation, and mitigation of critical infrastructure. For FEMA-funded projects, the CDBG-DR funds serve to fund the 10% match required by the State. In the first quarter of 2015, approximately \$544,000 was expended, nearly \$228,000 of which was processed to cover the match for eight FEMA-funded projects for emergency services.

The extensive damage and outages caused by Superstorm Sandy prompted the State of New Jersey to prioritize its efforts to minimize the potential impacts of future major power outages and increase energy resiliency. The New Jersey Board of Public Utilities (BPU) and the EDA have partnered to commit \$200M in CDBG-DR funding to the Energy Resilience Bank (ERB) to assist critical facilities with securing resilient energy technologies that will make them – and by extension, the communities they serve – less vulnerable to major outages that may arise as a result of future severe weather events and other emergencies.

The first phase of the ERB launched in October 2014 when the ERB began accepting intake applications from wastewater and water treatment plants. Up to \$65M may be expended in the form of a combination of incentive and amortizing loans to satisfy 100% of unmet funding needs for an eligible project so these facilities can purchase resilient energy technologies like combined heat and power, fuel cells, or solar with storage. A total of 32 pre-application intake forms have been completed and submitted for review. The official application is expected to be available on the EDA website soon. Additional phases of the ERB will launch at later dates as the State continues discussions with HUD to determine eligibility of a broader range of applicants currently restricted in regulations; however, the ERB is currently focused on meeting with pipeline projects for wastewater and water treatment plants, including municipal, county and regional utility authorities. In the first quarter of 2015, \$475,000 was expended.

The State allocated \$50M of CDBG-DR funds to be administered by the NJ Department of Environmental Protection to a Flood Hazard Risk Reduction and Resiliency Grant program to support communities with shovel ready flood hazard risk reduction infrastructure projects. The application period for that program has closed, and DEP is reviewing the applications submitted. Additional clarifying information was requested from grant applicants for eligibility determination and scoring purposes in the first quarter. Conditional awards are expected to be announced in the second quarter. The remaining \$50M in this program is reserved to assist with costs associated with easement acquisition that will facilitate U.S. Army Corps of Engineers' dune reconstruction projects.

\*\*\*\*

This Quarterly Performance Report for the first quarter 2015 demonstrates the State's holistic approach to disaster recovery and that the concerted effort the State and its numerous partners have made in continuing to refine and improve the delivery of CDBG-DR programs across various impacted sectors is now bearing clear, demonstrable and positive results. Recovery from a disaster the size of Superstorm Sandy will take years, and much work remains to be done. The State remains committed to the recovery of Sandy-impacted individuals, households, businesses, and communities, and looks to continue realizing progress like that achieved during the first quarter of 2015 as this recovery process moves forward.

# Project Summary

Project#, Project Title	This Report Period	To Date	
	Program Funds Drawdown	Project Funds Budgeted	Program Funds Drawdown
9999, Restricted Balance	0	323,284,000	0
S01AdmnR1, Admin	4,127,857.58	61,800,044.22	62,787,607.68
S01AdmnR2, Admin	3,068,252.31	37,650,000	3,128,592.7
S01EconRevR1, Economic Revitaliztion	6,770,939.24	116,344,467.17	110,412,672.55
S01EconRevR2, Economic Revitaliztion	14,655,444.85	25,000,000	14,659,422.37
S01GovEntR1, Support For Governmental Entities	1,854,652.89	87,489,835.25	79,595,509.81
S01GovEntR2, Support For Governmental Entities	6,431,140.59	47,250,000	27,566,899.12
S01HmHsgR1, Homeowner Housing	70,998,937.09	563,558,868.69	594,608,003.79
S01HmHsgR2, Homeowner Housing	30,843,926.49	295,926,351	140,790,978.3
S01InfrastructureR2, Infrastructure	601,948.14	23,300,000	632,359.38
S01RentHsgR1, Rental Housing	23,590,880.71	175,388,054.5	147,300,046.73
S01RentHsgR2, Rental Housing	11,204,681.02	61,524,915	12,613,887.77
S01SupSrvsR1, Supportive Services	97,534.2	5,379,297.98	5,043,703.34
S01SupSrvsR2, Supportive Services	84,219.34	9,348,734	109,489.33

#### **Project/Activity Index:**

Project #	Project Title	Grantee Activity #	Activity Title
S01AdmnR1	Admin_	ADMN-DCA-R1	DCA ADMINISTRATION R1
S01AdmnR1	Admin_	Admn-EDA-R1	EDA ADMIN R1
S01AdmnR1	Admin	ADMN-HMFA-R1	HMFA ADMINISTRATION R1
S01AdmnR1	Admin	LPS-DCA-ABERDEEN TWP-R1	LPS DCA ABERDEEN TWP R1
S01AdmnR1	Admin	LPS-DCA-ATLANTIC CITY-R1	LPS DCA ATLANTIC CITY R1
S01AdmnR1	Admin_	LPS-DCA-ATLANTIC COUNTY-R1	LPS DCA ATLANTIC COUNTY R1
S01AdmnR1	Admin_	LPS-DCA-BERKELEY TWP-R1	LPS DCA BERKELEY TWP-R1
S01AdmnR1	Admin	LPS-DCA-BRICK TWP-R1	LPS DCA BRICK TWP R1
S01AdmnR1	Admin_	LPS-DCA-BRIGANTINE CITY-R1	LPS DCA BRIGANTINE CITY R1
S01AdmnR1	Admin_	LPS-DCA-DEAL BOROUGH-R1	LPS DCA DEAL BOROUGH R1
S01AdmnR1	Admin	LPS-DCA-EDISON-R1	LPS DCA EDISON R1
S01AdmnR1	Admin_	LPS-DCA-ESSEX COUNTY-R1	LPS DCA ESSEX COUNTY R1
S01AdmnR1	Admin_	LPS-DCA-HAMILTON TWP-R1	LPS DCA HAMILTON TWP R1
S01AdmnR1	Admin_	LPS-DCA-HIGHLANDS BOROUGH-R1	LPS DCA HIGHLANDS BOROUGH R1
S01AdmnR1	Admin_	LPS-DCA-KEANSBURG-R1	LPS DCA KEANSBURG R1
S01AdmnR1	Admin_	LPS-DCA-KEYPORT BOROUGH-R1	LPS DCA KEYPORT BOROUGH R1
S01AdmnR1	Admin_	LPS-DCA-LACEY TWP-R1	LPS DCA LACEY TWP R1

S01AdmnR1	Admin_	LPS-DCA-LAVALLETTE BOROUGH-R1	LPS DCA LAVALLETTE BOROUGH R1
S01AdmnR1	Admin	LPS-DCA-LITTLE EGG HARBOR-R1	LPS DCA LITTLE EGG HARBOR R1
S01AdmnR1	Admin	LPS-DCA-LITTLE FERRY BOROUGH-R1	LPS DCA LITTLE FERRY BOROUGH R1
S01AdmnR1	Admin	LPS-DCA-MARGATE CITY-R1	LPS DCA MARGATE CITY R1
S01AdmnR1	Admin	LPS-DCA-MONMOUTH BEACH BOROUGH-R1	LPS DCA MONMOUTH BEACH BOROUGH R1
S01AdmnR1	Admin	LPS-DCA-NEPTUNE TWP-R1	LPS DCA NEPTUNE TWP R1
S01AdmnR1_	Admin	LPS-DCA-OCEAN TWP-R1	LPS DCA OCEAN TWP R1
S01AdmnR1	Admin	LPS-DCA-OCEANPORT BOROUGH-R1	LPS DCA OCEANPORT BOROUGH R1
S01AdmnR1_	Admin	LPS-DCA-PERTH AMBOY CITY-R1	LPS DCA PERTH AMOBOY CITY R1
S01AdmnR1	Admin	LPS-DCA-PLEASANTVILLE CITY-R1	LPS DCA PLEASANTVILLE CITY R1
S01AdmnR1	Admin	LPS-DCA-POINT PLEASANT BOROUGH-R1	LPS DCA POINT PLEASANT BOROUGH R1
S01AdmnR1	Admin	LPS-DCA-R1	DCA LOCAL PLANNING SERVICES R1
S01AdmnR1	Admin	LPS-DCA-RUMSON BOROUGH-R1	LPS DCA RUMSON BOROUGH R1
S01AdmnR1	Admin	LPS-DCA-SOMERS POINT CITY-R1	LPS DCA SOMERS POINT CITY R1
S01AdmnR1	Admin	LPS-DCA-SOUTH RIVER BOROUGH-R1	LPS DCA SOUTH RIVER BOROUGH R1
S01AdmnR1	Admin	LPS-DCA-TOMS RIVER-R1	LPS DCA TOMS RIVER R1
S01AdmnR1	Admin	LPS-DCA-UNION BEACH BOROUGH-R1	LPS DCA UNION BEACH BOROUGH R1
S01AdmnR1	Admin	LPS-DCA-UNION COUNTY-R1	LPS DCA UNION COUNTY R1
S01AdmnR1	Admin	LPS-DCA-WOODBRIDGE TOWNSHIP-R1	LPS DCA WOODBRIDGE R1
S01AdmnR1	Admin	PLANNING-DCA-R1	DCA PLANNING R1
S01AdmnR2	Admin	ADMIN-DOH-R2	DOH ADMINISTRATION R2
S01AdmnR2	Admin	ADMIN-NJRA-R2	NJRA ADMINISTRATION R2
S01AdmnR2	Admin	ADMN-DCA-R2	DCA ADMINISTRATION R2
S01AdmnR2	Admin	ADMN-DEP-R2	ADMN DEP ENVR R2
		ADMN-EDA-R2	EDA ADMINISTRATION R2
S01AdmnR2 S01AdmnR2	Admin	ADMN-HMFA-R2	HMFA ADMINISTRATION R2
	Admin_		
S01AdmnR2	Admin_		
S01AdmnR2	Admin_		
S01AdmnR2	Admin_		LPS DCA BRIGANTINE TWP R2
S01AdmnR2	Admin_		LPS DCA HAMILTON TWP R2
S01AdmnR2	Admin_		
S01AdmnR2	Admin_	LPS-DCA-KEANSBURG-R2	LPS DCA KEANSBURG R2
S01AdmnR2	Admin	LPS-DCA-LITTLE EGG HARBOR-R2	LPS DCA LITTLE EGG HARBOR R2
S01AdmnR2	Admin	LPS-DCA-LITTLE FERRY BOROUGH-R2	LPS DCA LITTLE FERRY BOROUGH R2
S01AdmnR2	Admin	LPS-DCA-MARGATE-R2	LPS DCA MARGATE R2
S01AdmnR2	Admin	LPS-DCA-MOONACHIE-R2	LPS DCA MOONACHIE R2
S01AdmnR2	Admin	LPS-DCA-OCEAN TWP-R2	LPS DCA OCEAN TWP R2
S01AdmnR2	Admin_	LPS-DCA-POINT PLEASANT BOROUGH-R2	LPS DCA POINT PLEASANT BOROUGH R2
S01AdmnR2	Admin_	LPS-DCA-PT.PLEASANT BEACH BOROUGH-R2	LPS DCA PT. PLEASANT BEACH BOROUGH R2
S01AdmnR2	Admin_	LPS-DCA-R2	DCA LOCAL PLANNING SERVICES R2
S01AdmnR2	Admin_	LPS-DCA-RUMSON BOROUGH-R2	LPS DCA RUMSON BOROUGH R2
S01AdmnR2	Admin_	LPS-DCA-SEA BRIGHT BOROUGH-R2	LPS DCA SEA BRIGHT BOROUGH R2
S01AdmnR2	Admin_	LPS-DCA-SEASIDE PARK BOROUGH-R2	LPS DCA SEASIDE PARK BOROUGH R2
S01AdmnR2	Admin_	LPS-DCA-SOMERS POINT CITY-R2	LPS DCA SOMERS POINT CITY R2
S01AdmnR2	Admin_	LPS-DCA-SOUTH RIVER BOROUGH-R2	LPS DCA SOUTH RIVER BOROUGH R2
S01AdmnR2	Admin_	LPS-DCA-STAFFORD-R2	LPS DCA STAFFORD R2
S01AdmnR2	Admin_	LPS-DCA-TUCKERTON BOROUGH-R2	LPS DCA TUCKERTON BOROUGH R2
S01AdmnR2	Admin_	LPS-DCA-UNION BEACH BOROUGH-R2	LPS DCA UNION BEACH BOROUGH R2
S01AdmnR2	Admin_	LPS-DCA-UNION COUNTY-R2	LPS DCA UNION COUNTY R1
S01AdmnR2	Admin	LPS-DCA-VENTOR CITY-R2	LPS DCA VENTOR CITY R2
S01AdmnR2	Admin	PLANNING-DCA-R2	DCA PLANNING R2
S01EconRevR1	Economic Revitaliztion	NCR-EDA-D&I-CLEARANCE-UN-SEASIDE HEIGHTS- R1	NCR EDA D&I CLEARANCE UN SEASIDE HEIGHTS R1
S01EconRevR1	Economic Revitaliztion	NCR-EDA-D&I-CLEARANCE-UN-SEASIDE PARK-R1	NCR EDA D&I CLEARANCE UN SEASIDE PARK R1

S01EconRevR1	Economic Revitaliztion	NCR-EDA-DEL-LMI-R1	NCR EDA DEL LMI R1
S01EconRevR1	Economic Revitaliztion	NCR-EDA-DEL-UN-R1	NCR EDA DEL UN R1
S01EconRevR1	Economic Revitaliztion	SBG-EDA-LMI-R1	GRANTS/RECOV LOANS TO SMALL BUSINESS EDA LMI R1
S01EconRevR1	Economic Revitaliztion	SBG-EDA-UN-R1	GRANTS/RECOV LOANS TO SMALL BUSINESS EDA UN R1
S01EconRevR1	Economic Revitaliztion	SBL-EDA-LMI-R1	DIRECT LOANS FOR SMALL BUSINESSES EDA LMI R1
S01EconRevR1	Economic Revitaliztion	SBL-EDA-UN-R1	DIRECT LOANS FOR SMALL BUSINESSES EDA UN R1
S01EconRevR1	Economic Revitaliztion	TMKT-EDA-LMI-R1	TOURISM MARKETING EDA LMI R1
S01EconRevR1	Economic Revitaliztion	TMKT-EDA-UN-R1	TOURISM MARKETING EDA UN R1
S01EconRevR2	Economic Revitaliztion	NCR-EDA-D&I-CLEARANCE-UN-SEASIDE HEIGHTS- R2	CLEARANCE AND DEMOLITION R2
S01EconRevR2	Economic Revitaliztion	NCR-EDA-D&I-CLEARANCE-UN-SEASIDE PARK-R2	CLEARANCE AND DEMOLITION R2
S01EconRevR2	Economic Revitaliztion	NCR-EDA-LMI-R2	NEIGHBORHOOD & COMMUNITY REVITALIZATION LMI R2
S01EconRevR2	Economic Revitaliztion	NCR-EDA-STREETSCAP-UN-HIGHLANDS-R2	RECONSTRUCTION/REHABILITATION OF PUBLIC FACILIT
S01EconRevR2	Economic Revitaliztion	NCR-EDA-STREETSCAPE-UN-BELMAR-R2	RECONSTRUCTION/REHABILITATION OF PUBLIC FACILIT
S01EconRevR2	Economic Revitaliztion	NCR-EDA-STREETSCAPE-UN-LONG BRANCH-R2	RECONSTRUCTION/REHABILITATION OF PUBLIC FACILI
S01EconRevR2	Economic Revitaliztion	NCR-EDA-STREETSCAPE-UN-MARGATE-R2	RECONSTRUCTION/REHABILITATION OF PUBLIC FACILI
S01EconRevR2	Economic Revitaliztion	NCR-EDA-STREETSCAPE-UN-NEPTUNE-R2	RECONSTRUCTION/REHABILITATION OF PUBLIC FACILI
S01EconRevR2	Economic Revitaliztion	NCR-EDA-STREETSCAPE-UN-OCEANPORT-R2	RECONSTRUCTION/REHABILITATION OF PUBLIC FACILI
S01EconRevR2	Economic Revitaliztion	NCR-EDA-STREETSCAPE-UN-SEA ISLE CITY-R2	RECONSTRUCTION/REHABILITATION OF PUBLIC FACILI
S01EconRevR2	Economic Revitaliztion	NCR-EDA-STREETSCAPE/D&I INFRA-LMI-R2	RECONSTRUCTION/REHABILITATION OF PUBLIC FACILI
S01EconRevR2	Economic Revitaliztion	NCR-EDA-STREETSCAPE/D&I INFRA-UN-R2	RECONSTRUCTION/REHABILITATION OF PUBLIC FACILI R2
S01EconRevR2	Economic Revitaliztion	NCR-EDA-UN-R2	NEIGHBORHOOD & COMMUNITY REVITALIZATION UN R2
S01EconRevR2	Economic Revitaliztion	SBG-EDA-LMI-R2	GRANTS/RECOV LOANS LMI R2
S01EconRevR2	Economic Revitaliztion	SBG-EDA-UN-R2	GRANTS/RECOV LOANS UN R2
S01EconRevR2	Economic Revitaliztion	SBL-EDA-LMI-R2	DIRECT LOANS FOR SMALL BUSINESSES EDA LMI R2
S01EconRevR2	Economic Revitaliztion	SBL-EDA-UN-R2	DIRECT LOANS FOR SMALL BUSINESSES EDA UN R2
S01EconRevR2	Economic Revitaliztion	TMKT-EDA-UN-R2	MARKETING
S01GovEntR1	Support For Governmental Entities	CODE-DCA-LMI-R1	CODE ENFORCEMENT DCA LMI R1
S01GovEntR1	Support For Governmental Entities	CODE-DCA-UN-R1	CODE ENFORCEMENT DCA UN R1
S01GovEntR1	Support For Governmental Entities	CODE-ZONING SUPPORT-DCA-1350-UN-R1	ZONING SUPPORT DCA UNION BEACH BORO UN R1
S01GovEntR1	Support For Governmental Entities	CODE-ZONING SUPPORT-DCA-1507-UN-R1	ZONING SUPPORT DCA BRICK TWP UN R1
S01GovEntR1	Support For Governmental Entities	CODE-ZONING SUPPORT-DCA-1508-UN-R1	ZONING SUPPORT DCA TOMS RIVER TWP UN R1
S01GovEntR1	Support For Governmental Entities	CODE-ZONING SUPPORT-DCA-1516-UN-R1	ZONING SUPPORT DCA LAVALLETTE BORO UN R1
S01GovEntR1	Support For Governmental Entities	CODE-ZONING SUPPORT-DCA-1517-UN-R1	ZONING SUPPORT DCA LITTLE EGG HARBOR TWP UN R1
S01GovEntR1	Support For Governmental Entities	CODE-ZONING SUPPORT-DCA-1528-LMI-R1	ZONING SUPPORT DCA SEASIDE PARK BORO LMI R1
S01GovEntR1	Support For Governmental Entities	CODE-ZONING SUPPORT-DCA-LMI-R1	CODE ZONING SUPPORT DCA LMI R1
S01GovEntR1	Support For Governmental Entities	CODE-ZONING SUPPORT-DCA-UN-R1	CODE ZONING SUPPORT DCA UN R1
S01GovEntR1	Support For Governmental Entities	EPS-DCA-LMI-R1-ASBURY PARK	PUBLIC SERVICES EPS DCA LMI R1 ASBURY PARK
S01GovEntR1	Support For Governmental Entities	EPS-DCA-LMI-R1-ATLANTIC CITY	PUBLIC SERVICES DCA LMI R1 ATLANTIC CITY
S01GovEntR1	Support For Governmental	EPS-DCA-LMI-R1-KEANSBURG BOE	PUBLIC SERVICES EPS DCA LMI R1 KEANSBURG BOE

	Entities		
S01GovEntR1	Support For Governmental Entities	EPS-DCA-LMI-R1-OCEAN COUNTY	PUBLIC SERVICES EPS DCA LMI R1 OCEAN COUNTY
S01GovEntR1	Support For Governmental Entities	EPS-DCA-LMI-R1-PINELAND BOE	PUBLIC SERVICES EPS DCA LMI R1 PINELANDS BOE
S01GovEntR1	Support For Governmental Entities	EPS-DCA-LMI-R1-SEA BRIGHT	PUBLIC SERVICES EPS DCA LMI R1 SEA BRIGHT
S01GovEntR1	Support For Governmental Entities	EPS-DCA-LMI-R1-TOMS RIVER BOE	EPS DCA LMI R1 - S TOMS RIVER ELEM SCHOOL
S01GovEntR1	Support For Governmental Entities	EPS-DCA-LMI-R1B-ATLANTIC CITY	PUBLIC SERVICES EPS DCA LMI R1B ATLANTIC CITY
S01GovEntR1	Support For Governmental Entities	EPS-DCA-UN-R1	ESSENTIAL PUBLIC SERVICES DCA UN R1
S01GovEntR1	Support For Governmental Entities	EPS-DCA-UN-R1-BRIGANTINE BOE	PUBLIC SERVICES EPS DCA UN R1 BRIGANTINE BOE
S01GovEntR1	Support For Governmental Entities	EPS-DCA-UN-R1-LAVALLETTE BOE	PUBLIC SERVICES EPS DCA UN R1 LAVALLETTE BOE
S01GovEntR1	Support For Governmental Entities	EPS-DCA-UN-R1-LITTLE EGG HARBOR BOE	PUBLIC SERVICES EPS DCA UN R1 LITTLE EGG HARBOR
S01GovEntR1	Support For Governmental Entities	EPS-DCA-UN-R1-OCEAN COUNTY	PUBLIC SERVICES UN R1 OCEAN COUNTY
S01GovEntR1	Support For Governmental Entities	EPS-DCA-UN-R1-PINELANDS BOE	PUBLIC SERVICES EPS DCA UN R1 PINELANDS BOE
S01GovEntR1	Support For Governmental Entities	EPS-DCA-UN-R1-SEA BRIGHT	PUBLIC SERVICES UN R1 SEA BRIGHT
S01GovEntR1	Support For Governmental Entities	EPS-DCA-UN-R1-TOMS RIVER	PUBLIC SERVICES DCA UN R1 TOMS RIVER
S01GovEntR1	Support For Governmental Entities	EPS-DCA-UN-R1-TOMS RIVER BOE	PUBLIC SERVICES EPS DCA UN R1 TOMS RIVER BOE
S01GovEntR1	Support For Governmental Entities	EPS-DCA-UN-R1B-SEA BRIGHT	PUBLIC SERVICES UN R1B SEA BRIGHT
S01GovEntR1	Support For Governmental Entities	FEMA MATCH-OMB-DEBRIS REMOVAL-UN-R1	FEMA MATCH OMB DEBRIS REMOVAL UN R1
S01GovEntR1	Support For Governmental Entities	FEMA MATCH-OMB-R1-PD-UN	FEMA PRGM DELIVERY COSTS R1
S01GovEntR1	Support For Governmental Entities	FEMA Match-OMB-R1-RECON/REHAB-UN	FEMA MATCH OMB R1 RECON/REHAB UN
S01GovEntR1	Support For Governmental Entities	FEMA MATCH-OMB-UN-R1	FEMA MATCH OMB UN R1
S01GovEntR1	Support For Governmental Entities	USD-DCA-LMI-R1	HOUSING UNSAFE STRUCTURE DEMO PROG DCA LMI R
S01GovEntR1	Support For Governmental Entities	USD-DCA-UN-R1	HOUSING UNSAFE STRUCTURE DEMO PROG DCA UN R1
S01GovEntR2	Support For Governmental Entities	CODE-DCA-LMI-R2	CODE ENFORCEMENT LMI R2
S01GovEntR2	Support For Governmental Entities	CODE-DCA-UN-R2	CODE ENFORCEMENT R2
S01GovEntR2	Support For Governmental Entities	CODE-ZONING SUPPORT-DCA-0513-LMI-R2	ZONING SUPPORT DCA W.WILDWOOD BORO LMI R2
S01GovEntR2	Support For Governmental Entities	CODE-ZONING SUPPORT-DCA-1319-UN-R2	ZONING SUPPORT DCA HIGHLANDS BORO UN R2
S01GovEntR2	Support For Governmental Entities	CODE-ZONING SUPPORT-DCA-1323-LMI-R2	ZONING SUPPORT DCA KEANSBURG BORO LMI R2
S01GovEntR2	Support For Governmental Entities	CODE-ZONING SUPPORT-DCA-1325-UN-R2	ZONING SUPPORT DCA LITTLE SILVER BORO UN R2
S01GovEntR2	Support For Governmental Entities	CODE-ZONING SUPPORT-DCA-1342-UN-R2	ZONING SUPPORT DCA SEA BRIGHT BORO UN R2
S01GovEntR2	Support For Governmental	CODE-ZONING SUPPORT-DCA-1350-UN-R2	ZONING SUPPORT DCA UNION BEACH BORO UN R2
S01GovEntR2	Entities Support For Governmental	CODE-ZONING SUPPORT-DCA-1507-UN-R2	ZONING SUPPORT DCA BRICK TWP UN R2
S01GovEntR2	Entities Support For Governmental	CODE-ZONING SUPPORT-DCA-1508-UN-R2	ZONING SUPPORT DCA TOMS RIVER TWP UN R2
S01GovEntR2	Entities Support For Governmental	CODE-ZONING SUPPORT-DCA-1516-UN-R2	ZONING SUPPORT DCA LAVALLETTE BORO UN R2
S01GovEntR2	Entities Support For Governmental	CODE-ZONING SUPPORT-DCA-1517-UN-R2	ZONING SUPPORT DCA LITTLE EGG HARBOR TWP UN
	Entities Support For Governmental		R2           ZONING SUPPORT DCA SEASIDE PARK BORO LMI R2

I	Entities	I	1
S01GovEntR2	Support For Governmental	CODE-ZONING SUPPORT-DCA-1531-UN-R2	ZONING SUPPORT DCA STAFFORD TWP UN R2
	Entities		
S01GovEntR2	<u>Support For Governmental</u> Entities	CODE-ZONING SUPPORT-DCA-LMI-R2	ZONING LMI R2
S01GovEntR2	Support For Governmental Entities	CODE-ZONING SUPPORT-DCA-UN-R2	ZONING UN R2
S01GovEntR2	<u>Support For Governmental</u> <u>Entities</u>	EPS-DCA-LMI-R2	EPS DCA LMI R2
S01GovEntR2	Support For Governmental Entities	EPS-DCA-LMI-R2-SEASIDE HEIGHTS	PUBLIC SERVICES LMI R2 SEASIDE HEIGHTS
S01GovEntR2	<u>Support For Governmental</u> Entities	EPS-DCA-LMI-R2-TOMS RIVER REG BOE	PUBLIC SERVICES LMI R2 TOMS RIVER REG BOE
S01GovEntR2	Support For Governmental Entities	EPS-DCA-UN-R2	EPS DCA UN R2
S01GovEntR2	Support For Governmental Entities	EPS-DCA-UN-R2-BRICK TWP	PUBLIC SERVICES UN R2 BRICK TWP
S01GovEntR2	Support For Governmental Entities	EPS-DCA-UN-R2-OCEAN COUNTY	PUBLIC SERVICES UN R2 OCEAN COUNTY
S01GovEntR2	Support For Governmental Entities	EPS-DCA-UN-R2-SEASIDE PARK	PUBLIC SERVICES UN R2 SEASIDE PARK
S01GovEntR2	Support For Governmental Entities	EPS-DCA-UN-R2-TOMS RIVER REG BOE	PUBLIC SERVICES UN R2 TOMS RIVER REG BOE
S01GovEntR2	Support For Governmental Entities	EPS-DCA-UN-R2-TOMS RIVER TWP	PUBLIC SERVICES UN R2 TOMS RIVER TWP
S01GovEntR2	Support For Governmental Entities	USD-DCA-LMI-R2	UNSAFE STRUCTURE LMI R2
S01GovEntR2	Support For Governmental Entities	USD-DCA-UN-R2	UNSAFE STRUCTURE UN R2
S01HmHsqR1	Homeowner Housing	HRP-DCA-LMI-R1	HOUSING RESETTLEMENT PROGRAM DCA LMI R1
S01HmHsqR1	Homeowner Housing	HRP-DCA-UN-R1	HOUSING RESETTLEMENT PROGRAM DCA UN R1
S01HmHsqR1	Homeowner Housing	RREM-DCA-LMI-R1	RREM DCA LMI R1
S01HmHsqR1	Homeowner Housing	RREM-DCA-UN-R1	RREM DCA UN R1
S01HmHsgR2	Homeowner Housing	BAB-DEP-LMI-R2	BLUE ACRES BUYOUT PROGRAM LMI R2
S01HmHsqR2	Homeowner Housing	BAB-DEP-UN-R2	BLUE ACRES BUYOUT PROGRAM UN R2
S01HmHsgR2	Homeowner Housing	HRB-DCA-LMI-R2	LMI HOMEOWNERS REBUILDING PRGM R2
S01HmHsgR2	Homeowner Housing	HRP-DCA-LMI-R2	HOUSING RESETTLEMENT PROGRAM DCA LMI R2
S01HmHsgR2	Homeowner Housing	HRP-DCA-UN-R2	HOUSING RESETTLEMENT PROGRAM DCA UN R2
S01HmHsgR2	Homeowner Housing	RREM-DCA-LMI-R2	RREM DCA LMI R2
S01HmHsgR2	Homeowner Housing	RREM-DCA-UN-R2	RREM DCA UN R2
S01InfrastructureR2	Infrastructure	ERB-EDA-LMI-R2	NJ ENERGY RESILIENCE BANK LMI R2
S01InfrastructureR2	Infrastructure	ERB-EDA-UN-R2	NJ ENERGY RESILIENCE BANK UN R2
S01InfrastructureR2	Infrastructure	FEMA MATCH-OMB-DEBRIS REMOVAL-UN-R2	FEMA MATCH OMB DEBRIS REMOVAL UN R2
S01InfrastructureR2	Infrastructure	FEMA MATCH-OMB-R2-PD-UN	FEMA PRGM DELIVERY COSTS R2
S01InfrastructureR2	Infrastructure	FEMA MATCH-OMB-R2-RECON/REHAB-LMI	FEMA MATCH OMB R2 RECON/REHAB LMI
S01InfrastructureR2	Infrastructure_	FEMA Match-OMB-R2-RECON/REHAB-UN	FEMA MATCH OMB R2 RECON/REHAB UN
S01InfrastructureR2	Infrastructure	FEMA MATCH-OMB-UN-R2	FEMA MATCH OMB UN R2
S01InfrastructureR2	Infrastructure_	FHRA-DEP-LMI-R2	FLOOD HAZARD RISK ACQUISITION LMI R2
S01InfrastructureR2	Infrastructure	FHRA-DEP-UN-R2	FLOOD HAZARD RISK ACQUISITION UN R2
S01InfrastructureR2	Infrastructure_	FHRI-DEP-LMI-R2	FLOOD HAZARD RISK INFRASTRUCTURE LMI R2
S01InfrastructureR2	Infrastructure	FHRI-DEP-UN-R2	FLOOD HAZARD RISK INFRASTRUCTURE UN R2
S01RentHsgR1	Rental Housing	INCLL-DCA-LMI-R1	INCENTIVE FOR LANDLORDS DCA LMI R1
S01RentHsgR1	Rental Housing	LMF-HMFA-02508-LMI-R1	GREEN HERON POINT LMI R1
S01RentHsgR1	Rental Housing	LMF-HMFA-02589-LMI-R1	GLENNVIEW TOWNHOUSES PHASE II LMI R1
S01RentHsgR1	Rental Housing	LMF-HMFA-02599-LMI-R1	WILLOWS AT WARETOWN LMI R1
S01RentHsgR1	Rental Housing	LMF-HMFA-02683-LMI-R1	BEACHVIEW RESIDENCE LMI R1
S01RentHsgR1	Rental Housing	LMF-HMFA-02704-LMI-R1	CONIFER VILLAGE AT RITTENBERG HMFA LMI R1
S01RentHsgR1	Rental Housing	LMF-HMFA-02732-LMI-R1	GREGORY SCHOOL & GARRETT STREET ANNEX LMI R1
S01RentHsgR1	Rental Housing	LMF-HMFA-02735-LMI-R1	REINHARD MANOR HMFA LMI-R1
S01RentHsqR1	Rental Housing	LMF-HMFA-02756-LMI-R1	HARRISON SENIOR HOUSING-R1

S01RentHsqR1	Rental Housing	LMF-HMFA-02772-LMI-R1	THE MEADOWS (ATLANTIC CITY HOPE VI) LMI R1
S01RentHsgR1	Rental Housing	LMF-HMFA-02787-LMI-R1	SOMERSET STREET MEWS LMF HMFA LMI R1
S01RentHsgR1	Rental Housing	LMF-HMFA-02836-LMI-R1	AKABE VILLAGE APARTMENTS LMI R1
S01RentHsqR1	Rental Housing	LMF-HMFA-02837-LMI-R1	MEADOW LARK RUN LMI R1
S01RentHsgR1	Rental Housing	LMF-HMFA-02844-LMI-R1	HERITAGE VILLAGE AT BLOOMFIELD LMI R1
S01RentHsgR1	Rental Housing	LMF-HMFA-02845-LMI-R1	FREEDOM VILLAGE AT TOMS RIVER LMI R1
S01RentHsgR1	Rental Housing	LMF-HMFA-02850-LMI-R1	KILMER HOMES PHASE I R1
S01RentHsqR1	Rental Housing	LMF-HMFA-02851-LMI-R1	KILMER HOMES PHASE II R1
S01RentHsgR1	Rental Housing	LMF-HMFA-02853-LMI-R1	CATHERINE TODD SENIOR LIVING CENTER LMI R1
S01RentHsgR1	Rental Housing	LMF-HMFA-02856-LMI-R1	SPRUCE STREET SENIORS R1
S01RentHsqR1	Rental Housing	LMF-HMFA-02858-LMI-R1	OCEAN GREEN SENIOR APARTMENTS R1
S01RentHsgR1	Rental Housing	LMF-HMFA-02859-LMI-R1	CAROLINA & CONNECTICUT CRESCENT LMI R1
S01RentHsqR1	Rental Housing	LMF-HMFA-02861-LMI-R1	EGG HARBOR HOTEL CONVERSION LMI R1
S01RentHsqR1	Rental Housing	LMF-HMFA-02869-LMI-R1	WESTMONT STATION LMI R1
S01RentHsqR1	Rental Housing	LMF-HMFA-02870-LMI-R1	WOODROW WILSON III HMFA LMI R1
S01RentHsgR1	Rental Housing	LMF-HMFA-02878-LMI-R1	THE RESIDENCES AT WILLOW POND VILLAGE LMI R1
S01RentHsqR1		LMF-HMFA-02879-LMI-R1	1
	Rental Housing	LMF-HMFA-02879-LMI-R1	BROAD PHASE II LMI R1
S01RentHsqR1	Rental Housing	<u>LMF-HMFA-02883-LMI-R1</u> LMF-HMFA-02884-LMI-R1	PLEASANTVILLE-MIXED INCOME LMI R1 PLEASANTVILLE-MIXED USE LMI R1
S01RentHsqR1	Rental Housing		
S01RentHsgR1	Rental Housing	LMF-HMFA-02885-LMI-R1	FRANKLIN MANOR LMI R1
S01RentHsgR1	Rental Housing		HMFA MF DELIVERY COSTS R1
S01RentHsgR1	Rental Housing	LMF-HMFA-LMI-R1	LARGE MULTI-FAMILY HMFA LMI R1
S01RentHsgR1	Rental Housing	NEP-DCA-0012-LMI-R1-313-315 SECOND STREET	NEIGHBORHOOD ENHANCEMENT PROG DCA LMI (BLIGHT) R1
S01RentHsgR1	Rental Housing	NEP-DCA-0013-LMI-R1-279 SECOND STREET	NEIGHBORHOOD ENHANCEMENT PROG DCA LMI (BLIGHT) R1
S01RentHsgR1	Rental Housing	NEP-DCA-0014-LMI-R1-1175 MARY STREET	NEIGHBORHOOD ENHANCEMENT PROG DCA LMI (BLIGHT) R1
S01RentHsgR1	Rental Housing	NEP-DCA-0065-LMI-R1-OAKWOOD AVENUE REDEVELOPMENT	NEIGHBORHOOD ENHANCEMENT PROG DCA LMI (BLIGHT) R1
S01RentHsgR1	Rental Housing	NEP-DCA-0066-LMI-R1-BALLANTINE MANSION	NEIGHBORHOOD ENHANCEMENT PROG DCA LMI (BLIGHT) R1
S01RentHsgR1	Rental Housing	NEP-DCA-LMI-R1	NEIGHBORHOOD ENHANCEMENT PROG DCA LMI (BLIGHT) R1
S01RentHsgR1	Rental Housing	NEP-DCA-UN-R1	NEIGHBORHOOD ENHANCEMENT PROG DCA UN (BLIGHT) R1
S01RentHsgR1	Rental Housing	PREDEV-NJRA-R1	PRE-DEVELOPMENT FUND NJRA R1
S01RentHsgR1	Rental Housing	SHBA-HMFA-LMI-R1	SANDY HOME BUYER ASSISTANCE PROGRAM HMFA LMI R1
S01RentHsgR1	Rental Housing	SNH-HMFA-02463-LMI-R1	CAPSTAN SUPPOTIVE HOUSING R1
S01RentHsqR1	Rental Housing	SNH-HMFA-02669-LMI-R1	HIGH STREET HEIGHTS R1
S01RentHsqR1	Rental Housing	SNH-HMFA-02709-LMI-R1	DINA'S DWELLING LMI R1
S01RentHsgR1	Rental Housing	SNH-HMFA-02845-LMI-R1	FREEDOM VILLAGE AT TOMS RIVER LMI R1
S01RentHsqR1	Rental Housing	SNH-HMFA-02850-LMI-R1	KILMER HOMES PHASE I R1
S01RentHsgR1	Rental Housing	SNH-HMFA-02851-LMI-R1	KILMER HOMES PHASE II R1
S01RentHsqR1	Rental Housing	SNH-HMFA-02858-LMI-R1	OCEAN GREEN SENIOR APARTMENTS R1
S01RentHsgR1	Rental Housing	SNH-HMFA-02888-LMI-R1	ALPHA DRIVE SUPPORTIVE HOUSING R1
S01RentHsqR1	Rental Housing	SNH-HMFA-02893-LMI-R1	LANDIS AVENUE LMI R1
S01RentHsqR1	Rental Housing	SNH-HMFA-02895-LMI-R1	TENAFLY SUPPORTIVE HOUSING LMI R1
S01RentHsgR1	Rental Housing	SNH-HMFA-02903-LMI-R1	FRANKIE'S HOME LMI R1
S01RentHsqR1	Rental Housing	SNH-HMFA-02931-LMI-R1	CRANFORD BENJAMIN HOMES LMI R1
S01RentHsqR1	Rental Housing	SNH-HMFA-02953-LMI-R1	SHERMAN AVE SUPPORTIVE HOUSING LMI R1
		1	
S01RentHsqR1	Rental Housing	SNH-HMFA-02969-LMI-R1	CHURCH STREET SUPPORTIVE HOUSING LMI R1
S01RentHsgR1	Rental Housing	SNH-HMFA-02974-LMI-R1	PASCACK ROAD LMI R1
S01RentHsgR1	Rental Housing	SNH-HMFA-DEL-R1	HMFA DELIVERY COST
S01RentHsgR1	Rental Housing	SNH-HMFA-LMI-R1	SPECIAL NEEDS HOUSING HMFA LMI R1
S01RentHsgR1	Rental Housing	SRP-DCA-LMI-R1	SMALL RENTAL PROPERTIES DCA LMI MF R1

S01RentHsgR2	Rental Housing	INCLL-DCA-LMI-R2	INCENTIVES FOR LANDLORDS LMI R2
S01RentHsgR2	Rental Housing	LMF-HMFA-02508-LMI-R2	GREEN HERON POINT LMI R2
S01RentHsgR2	Rental Housing	LMF-HMFA-02589-LMI-R2	GLENNVIEW TOWNHOUSES PHASE II LMI R2
S01RentHsgR2	Rental Housing	LMF-HMFA-02599-LMI-R2	WILLOWS AT WARETOWN LMI R2
S01RentHsgR2	Rental Housing	LMF-HMFA-02683-LMI-R2	BEACHVIEW RESIDENCE LMI R2
S01RentHsgR2	Rental Housing	LMF-HMFA-02772-LMI-R2	THE MEADOWS (ATLANTIC CITY HOPE VI) LMI R2
S01RentHsgR2	Rental Housing	LMF-HMFA-02836-LMI-R2	AKABE VILLAGE APARTMENTS LMI R2
S01RentHsgR2	Rental Housing	LMF-HMFA-02844-LMI-R2	HERITAGE VILLAGE AT BLOOMFIELD LMI R2
S01RentHsgR2	Rental Housing	LMF-HMFA-02845-LMI-R2	FREEDOM VILLAGE AT TOMS RIVER LMI R2
S01RentHsgR2	Rental Housing	LMF-HMFA-02853-LMI-R2	CATHERINE TODD SENIOR LIVING CENTER LMI R2
S01RentHsgR2	Rental Housing	LMF-HMFA-02858-LMI-R2	OCEAN GREEN SENIOR APARTMENTS R2
S01RentHsgR2	Rental Housing	LMF-HMFA-02859-LMI-R2	CAROLINA & CONNECTICUT CRESCENT LMI R2
S01RentHsgR2	Rental Housing	LMF-HMFA-02878-LMI-R2	THE RESIDENCES AT WILLOW POND VILLAGE LMI R2
S01RentHsgR2	Rental Housing	LMF-HMFA-02879-LMI-R2	BROAD PHASE II LMI R2
S01RentHsgR2	Rental Housing	LMF-HMFA-02883-LMI-R2	PLEASANTVILLE-MIXED INCOME LMI R2
S01RentHsgR2	Rental Housing	LMF-HMFA-02884-LMI-R2	PLEASANTVILLE-MIXED USE LMI R2
S01RentHsgR2	Rental Housing	LMF-HMFA-02885-LMI-R2	FRANKLIN MANOR LMI R2
S01RentHsqR2	Rental Housing	LMF-HMFA-02915-LMI-R2	A.HARRY MOORE PHASE IV LMI R2
S01RentHsqR2	Rental Housing	LMF-HMFA-DEL-R2	HMFA MF DELIVERY COSTS R2
S01RentHsqR2	Rental Housing	LMF-HMFA-LMI-R2	LMF MULTI FAMILY LMI R2
S01RentHsgR2	Rental Housing	LMF-HMFA-UN-R2	LMF MULTI FAMILY UN R2
S01RentHsgR2	Rental Housing	NEP-DCA-0012-LMI-R2-313-315 SECOND STREET	NEIGHBORHOOD ENHANCEMENT PROG DCA LMI (BLIGHT) R2
S01RentHsgR2	Rental Housing	NEP-DCA-0013-LMI-R2-279 SECOND STREET	NEIGHBORHOOD ENHANCEMENT PROG DCA LMI (BLIGHT) R2
S01RentHsgR2	Rental Housing	NEP-DCA-0014-LMI-R2-1175 MARY STREET	NEIGHBORHOOD ENHANCEMENT PROG DCA LMI (BLIGHT) R2
S01RentHsgR2	Rental Housing	NEP-DCA-0065-LMI-R2-OAKWOOD AVENUE REDEVELOPMENT	NEIGHBORHOOD ENHANCEMENT PROG DCA LMI (BLIGHT) R2
S01RentHsgR2	Rental Housing	NEP-DCA-0066-LMI-R2-BALLANTINE MANSION	NEIGHBORHOOD ENHANCEMENT PROG DCA LMI (BLIGHT) R2
S01RentHsgR2	Rental Housing	NEP-DCA-0078-LMI-R2-82 FIRST STREET	NEIGHBORHOOD ENHANCEMENT PROG DCA LMI (BLIGHT) R2
S01RentHsgR2	Rental Housing	NEP-DCA-0086-LMI-R2-ALPINE APARTMENTS	NEIGHBORHOOD ENHANCEMENT PROG DCA LMI (BLIGHT) R2
S01RentHsgR2	Rental Housing	NEP-DCA-0229-LMI-R2-MAIN STREET AFFORDABLE	NEIGHBORHOOD ENHANCEMENT PROG DCA LMI (BLIGHT) R2
S01RentHsgR2	Rental Housing	NEP-DCA-0234-LMI-R2-RENAISSANCE PLAZA	NEIGHBORHOOD ENHANCEMENT PROG DCA LMI (BLIGHT) R2
S01RentHsgR2	Rental Housing	NEP-DCA-LMI-R2	Neighborhood Enhancement Program LMI R2
S01RentHsgR2	Rental Housing	PREDEV-NJRA-R2	PREDEVELOPMENT FUND R2
S01RentHsgR2	Rental Housing	SHBA-HMFA-LMI-R2	SANDY HOME BUYER ASSISTANCE PROGRAM HMFA LMI R2
S01RentHsgR2	Rental Housing	SNH-HMFA-02463-LMI-R2	CAPSTAN SUPPOTIVE HOUSING R2
S01RentHsgR2	Rental Housing	SNH-HMFA-02669-LMI-R2	HIGH STREET HEIGHTS R2
S01RentHsgR2	Rental Housing	SNH-HMFA-02687-LMI-R2	MARY'S HOUSE LMI R2
S01RentHsgR2	Rental Housing	SNH-HMFA-02709-LMI-R2	DINA'S DWELLING LMI R2
S01RentHsgR2	Rental Housing	SNH-HMFA-02722-LMI-R2	DANFORTH SUPPORTIVE HOUSING II LMI R2
S01RentHsgR2	Rental Housing	SNH-HMFA-02724-LMI-R2	DANFORTH SUPPORTIVE HOUSING 1 LMI R2
S01RentHsgR2	Rental Housing	SNH-HMFA-02888-LMI-R2	ALPHA DRIVE SUPPORTIVE HOUSING R2
S01RentHsgR2	Rental Housing	SNH-HMFA-02893-LMI-R2	LANDIS AVENUE LMI R2
S01RentHsgR2	Rental Housing	SNH-HMFA-02895-LMI-R2	TENAFLY SUPPORTIVE HOUSING LMI R2
S01RentHsgR2	Rental Housing	SNH-HMFA-02901-LMI-R2	ASHWOOD DRIVE SUPPORTIVE HOUSING LMI R2
S01RentHsqR2	Rental Housing	SNH-HMFA-02902-LMI-R2	TEXAS ROAD SUPPORTIVE HOUSING R2
S01RentHsqR2	Rental Housing	SNH-HMFA-02903-LMI-R2	FRANKIE'S HOME LMI R2
S01RentHsgR2	Rental Housing	SNH-HMFA-02956-LMI-R2	UNION STREET SUPPORTIVE HOUSING LMI R2
S01RentHsgR2	Rental Housing	SNH-HMFA-02968-LMI-R2	MOUNTAIN AVE SUPPORTIVE HOUSING LMI R2
S01RentHsqR2	Rental Housing	SNH-HMFA-02969-LMI-R2	CHURCH STREET SUPPORTIVE HOUSING LMI R2

S01RentHsgR2	Rental Housing	SNH-HMFA-02974-LMI-R2	PASCACK ROAD LMI R2
S01RentHsgR2	Rental Housing	SNH-HMFA-DEL-R2	HMFA DELIVERY COST
S01RentHsgR2	Rental Housing	SNH-HMFA-LMI-R2	SANDY SPECIAL NEEDS HOUSING LMI R2
S01RentHsgR2	Rental Housing	SRP-DCA-LMI-R2	SMALL RENTAL PROPERTIES LMI R2
S01SupSrvsR1	Supportive Services	HCS-DCA-LMI-R1	HOUSING COUNSELING SERVICES DCA LMI R1
S01SupSrvsR1	Supportive Services	SSP-DCA-LMI-R1	DCA HOMELESS HOUSING LMI R1
S01SupSrvsR1	Supportive Services	SSP-DEP-UN-R1-MOSQUITO CONTROL	SUPPORTIVE SERVICES DEP MOSQUITO CONTROL UN R1
S01SupSrvsR1	Supportive Services	SSP-DOH-UN-R1-MOSQUITO SURVEILLANCE	SUPPORTIVE SERVICES DOH MOSOUITO SURVEILLANCE
S01SupSrvsR2	Supportive Services	HCS-DCA-LMI-R2	HCS DCA LMI R2
S01SupSrvsR2	Supportive Services	LHR-DCA-LMI-BOH-R2	LEAD HAZARD REDUCTION BOROUGH OF HIGHLANDS LMI R2
S01SupSrvsR2	Supportive Services	LHR-DCA-LMI-R2	LEAD HAZARD REDUCTION LMI R2
S01SupSrvsR2	Supportive Services	SSP-DCA-LMI-R2	DCA HOMELESS HOUSING R2
S01SupSrvsR2	Supportive Services	SSP-DEP-UN-R2-MOSOUITO CONTROL	Supportive Services DEP
S01SupSrvsR2	Supportive Services	SSP-DOH-UN-R2-MOSQUITO SURVEILLANCE	Supportive Services DOH

## **Activities**

Project # / Project Title: S01AdmnR1 / Admin

Grantee Activity Number: ADMN-DCA-R1

Activity Category: Administration

Project Number: S01AdmnR1

Projected Start Date: 05/13/2013

National Objective: N/A

Responsible Organization: New Jersey Department of Community Affairs

Benefit Type: N/A

Overall	Jan 1 thru Mar 31, 2015	To Date
Total Projected Budget from All Sources:	N/A	\$57,698,631.40
Total Budget:	(\$8,061,954.87)	\$57,698,631.40
Total Obligated:	(\$8,061,954.87)	\$59,313,045.13
Total Funds Drawdown	\$3,954,478.18	\$57,698,631.40
Program Funds Drawdown:	\$3,954,478.18	\$57,698,631.40
Program Income Drawdown:	\$0.00	\$0.00
Program Income Received:	\$0.00	\$0.00
Total Funds Expended:	\$998,133.25	\$57,698,631.40
New Jersey Department of Community Affairs	\$998,133.25	\$57,698,631.40
Match Contributed:	\$0.00	\$0.00

#### **Activity Description:**

Funding for the operating costs associated with day-to-day management of CDBG-DR programs. Round 1 05/13/13-05/12/15.

Location Description: Trenton

https://drgr.hud.gov/DRGRWeb/qpr.do? url=report.do&submit=Landing& submit=View... 4/30/2015

Activity Title: DCA ADMINISTRATION R1

Activity Status: Under Way

Project Title: Admin

Projected End Date: 05/12/2015

**Completed Activity Actual End Date:** 

The Sandy Recovery Division (SRD) of the Department of Community Affairs (DCA) was created in the aftermath of Superstorm Sandy to administer the CDBG Disaster Recovery (CDBG-DR) funds approved by Congress on January 29, 2013 and allocated to the State of New Jersey. Personnel were hired from around the United States, as well as, within New Jersey, with experience in all aspects of CDBG programs. Managers and staff were retained in areas of homeownership housing, multifamily, rental and supportive housing, economic development, policy and reporting, finance, monitoring and compliance. The administrative budget is used to fund administrative staff costs, IT, reporting and technical experts to advise on CDBG-DR policy and program implementation.

Activity Location: Address	City	State	Zip	Status / Accept Visible on PDF?
No Activity Locations Found				
Other Funding Sources Bu Match Sources	dgeted - Detail		A	mount
No Other Match Funding Sources For	und			
Other Funding Sources			Amou	int
No Other Funding Sources Found				
Activity Supporting Docum	ants:			

#### Activity Supporting Documents:

Activity Supporting Documents: None

#### Grantee Activity Number: Admn-EDA-R1

Activity Category: Administration

Project Number: S01AdmnR1

**Projected Start Date:** 05/13/2013

National Objective: N/A

Responsible Organization: New Jersey Economic Development Authority

Benefit Type: N/A

,		
Overall	Jan 1 thru Mar 31, 2015	To Date
Total Projected Budget from All Sources:	N/A	\$477,723.20
Total Budget:	(\$427,776.80)	\$477,723.20
Total Obligated:	(\$427,776.80)	\$477,723.20
Total Funds Drawdown	\$34,304.72	\$477,723.20
Program Funds Drawdown:	\$34,304.72	\$477,723.20
Program Income Drawdown:	\$0.00	\$0.00
Program Income Received:	\$0.00	\$0.00
Total Funds Expended:	\$34,304.72	\$477,723.20
New Jersey Economic Development Authority	\$34,304.72	\$477,723.20
Match Contributed:	\$0.00	\$0.00

#### **Activity Description:**

Adminstrative services associated with EDA progrems

#### **Location Description:** 9 counties

#### **Activity Progress Narrative:**

https://drgr.hud.gov/DRGRWeb/qpr.do? url=report.do&submit=Landing& submit=View... 4/30/2015

# Activity Title: EDA ADMIN R1

Activity Status: Under Way

**Project Title:** Admin

**Projected End Date:** 05/12/2015

**Completed Activity Actual End Date:** 

The NJEDA is actively working to assist businesses and municipalities throughout the state. Administrative funds have been drawn down to pay for supplies, payroll and temporary help.

Activity Location: Address	City	State	Zip	Status / Accept Visible on PDF?
No Activity Locations Found				
Other Funding Sources Budgeted - Match Sources	Detail			Amount
No Other Match Funding Sources Found				
Other Funding Sources			Amo	unt
No Other Funding Sources Found				
Activity Supporting Documents: Activity Supporting Documents: None				

Activity Title: HMFA ADMINISTRATION R1

Activity Status: Under Way

**Projected End Date:** 

**Completed Activity Actual End Date:** 

Project Title: Admin

05/12/2015

Grantee Activity Number: ADMN-HMFA-R1

Activity Category: Administration

Project Number: S01AdmnR1

Projected Start Date: 05/13/2013

National Objective: N/A

**Responsible Organization:** New Jersey Housing Mortgage Finance Agency

Benefit Type: N/A

Overall	Jan 1 thru Mar 31, 2015	To Date
Total Projected Budget from All Sources:	N/A	\$509,903.82
Total Budget:	\$0.00	\$509,903.82
Total Obligated:	\$0.00	\$617,702.06
Total Funds Drawdown	\$27,111.24	\$509,903.82
Program Funds Drawdown:	\$27,111.24	\$509,903.82
Program Income Drawdown:	\$0.00	\$0.00
Program Income Received:	\$0.00	\$0.00
Total Funds Expended:	\$0.00	\$509,903.82
New Jersey Housing Mortgage Finance Agency	\$0.00	\$509,903.82
Match Contributed:	\$0.00	\$0.00

#### **Activity Description:**

Administrative costs associated with implementing HMFA programs.

#### **Location Description:**

9 counties.

#### **Activity Progress Narrative:**

Administrative funds have been drawn down to pay for supplies, payroll and supplemental staff.

Activity Location:				
Address	City	State	Zip	Status / Accept Visible

#### Activity Supporting Documents: Activity Supporting Documents:

None

#### Grantee Activity Number: LPS-DCA-ABERDEEN TWP-R1

Activity Category: Planning

Project Number: S01AdmnR1

Projected Start Date: 05/13/2013

National Objective: N/A

**Responsible Organization:** ABERDEEN TOWNSHIP

Benefit Type: Area Benefit (Census)

LPS	DCA	ABERD	DEEN	TWP	R1

Activity Status: Under Way

Project Title: Admin

Activity Title:

Projected End Date: 05/12/2015

**Completed Activity Actual End Date:** 

Overall	Jan 1 thru Mar 31, 2015	To Date
Total Projected Budget from All Sources:	N/A	\$45,385.36
Total Budget:	\$45,385.36	\$45,385.36
Total Obligated:	\$45,385.36	\$45,385.36
Total Funds Drawdown	\$13,205.36	\$45,385.36
Program Funds Drawdown:	\$13,205.36	\$45,385.36
Program Income Drawdown:	\$0.00	\$0.00
Program Income Received:	\$0.00	\$0.00
Total Funds Expended:	\$13,205.36	\$45,385.36
ABERDEEN TOWNSHIP	\$13,205.36	\$45,385.36
Match Contributed:	\$0.00	\$0.00

Accomplishments Performance Measures				
	This Report Period		Cumulative Actual Total / Expect	ed
	Total		Total	
# of Plans or Planning Products		0		1/1

#### LMI%:

Activity Description: STRATEGIC RECOVERY PLANNING REPORTS.

#### **Location Description:**

ABERDEEN TOWNSHIP, MONMOUTH COUNTY.

#### **Activity Progress Narrative:**

Aberdeen Twp. is continuing to work on the Master Plan Reexamination Report and has not completed a planning product this quarter.

#### **Activity Location:**

Address	City	State	Zip	Status / Ad	ccept Visible on PDF?
No Activity Locations Found					
Other Funding Sources Budgeted - De Match Sources	etail		An	nount	
No Other Match Funding Sources Found					
Other Funding Sources			Amoun	t	
No Other Funding Sources Found					
Activity Supporting Documents: Activity Supporting Documents:					
None					

#### Grantee Activity Number: LPS-DCA-ATLANTIC CITY-R1

Activity Category: Planning

Project Number: S01AdmnR1

Projected Start Date: 05/13/2013

National Objective: N/A

Responsible Organization: Atlantic City

Benefit Type: Area Benefit (Census)

#### Activity Title: LPS DCA ATLANTIC CITY R1

Activity Status: Under Way

Project Title: Admin

Projected End Date: 05/12/2015

**Completed Activity Actual End Date:** 

Overall	Jan 1 thru Mar 31, 2015	To Date
Total Projected Budget from All Sources:	N/A	\$5,000.00
Total Budget:	\$5,000.00	\$5,000.00
Total Obligated:	\$5,000.00	\$5,000.00
Total Funds Drawdown	\$0.00	\$5,000.00
Program Funds Drawdown:	\$0.00	\$5,000.00
Program Income Drawdown:	\$0.00	\$0.00
Program Income Received:	\$0.00	\$0.00
Total Funds Expended:	\$0.00	\$5,000.00
Atlantic City	\$0.00	\$5,000.00
Match Contributed:	\$0.00	\$0.00

#### **Accomplishments Performance Measures**

	This Report Period	Cumulative Actual Tota	al / Expected
	Total	Total	
# of Plans or Planning Products		0	1/1

LMI%: 80.37

#### Activity Description: RFP PREPARATION.

Location Description:

ATLANTIC CITY, ATLANTIC COUNTY.

#### **Activity Progress Narrative:**

Atlantic City is working on various Phase 2 plans but did not complete a planning product this quarter.

Activity Location:				
Address	City	State	Zip	Status / Accept Visible on PDF?
No Activity Locations Found				
Other Funding Sources Bu Match Sources	dgeted - Detail		Amo	ount
No Other Match Funding Sources Fo	und			
Other Funding Sources			Amount	
No Other Funding Sources Found				
Activity Supporting Docun Activity Supporting Documents: None	ients:			

#### Grantee Activity Number: LPS-DCA-ATLANTIC COUNTY-R1

Activity Category: Planning

Project Number: S01AdmnR1

Projected Start Date: 05/13/2013

National Objective: N/A

**Responsible Organization:** Atlantic County

Benefit Type: Area Benefit (Census) Activity Title: LPS DCA ATLANTIC COUNTY R1

Activity Status: Under Way

Project Title: Admin

Projected End Date: 05/12/2015

**Completed Activity Actual End Date:** 

Overall	Jan 1 thru Mar 31, 2015	To Date
Total Projected Budget from All Sources:	N/A	\$29,985.00
Total Budget:	\$29,985.00	\$29,985.00
Total Obligated:	\$29,985.00	\$29,985.00
Total Funds Drawdown	\$13,296.25	\$29,985.00
Program Funds Drawdown:	\$13,296.25	\$29,985.00
Program Income Drawdown:	\$0.00	\$0.00
Program Income Received:	\$0.00	\$0.00
Total Funds Expended:	\$13,296.25	\$29,985.00
Atlantic County	\$13,296.25	\$29,985.00
Match Contributed:	\$0.00	\$0.00

#### **Accomplishments Performance Measures**

	This Report Period	Cumulative Actual Tot	al / Expected	
	Total	Total		
# of Plans or Planning Products		1	1/0	

LMI%: 40.55

Activity Description:

STRATEGIC RECOVERY PLANNING REPORT.

Location Description: ATLANTIC COUNTY.

#### **Activity Progress Narrative:**

Atlantic County completed the Strategic Recovery Planning Report.

1/1

Activity Location: Address	City	State	Zip	Status / Accept Visible
No Activity Locations Found				PDF?
Other Funding Sources Budgete Match Sources	ed - Detail		A	nount
No Other Match Funding Sources Found				
Other Funding Sources			Amou	nt
No Other Funding Sources Found				
Activity Supporting Documents: Activity Supporting Documents: None	:			
Grantee Activity Number: LPS-DCA-BERKELEY TWP-R1		Activity Title: LPS DCA BERKELEY TWP-R1		
Activity Category: Planning		<b>Activity Status:</b> Under Way		
Project Number: S01AdmnR1		Project Title: Admin		
Projected Start Date: 05/13/2013		Projected End Date: 05/12/2015		
National Objective: N/A		Completed Activity Actual E	ind Date:	
Responsible Organization: Berkeley Township, Ocean County				
Benefit Type: Area Benefit (Census)				
Overall		Jan 1 thi	ru Mar 31, 2015	To Date
Total Projected Budget from All Source	s:		N/A	\$24,747.48
Total Budget: Total Obligated:			\$24,747.48 \$24,747.48	\$24,747.48 \$24,747.48
Total Obligated: Total Funds Drawdown			\$24,747.48 \$0.00	\$24,747.48 \$24,747.48
Program Funds Drawdown:			\$0.00	\$24,747.48
Program Income Drawdown:			\$0.00	\$0.00
Program Income Received:			\$0.00	\$0.00
Total Funds Expended: Berkeley Township, Ocean County			\$0.00 \$0.00	\$24,747.48 \$24,747.48
Match Contributed:			\$0.00	\$0.00
Accomplishments Performance	Measures	This Report Period	Cumulative Ac	tual Total / Expected
		Total		Total
			•	4.14

#	of	Plans	or	Planning	Products
---	----	-------	----	----------	----------

LMI%: 45.51

#### **Activity Description:**

STRATEGIC RECOVERY PLANNING REPORT.

#### **Location Description:**

BERKELEY TOWNSHIP, OCEAN COUNTY.

#### **Activity Progress Narrative:**

Berkeley Township is working on various Phase 2 plans and did not complete a planning product this quarter.

0

Activity Location:				
Address	City	State	Zip	Status / Accept Visible on PDF?
No Activity Locations Found				
Other Funding Sources Bud Match Sources	lgeted - Detail		I	Amount
No Other Match Funding Sources Fou	nd			
Other Funding Sources			Amo	unt
No Other Funding Sources Found				
Activity Supporting Docum Activity Supporting Documents:	ents:			
None				

Grantee Activity Number: LPS-DCA-BRICK TWP-R1

Activity Category: Planning

Project Number: S01AdmnR1

Projected Start Date: 05/13/2013

National Objective: N/A

**Responsible Organization:** BRICK TOWNSHIP

Benefit Type: Area Benefit (Census)

Activity Title:	
LPS DCA BRICK TWP R1	

Activity Status: Under Way

Project Title: Admin

Projected End Date: 05/12/2015

**Completed Activity Actual End Date:** 

Overall	Jan 1 thru Mar 31, 2015	To Date
Total Projected Budget from All Sources:	N/A	\$29,993.75
Total Budget:	\$29,993.75	\$29,993.75
Total Obligated:	\$29,993.75	\$29,993.75
Total Funds Drawdown	\$0.00	\$29,993.75
Program Funds Drawdown:	\$0.00	\$29,993.75
Program Income Drawdown:	\$0.00	\$0.00
Program Income Received:	\$0.00	\$0.00
Total Funds Expended:	\$0.00	\$29,993.75
BRICK TOWNSHIP	\$0.00	\$29,993.75
Match Contributed:	\$0.00	\$0.00

#### **Accomplishments Performance Measures**

	This Report Period	Cumulative Actual Total	/ Expected	
	Total	Total		
# of Plans or Planning Products		0	1/1	

LMI%: 45.6

#### **Activity Description:**

STRATEGIC RECOVERY PLANNING REPORT.

## **Location Description:**

BRICK TOWNSHIP, OCEAN COUNTY.

#### **Activity Progress Narrative:**

Brick Township is working on various Phase 2 plans and has not completed a planning product this quarter.

Activity Location: Address	City	State	Zip	Status / Accept Visible on PDF?
No Activity Locations Found				
Other Funding Sources Budg Match Sources	geted - Detail			Amount
No Other Match Funding Sources Foun	d			
Other Funding Sources			Amo	unt
No Other Funding Sources Found				
Activity Supporting Docume Activity Supporting Documents: None	ints:			

Grantee Activity Number: LPS-DCA-BRIGANTINE CITY-R1	Activity Title: LPS DCA BRIGANTINE CITY R1	
Activity Category: Planning	Activity Status: Under Way	
Project Number: S01AdmnR1	Project Title: Admin	
Projected Start Date: 05/13/2013	Projected End Date: 05/12/2015	
National Objective: N/A	Completed Activity Actual End Date:	
Responsible Organization: BRIGANTINE CITY		
<b>Benefit Type:</b> Area Benefit (Census)		
Overall	Jan 1 thru Mar 31, 2015	To Date
Total Projected Budget from All Sources:	N/A	\$30,000.00
Total Budget:	\$30,000.00	\$30,000.00
Total Obligated:	\$30,000.00	\$30,000.00
Total Funds Drawdown	\$0.00	\$30,000.00
Program Funds Drawdown:	\$0.00	\$30,000.00
Program Income Drawdown:	\$0.00	\$0.00
Program Income Received:	\$0.00	\$0.00
Total Funds Expended:	\$0.00	\$30,000.00
BRIGANTINE CITY	\$0.00	\$30,000.00
Match Contributed:	\$0.00	\$0.00

#### **Accomplishments Performance Measures**

	This Report Period	Cumulative Actual Total	/ Expected	
	Total	Total		
# of Plans or Planning Products		0	1/1	

LMI%: 43.59

# **Activity Description:**

STRATEGIC RECOVERY PLANNING REPORT **Location Description:** BRIGANTINE CITY, ATLANTIC COUNTY.

Brigantine City is working on various Phase 2 plans and did not complete a planning product this quarter.

Activity Location: Address	City	State	Zip Status / Accept Visible on PDF?
No Activity Locations Found			PUI:
Other Funding Sources Bud Match Sources	lgeted - Detail		Amount
No Other Match Funding Sources Found	nd		
Other Funding Sources			Amount
No Other Funding Sources Found			
Activity Supporting Documents: None	ents:		
Grantee Activity Number: LPS-DCA-DEAL BOROUGH-R1		Activity Title: LPS DCA DEAL BOROUGH R1	

Activity Status: Under Way

Projected End Date: 05/12/2015

**Completed Activity Actual End Date:** 

Project Title: Admin

Activity Category: Planning

Project Number: S01AdmnR1

Projected Start Date: 05/13/2013

National Objective: N/A

Responsible Organization: DEAL BOROUGH

Benefit Type: Area Benefit (Census)

Overall	Jan 1 thru Mar 31, 2015	To Date
Total Projected Budget from All Sources:	N/A	\$18,435.95
Total Budget:	\$18,435.95	\$18,435.95
Total Obligated:	\$18,435.95	\$18,435.95
Total Funds Drawdown	\$627.66	\$18,435.95
Program Funds Drawdown:	\$627.66	\$18,435.95
Program Income Drawdown:	\$0.00	\$0.00
Program Income Received:	\$0.00	\$0.00
Total Funds Expended:	\$627.66	\$18,435.95
DEAL BOROUGH	\$627.66	\$18,435.95
Match Contributed:	\$0.00	\$0.00

Accomplishments	Performance	Measures
-----------------	-------------	----------

	This Report Period	Cumulative Ac	ctual Total / Expected
	Total		Total
# of Plans or Planning Products		0	1/1

LMI%: 31.15

Activity Description:

STRATEGIC RECOVERY PLANNING REPORT.

**Location Description:** 

DEAL BOROUGH, MONMOUTH COUNTY.

Deal Borough submitted the Strategic Recovery Planning Report in Quarter 4 (2014). The funds drawn this quarter is for the final invoice.

Activity Location: Address	City	State	Zip	Status / Accept Visible on PDF?
No Activity Locations Found				
Other Funding Sources Bud Match Sources	geted - Detail		A	mount
No Other Match Funding Sources Found	nd			
Other Funding Sources			Amou	int
No Other Funding Sources Found				
Activity Supporting Docum	ante			

Activity Supporting Documents: Activity Supporting Documents: None

Grantee Activity Number: LPS-DCA-EDISON-R1	Activity Title: LPS DCA EDISON R1	
Activity Category: Planning	Activity Status: Under Way	
Project Number: S01AdmnR1	Project Title: Admin	
Projected Start Date: 05/13/2013	Projected End Date: 05/12/2015	
National Objective: N/A	Completed Activity Actual End Date:	
Responsible Organization: EDISON		
<b>Benefit Type:</b> Area Benefit (Census)		
Overall	Jan 1 thru Mar 31, 2015	To Date
Total Projected Budget from All Sources:	N/A	\$27,519.25
Fotal Budget:	\$27,519.25	\$27,519.25
Total Obligated:	\$27,519.25	\$27,519.25
Total Funds Drawdown	\$0.00	\$27,519.25
Program Funds Drawdown:	\$0.00	\$27,519.25
Program Income Drawdown:	\$0.00	\$0.00
Program Income Received:	\$0.00	\$0.00
Total Funds Expended:	\$0.00	\$27,519.25
EDISON	\$0.00	\$27,519.25 \$0.00
Match Contributed:	\$0.00	

#### **Accomplishments Performance Measures**

	This Report Period	Cumulative Actual Total	/ Expected
	Total	Total	
of Plans or Planning Products		0	1/1

LMI%: 15.87

# of

#### Activity Description: STRATEGIC RECOVERY PLANNING REPORT.

Location Description:

EDISON, MIDDLESEX COUNTY.

Edison is in the process of applying for funds for Phase 2 planning activities.

Activity Location: Address	City	State	Zip	Status / Accept Visible on PDF?
No Activity Locations Found				
Other Funding Sources Budg Match Sources	jeted - Detail		An	nount
No Other Match Funding Sources Found	1			
Other Funding Sources			Amoun	t
No Other Funding Sources Found				
Activity Supporting Docume	nts:			

Activity Title: LPS DCA ESSEX COUNTY R1

Activity Status:

Projected End Date: 05/12/2015

**Completed Activity Actual End Date:** 

Under Way

Project Title: Admin

Activity Supporting Documents: None

Grantee Activity Number: LPS-DCA-ESSEX COUNTY-R1

Activity Category: Planning

Project Number: S01AdmnR1

Projected Start Date: 05/13/2013

National Objective: N/A

Responsible Organization: ESSEX COUNTY

Benefit Type: Area Benefit (Census)

Querry II	The data May 24, 2045	T- D-t-
Overall	Jan 1 thru Mar 31, 2015	To Date
Total Projected Budget from All Sources:	N/A	\$30,000.00
Total Budget:	\$30,000.00	\$30,000.00
Total Obligated:	\$30,000.00	\$30,000.00
Total Funds Drawdown	\$0.00	\$30,000.00
Program Funds Drawdown:	\$0.00	\$30,000.00
Program Income Drawdown:	\$0.00	\$0.00
Program Income Received:	\$0.00	\$0.00
Total Funds Expended:	\$0.00	\$30,000.00
ESSEX COUNTY	\$0.00	\$30,000.00
Match Contributed:	\$0.00	\$0.00

Jabaroo				
	This Report Period		Cumulative Actual Total / Expected	ed
	Total		Total	
		0		1/1

LMI%: 49.87

#### Activity Description:

# of Plans or Planning Products

STRATEGIC RECOVERY PLANNING REPORT.

#### **Location Description:**

ESSEX COUNTY.

#### **Activity Progress Narrative:**

Essex County is in the process of applying for funds for Phase 2 planning activities.

Activity Location: Address	City	State	Zip	Status / Accept Visible on PDF?
No Activity Locations Found				
Other Funding Sources Bud Match Sources	lgeted - Detail		A	mount
No Other Match Funding Sources Fou	nd			
Other Funding Sources			Amou	nt
No Other Funding Sources Found				

#### **Activity Supporting Documents:**

Activity Supporting Documents: None

Grantee Activity Number: LPS-DCA-HAMILTON TWP-R1

Activity Category: Planning

Project Number: S01AdmnR1

Projected Start Date: 05/13/2013

National Objective: N/A

Responsible Organization: HAMILTON TWP

Benefit Type: Area Benefit (Census) Activity Title: LPS DCA HAMILTON TWP R1

Activity Status: Under Way

Project Title: Admin

Projected End Date: 05/12/2015

Completed Activity Actual End Date:

Overall	Jan 1 thru Mar 31, 2015	To Date
Total Projected Budget from All Sources:	N/A	\$28,998.47
Total Budget:	\$28,998.47	\$28,998.47
Total Obligated:	\$28,998.47	\$28,998.47
Total Funds Drawdown	\$0.00	\$28,998.47
Program Funds Drawdown:	\$0.00	\$28,998.47
Program Income Drawdown:	\$0.00	\$0.00
Program Income Received:	\$0.00	\$0.00
Total Funds Expended:	\$0.00	\$28,998.47
HAMILTON TWP	\$0.00	\$28,998.47
Match Contributed:	\$0.00	\$0.00

#### **Accomplishments Performance Measures**

	This Report Period	Cumulative Actual Tot	al / Expected
	Total	Total	
# of Plans or Planning Products		0	1/1

LMI%: 40.55

#### **Activity Description:**

STRATEGIC RECOVERY PLANNING REPORT.

#### **Location Description:**

HAMILTON TOWNSHIP, ATLANTIC COUNTY.

#### **Activity Progress Narrative:**

Hamilton Township is working on various Phase 2 plans and did not complete a planning product this quarter.

Activity Location: Address	City	State	Zip	Status / Accept Visible on PDF?
No Activity Locations Found				
Other Funding Sources Budg Match Sources	eted - Detail		A	mount
No Other Match Funding Sources Found	I			
Other Funding Sources			Αmoι	int
No Other Funding Sources Found				
Activity Supporting Document Activity Supporting Documents: None	nts:			
Grantee Activity Number: LPS-DCA-HIGHLANDS BOROUGH-R1		Activity Title: LPS DCA HIGHLANDS BOROUGH R1		
Activity Category: Planning		Activity Status: Under Way		
Project Number: S01AdmnR1		Project Title: Admin		
Projected Start Date: 05/13/2013		Projected End Date: 05/12/2015		
National Objective:		Completed Activity Actual End Date:		

National Objective: N/A

**Responsible Organization:** HIGHLANDS BOROUGH

Benefit Type: Area Benefit (Census)

Overall	Jan 1 thru Mar 31, 2015	To Date
Total Projected Budget from All Sources:	N/A	\$18,222.44
Total Budget:	\$18,222.44	\$18,222.44
Total Obligated:	\$18,222.44	\$18,222.44
Total Funds Drawdown	\$0.00	\$18,222.44
Program Funds Drawdown:	\$0.00	\$18,222.44
Program Income Drawdown:	\$0.00	\$0.00
Program Income Received:	\$0.00	\$0.00
Total Funds Expended:	\$0.00	\$18,222.44
HIGHLANDS BOROUGH	\$0.00	\$18,222.44
Match Contributed:	\$0.00	\$0.00

#### **Accomplishments Performance Measures**

	This Report Period	This Report Period Cumulative Actual Total / Expecte	
	Total	Total	
# of Plans or Planning Products		0	1/1

LMI%: 19.86

#### **Activity Description:**

STRATEGIC RECOVERY PLANNING REPORT.

on PDF?

#### **Location Description:**

HIGHLANDS BOROUGH, MONMOUTH COUNTY.

#### **Activity Progress Narrative:**

Highlands Borough is in the process of applying for funds for Phase 2 planning activities.

#### **Activity Location:** Address City State Zip Status / Accept Visible No Activity Locations Found **Other Funding Sources Budgeted - Detail** Match Sources Amount No Other Match Funding Sources Found **Other Funding Sources** Amount No Other Funding Sources Found

#### **Activity Supporting Documents:**

**Activity Supporting Documents:** None

Grantee Activity Number: LPS-DCA-KEANSBURG-R1

**Activity Category:** Planning

**Project Number:** S01AdmnR1

Projected Start Date: 05/13/2013

National Objective: N/A

**Responsible Organization:** KEANSBURG BOROUGH

Benefit Type: Area Benefit (Census)

Activity Title: LPS DCA KEANSBURG R1

Activity Status: Under Way

Project Title: Admin

Projected End Date: 05/12/2015

**Completed Activity Actual End Date:** 

Overall	Jan 1 thru Mar 31, 2015	To Date
Total Projected Budget from All Sources:	N/A	\$19,774.18
Total Budget:	\$19,774.18	\$19,774.18
Total Obligated:	\$19,774.18	\$19,774.18
Total Funds Drawdown	\$0.00	\$19,774.18
Program Funds Drawdown:	\$0.00	\$19,774.18
Program Income Drawdown:	\$0.00	\$0.00
Program Income Received:	\$0.00	\$0.00
Total Funds Expended:	\$0.00	\$19,774.18
KEANSBURG BOROUGH	\$0.00	\$19,774.18
Match Contributed:	\$0.00	\$0.00

#### **Accomplishments Performance Measures**

	This Report Period	Cumulative Actual Total / Experience	cted
	Total	Total	
# of Plans or Planning Products		0	1/1

LMI%: 55.11

#### **Activity Description:**

STRATEGIC RECOVERY PLANNING REPORT.

#### **Location Description:**

KEANSBURG, MONMOUTH COUNTY.

#### **Activity Progress Narrative:**

Keansburg is working on various Phase 2 plans and did not complete a planning product this quarter.

Activity Location: Address	City	State	Zip S	tatus / Accept	Visible on PDF?
No Activity Locations Found					
Other Funding Sources Budgeted - De Match Sources	tail		Amou	int	
No Other Match Funding Sources Found					
Other Funding Sources			Amount		
No Other Funding Sources Found					

## **Activity Supporting Documents:**

Activity Supporting Documents: None

#### Grantee Activity Number: LPS-DCA-KEYPORT BOROUGH-R1

Activity Category:

Planning

Project Number: S01AdmnR1

Projected Start Date: 05/13/2013

National Objective: N/A

**Responsible Organization:** KEYPORT BOROUGH

Benefit Type: Area Benefit (Census) Activity Title: LPS DCA KEYPORT BOROUGH R1

Activity Status: Under Way

Project Title: Admin

Projected End Date: 05/12/2015

**Completed Activity Actual End Date:** 

Overall	Jan 1 thru Mar 31, 2015	To Date
Total Projected Budget from All Sources:	N/A	\$26,810.50
Total Budget:	\$26,810.50	\$26,810.50
Total Obligated:	\$26,810.50	\$26,810.50
Total Funds Drawdown	\$0.00	\$26,810.50
Program Funds Drawdown:	\$0.00	\$26,810.50
Program Income Drawdown:	\$0.00	\$0.00
Program Income Received:	\$0.00	\$0.00
Total Funds Expended:	\$0.00	\$26,810.50
KEYPORT BOROUGH	\$0.00	\$26,810.50
Match Contributed:	\$0.00	\$0.00

Accomplishments Performance Measures			
	This Report Period	Cumulative Actu	al Total / Expected
	Total	т	otal
# of Plans or Planning Products		0	1/1

LMI%: 46.75

#### **Activity Description:**

1/1

STRATEGIC RECOVERY PLANNING REPORT.

#### **Location Description:**

KEYPORT BOROUGH, MONMOUTH COUNTY.

#### **Activity Progress Narrative:**

Keyport Borough is in the process of applying for funds for Phase 2 planning activities.

Activity Location: Address	City	State	Zip	Status / Accept Visible on PDF?
No Activity Locations Found				
Other Funding Sources Budg Match Sources	eted - Detail		A	mount
No Other Match Funding Sources Found				
Other Funding Sources			Amou	nt
No Other Funding Sources Found				
Activity Supporting Docume	nts:			

Activity Supporting Documents:

None

Grantee Activity Number: LPS-DCA-LACEY TWP-R1	Activity Title: LPS DCA LACEY TWP R1		
Activity Category:	Activity Status:		
Planning	Under Way		
Project Number:	Project Title:		
S01AdmnR1	Admin		
Projected Start Date: 05/13/2013	Projected End Date: 05/12/2015		
National Objective: N/A	Completed Activity Actu	al End Date:	
Responsible Organization: LACEY TWP			
<b>Benefit Type:</b> Area Benefit (Census)			
Overall	Jan 1	thru Mar 31, 2015	To Date
Total Projected Budget from All Sources:		N/A	\$24,397.13
Total Budget:		\$24,397.13	\$24,397.13
Fotal Obligated:		\$24,397.13	\$24,397.13
Fotal Funds Drawdown		\$0.00	\$24,397.13
Program Funds Drawdown:		\$0.00	\$24,397.13
Program Income Drawdown:		\$0.00	\$0.00
Program Income Received:		\$0.00	\$0.00
Total Funds Expended:		\$0.00	\$24,397.13
LACEY TWP		\$0.00	\$24,397.13
Match Contributed:		\$0.00	\$0.00
Accomplishments Performance Measures			
	This Report Period	This Report Period Cumulative Actual Total	
	Total	Tota	al

# of Plans or Planning Products

LMI%: 88.82

0

#### Activity Description:

STRATEGIC RECOVERY PLANNING REPORT.

#### Location Description:

LACEY TOWNSHIP, OCEAN COUNTY.

#### **Activity Progress Narrative:**

Lacey Township did not complete a planning product this quarter.

#### **Activity Location:** Status / Accept Visible Address City State Zip on PDF? No Activity Locations Found **Other Funding Sources Budgeted - Detail** Match Sources Amount No Other Match Funding Sources Found **Other Funding Sources** Amount No Other Funding Sources Found **Activity Supporting Documents: Activity Supporting Documents:** None

Grantee Activity Number: LPS-DCA-LAVALLETTE BOROUGH-R1

Activity Category: Planning

Project Number: S01AdmnR1

Projected Start Date: 05/13/2013

National Objective: N/A

**Responsible Organization:** LAVALLETTE BOROUGH

Benefit Type: Area Benefit (Census)

#### Activity Title: LPS DCA LAVALLETTE BOROUGH R1

Activity Status: Under Way

Project Title: Admin

Projected End Date: 05/12/2015

**Completed Activity Actual End Date:** 

Overall	Jan 1 thru Mar 31, 2015	To Date
Total Projected Budget from All Sources:	N/A	\$30,000.00
Total Budget:	\$30,000.00	\$30,000.00
Total Obligated:	\$30,000.00	\$30,000.00
Total Funds Drawdown	\$0.00	\$30,000.00
Program Funds Drawdown:	\$0.00	\$30,000.00
Program Income Drawdown:	\$0.00	\$0.00
Program Income Received:	\$0.00	\$0.00
Total Funds Expended:	\$0.00	\$30,000.00
LAVALLETTE BOROUGH	\$0.00	\$30,000.00
Match Contributed:	\$0.00	\$0.00

Accomplishments Performance Measures			
	This Report Period	Cumulative Actual Tot	al / Expected
	Total	Total	
# of Plans or Planning Products		0	1/1

LMI%: 45.13

#### **Activity Description:**

STRATEGIC RECOVERY PLANNING REPORT.

#### **Location Description:**

LAVALLETTE BOROUGH, OCEAN COUNTY.

#### **Activity Progress Narrative:**

Lavallette Borough did not complete a planning product this quarter.

Activity Location:				
Address	City	State	Zip	Status / Accept Visible on PDF?
No Activity Locations Found				
Other Funding Sources Bu Match Sources	dgeted - Detail		A	mount
No Other Match Funding Sources For	und			
Other Funding Sources			Αποι	int
No Other Funding Sources Found				
Activity Supporting Docum	ients:			
Activity Supporting Documents: None				

# Grantee Activity Number: LPS-DCA-LITTLE EGG HARBOR-R1

Activity Category: Planning

**Project Number:** S01AdmnR1

**Projected Start Date:** 05/13/2013

National Objective: N/A

**Responsible Organization:** LITTLE EGG HARBOR TOWNSHIP

Benefit Type: Area Benefit (Census)

# Activity Title: LPS DCA LITTLE EGG HARBOR R1

Activity Status: Under Way

**Project Title:** Admin

**Projected End Date:** 05/12/2015

**Completed Activity Actual End Date:** 

Overall	Jan 1 thru Mar 31, 2015	To Date
Total Projected Budget from All Sources:	N/A	\$27,905.97
Total Budget:	\$27,905.27	\$27,905.97
Total Obligated:	\$27,905.97	\$27,905.97
Total Funds Drawdown	\$0.00	\$27,905.97
Program Funds Drawdown:	\$0.00	\$27,905.97
Program Income Drawdown:	\$0.00	\$0.00
Program Income Received:	\$0.00	\$0.00
Total Funds Expended:	\$0.00	\$27,905.97
LITTLE EGG HARBOR TOWNSHIP	\$0.00	\$27,905.97
Match Contributed:	\$0.00	\$0.00

Accomplishments Performance Measures			
	This Report Period	Cumulative Actu	al Total / Expected
	Total	т	otal
# of Plans or Planning Products		0	1/1

LMI%: 50.84

#### **Activity Description:**

STRATEGIC RECOVERY PLANNING REPORT.

#### **Location Description:**

LITTLE EGG HARBOR, OCEAN COUNTY.

## **Activity Progress Narrative:**

Little Egg Harbor did not complete a planning product this quarter.

# Activity Location: Address City State Zip Status / Accept Visible on PDF? No Activity Locations Found Amount Other Funding Sources Budgeted - Detail Match Sources No Other Match Funding Sources Found Other Funding Sources Found Amount No Other Funding Sources Found Amount

#### **Activity Supporting Documents:**

Activity Supporting Documents: None

Grantee Activity Number: LPS-DCA-LITTLE FERRY BOROUGH-R1

Activity Category: Planning

Project Number: S01AdmnR1

Projected Start Date: 05/13/2013

National Objective: N/A

Responsible Organization: LITTLE FERRY BOROUGH

Benefit Type: Area Benefit (Census) Activity Title: LPS DCA LITTLE FERRY BOROUGH R1

Activity Status: Under Way

Project Title: Admin

Projected End Date: 05/12/2015

Completed Activity Actual End Date:

Overall	Jan 1 thru Mar 31, 2015	To Date
Total Projected Budget from All Sources:	N/A	\$57,210.81
Total Budget:	\$41,384.64	\$57,210.81
Total Obligated:	\$41,384.64	\$41,384.64
Total Funds Drawdown	\$15,826.17	\$57,210.81
Program Funds Drawdown:	\$15,826.17	\$57,210.81
Program Income Drawdown:	\$0.00	\$0.00
Program Income Received:	\$0.00	\$0.00
Total Funds Expended:	\$15,813.17	\$57,210.81
LITTLE FERRY BOROUGH	\$15,813.17	\$57,210.81
Match Contributed:	\$0.00	\$0.00

## Accomplishments Performance Measures

	This Report Period Cumulative Actual		al Total / Expected	
	Total	Total		
# of Plans or Planning Products		0	1/1	

LMI%: 19.7

#### **Activity Description:**

STRATEGIC RECOVERY PLANNING REPORT.

#### **Location Description:**

LITTLE FERRY BOROUGH, BERGEN COUNTY.

#### **Activity Progress Narrative:**

Little Ferry Borough did not complete a planning product this quarter.

Activity Location: Address	City	State	Zip Status / Accept Visible on PDF?
No Activity Locations Found			
Other Funding Sources B Match Sources	udgeted - Detail		Amount
No Other Match Funding Sources F	Found		
Other Funding Sources			Amount
No Other Funding Sources Found			
Activity Supporting Docu			

#### Activity Supporting Documents:

None

Grantee	Activity	Number:
LPS-DCA	-MARGAT	E CITY-R1

Activity Category: Planning

Project Number: S01AdmnR1

Projected Start Date: 05/13/2013

National Objective: N/A

**Responsible Organization:** MARGATE CITY

Benefit Type: Area Benefit (Census) Activity Title: LPS DCA MARGATE CITY R1

Activity Status: Under Way

Project Title: Admin

Projected End Date: 05/12/2015

**Completed Activity Actual End Date:** 

Overall	Jan 1 thru Mar 31, 2015	To Date
Total Projected Budget from All Sources:	N/A	\$30,000.00
Total Budget:	\$30,000.00	\$30,000.00
Total Obligated:	\$30,000.00	\$30,000.00
Total Funds Drawdown	\$0.00	\$30,000.00
Program Funds Drawdown:	\$0.00	\$30,000.00
Program Income Drawdown:	\$0.00	\$0.00
Program Income Received:	\$0.00	\$0.00
Total Funds Expended:	\$0.00	\$30,000.00
MARGATE CITY	\$0.00	\$30,000.00
Match Contributed:	\$0.00	\$0.00

#### **Accomplishments Performance Measures**

	This Report Period Cumulative Actual Total / Expected		Expected
	Total	Total	
# of Plans or Planning Products		0	1/1

LMI%: 40.55

#### Activity Description:

STRATEGIC RECOVERY PLANNING REPORT.

#### **Location Description:**

MARGATE CITY, ATLANTIC COUNTY.

#### **Activity Progress Narrative:**

Margate City did not complete a planning product this quarter.

Activity Location: Address	City	State	Zip	Status / Accept Visible on PDF?
Other Funding Sources Budgeted - Do Match Sources	etail		A	mount
Other Funding Sources No Other Funding Sources Found			Amou	nt
Activity Supporting Documents: Activity Supporting Documents: None				

Grantee Activity Number: LPS-DCA-MONMOUTH BEACH BOROUGH-R1

Activity Category: Planning

Project Number: S01AdmnR1

Projected Start Date: 05/13/2013

National Objective: N/A

**Responsible Organization:** MONMOUTH BEACH BOROUGH

Benefit Type: Area Benefit (Census) Activity Title: LPS DCA MONMOUTH BEACH BOROUGH R1

EIS DER HONHOUTH BERCH BOR

Activity Status: Under Way

Project Title: Admin

Projected End Date: 05/12/2015

**Completed Activity Actual End Date:** 

Overall	Jan 1 thru Mar 31, 2015	To Date
Total Projected Budget from All Sources:	N/A	\$18,810.33
Total Budget:	\$18,810.33	\$18,810.33
Total Obligated:	\$18,810.33	\$18,810.33
Total Funds Drawdown	\$0.00	\$18,810.33
Program Funds Drawdown:	\$0.00	\$18,810.33
Program Income Drawdown:	\$0.00	\$0.00
Program Income Received:	\$0.00	\$0.00
Total Funds Expended:	\$0.00	\$18,810.33
MONMOUTH BEACH BOROUGH	\$0.00	\$18,810.33
Match Contributed:	\$0.00	\$0.00

#### Accomplishments Performance Measures

# of Plans or Planning Products

This Report Period Total

0

Cumulative Actual Total / Expected Total 1/1

Status / Accept Visible

Zip

LMI%: 31.15

# **Activity Description:**

STRATEGIC RECOVERY PLANNING REPORT.

#### **Location Description:**

MONMOUTH BEACH BOROUGH, MONMOUTH COUNTY.

#### **Activity Progress Narrative:**

Monmouth Beach Borough did not complete a planning product this quarter.

City

#### **Activity Location:** Address

on PDF? No Activity Locations Found **Other Funding Sources Budgeted - Detail** Match Sources Amount No Other Match Funding Sources Found **Other Funding Sources** Amount No Other Funding Sources Found **Activity Supporting Documents: Activity Supporting Documents:** 

State

None

Grantee Activity Number: LPS-DCA-NEPTUNE TWP-R1	Activity Title: LPS DCA NEPTUNE TWP R1	
Activity Category:	Activity Status:	
Planning	Under Way	
Project Number:	Project Title:	
S01AdmnR1	Admin	
Projected Start Date:	Projected End Date:	
05/13/2013	05/12/2015	
	00, 12, 2010	
National Objective:	Completed Activity Actual End Date:	
N/A		
Responsible Organization:		
NEPTUNE TWP		
Benefit Type:		
Area Benefit (Census)		
Dverall	Jan 1 thru Mar 31, 2015	To Date
Total Projected Budget from All Sources:	N/A	\$26,988.75
Fotal Budget:	\$26,988.75	\$26,988.75
Fotal Obligated:	\$26,988.75	\$26,988.75
Fotal Funds Drawdown	\$0.00	\$26,988.75
Program Funds Drawdown:	\$0.00	\$26,988.75
Program Income Drawdown:	\$0.00	\$0.00

#### **Accomplishments Performance Measures**

Program Income Received:

Total Funds Expended:

NEPTUNE TWP

Match Contributed:

**This Report Period** Total

**Cumulative Actual Total / Expected** Total

\$0.00

\$0.00

\$26,988.75

\$26,988.75

\$0.00

\$0.00

\$0.00

\$0.00

# of Plans or Planning Products		0		1/1
LMI%: 31.15				
Activity Description: STRATEGIC RECOVERY PLANNING REPORT	:			
Location Description: NEPTUNE TOWNSSHIP, MONMOUTH COUN	TY.			
Activity Progress Narrative: Neptune Township did not complete a plan	ning product this quarter			
Activity Location: Address	City	State	Zip St	atus / Accept Visible on PDF?
No Activity Locations Found				
Other Funding Sources Budgeted - Detail Match Sources Amount				
No Other Match Funding Sources Found				
Other Funding Sources			Amount	
No Other Funding Sources Found				
Activity Supporting Documents Activity Supporting Documents: None	:			
Constant Anticida Namehora		A		
Grantee Activity Number: LPS-DCA-OCEAN TWP-R1		Activity Title: LPS DCA OCEAN TWP R1		
Activity Category: Planning		Activity Status: Under Way		

Project Number: S01AdmnR1

Projected Start Date: 05/13/2013

National Objective: N/A

Responsible Organization: OCEAN TWP

Benefit Type: Area Benefit (Census)

**Completed Activity Actual End Date:** 

Project Title: Admin

05/12/2015

Projected End Date:

Overall	Jan 1 thru Mar 31, 2015	To Date
Total Projected Budget from All Sources:	N/A	\$44,212.10
Total Budget:	\$44,212.10	\$44,212.10
Total Obligated:	\$44,212.10	\$44,212.10
Total Funds Drawdown	\$18,600.33	\$44,212.10
Program Funds Drawdown:	\$18,600.33	\$44,212.10
Program Income Drawdown:	\$0.00	\$0.00
Program Income Received:	\$0.00	\$0.00
Total Funds Expended:	\$18,600.33	\$44,212.10
OCEAN TWP	\$18,600.33	\$44,212.10
Match Contributed:	\$0.00	\$0.00

#### **Accomplishments Performance Measures**

**This Report Period** 

**Cumulative Actual Total / Expected** 

# of Plans or Planning Products		Total	0	Total	1/1
LMI%: 43.98					
Activity Description: STRATEGIC RECOVERY PLANNING REPORT.					
Location Description: OCEAN TOWNSHIP, OCEAN COUNTY.					
Activity Progress Narrative: Ocean Township started work on 2 Phase 2 plans a \$6424.00. Total: \$18,600.33.	and submitted Requests for Reim	bursement with supportin	g invoices in the amou	nts of \$12,176.33 ar	nd
Activity Location: Address	City	State	Zip	Status / Accept	t Visible on PDF?
Other Funding Sources Budgeted - D Match Sources No Other Match Funding Sources Found	etail		A	Amount	
Other Funding Sources No Other Funding Sources Found			Amoi	unt	
Activity Supporting Documents: Activity Supporting Documents: None					

Grantee Activity Number: LPS-DCA-OCEANPORT BOROUGH-R1	Activity Title: LPS DCA OCEANPORT BOROUGH R1	
Activity Category: Planning	Activity Status: Under Way	
Project Number: S01AdmnR1	Project Title: Admin	
Projected Start Date: 05/13/2013	Projected End Date: 05/12/2015	
National Objective: N/A	Completed Activity Actual End Date:	
Responsible Organization: OCEANPORT BOROUGH		
<b>Benefit Type:</b> Area Benefit (Census)		
Overall	Jan 1 thru Mar 31, 2015	To Date
Total Projected Budget from All Sources:	N/A	\$28,978.06
Total Budget:	\$28,978.06	\$28,978.06
Total Obligated:	\$28,978.06	\$28,978.06

Total Projected Budget from All Sources:	N/A	\$28,978.06
Total Budget:	\$28,978.06	\$28,978.06
Total Obligated:	\$28,978.06	\$28,978.06
Total Funds Drawdown	\$0.00	\$28,978.06
Program Funds Drawdown:	\$0.00	\$28,978.06
Program Income Drawdown:	\$0.00	\$0.00
Program Income Received:	\$0.00	\$0.00
Total Funds Expended:	\$0.00	\$28,978.06
OCEANPORT BOROUGH	\$0.00	\$28,978.06
Match Contributed:	\$0.00	\$0.00

**Accomplishments Performance Measures** 

This Report Period Total	Cumulative Actual Total / Expected Total	/1
		, -
this quarter.		
y State	on	
I.	Amount	
	Amount	
Cit	Total	tail Total 0 1

Activity Title: LPS DCA PERTH AMOBOY CITY R1

**Completed Activity Actual End Date:** 

Activity Status: Under Way

Project Title: Admin

Projected End Date: 05/12/2015

Grantee	Activity	Numl	ber:
LPS-DCA	-PERTH A	MBOY	CITY-R1

Activity Category: Planning

Project Number: S01AdmnR1

Projected Start Date: 05/13/2013

National Objective: N/A

**Responsible Organization:** Perth Amboy City

Benefit Type: Area Benefit (Census)

Overall	Jan 1 thru Mar 31, 2015	To Date
Total Projected Budget from All Sources:	N/A	\$27,149.25
Total Budget:	\$27,149.25	\$27,149.25
Total Obligated:	\$27,149.25	\$27,149.25
Total Funds Drawdown	\$0.00	\$27,149.25
Program Funds Drawdown:	\$0.00	\$27,149.25
Program Income Drawdown:	\$0.00	\$0.00
Program Income Received:	\$0.00	\$0.00
Total Funds Expended:	\$0.00	\$27,149.25
Perth Amboy City	\$0.00	\$27,149.25
Match Contributed:	\$0.00	\$0.00

# **Accomplishments Performance Measures**

Accomprisiments Performance Measures	This Report Period Total	Cumulative Actual Total / Expected Total
# of Plans or Planning Products	0	1/1
LMI%: 28.86		
Activity Description: STRATEGIC RECOVERY PLANNING REPORT.		
<b>Location Description:</b> PERTH AMBOY CITY, MIDDLESEX COUNTY.		
Activity Progress Narrative: Perth Amboy did not complete a planning product this quarter	r.	
Activity Location: Address City	State	Zip Status / Accept Visible on PDF?
No Activity Locations Found		
Other Funding Sources Budgeted - Detail Match Sources		Amount
No Other Match Funding Sources Found		
Other Funding Sources		Amount
No Other Funding Sources Found		
Activity Supporting Documents: Activity Supporting Documents: None		

Grantee Activity Number:
LPS-DCA-PLEASANTVILLE CITY-R1

Activity Category: Planning

**Project Number:** S01AdmnR1

Projected Start Date: 05/13/2013

National Objective: N/A

**Responsible Organization:** PLEASANTVILLE CITY

Benefit Type: Area Benefit (Census)

Activity Title: LPS DCA PLEASANTVILLE CITY R1

Activity Status: Under Way

**Project Title:** Admin

Projected End Date: 05/12/2015

Overall	Jan 1 thru Mar 31, 2015	To Date
Total Projected Budget from All Sources:	N/A	\$30,000.00
Total Budget:	\$30,000.00	\$30,000.00
Total Obligated:	\$30,000.00	\$30,000.00
Total Funds Drawdown	\$30,000.00	\$30,000.00
Program Funds Drawdown:	\$30,000.00	\$30,000.00
Program Income Drawdown:	\$0.00	\$0.00
Program Income Received:	\$0.00	\$0.00
Total Funds Expended:	\$30,000.00	\$30,000.00
PLEASANTVILLE CITY	\$30,000.00	\$30,000.00
Match Contributed:	\$0.00	\$0.00

Accomplishments Performance	Measures	This Report Period	Cumulative A	ctual Total / Expected
# of Plans or Planning Products		Total 1		Total 1/1
LMI%: 50.22				
Activity Description:				
STRATEGIC RECOVERY PLANNING REPORT.				
Location Description:				
PLEASANTVILLE CITY, ATLANTIC COUNTY.				
Activity Progress Narrative:				
Pleasantville City completed its Strategic Re	covery Planning Report and	was reimbursed for the costs this quarte	er.	
Activity Location:				
Address	City	State	Zip	Status / Accept Visible on PDF?
No Activity Locations Found				
Other Funding Sources Budgeter Match Sources	d - Detail			Amount
No Other Match Funding Sources Found				
Other Funding Sources			Amo	unt
No Other Funding Sources Found				

# **Activity Supporting Documents:**

Activity Supporting Documents: None

Grantee Activity Number: LPS-DCA-POINT PLEASANT BOROUGH-R1

Activity Category: Planning

**Project Number:** S01AdmnR1

Projected Start Date: 05/13/2013

National Objective: N/A

**Responsible Organization:** POINT PLEASANT BOROUGH

Benefit Type: Area Benefit (Census)

Overall	Jan 1 thru Mar 31, 2015
Total Projected Budget from All Sources:	N/A
Total Budget:	\$19,469.13
Total Obligated:	\$19,469.13
Total Funds Drawdown	\$0.00
Program Funds Drawdown:	\$0.00

Program Funds Drawdown: Program Income Drawdown: Program Income Received: **Total Funds Expended:** POINT PLEASANT BOROUGH Match Contributed:

Activity Title: LPS DCA POINT PLEASANT BOROUGH R1

Activity Status: Under Way

Project Title: Admin

Projected End Date: 05/12/2015

hru Mar 31, 2015	To Date
N/A	\$19,469.13
\$19,469.13	\$19,469.13
\$19,469.13	\$19,469.13
\$0.00	\$19,469.13
\$0.00	\$19,469.13
\$0.00	\$0.00
\$0.00	\$0.00
\$0.00	\$19,469.13
\$0.00	\$19,469.13
\$0.00	\$0.00

Accomplishments Performance M # of Plans or Planning Products		This Report Period Total 0	Cumulative A	ctual Total / Expected Total 0/1
<b>MI%</b> : 36.42				
Activity Decemintics				
Activity Description: STRATEGIC RECOVERY PLANNING REPORT.				
Location Description: POINT PLEASANT BOROUGH, OCEAN COUNTY	1.			
Activity Progress Narrative: The work to prepare the Strategic Recovery P	Planning Report for Point	Pleasant Borough is in progress.		
Activity Location: Address	City	State	Zip	Status / Accept Visible on
No Activity Locations Found				PDF?
Other Funding Sources Budgeted Match Sources	- Detail			Amount
No Other Match Funding Sources Found				
Other Funding Sources			Amo	unt
No Other Funding Sources Found				
Activity Supporting Documents: Activity Supporting Documents: None				
Grantee Activity Number: LPS-DCA-R1		Activity Title: DCA LOCAL PLANNING SERVICE	S R1	
Activity Category: Planning		Activity Status: Under Way		
Project Number: 501AdmnR1		Project Title: Admin		
Projected Start Date: 07/01/2013		Projected End Date: 06/30/2015		
<b>National Objective:</b> N/A		Completed Activity Actual En	d Date:	
Responsible Organization: New Jersey Department of Community Affairs	;			
<b>Benefit Type:</b> Area Benefit (Census)				
Overall		Jan 1 thru	Mar 31, 2015	To Date
Total Projected Budget from All Sources:			N/A	\$0.00 \$0.00
Fotal Budget: Fotal Obligated:			4,963,766.16) 4,963,766.16)	\$0.00 \$36,233.84
Total Funds Drawdown		(4	\$0.00	\$0.00
Program Funds Drawdown:			\$0.00	\$0.00
			±0.00	¢0.00
Program Income Drawdown:			\$0.00	\$0.00
Program Income Drawdown: Program Income Received: Total Funds Expended:			\$0.00 \$0.00 \$0.00	\$0.00 \$0.00 \$0.00
Program Income Drawdown				

https://drgr.hud.gov/DRGRWeb/qpr.do?\_url=report.do&submit=Landing&\_submit=View... 4/30/2015

\$0.00

\$0.00

\$0.00

\$0.00

New Jersey Department of Community Affairs

Match Contributed:

\$98,074.07

\$0.00

Accomplishments Performance	Measures	This Report Period	Cumulative A	ctual Total / Expected
# of Plans or Planning Products		Total	0	<b>Total</b> 0/38
MI%:				
Activity Description: The program provides planning grants to co government to hire certified professional pl			ed by Superstorm Sandy	to allow these units of
ocation Description:				
Counties: Atlantic, Bergen, Cape May, Esse	x, Hudson, Middlesex, Mon	mouth, Ocean, and Union		
Activity Progress Narrative:				
This report has been replaced by individual	activities created for each	sub recipient, with the performance	measures included with e	each.
Activity Location:				
Address	City	State	Zip	Status / Accept Visible on
No Activity Locations Found				PDF?
Other Funding Sources Budgete	ed - Detail			
Match Sources			4	Amount
No Other Match Funding Sources Found				
Other Funding Sources			Amo	unt
No Other Funding Sources Found				
Activity Supporting Documents: None				
Grantee Activity Number: LPS-DCA-RUMSON BOROUGH-R1		Activity Title: LPS DCA RUMSON BOROU	GH R1	
Activity Category: Planning		Activity Status: Under Way		
Project Number: 601AdmnR1		Project Title: Admin		
Projected Start Date: 05/13/2013		Projected End Date: 05/12/2015		
National Objective: N/A		Completed Activity Actu	al End Date:	
Responsible Organization: RUMSON BOROUGH				
Benefit Type: Area Benefit (Census)				
Overall		Jan 1	L thru Mar 31, 2015	To Date
Total Projected Budget from All Source	:S:		N/A	\$98,074.07
Total Budget: Total Obligated:			\$77,666.40 \$77,666.40	\$98,074.07 \$77,666.40
Total Funds Drawdown			\$20,407.67	\$77,666.40
Program Funds Drawdown:			\$20,407.67	\$98,074.07
Program Income Drawdown:			\$0.00	\$0.00
Program Income Received:			\$0.00	\$0.00
Total Funds Expended:			\$0.00	\$98,074.07
RUMSON BOROUGH			\$0.00	\$98,074,07

RUMSON BOROUGH

 Match Contributed:
 \$0.00
 \$0.00

# **Accomplishments Performance Measures**

Accomplishments Performance	- Ficubul Cb	This Report Period Total	Cumulative A	Actual Total / Expected Total
# of Plans or Planning Products			0	1/1
LMI%: 18.84				
Activity Description: STRATEGIC RECOVERY PLANNING REPOR	т.			
Location Description: RUMSON BOROUGH, MONMOUTH COUNT	4.			
Activity Progress Narrative: Rumson Borough is working on various Pf	nase 2 plans and did not com	plete a planning product this quarter.		
Activity Location: Address	City	State	Zip	Status / Accept Visible on PDF?
No Activity Locations Found				PUT?
Other Funding Sources Budget Match Sources	ed - Detail			Amount
No Other Match Funding Sources Found				
Other Funding Sources			Amo	unt
No Other Funding Sources Found				

#### **Activity Supporting Documents:**

Activity Supporting Documents: None

Grantee Activity Number: LPS-DCA-SOMERS POINT CITY-R1

Activity Category: Planning

Project Number: S01AdmnR1

Projected Start Date: 05/13/2013

National Objective: N/A

Responsible Organization: SOMERS POINT CITY

Benefit Type: Area Benefit (Census) Activity Title: LPS DCA SOMERS POINT CITY R1

Activity Status: Under Way

Project Title: Admin

Projected End Date: 05/12/2015

Overall	Jan 1 thru Mar 31, 2015	To Date
Total Projected Budget from All Sources:	N/A	\$215,050.25
Total Budget:	\$215,050.25	\$215,050.25
Total Obligated:	\$215,050.25	\$215,050.25
Total Funds Drawdown	\$0.00	\$215,050.25
Program Funds Drawdown:	\$0.00	\$215,050.25
Program Income Drawdown:	\$0.00	\$0.00
Program Income Received:	\$0.00	\$0.00
Total Funds Expended:	\$0.00	\$215,050.25

Program Income Received:

Program Funds Drawdown: Program Income Drawdown:

SOMERS POINT CITY Match Contributed:			\$0.00 \$0.00	\$215,050.25 \$0.00
Accomplishments Performance Me	asures	This Report Period	Cumulative Ac	tual Total / Expected
# of Plans or Planning Products		Total	0	Total 3/3
LMI%: 47.83				
Activity Description: STRATEGIC RECOVERY PLANNING REPORT.				
Location Description: SOMERS POINT CITY, ATLANTIC COUNTY.				
Activity Progress Narrative: Somers Point City completed its Strategic Reco and is continuing to complete their Phase 2 pla		Avenue Neighborhood Plan and	also completed its Envir	onmental Design Standards
Activity Location: Address	City	State	Zip	Status / Accept Visible
No Activity Locations Found				PDF?
Other Funding Sources Budgeted - Match Sources	Detail		A	mount
No Other Match Funding Sources Found				
Other Funding Sources			Amou	nt
No Other Funding Sources Found				
Activity Supporting Documents: Activity Supporting Documents: None				
Grantee Activity Number: LPS-DCA-SOUTH RIVER BOROUGH-R1		Activity Title: LPS DCA SOUTH RIVER BOR	OUGH R1	
Activity Category: Planning		Activity Status: Under Way		
Project Number: 501AdmnR1		Project Title: Admin		
Projected Start Date: 05/13/2013		Projected End Date: 05/12/2015		
National Objective:		Completed Activity Actual	End Date:	
Responsible Organization: SOUTH RIVER BOROUGH				
Benefit Type: Area Benefit (Census)				
Overall Total Projected Budget from All Sources:		Jan 1 t	<b>hru Mar 31, 2015</b> N/A	<b>To Date</b> \$10,000.00
Total Budget:			\$10,000.00	\$10,000.00
Total Obligated: Total Funds Drawdown			\$10,000.00 \$0.00	\$10,000.00 \$10,000.00
Program Funds Drawdown:			\$0.00	\$10,000.00

\$0.00

\$0.00

\$0.00

\$10,000.00

\$0.00 \$0.00

Total Funds Expended: SOUTH RIVER BOROUGH Match Contributed:		\$0.00 \$0.00 \$0.00	\$10,000.00 \$10,000.00 \$0.00
Accomplishments Performance Measures	This Report Period	Cumulative A	ctual Total / Expected
# of Plans or Planning Products	<b>Total</b> 0		Total
LMI%: 27.48			
Activity Description: STRATEGIC RECOVERY PLANNING REPORT.			
Location Description: SOUTH RIVER BOROUGH, MIDLESEX COUNTY.			
Activity Progress Narrative: South River Borough is working on various Phase 2 plans and did not o	complete a planning product this quarter.		
Activity Location: Address City	State	Zip	Status / Accept Visible on
No Activity Locations Found			PDF?
Other Funding Sources Budgeted - Detail Match Sources		A	lmount
No Other Match Funding Sources Found			
Other Funding Sources		Αποι	unt
No Other Funding Sources Found			
Activity Supporting Documents: Activity Supporting Documents: None			

Activity Category: Planning

Project Number: S01AdmnR1

Projected Start Date: 05/13/2013

National Objective: N/A

Responsible Organization: Toms River

Benefit Type: Area Benefit (Census) Activity Status: Under Way

Project Title: Admin

Projected End Date: 05/12/2015

Overall	Jan 1 thru Mar 31, 2015	To Date
Total Projected Budget from All Sources:	N/A	\$28,770.79
Total Budget:	\$28,770.79	\$28,770.79
Total Obligated:	\$28,770.79	\$28,770.79
Total Funds Drawdown	\$0.00	\$28,770.79
Program Funds Drawdown:	\$0.00	\$28,770.79
Program Income Drawdown:	\$0.00	\$0.00

Program Income Received:	\$0.00	\$0.00
Total Funds Expended:	\$0.00	\$28,770.79
Toms River	\$0.00	\$28,770.79
Match Contributed:	\$0.00	\$0.00

Accomplishments Performan	nce Measures	This Report Period	Cumulative A	Actual Total / Expected
# of Plans or Planning Products		Total	0	Total 1/1
LMI%: 21.84				
Activity Description:				
STRATEGIC RECOVERY PLANNING REP	ORT.			
Location Description:				
TOMS RIVER, OCEAN COUNTY.				
Activity Progress Narrative:				
Toms River is working on various Phase	e 2 plans and did not comple	ete a planning product this quarter.		
Activity Location:				
Address	City	State	Zip	Status / Accept Visible on PDF?
No Activity Locations Found				PDF?
Other Funding Sources Budg Match Sources	jeted - Detail			Amount
No Other Match Funding Sources Found	t			
Other Funding Sources			Amo	unt
No Other Funding Sources Found				
Activity Supporting Docume	nts:			

#### Activity Supporting Documents: None

#### Grantee Activity Number: LPS-DCA-UNION BEACH BOROUGH-R1

Activity Category: Planning

Project Number: S01AdmnR1

Projected Start Date: 05/13/2013

National Objective: N/A

Responsible Organization: UNION BEACH BOROUGH

Benefit Type: Area Benefit (Census)

# Overall

Total Projected Budget from All Sources: Total Budget: Total Obligated: Total Funds Drawdown Program Funds Drawdown: Activity Title: LPS DCA UNION BEACH BOROUGH R1

Activity Status: Under Way

Project Title: Admin

Projected End Date: 05/12/2015

To Date
\$69,369.58
\$69,369.58
\$69,369.58
\$69,369.58
\$69,369.58

Program Income Drawdown:	\$0.00	\$0.00
Program Income Received:	\$0.00	\$0.00
Total Funds Expended:	(\$29,945.24)	\$69,369.58
UNION BEACH BOROUGH	(\$29,945.24)	\$69,369.58
Match Contributed:	\$0.00	\$0.00

Accomplishments Performance Meas	ures	This Report Period	Cumulative	Actual Total / Expe	cted
# of Plans or Planning Products		Total	0	Total	1/1
LMI%: 33.74					
Activity Description: STRATEGIC RECOVERY PLANNING REPORT.					
Location Description: UNION BEACH BOROUGH, MONMOUTH COUNTY.					
Activity Progress Narrative: Union Beach Borough is working on various Phase 2 this quarter.	2 plans and did not comp	lete a planning product this quart	ter. There was an dist	oursement error corre	cted in
Activity Location: Address No Activity Locations Found	City	State	Zip	Status / Accep	t Visible on PDF?
Other Funding Sources Budgeted - De Match Sources No Other Match Funding Sources Found	etail			Amount	
Other Funding Sources No Other Funding Sources Found			Amo	ount	
Activity Supporting Documents: Activity Supporting Documents: None					

Grantee Activity Number: LPS-DCA-UNION COUNTY-R1

Activity Category: Planning

Project Number: S01AdmnR1

Projected Start Date: 05/13/2013

National Objective: N/A

**Responsible Organization:** Union County

Benefit Type: Area Benefit (Census)

Overall

Total Projected Budget from All Sources: Total Budget: Total Obligated: Total Funds Drawdown Activity Title: LPS DCA UNION COUNTY R1

Activity Status: Under Way

Project Title: Admin

Projected End Date: 05/12/2015

Jan 1 thru Mar 31, 2015	To Date
N/A	\$29,881.68
\$29,945.24	\$29,881.68
\$29,945.24	\$29,945.24
\$0.00	\$29,881.68

Program Funds Drawdown:	\$0.00	\$29,881.68
Program Income Drawdown:	\$0.00	\$0.00
Program Income Received:	\$0.00	\$0.00
Total Funds Expended:	\$29,881.68	\$29,881.68
Union County	\$29,881.68	\$29,881.68
Match Contributed:	\$0.00	\$0.00

# **Accomplishments Performance Measures Cumulative Actual Total / Expected This Report Period** Total Total # of Plans or Planning Products 1 1/1 LMI%: 40.19 **Activity Description:** STRATEGIC RECOVERY PLANNING REPORT. **Location Description:** UNION COUNTY. **Activity Progress Narrative:** Union County completed the Strategic Recovery Planning Report and was reimbursed for costs incurred for preparing the report. It is in the process of applying for funds for Phase 2 planning activities. **Activity Location:** Address City State Zip Status / Accept Visible on PDF? No Activity Locations Found **Other Funding Sources Budgeted - Detail Match Sources** Amount No Other Match Funding Sources Found **Other Funding Sources** Amount No Other Funding Sources Found **Activity Supporting Documents: Activity Supporting Documents:** None

Grantee Activity Number: LPS-DCA-WOODBRIDGE TOWNSHIP-R1

Activity Category: Planning

Project Number: S01AdmnR1

Projected Start Date: 05/13/2013

National Objective: N/A

Responsible Organization: WOODBRIDGE TWP

Benefit Type: Area Benefit (Census)

Overall

Total Projected Budget from All Sources: Total Budget: Total Obligated: Activity Title: LPS DCA WOODBRIDGE R1

Activity Status: Under Way

Project Title: Admin

Projected End Date: 05/12/2015

**Completed Activity Actual End Date:** 

Jan 1 thru Mar 31, 2015 N/A \$28,000.00 \$28,000.00

**To Date** \$28,000.00 \$28,000.00 \$28,000.00

# Disaster Recovery Grant Reporting System (DRGR)

Total Funds Drawdown	\$0.00	\$28,000.00
Program Funds Drawdown:	\$0.00	\$28,000.00
Program Income Drawdown:	\$0.00	\$0.00
Program Income Received:	\$0.00	\$0.00
Total Funds Expended:	\$0.00	\$28,000.00
WOODBRIDGE TWP	\$0.00	\$28,000.00
Match Contributed:	\$0.00	\$0.00

Accomplishments Performance Mea	sures This Report Period	Cum	nulative Actual Total	/ Expected
	Total	Cun	Total	/ Expected
# of Plans or Planning Products		0		1/1
LMI%: 21.77				
Activity Description:				
STRATEGIC RECOVERY PLANNING REPORT.				
Location Description				
Location Description: WOODBRIDGE TWP, MIDDLESEX COUNTY.				
WOODBRIDGE TWP, MIDDLESEX COUNTY.				
Activity Progress Narrative:				
Woodbridge Township is working on various Phas	e 2 plans and did not complete a planning product	this quarter.		
Activity Location:				
Address	City State	e	Zip Status /	Accept Visible on
No Activity Locations Found				PDF?
Other Funding Sources Budgeted - I	Detail			
Match Sources			Amount	
No Other Match Funding Sources Found				
Other Funding Sources			Amount	
No Other Funding Sources Found				
Activity Supporting Documents:				

Activity Supporting Documents:

None

Grantee Activity Number: PLANNING-DCA-R1

Activity Category: Planning

Project Number: S01AdmnR1

Projected Start Date: 05/13/2013

National Objective: N/A

Responsible Organization: New Jersey Department of Community Affairs

Benefit Type: Area Benefit (Census)

Overall

Total Projected Budget from All Sources: Total Budget: Activity Title: DCA PLANNING R1

Activity Status: Under Way

Project Title: Admin

Projected End Date: 05/12/2015

**Completed Activity Actual End Date:** 

Jan 1 thru Mar 31, 2015 N/A (\$317,204.75) **To Date** \$2,922,208.98 \$2,922,208.98

Total Obligated:	(\$317,204.75)	\$1,307,795.25
Total Funds Drawdown	\$0.00	\$2,922,208.98
Program Funds Drawdown:	\$0.00	\$2,922,208.98
Program Income Drawdown:	\$0.00	\$0.00
Program Income Received:	\$0.00	\$0.00
Total Funds Expended:	\$2,922,208.98	\$2,922,208.98
New Jersey Department of Community Affairs	\$2,922,208.98	\$2,922,208.98
Match Contributed:	\$0.00	\$0.00

# **Activity Description:**

The State will provide a funding allocation for historic preservation, archeological and other mitigation studies as required by HUD for the implementation of programs. Round 1 05/13/13-05/12/15.

#### **Location Description:**

Trenton

# **Activity Progress Narrative:**

This quarterly expenditure for planning are for services delivered by Witt Associates.

Activity Location: Address	City	State	Zip Statu	s / Accept Visible on PDF?
No Activity Locations Found				
Other Funding Sources Bud Match Sources	geted - Detail		Amount	
No Other Match Funding Sources Four	nd			
Other Funding Sources			Amount	
No Other Funding Sources Found				
Activity Supporting Docume Activity Supporting Documents:	ents:			

Project # / Project Title: S01AdmnR2 / Admin

Grantee Activity Number: ADMN-DCA-R2

Activity Category: Administration

None

**Project Number:** S01AdmnR2

**Projected Start Date:** 07/29/2014

National Objective: N/A

Responsible Organization: New Jersey Department of Community Affairs

Benefit Type: N/A

#### Overall

**Total Projected Budget from All Sources:** Total Budget:

Activity Title: DCA ADMINISTRATION R2

**Activity Status:** Under Way

**Project Title:** Admin

**Projected End Date:** 07/28/2016

**Completed Activity Actual End Date:** 

Jan 1 thru Mar 31, 2015 N/A (\$477,000.00)

To Date \$25,995,220.78 \$25,995,220.78

Total Obligated:	(\$477,000.00)	\$35,000,000.00
Total Funds Drawdown	\$2,346,546.51	\$2,406,823.34
Program Funds Drawdown:	\$2,346,546.51	\$2,406,823.34
Program Income Drawdown:	\$0.00	\$0.00
Program Income Received:	\$0.00	\$0.00
Total Funds Expended:	\$3,320,498.19	\$3,320,498.19
New Jersey Department of Community Affairs	\$3,320,498.19	\$3,320,498.19
Match Contributed:	\$0.00	\$0.00

FUNDING FOR THE OPERATING COSTS ASSOCIATED WITH DAY TO DAY MANAGEMENT OF CDBG-DR PROGRAMS. R1 ACTIVATION 2 7/29/2014 - 7/28/2016.

#### Location Description:

TRENTON

#### **Activity Progress Narrative:**

The Sandy Recovery Division (SRD) of the Department of Community Affairs (DCA) was created in the aftermath of Superstorm Sandy to administer the CDBG Disaster Recovery (CDBG-DR) funds approved by Congress on January 29, 2013 and allocated to the State of New Jersey. Personnel were hired from around the United States, as well as, within New Jersey, with experience in all aspects of CDBG programs. Managers and staff were retained in areas of homeownership housing, multifamily, renatl and supportive housing, economic development, policy and reporting, finance, monitoring and compliance. The administrative budget is used to fund administrative staff costs, IT, reporting and technical experts to advise on CDBG-DR policy and program implementation.

Activity Location: Address	City	State	Zip	Status / Accept Visible on PDF?
No Activity Locations Found				
Other Funding Sources Bu Match Sources	ıdgeted - Detail		A	mount
No Other Match Funding Sources Fo	bund			
Other Funding Sources			Amou	nt
No Other Funding Sources Found				
Activity Supporting Docur Activity Supporting Documents: None				

#### Grantee Activity Number: ADMN-DEP-R2

Activity Category: Administration

Project Number: S01AdmnR2

Projected Start Date: 07/29/2014

National Objective: N/A

Responsible Organization: NEW JERSEY DEPARTMENT OF ENVIRONMENTAL PROTECTION

Benefit Type: N/A

#### Overall

Total Projected Budget from All Sources: Total Budget: Total Obligated: Total Funds Drawdown Program Funds Drawdown: Activity Title: ADMN DEP ENVR R2

Activity Status: Under Way

Project Title: Admin

Projected End Date: 07/28/2016

Jan 1 thru Mar 31, 2015	To Date
N/A	\$382,364.07
\$0.00	\$382,364.07
\$0.00	\$0.00
\$0.00	\$0.00
\$0.00	\$0.00

Program Income Drawdown:	\$0.00	\$0.00
Program Income Received:	\$0.00	\$0.00
Total Funds Expended:	\$0.00	\$0.00
NEW JERSEY DEPARTMENT OF ENVIRONMENTAL PROTECTION	\$0.00	\$0.00
Match Contributed:	\$0.00	\$0.00

ADMINISTRATIVE COSTS ASSOCIATED WITH THE DEP ACTIVITIES.

# **Location Description:**

9 COUNTIES.

# **Activity Progress Narrative:**

NJDEP continues monitoring the CDBG DR programs from Tranche 1 Round 2 funds. No funds requests have been processed to date.

Activity Location: Address	City	State	Zip	Status / Accept Visible on PDF?
No Activity Locations Found				
Other Funding Sources Bu Match Sources	dgeted - Detail		Ar	nount
No Other Match Funding Sources Fo	und			
Other Funding Sources			Amour	nt
No Other Funding Sources Found				

Activity Title: EDA ADMINISTRATION R2

Activity Status:

**Project Title:** 

07/28/2016

Projected End Date:

**Completed Activity Actual End Date:** 

Under Way

Admin

# **Activity Supporting Documents:**

Activity Supporting Documents: None

Grantee	Activity	Number:
ADMN-ED	DA-R2	

Activity Category: Administration

Project Number: S01AdmnR2

Projected Start Date: 07/29/2014

National Objective: N/A

Responsible Organization: New Jersey Economic Development Authority

Benefit Type: N/A

Overall	Jan 1 thru Mar 31, 2015	To Date
Total Projected Budget from All Sources:	N/A	\$78,083.00
Total Budget:	(\$21,917.00)	\$78,083.00
Total Obligated:	(\$21,917.00)	\$78,083.00
Total Funds Drawdown	\$24,974.10	\$24,974.10
Program Funds Drawdown:	\$24,974.10	\$24,974.10
Program Income Drawdown:	\$0.00	\$0.00
Program Income Received:	\$0.00	\$0.00
Total Funds Expended:	\$24,974.10	\$24,974.10
New Jersey Economic Development Authority	\$24,974.10	\$24,974.10
Match Contributed:	\$0.00	\$0.00

ADMINISTRATIVE COSTS ASSOCIATED WITH IMPLEMENTING EDA PROGRAMS.

# **Location Description:**

9 COUNTIES.

#### **Activity Progress Narrative:**

The NJEDA is actively working to assist businesses and municipalities throughout the State. The NJEDA plans on using the second round of administrative expense after it expends the first round, which is also reported within this fourth quarter QPR.

Activity Location: Address	City	State	Zip	Status / Accept Visible on PDF?
No Activity Locations Found				PDF
Other Funding Sources Budge Match Sources	ted - Detail		1	Amount
No Other Match Funding Sources Found				
Other Funding Sources			Amo	unt
No Other Funding Sources Found				
Activity Supporting Document Activity Supporting Documents: None	ts:			

#### Grantee Activity Number: ADMN-HMFA-R2

Activity Category: Administration

Project Number: S01AdmnR2

Projected Start Date: 07/29/2014

National Objective: N/A

Responsible Organization: New Jersey Housing Mortgage Finance Agency

Benefit Type: N/A Activity Title: HMFA ADMINISTRATION R2

Activity Status: Under Way

Project Title: Admin

Projected End Date: 07/28/2016

**Completed Activity Actual End Date:** 

Overall	Jan 1 thru Mar 31, 2015	To Date
Total Projected Budget from All Sources:	N/A	\$110,000.00
Total Budget:	\$0.00	\$110,000.00
Total Obligated:	\$0.00	\$35,000.00
Total Funds Drawdown	\$0.00	\$0.00
Program Funds Drawdown:	\$0.00	\$0.00
Program Income Drawdown:	\$0.00	\$0.00
Program Income Received:	\$0.00	\$0.00
Total Funds Expended:	\$0.00	\$0.00
New Jersey Housing Mortgage Finance Agency	\$0.00	\$0.00
Match Contributed:	\$0.00	\$0.00

# **Activity Description:**

ADMINISTRATIVE COSTS ASSOCIATED WITH IMPLEMENTING HMFA PROGRAMS.

# **Location Description:**

9 COUNTIES

# Activity Progress Narrative:

No activity for the quarter as round 1 funds will be drawn prior to round 2 funds.

Activity Location: Address	City	State	Zip	Status / Accept Visible on PDF?
No Activity Locations Found				
Other Funding Sources Budge Match Sources	ted - Detail		A	mount
No Other Match Funding Sources Found				
Other Funding Sources			Amou	int
No Other Funding Sources Found				
Activity Supporting Document	·C'			

#### Activity Supporting Documents: Activity Supporting Documents:

None

Grantee Activity Number: LPS-DCA-BERKELEY TWP-R2	Activity Title: LPS DCA BERKELEY TWP-R2	
Activity Category: Planning	Activity Status: Under Way	
Project Number: S01AdmnR2	Project Title: Admin	
Projected Start Date: 07/29/2014	Projected End Date: 07/28/2016	
National Objective: N/A	Completed Activity Actual End Date:	
Responsible Organization: Berkeley Township, Ocean County		
Benefit Type: Area Benefit (Census)		
Overall	Jan 1 thru Mar 31, 2015	To Date
Total Projected Budget from All Sources:	N/A	\$50,000.00
Total Budget:	\$50,000.00	\$50,000.00
Total Obligated:	\$50,000.00	\$50,000.00
Total Funds Drawdown	\$0.00	\$0.00
Program Funds Drawdown:	\$0.00	\$0.00
Program Income Drawdown:	\$0.00	\$0.00
Program Income Received:	\$0.00	\$0.00
Total Funds Expended:	\$0.00	\$0.00
Berkeley Township, Ocean County	\$0.00	\$0.00
Match Contributed:	\$0.00	\$0.00

Accomplishments Performance Measures			
	This Report Period	Cumulative Actual To	otal / Expected
	Total	Total	
# of Plans or Planning Products		0	0/1

LMI%:

STRATEGIC RECOVERY PLANNING REPORT.

# **Location Description:**

BERKELEY TOWNSHIP, OCEAN COUNTY.

# **Activity Progress Narrative:**

Berkeley Township did not complete a planning product this quarter.

Activity Location: Address	City	State	Zip	Status / Accept Visible on PDF?
No Activity Locations Found				
Other Funding Sources Budgeted - D Match Sources	etail			Amount
No Other Match Funding Sources Found				
Other Funding Sources			Amo	unt
No Other Funding Sources Found				
Activity Supporting Documents: Activity Supporting Documents: None				

#### Grantee Activity Number: LPS-DCA-HAMILTON TWP-R2

Activity Category: Planning

Project Number: S01AdmnR2

Projected Start Date: 07/29/2014

National Objective: N/A

Responsible Organization: HAMILTON TWP

Benefit Type: Area Benefit (Census)

# Activity Title: LPS DCA HAMILTON TWP R2 Activity Status:

Under Way

Project Title: Admin

Projected End Date: 07/28/2016

**Completed Activity Actual End Date:** 

Overall	Jan 1 thru Mar 31, 2015	To Date
Total Projected Budget from All Sources:	N/A	\$11,000.00
Total Budget:	\$11,000.00	\$11,000.00
Total Obligated:	\$11,000.00	\$11,000.00
Total Funds Drawdown	\$0.00	\$0.00
Program Funds Drawdown:	\$0.00	\$0.00
Program Income Drawdown:	\$0.00	\$0.00
Program Income Received:	\$0.00	\$0.00
Total Funds Expended:	\$10,539.00	\$10,539.00
HAMILTON TWP	\$10,539.00	\$10,539.00
Match Contributed:	\$0.00	\$0.00

# Accomplishments Performance Measures

	This Report Period	Cur	mulative Actual Total / Exp	ected
	Total		Total	
# of Plans or Planning Products		0		0/1
LMI%:				

https://drgr.hud.gov/DRGRWeb/qpr.do? url=report.do&submit=Landing& submit=View... 4/30/2015

STRATEGIC RECOVERY PLANNING REPORT.

# **Location Description:**

HAMILTON TOWNSHIP, ATLANTIC COUNTY.

#### **Activity Progress Narrative:**

Hamilton Township did not complete a planning product this quarter.

Activity Location:				
Address	City	State	Zip	Status / Accept Visible on PDF?
No Activity Locations Found				
Other Funding Sources Bu Match Sources	dgeted - Detail		A	mount
No Other Match Funding Sources For	und			
Other Funding Sources			Amou	nt
No Other Funding Sources Found				
Activity Supporting Docun	nents:			
Activity Supporting Documents: None				

# Grantee Activity Number: LPS-DCA-KEANSBURG-R2

Activity Category: Planning

**Project Number:** S01AdmnR2

**Projected Start Date:** 07/29/2014

National Objective: N/A

**Responsible Organization:** KEANSBURG BOROUGH

Benefit Type: Area Benefit (Census) Activity Title: LPS DCA KEANSBURG R2

Activity Status: Under Way

**Project Title:** Admin

**Projected End Date:** 07/28/2016

**Completed Activity Actual End Date:** 

Overall	Jan 1 thru Mar 31, 2015	To Date
Total Projected Budget from All Sources:	N/A	\$90,000.00
Total Budget:	\$10,000.00	\$90,000.00
Total Obligated:	\$10,000.00	\$10,000.00
Total Funds Drawdown	\$0.00	\$0.00
Program Funds Drawdown:	\$0.00	\$0.00
Program Income Drawdown:	\$0.00	\$0.00
Program Income Received:	\$0.00	\$0.00
Total Funds Expended:	\$0.00	\$0.00
KEANSBURG BOROUGH	\$0.00	\$0.00
Match Contributed:	\$0.00	\$0.00

Accomplishments Performance Measures			
	This Report Period	Cumulative A	ctual Total / Expected
	Total		Total
# of Plans or Planning Products		0	0/1

LMI%:

STRATEGIC RECOVERY PLANNING REPORT.

## **Location Description:**

KEANSBURG, MONMOUTH COUNTY.

# **Activity Progress Narrative:**

Keansburg is working on various Phase 2 plans and did not complete a planning product this quarter.

Activity Location: Address	City	State	Zip	Status / Accept Visible on PDF?
NO ACTIVITY EXCELIONS FOUND				
Other Funding Sources Budgeted - Detail Match Sources Amount				mount
No Other Match Funding Sources Found				
Other Funding Sources			Amou	nt
No Other Funding Sources Found				

# **Activity Supporting Documents:**

Activity Supporting Documents: None

Grantee Activity Number: LPS-DCA-LITTLE EGG HARBOR-R2

Activity Category: Planning

Project Number: S01AdmnR2

Projected Start Date: 07/29/2014

National Objective: N/A

Responsible Organization: LITTLE EGG HARBOR TOWNSHIP

Benefit Type: Area Benefit (Census) Activity Title: LPS DCA LITTLE EGG HARBOR R2

Activity Status: Under Way

Project Title: Admin

Projected End Date: 07/28/2016

**Completed Activity Actual End Date:** 

Overall	Jan 1 thru Mar 31, 2015	To Date
Total Projected Budget from All Sources:	N/A	\$109,000.00
Total Budget:	\$38,000.00	\$109,000.00
Total Obligated:	\$38,000.00	\$38,000.00
Total Funds Drawdown	\$0.00	\$0.00
Program Funds Drawdown:	\$0.00	\$0.00
Program Income Drawdown:	\$0.00	\$0.00
Program Income Received:	\$0.00	\$0.00
Total Funds Expended:	\$37,033.24	\$37,033.24
LITTLE EGG HARBOR TOWNSHIP	\$37,033.24	\$37,033.24
Match Contributed:	\$0.00	\$0.00

# Accomplishments Performance Measures

	This Report Period	Cumulative Actual Total	/ Expected
	Total	Total	
# of Plans or Planning Products		0	0/1

Activity Description: STRATEGIC RECOVERY PLANNING REPORT.

#### **Location Description:**

LITTLE EGG HARBOR, OCEAN COUNTY.

# **Activity Progress Narrative:**

Little Egg Harbor is working on various Phase 2 plans and did not complete a planning product this quarter.

Activity Location: Address	City	State	Zip	Status / Accept Visible on PDF?
No Activity Locations Found				
Other Funding Sources Budgeted Match Sources	- Detail		A	mount
No Other Match Funding Sources Found				
Other Funding Sources			Αποι	int
No Other Funding Sources Found				
Activity Supporting Documents: Activity Supporting Documents: None				

Grantee Activity Number: LPS-DCA-LITTLE FERRY BOROUGH-R2

Activity Category: Planning

Project Number: S01AdmnR2

Projected Start Date: 07/29/2014

National Objective: N/A

**Responsible Organization:** LITTLE FERRY BOROUGH

Benefit Type: Area Benefit (Census) Activity Title: LPS DCA LITTLE FERRY BOROUGH R2

Activity Status: Under Way

Project Title: Admin

Projected End Date: 07/28/2016

**Completed Activity Actual End Date:** 

Overall	Jan 1 thru Mar 31, 2015	To Date
Total Projected Budget from All Sources:	N/A	\$50,013.00
Total Budget:	\$50,013.00	\$50,013.00
Total Obligated:	\$50,013.00	\$50,013.00
Total Funds Drawdown	\$0.00	\$0.00
Program Funds Drawdown:	\$0.00	\$0.00
Program Income Drawdown:	\$0.00	\$0.00
Program Income Received:	\$0.00	\$0.00
Total Funds Expended:	\$0.00	\$0.00
LITTLE FERRY BOROUGH	\$0.00	\$0.00
Match Contributed:	\$0.00	\$0.00

#### **Accomplishments Performance Measures**

	This Report Period Cumulative Actual Total / Expect		/ Expected
	Total	Total	
# of Plans or Planning Products		0	0/1

https://drgr.hud.gov/DRGRWeb/qpr.do? url=report.do&submit=Landing& submit=View... 4/30/2015

# **Activity Description:**

STRATEGIC RECOVERY PLANNING REPORT.

# **Location Description:**

LITTLE FERRY BOROUGH, BERGEN COUNTY.

# **Activity Progress Narrative:**

Little Ferry Borough did not complete a planning product this quarter.

Activity Location: Address	City	State	Zip	Status / Accept Visible on PDF?
No Activity Locations Found				
Other Funding Sources Budg Match Sources	eted - Detail		А	mount
No Other Match Funding Sources Found				
Other Funding Sources			Amou	int
No Other Funding Sources Found				
Activity Supporting Documen Activity Supporting Documents: None	nts:			

# Grantee Activity Number: LPS-DCA-OCEAN TWP-R2

Activity Category: Planning

Project Number: S01AdmnR2

**Projected Start Date:** 07/29/2014

National Objective: N/A

**Responsible Organization:** OCEAN TWP

Benefit Type: Area Benefit (Census) Activity Title: LPS DCA OCEAN TWP R2

Activity Status: Under Way

Project Title: Admin

**Projected End Date:** 07/28/2016

**Completed Activity Actual End Date:** 

Overall	Jan 1 thru Mar 31, 2015	To Date
Total Projected Budget from All Sources:	N/A	\$38,000.00
Total Budget:	\$38,000.00	\$38,000.00
Total Obligated:	\$38,000.00	\$38,000.00
Total Funds Drawdown	\$0.00	\$0.00
Program Funds Drawdown:	\$0.00	\$0.00
Program Income Drawdown:	\$0.00	\$0.00
Program Income Received:	\$0.00	\$0.00
Total Funds Expended:	\$37,371.23	\$37,371.23
OCEAN TWP	\$37,371.23	\$37,371.23
Match Contributed:	\$0.00	\$0.00

#### **Accomplishments Performance Measures**

# of Plans or Planning Products

This Report Period Total

0

**Cumulative Actual Total / Expected** Total 0/1

# Activity Description:

STRATEGIC RECOVERY PLANNING REPORT.

# Location Description:

OCEAN TOWNSHIP, OCEAN COUNTY.

#### **Activity Progress Narrative:**

Ocean Township did not complete a planning product this quarter.

Activity Location: Address	City	State	Zip	Status / Accept Visible on PDF?
No Activity Locations Found				
Other Funding Sources Budge Match Sources	eted - Detail		A	mount
No Other Match Funding Sources Found				
Other Funding Sources			Amou	int
No Other Funding Sources Found				
Activity Supporting Documen	ts:			

Activity Supporting Documents: None

Grantee Activity Number:
LPS-DCA-POINT PLEASANT BOROUGH-R2

Activity Category: Planning

Project Number: S01AdmnR2

Projected Start Date: 07/29/2014

National Objective: N/A

**Responsible Organization:** POINT PLEASANT BOROUGH

Benefit Type: Area Benefit (Census) Activity Title: LPS DCA POINT PLEASANT BOROUGH R2 Activity Status:

Project Title: Admin

Under Way

Projected End Date: 07/28/2016

**Completed Activity Actual End Date:** 

Overall	Jan 1 thru Mar 31, 2015	To Date
Total Projected Budget from All Sources:	N/A	\$30,000.00
Total Budget:	\$30,000.00	\$30,000.00
Total Obligated:	\$30,000.00	\$30,000.00
Total Funds Drawdown	\$0.00	\$0.00
Program Funds Drawdown:	\$0.00	\$0.00
Program Income Drawdown:	\$0.00	\$0.00
Program Income Received:	\$0.00	\$0.00
Total Funds Expended:	\$0.00	\$0.00
POINT PLEASANT BOROUGH	\$0.00	\$0.00
Match Contributed:	\$0.00	\$0.00

#### **Accomplishments Performance Measures**

This Report Period Total Cumulative Actual Total / Expected Total

1/1

# of Plans or Planning Products

# LMI%:

Activity Description:

STRATEGIC RECOVERY PLANNING REPORT.

# **Location Description:**

POINT PLEASANT BOROUGH, OCEAN COUNTY.

# **Activity Progress Narrative:**

Pt. Pleasant Borough completed its Strategic Recovery Planning Report and has not submitted a request for reimbursement.

Activity Location: Address	City	State	Zip Status / Accept Visible on PDF?
No Activity Locations Found			
Other Funding Sources Budgeted - Match Sources	Detail		Amount
No Other Match Funding Sources Found			
Other Funding Sources			Amount
No Other Funding Sources Found			
Activity Supporting Documents: Activity Supporting Documents: None			

Grantee Activity Number: LPS-DCA-PT.PLEASANT BEACH BOROUGH-R2

Activity Category: Planning

Project Number: S01AdmnR2

Projected Start Date: 07/29/2014

National Objective: N/A

**Responsible Organization:** POINT PLEASANT BEACH BOROUGH

Benefit Type: Area Benefit (Census)

Activity	Tit	le:			
LPS DCA	PT.	PLEASANT	BEACH	BOROUGH	R2

1

Activity Status: Under Way

Project Title: Admin

Projected End Date: 07/28/2016

**Completed Activity Actual End Date:** 

Overall	Jan 1 thru Mar 31, 2015	To Date
Total Projected Budget from All Sources:	N/A	\$78,000.00
Total Budget:	\$30,000.00	\$78,000.00
Total Obligated:	\$30,000.00	\$30,000.00
Total Funds Drawdown	\$0.00	\$0.00
Program Funds Drawdown:	\$0.00	\$0.00
Program Income Drawdown:	\$0.00	\$0.00
Program Income Received:	\$0.00	\$0.00
Total Funds Expended:	\$0.00	\$0.00
POINT PLEASANT BEACH BOROUGH	\$0.00	\$0.00
Match Contributed:	\$0.00	\$0.00

**Accomplishments Performance Measures** 

This Report Period

**Cumulative Actual Total / Expected** 

https://drgr.hud.gov/DRGRWeb/qpr.do? url=report.do&submit=Landing& submit=View... 4/30/2015

# of Plans or Planning Products		Total	0	Total 0/1	
LMI%:					
Activity Description: STRATEGIC RECOVERY PLANNING REPORT.					
Location Description: PT. PLEASANT BOROUGH, OCEAN COUNTY.					
Activity Progress Narrative: Pt. Pleasant Beach did not complete a planning prod	luct this quarter.				
Activity Location: Address	City	State	Zip	Status / Accept Visible on PDF?	
No Activity Locations Found					
Other Funding Sources Budgeted - De Match Sources No Other Match Funding Sources Found	tail			Amount	
Other Funding Sources No Other Funding Sources Found			Amo	unt	
Activity Supporting Documents: Activity Supporting Documents: None					

Grantee Activity Number: LPS-DCA-R2	Activity Title: DCA LOCAL PLANNING SERVICES R2	
Activity Category: Planning	Activity Status: Under Way	
Project Number: S01AdmnR2	Project Title: Admin	
Projected Start Date: 07/29/2014	Projected End Date: 07/28/2016	
National Objective: N/A	Completed Activity Actual End Date:	
Responsible Organization: New Jersey Department of Community Affairs		
Benefit Type: Area Benefit (Census)		
Overall	Jan 1 thru Mar 31, 2015	To Date
Total Projected Budget from All Sources:	N/A	\$63.56
Total Budget:	\$222,684.34	\$63.56

Total Projected Budget from All Sources:	N/A	\$03.30
Total Budget:	\$222,684.34	\$63.56
Total Obligated:	\$222,684.34	\$222,684.34
Total Funds Drawdown	\$0.00	\$63.56
Program Funds Drawdown:	\$0.00	\$63.56
Program Income Drawdown:	\$0.00	\$0.00
Program Income Received:	\$0.00	\$0.00
Total Funds Expended:	\$0.00	\$0.00
New Jersey Department of Community Affairs	\$0.00	\$0.00
Match Contributed:	\$0.00	\$0.00

# **Accomplishments Performance Measures**

		This Report Period Total	Cumulative A	ctual Total / Expected Total
# of Plans or Planning Products			0	0/1
LMI%:				
Activity Description: PROGRAM PROVIDES PLANNING GRANTS ALLOW THESE UNITS OF GOVERNMENT T				
Location Description: COUNTIES: ATLANTIC, BERGEN, CAPE MA	AY, ESSEX, HUDSON, MIDDI	LESEX, MONMOUTH, OCEAN AND UNION.		
Activity Progress Narrative:				
This report has been replaced by individua	al activities created for each	sub recipient, with the performance mea	asures included with e	ach.
Activity Location: Address	City	State	Zip	Status / Accept Visible on PDF?
No Activity Locations Found				
Other Funding Sources Budget Match Sources	ted - Detail		P	mount
No Other Match Funding Sources Found				
Other Funding Sources			Amou	int
No Other Funding Sources Found				
Activity Supporting Document Activity Supporting Documents: None	s:			
Grantee Activity Number: LPS-DCA-RUMSON BOROUGH-R2		Activity Title: LPS DCA RUMSON BOROUGH	R2	
Activity Category: Planning		Activity Status: Under Way		
Project Number: S01AdmnR2		Project Title: Admin		
Projected Start Date: 07/29/2014		Projected End Date: 07/28/2016		
National Objective: N/A		Completed Activity Actual	End Date:	
Responsible Organization: RUMSON BOROUGH				
Benefit Type: Area Benefit (Census)				
-				

Overall	Jan 1 thru Mar 31, 2015	To Date
Total Projected Budget from All Sources:	N/A	\$100,407.67
Total Budget:	\$40,407.67	\$100,407.67
Total Obligated:	\$40,407.67	\$40,407.67
Total Funds Drawdown	\$0.00	\$0.00
Program Funds Drawdown:	\$0.00	\$0.00
Program Income Drawdown:	\$0.00	\$0.00
Program Income Received:	\$0.00	\$0.00
Total Funds Expended:	\$40,399.37	\$40,399.37
RUMSON BOROUGH	\$40,399.37	\$40,399.37
Match Contributed:	\$0.00	\$0.00

# Accomplishments Performance Measures

Accomplishments Performance	ce Measures	This Report Period	Cumulative A	Actual Total / Expected
# of Plans or Planning Products		Total	0	Total 0/1
LMI%:				
Activity Description: STRATEGIC RECOVERY PLANNING REPO	RT.			
Location Description: RUMSON BOROUGH, MONMOUTH COUN	TY.			
Activity Progress Narrative: Rumson Borough is working on various I	Phase 2 plans and did not c	omplete a planning product this quarter.		
Activity Location: Address	City	State	Zip	Status / Accept Visible on
No Activity Locations Found				PDF?
Other Funding Sources Budge Match Sources	eted - Detail			Amount
No Other Match Funding Sources Found				
Other Funding Sources			Amo	unt
No Other Funding Sources Found				

# Activity Supporting Documents:

Activity Supporting Documents: None

Grantee Activity Number: LPS-DCA-SEA BRIGHT BOROUGH-R2	Activity Title: LPS DCA SEA BRIGHT BOROUGH R2	
Activity Category: Planning	Activity Status: Under Way	
Project Number: S01AdmnR2	Project Title: Admin	
Projected Start Date: 07/29/2014	Projected End Date: 07/28/2016	
National Objective: N/A	Completed Activity Actual End Date:	
Responsible Organization: SEA BRIGHT BOROUGH		
<b>Benefit Type:</b> Area Benefit (Census)		

Overall	Jan 1 thru Mar 31, 2015	To Date
Total Projected Budget from All Sources:	N/A	\$30,000.00
Total Budget:	\$30,000.00	\$30,000.00
Total Obligated:	\$30,000.00	\$30,000.00
Total Funds Drawdown	\$0.00	\$0.00
Program Funds Drawdown:	\$0.00	\$0.00
Program Income Drawdown:	\$0.00	\$0.00
Program Income Received:	\$0.00	\$0.00
Total Funds Expended:	\$13,992.76	\$13,992.76
SEA BRIGHT BOROUGH	\$13,992.76	\$13,992.76
Match Contributed:	\$0.00	\$0.00

Accomplishments Performance Measures	This Report Period	Cumulativ	e Actual Total / Expected	
	Total	Total		
# of Plans or Planning Products		0	0/1	
LMI%:				
Activity Description:				
STRATEGIC RECOVERY PLANNING REPORT.				
Location Description:				

SEA BRIGHT BOROUGH, MONMOUTH COUNTY.

# **Activity Progress Narrative:**

Sea Bright has completed their Strategic recovery Planning Report and has begun applying for Phase 2 planning grants.

Activity Location: Address	City	State	Zip	Status / Accept	Visible on PDF?
Other Funding Sources Budgeted - Detail Match Sources No Other Match Funding Sources Found			An	nount	
Other Funding Sources No Other Funding Sources Found			Amour	it	

# Activity Supporting Documents:

Activity Supporting Documents: None

Grantee Activity Number: LPS-DCA-SEASIDE PARK BOROUGH-R2

Activity Category: Planning

Project Number: S01AdmnR2

Projected Start Date: 07/29/2014

National Objective: N/A

Responsible Organization: SEASIDE PARK BOROUGH

**Total Projected Budget from All Sources:** 

Program Funds Drawdown: Program Income Drawdown: Program Income Received: Total Funds Expended: SEASIDE PARK BOROUGH

Benefit Type: Area Benefit (Census)

Overall

**Total Budget:** 

Total Obligated: Total Funds Drawdown

Match Contributed:

Activity Status: Under Way

Project Title: Admin

Projected End Date: 07/28/2016

Activity Title: LPS DCA SEASIDE PARK BOROUGH R2

Jan 1 thru Mar 31, 2015	To Date
N/A	\$30,000.00
\$30,000.00	\$30,000.00
\$30,000.00	\$30,000.00
\$0.00	\$0.00
\$0.00	\$0.00
\$0.00	\$0.00
\$0.00	\$0.00
\$30,000.00	\$30,000.00
\$30,000.00	\$30,000.00
\$0.00	\$0.00

Accomplishments Performance Meas		This Report Period	Cumulative A	Actual Total / Expected	
# of Plans or Planning Products		Total	1	Total	1/1
LMI%:					
Activity Description: STRATEGIC RECOVERY PLANNING REPORT.					
Location Description: SEASIDE PARK BOROUGH, OCEAN COUNTY.					
Activity Progress Narrative: Seaside Park Borough completed its planning docu	ment.				
Activity Location: Address	City	State	Zip	Status / Accept Vis on	
No Activity Locations Found				PD	F?
Other Funding Sources Budgeted - De Match Sources	etail			Amount	
No Other Match Funding Sources Found					
Other Funding Sources			Amo	unt	
No Other Funding Sources Found					
Activity Supporting Documents: Activity Supporting Documents: None					
Grantee Activity Number: LPS-DCA-SOMERS POINT CITY-R2		Activity Title: LPS DCA SOMERS POINT CIT	ry r2		
Activity Category: Planning		Activity Status: Under Way			
Project Number: S01AdmnR2		<b>Project Title:</b> Admin			
Projected Start Date: 07/29/2014		Projected End Date: 07/28/2016			
National Objective: N/A		Completed Activity Actual	End Date:		
Responsible Organization: SOMERS POINT CITY					
<b>Benefit Type:</b> Area Benefit (Census)					
Overall Total Projected Budget from All Sources:		Jan 1 t	<b>hru Mar 31, 2015</b> N/A	<b>To E</b> \$144,949	
Total Budget: Total Obligated:			\$144,949.75 \$144,949.75	\$144,949 \$144,949	
Total Funds Drawdown			\$0.00		.00
Program Funds Drawdown:			\$0.00		.00
Program Income Drawdown:			\$0.00		0.00
Program Income Received: Total Funds Expended:			\$0.00 \$0.00		0.00 0.00
SOMERS POINT CITY			\$0.00		.00
Match Contributed:			\$0.00		00

https://drgr.hud.gov/DRGRWeb/qpr.do? url=report.do&submit=Landing& submit=View... 4/30/2015

\$0.00

\$0.00

Match Contributed:

Total Funds Drawdown

Match Contributed:

Program Income Received: Total Funds Expended:

Program Funds Drawdown:

SOUTH RIVER BOROUGH

Program Income Drawdown:

Accomplishments Performance Measures		
	This Report Period Cur Total	mulative Actual Total / Expected Total
# of Plans or Planning Products	0	0/1
LMI%:		
Activity Description: STRATEGIC RECOVERY PLANNING REPORT.		
Location Description: SOMERS POINT CITY, ATLANTIC COUNTY.		
Activity Progress Narrative: Somers Point City is in the process of completing various Phase 2 plans.		
Activity Location: Address City	State	Zip Status / Accept Visible on PDF?
No Activity Locations Found		
Other Funding Sources Budgeted - Detail Match Sources		Amount
No Other Match Funding Sources Found		
Other Funding Sources		Amount
No Other Funding Sources Found		
Activity Supporting Documents: Activity Supporting Documents: None		
Grantee Activity Number: LPS-DCA-SOUTH RIVER BOROUGH-R2	Activity Title: LPS DCA SOUTH RIVER BOROUGH R2	
Activity Category: Planning	Activity Status: Under Way	
Project Number: S01AdmnR2	Project Title: Admin	
Projected Start Date: 07/29/2014	Projected End Date: 07/28/2016	
National Objective: N/A	Completed Activity Actual End Date	:
Responsible Organization: SOUTH RIVER BOROUGH		
Benefit Type: Area Benefit (Census)		
Overall Total Projected Budget from All Sources: Total Budget:	Jan 1 thru Mar 3 \$70	<b>1, 2015 To Date</b> N/A \$70,000.00 \$70,000.00
Total Obligated:		,000.00 \$70,000.00

\$0.00

\$0.00

\$0.00

\$0.00

\$0.00

\$37,503.00

\$37,503.00

\$0.00

\$0.00

\$0.00

\$0.00

\$0.00

\$37,503.00

\$37,503.00

<b>Accomplishments Performance Me</b>	easures			
		This Report Period Total		ual Total / Expected Total
# of Plans or Planning Products		0		0/1
LMI%:				
Activity Description: STRATEGIC RECOVERY PLANNING REPORT.				
Location Description: SOUTH RIVER BOROUGH, MIDLESEX COUNTY.				
Activity Progress Narrative:				
South River Borough is working on various Pha	ise 2 plans and did not complet	e a planning product this quarter.		
Activity Location: Address	City	State	Zip	Status / Accept Visible on PDF?
No Activity Locations Found				PDI:
Other Funding Sources Budgeted Match Sources	- Detail		An	nount
No Other Match Funding Sources Found				
Other Funding Sources			Amoun	t
No Other Funding Sources Found				
Activity Supporting Documents: Activity Supporting Documents: None				
Grantee Activity Number:		Activity Title:		
LPS-DCA-STAFFORD-R2 Activity Category:		LPS DCA STAFFORD R2 Activity Status:		
Planning		Under Way		
Project Number: S01AdmnR2		Project Title: Admin		

Projected Start Date: 07/29/2014

National Objective: N/A

**Responsible Organization:** STAFFORD TOWNSHIP

Benefit Type: Area Benefit (Census)

Overall	Jan 1 thru Mar 31, 2015	To Date
Total Projected Budget from All Sources:	N/A	\$30,000.00
Total Budget:	\$30,000.00	\$30,000.00
Total Obligated:	\$30,000.00	\$30,000.00
Total Funds Drawdown	\$0.00	\$0.00
Program Funds Drawdown:	\$0.00	\$0.00
Program Income Drawdown:	\$0.00	\$0.00
Program Income Received:	\$0.00	\$0.00
Total Funds Expended:	\$29,865.00	\$29,865.00
STAFFORD TOWNSHIP	\$29,865.00	\$29,865.00

Projected End Date: 07/28/2016

Match Contributed: \$0.00 \$0.00 **Accomplishments Performance Measures This Report Period Cumulative Actual Total / Expected** Total Total # of Plans or Planning Products 1 1/1 LMI%: **Activity Description:** STRATEGIC RECOVERY PLANNING REPORT. **Location Description:** STAFFORD TOWNSHIP, OCEAN COUNTY. **Activity Progress Narrative:** Stafford completed its Strategic Recovery Planning Report. **Activity Location:** Address City State Zip Status / Accept Visible on PDF? No Activity Locations Found **Other Funding Sources Budgeted - Detail** Match Sources Amount No Other Match Funding Sources Found **Other Funding Sources** Amount No Other Funding Sources Found **Activity Supporting Documents:** Activity Supporting Documents: None Grantee Activity Number: LPS-DCA-TUCKERTON BOROUGH-R2 Activity Title: LPS DCA TUCKERTON BOROUGH R2

Activity Category: Planning

Project Number: S01AdmnR2

Projected Start Date: 07/29/2014

National Objective: N/A

Responsible Organization: Borough of Tuckerton, Ocean County

Benefit Type: Area Benefit (Census) Activity Status: Under Way

Project Title: Admin

Projected End Date: 07/28/2016

Overall	Jan 1 thru Mar 31, 2015	To Date
Total Projected Budget from All Sources:	N/A	\$20,000.00
Total Budget:	\$20,000.00	\$20,000.00
Total Obligated:	\$20,000.00	\$20,000.00
Total Funds Drawdown	\$0.00	\$0.00
Program Funds Drawdown:	\$0.00	\$0.00
Program Income Drawdown:	\$0.00	\$0.00
Program Income Received:	\$0.00	\$0.00
Total Funds Expended:	\$0.00	\$0.00

Borough of Tuckerton, Ocean Cour Match Contributed:	nty		\$0.00 \$0.00	\$0.00 \$0.00
Accomplishments Performan	ce Measures	This Report Period Total	Cumulative Ad	tual Total / Expected Total
# of Plans or Planning Products		1		1/1
LMI%:				
Activity Description: STRATEGIC RECOVERY PLANNING REPO	DRT.			
Location Description: TUCKERTON BOROUGH, OCEAN COUNT	Υ.			
Activity Progress Narrative: Tuckerton Borough completed its Strate	gic Recovery Planning Report.			
Activity Location: Address	City	State	Zip	Status / Accept Visible on PDF?
No Activity Locations Found				
Other Funding Sources Budge Match Sources	eted - Detail		A	mount
No Other Match Funding Sources Found				
Other Funding Sources			Amou	nt
No Other Funding Sources Found				
Activity Supporting Documen Activity Supporting Documents: None	its:			
Grantee Activity Number: LPS-DCA-UNION BEACH BOROUGH-R2		Activity Title: LPS DCA UNION BEACH BOROU	IGH R2	
Activity Category: Planning		Activity Status: Under Way		

Planning

Project Number: S01AdmnR2

**Projected Start Date:** 07/29/2014

National Objective: N/A

Responsible Organization: UNION BEACH BOROUGH

Benefit Type: Area Benefit (Census)

# Under Way

**Project Title:** 

Admin

**Projected End Date:** 07/28/2016

Overall	Jan 1 thru Mar 31, 2015	To Date
Total Projected Budget from All Sources:	N/A	\$94,945.24
Total Budget:	\$94,945.24	\$94,945.24
Total Obligated:	\$94,945.24	\$94,945.24
Total Funds Drawdown	\$0.00	\$0.00
Program Funds Drawdown:	\$0.00	\$0.00
Program Income Drawdown:	\$0.00	\$0.00
Program Income Received:	\$0.00	\$0.00

Total Funds Expended:	\$0.00	\$0.00
UNION BEACH BOROUGH	\$0.00	\$0.00
Match Contributed:	\$0.00	\$0.00

Accomplishments Performance Meas	This Report Period	Cumulativ	e Actual Total / Expected
# of Plans or Planning Products	Total	0	Total 0/1
LMI%:			
Activity Description: STRATEGIC RECOVERY PLANNING REPORT.			
Location Description: UNION BEACH BOROUGH, MONMOUTH COUNTY.			
Activity Progress Narrative: Union Beach Borough is working on various Phase	plans and did not complete a planning product	this quarter.	
Activity Location: Address	City Sta	te Zip	Status / Accept Visible on PDF?
No Activity Locations Found			FDI:
Other Funding Sources Budgeted - D Match Sources	tail		Amount
No Other Match Funding Sources Found			
Other Funding Sources		Ar	nount
No Other Funding Sources Found			
Activity Supporting Documents: Activity Supporting Documents: None			

Grantee Activity Number: LPS-DCA-UNION COUNTY-R2	Activity Title: LPS DCA UNION COUNTY R1
Activity Category: Planning	Activity Status: Under Way
Project Number: S01AdmnR2	Project Title: Admin
Projected Start Date: 07/29/2014	Projected End Date: 07/28/2016
National Objective: N/A	Completed Activity Actual End Date:
Responsible Organization: Union County	
Benefit Type: Area Benefit (Census)	

Overall	Jan 1 thru Mar 31, 2015	To Date
Total Projected Budget from All Sources:	N/A	\$30,000.00
Total Budget:	\$30,000.00	\$30,000.00
Total Obligated:	\$30,000.00	\$30,000.00
Total Funds Drawdown	\$0.00	\$0.00
Program Funds Drawdown:	\$0.00	\$0.00
Program Income Drawdown:	\$0.00	\$0.00

Program Income Received: Total Funds Expended:	\$0.00 \$0.00	\$0.00 \$0.00
Union County	\$0.00	\$0.00
Match Contributed:	\$0.00	\$0.00

Accomplishments Performance Meas	This Report Perio	d Cumulativ	ve Actual Total / Expected
# of Plans or Planning Products	Total	0	Total 0/1
LMI%:			
Activity Description: STRATEGIC RECOVERY PLANNING REPORT.			
Location Description: UNION COUNTY.			
Activity Progress Narrative: Union County is in the process of applying for fun	ds for Phase 2 planning activities.		
Activity Location: Address	City S	itate Zij	on
No Activity Locations Found			PDF?
Other Funding Sources Budgeted - I Match Sources	Detail		Amount
No Other Match Funding Sources Found			
Other Funding Sources		A	mount
No Other Funding Sources Found			
Activity Supporting Documents: Activity Supporting Documents:			

Activity Supporting Documents: None

#### Grantee Activity Number: LPS-DCA-VENTOR CITY-R2

Activity Category: Planning

Project Number: S01AdmnR2

Projected Start Date: 07/29/2014

National Objective: N/A

**Responsible Organization:** VENTNOR CITY

Benefit Type: Area Benefit (Census)

# Overall

Total Projected Budget from All Sources: Total Budget: Total Obligated: Total Funds Drawdown Program Funds Drawdown: Activity Title: LPS DCA VENTOR CITY R2

Activity Status: Under Way

Project Title: Admin

Projected End Date: 07/28/2016

Jan 1 thru Mar 31, 2015	To Date
N/A	\$30,000.00
\$30,000.00	\$30,000.00
\$30,000.00	\$30,000.00
\$0.00	\$0.00
\$0.00	\$0.00

Program Income Drawdown:	\$0.00	\$0.00
Program Income Received:	\$0.00	\$0.00
Total Funds Expended:	\$0.00	\$0.00
VENTNOR CITY	\$0.00	\$0.00
Match Contributed:	\$0.00	\$0.00

Accomplishments Performance Me	asures	This Report Period	Cumulative A	ctual Total / Expected
		Total	Cullulative A	Total
# of Plans or Planning Products		0		0/1
LMI%:				
Activity Description: STRATEGIC RECOVERY PLANNING REPORT.				
Location Description: VENTOR CITY, ATLANTIC COUNTY.				
Activity Progress Narrative: Ventnor City completed its Strategic Recovery I	Planning Report and has no	t submitted a request for reimburseme	ent.	
Activity Location: Address	City	State	Zip	Status / Accept Visible on PDF?
No Activity Locations Found				
Other Funding Sources Budgeted - Match Sources	Detail		А	mount
No Other Match Funding Sources Found				
Other Funding Sources			Amou	int
No Other Funding Sources Found				
Activity Supporting Documents: Activity Supporting Documents: None				

#### Grantee Activity Number: PLANNING-DCA-R2

Activity Category: Planning

Project Number: S01AdmnR2

Projected Start Date: 07/29/2014

National Objective: N/A

Responsible Organization: New Jersey Department of Community Affairs

Benefit Type: Area Benefit (Census)

#### Overall

Total Projected Budget from All Sources: Total Budget: Total Obligated: Total Funds Drawdown

#### Activity Title: DCA PLANNING R2

Activity Status: Under Way

Project Title: Admin

Projected End Date: 07/28/2016

**Completed Activity Actual End Date:** 

#### Jan 1 thru Mar 31, 2015

N/A \$1,650,000.00 \$1,650,000.00 \$696,731.70 **To Date** \$1,650,000.00 \$1,650,000.00 \$1,650,000.00 \$696,731.70

Program Funds Drawdown:	\$696,731.70	\$696,731.70
Program Income Drawdown:	\$0.00	\$0.00
Program Income Received:	\$0.00	\$0.00
Total Funds Expended:	\$696,731.70	\$696,731.70
New Jersey Department of Community Affairs	\$696,731.70	\$696,731.70
Match Contributed:	\$0.00	\$0.00

Accomplishments	<b>Performance</b>	Measures
-----------------	--------------------	----------

	This Report Period	Cumulative Actual Tota	/ Expected
	Total	Total	
# of Plans or Planning Products		1	1/1

LMI%:

#### **Activity Description:**

The State will provide a funding allocation for historic preservation, archeological and other mitigation studies as required by HUD for the implementation of programs.

#### **Location Description:**

Trenton, NJ.

#### **Activity Progress Narrative:**

The Department of Community Affairs partnered with the Economic Development Authority (EDA) and the Board of Public Utilities (BPU) to contract for the first phase of a plan which would establish an Energy Resiliency Bank at the EDA. The expenditure reflected in this quarter was payment to the BPU who contracted with the McKinsey Group through state contract to produce a five phase plan.

Activity Location: Address	City	State	Zip	Status / Accept Visible on PDF?
No Activity Locations Found				
Other Funding Sources Bud Match Sources	geted - Detail		A	mount
No Other Match Funding Sources Four	nd			
Other Funding Sources			Amou	int
No Other Funding Sources Found				
Activity Supporting Docume Activity Supporting Documents: None	ents:			

Project # / Project Title: S01EconRevR1 / Economic Revitaliztion

Grantee Activity Number: NCR-EDA-D&I-CLEARANCE-UN-SEASIDE HEIGHTS-R1

Activity Category: Clearance and Demolition

Project Number: S01EconRevR1

Projected Start Date: 05/13/2013

National Objective: Urgent Need

**Responsible Organization:** SEASIDE HEIGHTS

Benefit Type: Area Benefit (Census) Activity Title: NCR EDA D&I CLEARANCE UN SEASIDE HEIGHTS R1

Activity Status: Under Way

Project Title: Economic Revitaliztion

Projected End Date: 05/12/2015

**Completed Activity Actual End Date:** 

Overall	Jan 1 thru Mar 31, 2015	To Date
Total Projected Budget from All Sources:	N/A	\$2,248,930.22
Total Budget:	(\$26,132,441.72)	\$2,248,930.22
Total Obligated:	(\$26,132,441.72)	\$5,138,633.28
Total Funds Drawdown	\$115,900.89	\$2,248,930.22
Program Funds Drawdown:	\$115,900.89	\$2,248,930.22
Program Income Drawdown:	\$0.00	\$0.00
Program Income Received:	\$0.00	\$0.00
Total Funds Expended:	\$0.00	\$4,965,444.09
Match Contributed:	\$0.00	\$0.00

#### Ancillary Activities

Responsible Organization	Activity Type	Project#	Activity#	Activity Title	PIA Name
SEASIDE HEIGHTS	Clearance and Demolition	S01EconRevR2	NCR-EDA-D&I-CLEARANCE-UN-SEASIDE HEIGHTS-R2	CLEARANCE AND DEMOLITION R2	General Account

# Accomplishments Performance Measures

	This Report Period	Cumulative Actual Total / Expected				
	Total	Total				
# of Non-business Organizations benefitting		0			0/1	
Beneficiaries Performance Measures						
		Beneficiaries -	Area Benef	fit / Census Me	ethod	
		Low	Mod	Total Low/	Mod%	
# of Persons		0	0	0	0	

LMI%: 67.41

#### **Activity Description:**

The Neighborhood and Community Revitalization (NCR) program will be available to help the Sandy-impacted towns who were further affected by the fire, with demolition and debris removal of the damaged public and privately owned structures; rebuilding of the boardwalk and related public facilities to enhance resiliency; and creation of a redevelopment plan for the revitalization of the Seaside Heights.

#### **Location Description:**

SEASIDE HEIGHTS, OCEAN COUNTY.

#### **Activity Progress Narrative:**

Activity Location: Address	City	State	Zip	Status / Accept Visible on PDF?
No Activity Locations Found				
Other Funding Sources Bud Match Sources	lgeted - Detail		An	nount
No Other Match Funding Sources Fou	ind			
Other Funding Sources			Amour	ıt
No Other Funding Sources Found				
Activity Supporting Docum Activity Supporting Documents: None	ents:			

Grantee Activity Number: NCR-EDA-DEL-LMI-R1

Activity Category: Clearance and Demolition Activity Title: NCR EDA DEL LMI R1

Activity Status: Under Way Project Number: S01EconRevR1

Projected Start Date: 05/13/2013

National Objective: Low/Mod

Responsible Organization: New Jersey Economic Development Authority

Benefit Type: Direct Benefit (Persons)

Overall	Jan 1 thru Mar 31, 2015	To Date
Total Projected Budget from All Sources:	N/A	\$163,201.66
Total Budget:	(\$5,367,558.28)	\$163,201.66
Total Obligated:	(\$5,367,558.28)	\$150,866.72
Total Funds Drawdown	\$207.69	\$163,201.66
Program Funds Drawdown:	\$207.69	\$163,201.66
Program Income Drawdown:	\$0.00	\$0.00
Program Income Received:	\$0.00	\$0.00
Total Funds Expended:	\$15,272.10	\$135,576.02
New Jersey Economic Development Authority	\$15,272.10	\$135,576.02
Match Contributed:	\$0.00	\$0.00

Project Title:

05/12/2015

Economic Revitaliztion

Projected End Date:

**Completed Activity Actual End Date:** 

Accomplishments Performance Measures							
	This R	eport Period	I	Cumula	ative Actual	Total / Expect	ed
		Total			Tot	al	
# of Non-business Organizations benefitting				0			0/0
Beneficiaries Performance Measures							
	This Re	eport Period		Cumulati	ve Actual To	otal / Expected	l i
	Low	Mod	Total	Low	Mod	Total Low/	Mod%
# of Persons	0	0	0	0/0	0/0	0/0	0

#### **Activity Description:**

Delivery costs to implement the Neighborhood and Community Revitalization program activities to enhance recovery involving demolition, streetscape improvements, development and public improvement projects, and economic recovery.

#### **Location Description:**

Counties: Atlantic, Bergen, Cape May, Essex, Hudson, Middlesex, Monmouth, Ocean, and Union

#### **Activity Progress Narrative:**

The Neighborhood and Community Revitalization Program (NCR) currently consists of two subprograms: The Streetscape Program and the Development & Public Improvement Program (D&I). The Streetscape Program consists of 14 unique construction related projects. At the end of first quarter of 2015, twelve of these projects have received their environmental clearance and authorization to proceed from HUD; with ten of these projects executing their sub-recipient agreements. Most of these projects and Seaside Park). Of the remaining 19 projects, 7 have received their environmental clearance and authorization to proceed from HUD, with anticipation that their sub-recipient agreements will begin to be executed through the first quarters of 2015. Groundbreaking is to commence shortly thereafter.

Activities are to be established for each individual project as the subrecipient agreements are finalized. Expenses in this activity are for program delivery costs across projects which include finance, salaries, policies and oversight.

Activity Location: Address	City	State	Zip	Status / Accept Visible on PDF?
No Activity Locations Found				
Other Funding Sources Bo Match Sources	udgeted - Detail		A	Amount
No Other Match Funding Sources Fo	bund			
Other Funding Sources			Amou	unt
No Other Funding Sources Found				

# **Activity Supporting Documents:**

Activity Supporting Documents: None

#### Grantee Activity Number: NCR-EDA-DEL-UN-R1

Activity Category: Clearance and Demolition

Project Number: S01EconRevR1

Projected Start Date: 05/13/2013

National Objective: Urgent Need

Responsible Organization: New Jersey Economic Development Authority

Benefit Type: N/A Activity Title: NCR EDA DEL UN R1

Activity Status: Under Wav

Project Title: Economic Revitaliztion

Projected End Date: 05/12/2015

**Completed Activity Actual End Date:** 

Overall	Jan 1 thru Mar 31, 2015	To Date
Total Projected Budget from All Sources:	N/A	\$420,362.66
Total Budget:	\$0.00	\$420,362.66
Total Obligated:	\$0.00	\$0.00
Total Funds Drawdown	\$0.00	\$420,362.66
Program Funds Drawdown:	\$0.00	\$420,362.66
Program Income Drawdown:	\$0.00	\$0.00
Program Income Received:	\$0.00	\$0.00
Total Funds Expended:	\$83,357.43	\$83,357.43
New Jersey Economic Development Authority	\$83,357.43	\$83,357.43
Match Contributed:	\$0.00	\$0.00

#### **Accomplishments Performance Measures**

	This Report Period	Cumulative Actual To	tal / Expected
	Total	Total	
# of Non-business Organizations benefitting		0	0/0

#### **Activity Description:**

Delivery costs to implement the Neighborhood and Community Revitalization program activities to enhance recovery involving demolition, streetscape improvements, development and public improvement projects, and economic recovery.

#### Location Description:

9 COUNTIES.

#### **Activity Progress Narrative:**

The Neighborhood and Community Revitalization Program (NCR) currently consists of two subprograms: The Streetscape Program and the Development & Public Improvement Program (D&I). The Streetscape Program consists of 14 unique construction related projects. At the end of first quarter of 2015, twelve of these projects have received their environmental clearance and authorization to proceed from HUD; with ten of these projects executing their sub-recipient agreements. Most of these projects and Seaside Park). Of the remaining 19 projects, 7 have received their environmental clearance and authorization to be executed their environmental clearance and authorization to be executed their environmental clearance and authorization to proceed from HUD with anticipation that their sub-recipient agreements will begin to be executed in the first quarter of 2015. Groundbreaking is expected to commence shortly thereafter.

Activities are to be established for each individual project as the subrecipient agreements are finalized. Expenses in this activity are for program delivery costs which include general finance, salaries, policies and oversight.

Activity Location:				
Address	City	State	Zip	Status / Accept Visible on PDF?
No Activity Locations Found				

**Other Funding Sources Budgeted - Detail** 

Amount

Amount

Match Sources

No Other Match Funding Sources Found

#### **Other Funding Sources**

No Other Funding Sources Found

#### **Activity Supporting Documents:**

Activity Supporting Documents: None

Grantee Activity Number: SBG-EDA-LMI-R1

Activity Category: Econ. development or recovery activity that creates/retains jobs

Project Number: S01EconRevR1

Projected Start Date: 05/13/2013

National Objective: Low/Mod

Responsible Organization: New Jersey Economic Development Authority

Benefit Type: Direct Benefit (Persons) Activity Title: GRANTS/RECOV LOANS TO SMALL BUSINESS EDA LMI R1

Activity Status: Under Way

Project Title: Economic Revitaliztion

Projected End Date: 05/12/2015

**Completed Activity Actual End Date:** 

Overall	Jan 1 thru Mar 31, 2015	To Date
Total Projected Budget from All Sources:	N/A	\$1,004,621.03
Total Budget:	(\$9,718,628.97)	\$1,004,621.03
Total Obligated:	(\$9,718,628.97)	\$1,004,621.03
Total Funds Drawdown	\$11,025.48	\$1,004,621.03
Program Funds Drawdown:	\$11,025.48	\$1,004,621.03
Program Income Drawdown:	\$0.00	\$0.00
Program Income Received:	\$0.00	\$0.00
Total Funds Expended:	\$887,425.11	\$1,004,621.03
New Jersey Economic Development Authority	\$887,425.11	\$1,004,621.03
Match Contributed:	\$0.00	\$0.00

#### **Accomplishments Performance Measures**

	This Report Period Total			Cumulative Actual Total / Expected Total			
# of Businesses				18			18/105
Beneficiaries Performance Measures							
					d		
	Low	Mod	Total	Low	Mod	Total Low	/Mod%
# of Permanent Jobs Created	0	0	0	0/5	0/0	0/5	0
# of Permanent Jobs Retained	109	0	109	109/158	0/157	109/315	100
	This Re	port Period		Cumulat	ive Actual 1	fotal / Expecte	d
	Low	Mod	Total	Low	Mod	Total Low	/Mod%
# of Persons	0	0	0	0/0	0/0	0/0	0

#### **Activity Description:**

The Stronger NJ Business Grant Program provides \$50,000 grants to eligible businesses for working capital or construction-related needs. As of September 30, 2013, of the total approved amount of \$25,223,250 from the program, \$0.00 had been disbursed. Jobs reporting for this program is required 6 months after the date of each grant's approval, and therefore will begin to be included in the next QPR. Outreach efforts remaining ongoing, and there are a significant number of applications in the pipeline being processed.

#### **Location Description:**

# https://drgr.hud.gov/DRGRWeb/qpr.do? url=report.do&submit=Landing& submit=View... 4/30/2015

Counties: Atlantic, Bergen, Cape May, Essex, Hudson, Middlesex, Monmouth, Ocean, and Union

#### Activity Progress Narrative:

The Stronger NJ Business Grant Program overall has approved 1,039 small businesses for recovery assistance totaling \$51,057,947, with 963 of these businesses receiving at least one disbursement totaling \$46,608,454. EDA has received and reviewed job reporting data from grant recipients, and subsequently reclassified some awards from Urgent Need to LMI national objective during the first Quarter of 2015. A total of 18 applications, which retained 109 jobs, were approved and fully disbursed for \$961,301. The EDA continues to undertake surveys to assist businesses to account for those that qualify for LMI jobs. This data evaluation and reclassification process is ongoing and it is anticipated that additional files will be identified and validated as LMI, which will result in additional reclassifications in subsequent QPRs. Furthermore, EDA continues to make changes within the system to identify and record the LMI benefit at its initial stages.

Activity Location: Address	City	State	Zip	Status / Accept Visible on
No Activity Locations Found				PDF?
Other Funding Sources Budgete Match Sources	ed - Detail		A	mount
No Other Match Funding Sources Found				
Other Funding Sources			Amou	nt
No Other Funding Sources Found				
Activity Supporting Documents Activity Supporting Documents: None	:			
Grantee Activity Number: SBG-EDA-UN-R1		Activity Title: GRANTS/RECOV LOANS TO SMA	LL BUSINESS EDA U	JN R1
Activity Category: Econ. development or recovery activity that	t creates/retains jobs	Activity Status: Under Way		
Project Number: S01EconRevR1		Project Title: Economic Revitaliztion		
Projected Start Date: 05/13/2013		Projected End Date: 05/12/2015		
National Objective: Urgent Need		Completed Activity Actual En	d Date:	
Responsible Organization: New Jersey Economic Development Authori	ty			
Benefit Type: Area Benefit (Census)				
Overall		Jan 1 thru	Mar 31, 2015	To Date
Total Projected Budget from All Source	s:		N/A	\$55,355,825.64
Total Budget:		(\$	1,843,710.46)	\$55,355,825.64
Total Obligated:		(\$	51,843,710.46)	\$56,088,039.54
Total Funds Drawdown			\$3,899,672.02	\$55,355,825.64
Program Funds Drawdown:			\$3,899,672.02	\$55,355,825.64
Program Income Drawdown:			\$0.00 ¢0.00	\$0.00 \$0.00
Program Income Received: Total Funds Expended:			\$0.00 \$2,794,362.70	\$0.00 \$55,355,825.64
New Jersey Economic Development Au	uthority		\$2,794,362.70	\$55,355,825.64
Match Contributed:			\$0.00	\$0.00
Accomplishments Performance	Measures			
		This Report Period Total	Cumulative Ac	tual Total / Expected

	This Report Ferrou	cumulative Actual Total / Exp	ecteu
	Total	Total	
# of Businesses		33	809/776
Beneficiaries Performance Measures			

This Report Period

**Cumulative Actual Total / Expected** 

Total Low/Mod%

0

0

	Low	Mod	Total	Low	Mod	Total Low	/Mod%
# of Permanent Jobs Created	0	0	48	0/0	0/0	875/827	0
# of Permanent Jobs Retained	0	0	49	0/0	0/0 1	,405/1,356	0
			в	eneficiaries ·	- Area Ben	efit / Census M	ethod

Low

0

Mod

0

#### # of Persons

#### LMI%:

#### **Activity Description:**

The Stronger NJ Business Grant Program provides \$50,000 grants to eligible businesses for working capital or construction-related needs. As of September 30, 2013, of the total approved amount of \$25,223,250 from the program, \$0.00 had been disbursed. Jobs reporting for this program is required 6 months after the date of each grant's approval, and therefore will begin to be included in the next QPR. Outreach efforts remaining ongoing, and there are a significant number of applications in the pipeline being processed.

#### **Location Description:**

Counties: Atlantic, Bergen, Cape May, Essex, Hudson, Middlesex, Monmouth, Ocean, and Union

#### **Activity Progress Narrative:**

The Stronger NJ Business Grant Program overall has approved 1,039 small businesses for recovery assistance totaling \$51,057,947, with 963 of these businesses receiving at least one disbursement totaling \$46,608,454. The EDA continues to receive and evaluate job retention and job creation data provided by each grant recipient and has determined that as a direct result of assistance to projects classified as Urgent Need, 110 jobs have been retained and an additional 107 jobs have been created in the State.

Activity Location: Address	City	State	Zip	Status / Accept Visible on PDF?
No Activity Locations Found				
Other Funding Sources B Match Sources	udgeted - Detail		А	mount
No Other Match Funding Sources F	ound			
Other Funding Sources			Amou	int
No Other Funding Sources Found				

#### **Activity Supporting Documents:**

Activity Supporting Documents: None

#### Grantee Activity Number: SBL-EDA-LMI-R1

Activity Category: Econ. development or recovery activity that creates/retains jobs

Project Number: S01EconRevR1

Projected Start Date: 05/13/2013

National Objective: Low/Mod

Responsible Organization: New Jersey Economic Development Authority

Benefit Type: Direct Benefit (Persons)

#### Overall

Total Projected Budget from All Sources: Total Budget: Total Obligated:

#### Activity Title: DIRECT LOANS FOR SMALL BUSINESSES EDA LMI R1

Activity Status: Under Way

Project Title: Economic Revitaliztion

Projected End Date: 05/12/2015

Completed Activity Actual End Date:

Jan 1 thru Mar 31, 2015 N/A \$37,500.00 \$37,500.00

**To Date** \$7,460,306.06 \$7,460,306.06 \$7,500,000.00

Total Funds Drawdown	\$21,425.30	\$7,460,306.06
Program Funds Drawdown:	\$21,425.30	\$7,460,306.06
Program Income Drawdown:	\$0.00	\$0.00
Program Income Received:	\$0.00	\$0.00
Total Funds Expended:	\$17,152.82	\$7,460,306.06
New Jersey Economic Development Authority	\$17,152.82	\$7,460,306.06
Match Contributed:	\$0.00	\$0.00

**Accomplishments Performance Measures** 

# of Businesses	This R	eport Period Total	1	Cumula 0	ative Actual Tot	Total / Expe al	<b>cted</b> 8/8
Beneficiaries Performance Measures							
	This Re	eport Period		Cumulati	ve Actual To	otal / Expecte	ed
	Low	Mod	Total	Low	Mod	Total Low	/Mod%
# of Permanent Jobs Created	0	0	0	0/5	0/5	0/10	0
# of Permanent Jobs Retained	66	0	66	66/10	0/10	66/20	100
	This R	eport Period		Cumulati	ve Actual To	otal / Expecte	ed
	Low	Mod	Total	Low	Mod	Total Low	/Mod%
# of Persons	0	0	0	0/0	0/0	0/0	0

#### **Activity Description:**

To assist impacted small businesses in New Jersey in the short term, NJEDA will offer access to capital through low-cost loans to credit-worthy businesses. The products offered will be in the form of direct loans to businesses through NJEDA. The loans are intended to assist businesses that suffered physical damage as a result of Superstorm Sandy as well as spur economic revitalization by providing funding for expansion and business relocation into storm-impacted areas. (LMI) Round 1 05/13/13-05/12/15 Est Program Income \$300,000.00

#### **Location Description:**

Counties: Atlantic, Bergen, Cape May, Essex, Hudson, Middlesex, Monmouth, Ocean, and Union.

#### Activity Progress Narrative:

The Stronger NJ Business Loan Program continues to have a strong pipeline of activity. The loan program has approved 62 businesses cumulatively totaling \$49,124,308 in assistance to businesses throughout the State. Additionally, 45 businesses have received funding totaling over \$33 million. The EDA continues to receive and evaluate the job reporting data provided by fully-funded businesses and has determined 66 jobs were retained by this funding. The EDA is still in the process of collecting and analyzing the job reporting data and will continue to update the figures in the second quarter of 2015.

Activity Location: Address	City	State	Zip Status / Accept Visib on PDF?	
Other Funding Sources Bu Match Sources	-		Amount	
No Other Match Funding Sources Fo Other Funding Sources No Other Funding Sources Found	und		Amount	
Activity Supporting Documents: None				
Grantee Activity Number: SBL-EDA-UN-R1		Activity Title: DIRECT LOANS FOR SMALL BUSINES:	SES EDA UN R1	

Activity Category: Econ. development or recovery activity that creates/retains jobs

Project Number:

Activity Status: Under Way

**Project Title:** 

#### S01EconRevR1

Projected Start Date: 05/13/2013

National Objective: Urgent Need

#### Responsible Organization: New Jersey Economic Development Authority

Benefit Type: Direct Benefit (Persons)

Overall	Jan 1 thru Mar 31, 2015	To Date
Total Projected Budget from All Sources:	N/A	\$16,452,958.88
Total Budget:	(\$29,580,000.00)	\$16,452,958.88
Total Obligated:	(\$25,037,500.00)	\$17,250,000.00
Total Funds Drawdown	\$2,722,707.86	\$16,452,958.88
Program Funds Drawdown:	\$2,722,707.86	\$16,452,958.88
Program Income Drawdown:	\$0.00	\$0.00
Program Income Received:	\$0.00	\$0.00
Total Funds Expended:	\$2,947,112.10	\$16,452,958.88
New Jersey Economic Development Authority	\$2,947,112.10	\$16,452,958.88
Match Contributed:	\$0.00	\$0.00

Economic Revitaliztion

Projected End Date:

**Completed Activity Actual End Date:** 

05/12/2015

Accomplishments	Performance Measures
-----------------	----------------------

	This Report Period	Cumu	lative Actual Total / Expected
	Total		Total
# of Businesses		2	14/27
Beneficiaries Performance Measures			

	This Re	This Report Period			Cumulative Actual Total / Expected			
	Low	Mod	Total	Low	Mod	Total Low,	/Mod%	
# of Permanent Jobs Created	0	0	20	0/5	0/20	20/25	0	
# of Permanent Jobs Retained	0	0	150	0/25	0/25	150/50	0	
		nort Porios		Constant		iotal / Evnasta		

	This Report Period		Cumulative		ve Actual Total / Expected		t i
	Low	Mod	Total	Low	Mod	Total Low/	Mod%
# of Persons	0	0	0	0/0	0/0	0/0	0

#### **Activity Description:**

To assist impacted small businesses in New Jersey in the short term, NJEDA will offer access to capital through low-cost loans to credit-worthy businesses. The products offered will be in the form of direct loans to businesses through NJEDA. The loans are intended to assist businesses that suffered physical damage as a result of Superstorm Sandy as well as spur economic revitalization by providing funding for expansion and business relocation into storm-impacted areas. (UN) Round 1 05/13/13-05/12/15 Est. Program Income \$1,700,000.00

#### **Location Description:**

Counties: Atlantic, Bergen, Cape May, Essex, Hudson, Middlesex, Monmouth, Ocean, and Union.

#### **Activity Progress Narrative:**

The Stronger NJ Business Loan Program continues to have a strong pipeline of activity. The loan program has approved 62 businesses cumulatively totaling \$49,124,308 in assistance to businesses throughout the State. Additionally, 45 businesses have received funding totaling over \$33 million. The EDA continues to evaluate the job reporting data provided by fully-funded businesses and has determined 187 jobs were retained and an additional 31 jobs created by this funding. The EDA is still in the process of collecting and analyzing the job reporting data and will continue to update the figures in the second quarter of 2015.

# Activity Location: State Zip Status / Accept Visible on PDF? No Activity Locations Found Other Funding Sources Budgeted - Detail Amount

No Other Match Funding Sources Found

#### **Other Funding Sources**

No Other Funding Sources Found

#### **Activity Supporting Documents:**

Activity Supporting Documents: None

#### Grantee Activity Number: TMKT-EDA-UN-R1

Activity Category: Tourism (Waiver Only)

Project Number: S01EconRevR1

Projected Start Date: 05/13/2013

National Objective: Urgent Need

#### Responsible Organization: New Jersey Economic Development Authority

Benefit Type: Area Benefit (Census)

Overall	Jan 1 thru Mar 31, 2015	To Date
Total Projected Budget from All Sources:	N/A	\$24,954,583.40
Total Budget:	(\$45,416.60)	\$24,954,583.40
Total Obligated:	(\$45,416.60)	\$24,954,583.40
Total Funds Drawdown	\$0.00	\$24,954,583.40
Program Funds Drawdown:	\$0.00	\$24,954,583.40
Program Income Drawdown:	\$0.00	\$0.00
Program Income Received:	\$0.00	\$0.00
Total Funds Expended:	\$0.00	\$24,954,583.40
New Jersey Economic Development Authority	\$0.00	\$24,954,583.40
Match Contributed:	\$0.00	\$0.00

Activity Title: TOURISM MARKETING EDA UN R1

**Completed Activity Actual End Date:** 

Activity Status: Under Way Project Title:

Economic Revitaliztion

**Projected End Date:** 

05/12/2015

#### **Accomplishments Performance Measures**

	This Report Period C		Cumulative Actual Total / Expected
	Total		Total
# of Businesses		0	562,828/562,828
# of Posted Advertisements for Tourism Initiatives		0	204,799,407/204,799,407
# of Distributed Materials		0	36,952/36,952
# of events held		0	44/44

#### LMI%:

#### **Activity Description:**

Funds wall be used to revitalize New Jersey's tourism and encourage consumer confidence in the impacted regions. The State will develop a comprehensive marketing effort to promote within and outside the State that the impacted areas of New Jersey, including the Jersey Shore, is recovering or open for business. (UN) Round 1 05/13/13-05/12/15

#### **Location Description:**

Counties: Atlantic, Bergen, Cape May, Essex, Hudson, Middlesex, Monmouth, Ocean, and Union

#### **Activity Progress Narrative:**

The CDBG-DR funds were used for tourism promotion to benefit Superstorm Sandy-impacted towns. Comprehensive statistical data of the impact of the campaign is expected to be available through the NJ Division of Travel and Tourism in March 2015. In late September 2014, EDA redirected all web domains and social media followers to NJ Travel and Tourism digital assets. A waiver request for an additional \$5 million in CDBG-DR funds was withdrawn in September 2014 and the Post-Sandy Tourism campaign undertaken by EDA is now concluded. With the campaign concluded, EDA is in the process of working with DCA to pay all final vendor invoices.

Activity Location:				
Address	City	State	Zip	Status / Accept Visible
				on

#### Amount

https://drgr.hud.gov/DRGRWeb/qpr.do? url=report.do&submit=Landing& submit=View... 4/30/2015

#### Other Funding Sources Budgeted - Detail Match Sources

No Other Match Funding Sources Found

#### **Other Funding Sources**

No Other Funding Sources Found

#### Activity Supporting Documents: Activity Supporting Documents:

None

Project # / Project Title: S01EconRevR2 / Economic Revitaliztion

Grantee Activity Number: NCR-EDA-D&I-CLEARANCE-UN-SEASIDE HEIGHTS-R2

Activity Category: Clearance and Demolition

Project Number: S01EconRevR2

Projected Start Date: 07/29/2014

National Objective: Urgent Need

Responsible Organization: SEASIDE HEIGHTS

Benefit Type: N/A

Overall Jan 1 thru Mar 31, 2015 To Date **Total Projected Budget from All Sources:** N/A \$100,000.00 **Total Budget:** \$1,000.00 \$100,000.00 Total Obligated: \$1,000.00 \$1,000.00 **Total Funds Drawdown** \$0.00 \$0.00 Program Funds Drawdown: \$0.00 \$0.00 Program Income Drawdown: \$0.00 \$0.00 \$0.00 \$0.00 Program Income Received: Total Funds Expended: \$0.00 \$0.00 SEASIDE HEIGHTS \$0.00 \$0.00 Match Contributed: \$0.00 \$0.00

#### **Accomplishments Performance Measures**

	This Report Period	Cumulative Actual Total	/ Expected
	Total	Total	
# of Non-business Organizations benefitting		0	0/1

#### **Activity Description:**

The Neighborhood and Community Revitalization (NCR) program will be available to help the Sandy-impacted towns who were further affected by the fire, with demolition and debris removal of the damaged public and privately owned structures; rebuilding of the boardwalk and related public facilities to enhance resiliency; and creation of a redevelopment plan for the revitalization of the Seaside Heights.

#### **Location Description:**

SEASIDE HEIGHTS.

#### **Activity Progress Narrative:**

https://drgr.hud.gov/DRGRWeb/qpr.do? url=report.do&submit=Landing& submit=View... 4/30/2015

PDF?

Amount

Amount

Activity Title: CLEARANCE AND DEMOLITION R2

Activity Status: Under Way

Project Title: Economic Revitaliztion

Projected End Date: 07/28/2016

Completed Activity Actual End Date:

This project is a Development and Public Improvement (D&I) project within the Neighborhood & Community Revitalization program (NCR). This is a continuation of funds from the R1 activity.

Activity Location: Address	City	State	Zip	Status / Accept Visible on PDF?
No Activity Locations Found				
Other Funding Sources Budge Match Sources	ted - Detail		A	Amount
No Other Match Funding Sources Found				
Other Funding Sources			Amou	unt
No Other Funding Sources Found				
Activity Supporting Document Activity Supporting Documents: None	s:			

Activity Title: CLEARANCE AND DEMOLITION R2 Grantee Activity Number: NCR-EDA-D&I-CLEARANCE-UN-SEASIDE PARK-R2 Activity Category: Activity Status: Clearance and Demolition Under Wav **Project Number: Project Title:** Economic Revitaliztion S01EconRevR2 Projected Start Date: Projected End Date: 07/29/2014 07/28/2016 National Objective: **Completed Activity Actual End Date:** Urgent Need **Responsible Organization:** SEASIDE PARK Benefit Type: Area Benefit (Census) Overall Jan 1 thru Mar 31, 2015 To Date **Total Projected Budget from All Sources:** \$1,000.00 N/A **Total Budget:** \$1,000.00 \$1,000.00 **Total Obligated:** \$1,000.00 \$1,000.00 **Total Funds Drawdown** \$0.00 \$0.00 Program Funds Drawdown: \$0.00 \$0.00 Program Income Drawdown: \$0.00 \$0.00 **Program Income Received:** \$0.00 \$0.00 Total Funds Expended: \$0.00 \$0.00 SEASIDE PARK \$0.00 \$0.00

Accomplishments I	Performance	Measures
-------------------	-------------	----------

	This Report Period	Cumulative Act	ual Total / Expected	
	Total		Total	
# of Non-business Organizations benefitting		0	0/1	

\$0.00

\$0.00

LMI%: 58.91

Match Contributed:

#### **Activity Description:**

The Neighborhood and Community Revitalization (NCR) program will be available to help the Sandy-impacted towns who were further affected by the fire, with demolition and debris removal of the damaged public and privately owned structures; rebuilding of the boardwalk and related public facilities to enhance resiliency; and creation of a redevelopment plan for the revitalization of the Seaside Park.

#### **Location Description:**

SEASIDE PARK.

#### **Activity Progress Narrative:**

This project is a Development and Public Improvement (D&I) project within the Neighborhood & Community Revitalization program (NCR). This activity is a continuation of the R1 activity.

Activity Location: Address	City		Sta	te	Zip	Stat	us / Accep	on
No Activity Locations Found								PDF?
Other Funding Sources Budgeted - Match Sources	- Detail					Amount		
No Other Match Funding Sources Found								
Other Funding Sources					Am	ount		
No Other Funding Sources Found								
Activity Supporting Documents: Activity Supporting Documents: None								
Grantee Activity Number: NCR-EDA-LMI-R2			<b>ty Title:</b> BORHOOD 8		REVITALIZATIO	N LMI R2		
Activity Category: Econ. development or recovery activity that cre	ates/retains jobs	<b>Activi</b> Under	t <b>y Status:</b> Way					
Project Number: S01EconRevR2			t Title: nic Revitaliz	tion				
Projected Start Date: 07/29/2014		Projected End Date: 07/28/2016						
National Objective: Low/Mod		Comp	leted Activi	ty Actual End	d Date:			
Responsible Organization: New Jersey Economic Development Authority								
Benefit Type: Direct Benefit (Persons)								
Overall Total Projected Budget from All Sources: Total Budget: Total Obligated: Total Funds Drawdown: Program Funds Drawdown: Program Income Drawdown: Program Income Received: Total Funds Expended: New Jersey Economic Development Author Match Contributed:	rity			Jan 1 thru	Mar 31, 2015 N/A \$24,750.00 \$24,750.00 \$7,981.33 \$7,981.33 \$0.00 \$0.00 \$18,982.71 \$18,982.71 \$18,982.71 \$0.00		\$44 \$44 \$24 \$7 \$7 \$7	<b>To Date</b> 4,750.00 4,750.00 7,981.33 7,981.33 \$0.00 \$0.00 8,982.71 8,982.71 \$0.00
Accomplishments Performance Me # of Businesses	easures		ort Period otal	0	Cumulative	Actual To Total	otal / Expe	<b>cted</b> 0/1
Beneficiaries Performance Measur	es	This De	aut Deule d		Cumulative	obust 7-4	1 / Exer*	ad
		Low	ort Period Mod	Total	Cumulative A Low I	ctual lota Mod	Total Low	
# of Permanent Jobs Created # of Permanent Jobs Retained		0 0	0 0	0 0	0/1 0/1	0/0 0/0	0/1 0/1	0 0

	This Report Period			Cumulative Actual Total / Expected			1
	Low	Mod	Total	Low	Mod	Total Low/	Mod%
# of Persons	0	0	0	0/1	0/0	0/1	0

#### **Activity Description:**

This program will fund various types of projects including: streetscapes, facade replacements, commercial and mixed-use developments, transformative neighborhood projects, multi-tenant technology business development and improvements to existing/planned park areas. Funds also will be dedicated for CDFIs to support micro-lending.

#### **Location Description:**

Counties: Atlantic, Bergen, Cape May, Essex, Hudson, Middlesex, Monmouth, Ocean, and Union.

#### **Activity Progress Narrative:**

The Neighborhood and Community Revitalization Program (NCR) currently consists of two subprograms: The Streetscape Program and the Development & Public Improvement Program (D&I). The Streetscape Program consists of 14 unique construction related projects. At the end of first quarter of 2015, twelve of these projects have received their AUGF from HUD with ten of these projects executing their sub-recipient agreements. Most of these projects and Seaside Park). Of the remaining 19 projects, 7 have received their AUGF from HUD with anticipation that their sub-recipient agreements will begin to be executed in the first quarter of 2015 and groundbreaking to commence shortly thereafter. As the subrecipient agreements are executed, an individual activity is established for the project.

Activity Location: Address	City	State	Zip	Status / Accept Visible on PDF?
No Activity Locations Found				
Other Funding Sources Bud Match Sources	lgeted - Detail		А	mount
No Other Match Funding Sources Fou	nd			
Other Funding Sources			Amou	nt
No Other Funding Sources Found				
Activity Supporting Docum	onto			

#### Activity Supporting Documents:

Activity Supporting Documents: None

#### Grantee Activity Number: NCR-EDA-STREETSCAP-UN-HIGHLANDS-R2

Activity Category: Rehabilitation/reconstruction of public facilities

Project Number:

S01EconRevR2

Projected Start Date: 07/29/2014

National Objective: Urgent Need

Responsible Organization: New Jersey Department of Community Affairs

Benefit Type: Area Benefit (Census) Activity Title: RECONSTRUCTION/REHABILITATION OF PUBLIC FACILIT R2

Activity Status: Under Way

Project Title: Economic Revitaliztion

Projected End Date: 07/28/2016

Completed Activity Actual End Date:

Overall	Jan 1 thru Mar 31, 2015	To Date
Total Projected Budget from All Sources:	N/A	\$73,182.00
Total Budget:	\$73,182.00	\$73,182.00
Total Obligated:	\$73,182.00	\$73,182.00
Total Funds Drawdown	\$0.00	\$0.00
Program Funds Drawdown:	\$0.00	\$0.00
Program Income Drawdown:	\$0.00	\$0.00
Program Income Received:	\$0.00	\$0.00
Total Funds Expended:	\$0.00	\$0.00

New Jersey Department of Community Affairs	\$0.00	\$0.00
Match Contributed:	\$0.00	\$0.00

**Accomplishments Performance Measures** 

	This Report Period	Cumulative Actual Total / Expected		
	Total	Total		
# of Public Facilities		0	0/1	
# of Non-business Organizations benefitting		0	0/1	
# of Elevated Structures		0	0/0	

LMI%: 46.47

#### **Activity Description:**

Streetscape improvement project to downtown area including Bay and Washington Avenues. Project to include the construction of new crosswalks, ADA compliant intersections, new street trees, streetlights, and street furniture, and wayfinding signage.

#### **Location Description:**

HIGHLANDS.

#### **Activity Progress Narrative:**

This project is a Streetscape project within the Neighborhood & Community Revitalization program (NCR). The subrecipient agreement for this project was executed on February 4, 2015 and is in the procurement phase with a potential groundbreaking in the Summer of 2015.

Activity Location: Address	City	State	Zip	Status / Accept Visible on
No Activity Locations Found				PDF?
Other Funding Sources B Match Sources	udgeted - Detail		1	Amount
No Other Match Funding Sources F	ound			
Other Funding Sources			Amo	unt
No Other Funding Sources Found				
Activity Supporting Docu	ments:			

**Activity Supporting Documents:** None

#### Grantee Activity Number: NCR-EDA-STREETSCAPE-UN-BELMAR-R2

Activity Category: Rehabilitation/reconstruction of public facilities

Project Number: S01EconRevR2

Projected Start Date: 07/29/2014

National Objective: Urgent Need

**Responsible Organization:** New Jersey Department of Community Affairs

Benefit Type: Area Benefit (Census)

#### Overall

**Total Projected Budget from All Sources: Total Budget: Total Obligated: Total Funds Drawdown** 

#### Activity Title:

RECONSTRUCTION/REHABILITATION OF PUBLIC FACILIT R2

Activity Status: Under Way

**Project Title:** Economic Revitaliztion

**Projected End Date:** 07/28/2016

**Completed Activity Actual End Date:** 

Jan 1 thru Mar 31, 2015 N/A \$200,000.00 \$200,000.00 \$0.00

To Date \$200,000.00 \$200,000.00 \$200,000.00 \$0.00

Program Funds Drawdown:	\$0.00	\$0.00
Program Income Drawdown:	\$0.00	\$0.00
Program Income Received:	\$0.00	\$0.00
Total Funds Expended:	\$0.00	\$0.00
New Jersey Department of Community Affairs	\$0.00	\$0.00
Match Contributed:	\$0.00	\$0.00

#### **Accomplishments Performance Measures**

	This Report Period	Cumulative Actual Total / Expected		
	Total	Total		
# of Public Facilities	0	0,	/1	
# of Non-business Organizations benefitting	0	0,	/1	
# of Elevated Structures	0	0,	/0	

LMI%: 44.18

#### **Activity Description:**

Streetscape improvements including sidewalk pavers, new curbs, decorative lighting fixtures, and street trees.

#### **Location Description:**

BELMAR.

#### **Activity Progress Narrative:**

This project is a Streetscape project within the Neighborhood & Community Revitalization program (NCR). The subrecipient agreement for this project was executed on February 10, 2015 and is in the procurement phase with a potential groundbreaking in the Summer of 2015.

Activity Location:				
Address	City	State	Zip	Status / Accept Visible on PDF?
No Activity Locations Found				
Other Funding Sources B	Judgeted - Detail			
Match Sources			A	mount
No Other Match Funding Sources I	Found			
Other Funding Sources			Αποι	unt
No Other Funding Sources Found				
Activity Supporting Docu	iments:			
Activity Supporting Documents None	5:			

#### Grantee Activity Number: NCR-EDA-STREETSCAPE-UN-LONG BRANCH-R2

Activity Category: Rehabilitation/reconstruction of public facilities

Project Number: S01EconRevR2

Projected Start Date: 07/29/2014

National Objective: Urgent Need

Responsible Organization: New Jersey Department of Community Affairs

Benefit Type: Area Benefit (Census)

Overall Total Projected Budget from All Sources: Activity Title: RECONSTRUCTION/REHABILITATION OF PUBLIC FACILI R2 Activity Status:

Under Way

Project Title: Economic Revitaliztion

Projected End Date: 07/28/2016

**Completed Activity Actual End Date:** 

**Jan 1 thru Mar 31, 2015** N/A **To Date** \$75,000.00

# Disaster Recovery Grant Reporting System (DRGR)

+75 000 00	+75 000 00
\$75,000.00	\$75,000.00
\$75,000.00	\$75,000.00
\$0.00	\$0.00
\$0.00	\$0.00
\$0.00	\$0.00
\$0.00	\$0.00
\$0.00	\$0.00
\$0.00	\$0.00
\$0.00	\$0.00
	\$0.00 \$0.00 \$0.00 \$0.00 \$0.00 \$0.00

#### **Accomplishments Performance Measures**

	This Report Period	Cumulative Actual Total / Expected		
	Total	Total		
# of Public Facilities		0	0/1	
# of Non-business Organizations benefitting		0	0/1	
# of Elevated Structures		0	0/0	

LMI%: 61.69

#### **Activity Description:**

Streetscape improvements and storm damage repairs within the Brighton Avenue Business District at the intersection of Second and Brighton Avenues. The project scope includes the development of safer illuminated sidewalk surfaces, the elimination of electrical code issues, improvements of ADA ramp/crosswalk access, elimination of tripping hazards, and to address flooding issues at crosswalks.

#### **Location Description:**

LONG BRANCH.

#### **Activity Progress Narrative:**

This project is a Streetscape project within the Neighborhood & Community Revitalization program (NCR). The subrecipient agreement for this project was executed on January 13, 2015 and is in the procurement phase with a potential groundbreaking in the Summer of 201

Activity Location: Address	City	State	Zip	Status / Accept Visible on PDF?
No Activity Locations Found				
Other Funding Sources Budgeted - Match Sources	Detail		An	nount
No Other Match Funding Sources Found				
Other Funding Sources			Amour	ıt
No Other Funding Sources Found				
Activity Supporting Documents: Activity Supporting Documents: None				
Grantee Activity Number: NCR-EDA-STREETSCAPE-UN-MARGATE-R2		Activity Title: RECONSTRUCTION/REHABILITATION OF P	UBLIC FAC	ILI R2
Activity Category: Rehabilitation/reconstruction of public facilities		Activity Status: Under Way		
Project Number: S01EconRevR2		Project Title: Economic Revitaliztion		

Projected Start Date: 07/29/2014

National Objective: Urgent Need

Responsible Organization: New Jersey Department of Community Affairs

**Benefit Type:** 

**Projected End Date:** 07/28/2016 **Completed Activity Actual End Date:**  Area Benefit (Census)

Overall	Jan 1 thru Mar 31, 2015	To Date
Total Projected Budget from All Sources:	N/A	\$19,000.00
Total Budget:	\$19,000.00	\$19,000.00
Total Obligated:	\$19,000.00	\$19,000.00
Total Funds Drawdown	\$0.00	\$0.00
Program Funds Drawdown:	\$0.00	\$0.00
Program Income Drawdown:	\$0.00	\$0.00
Program Income Received:	\$0.00	\$0.00
Total Funds Expended:	\$0.00	\$0.00
New Jersey Department of Community Affairs	\$0.00	\$0.00
Match Contributed:	\$0.00	\$0.00

#### **Accomplishments Performance Measures**

	This Report Period	Cumulative Actual Total / Expected	
	Total	Total	
# of Public Facilities		0	0/1
# of Non-business Organizations benefitting		0	0/1
# of Elevated Structures		0	0/0
# of Non-business Organizations benefitting		0 0 0	0/1

LMI%: 31.41

#### **Activity Description:**

Streetscape improvements to include the installation of concrete and brick pavers, ADA compliant crosswalks with detectable warning surfaces, decorative street lights with hanging planters, and street trees with decorative tree grates.

#### **Location Description:**

MARGATE.

Urgent Need

#### **Activity Progress Narrative:**

This project is a Streetscape project within the Neighborhood & Community Revitalization program (NCR). The subrecipient agreement for this project was executed on January 29, 2015 and is in the procurement phase with a potential groundbreaking in the Fall of 2015.

Activity Location:				
Address	City	State	Zip	Status / Accept Visible on PDF?
No Activity Locations Found				
Other Funding Sources Bu Match Sources	udgeted - Detail		Ar	nount
No Other Match Funding Sources Fo	bund			
Other Funding Sources			Amour	nt
No Other Funding Sources Found				
Activity Supporting Docur Activity Supporting Documents: None				

Grantee Activity Number:	Activity Title:
NCR-EDA-STREETSCAPE-UN-NEPTUNE-R2	RECONSTRUCTION/REHABILITATION OF PUBLIC FACILI R2
Activity Category:	Activity Status:
Rehabilitation/reconstruction of public facilities	Under Way
Project Number:	Project Title:
S01EconRevR2	Economic Revitaliztion
Projected Start Date:	Projected End Date:
07/29/2014	07/28/2016
National Objective:	Completed Activity Actual End Date:

https://drgr.hud.gov/DRGRWeb/qpr.do?\_url=report.do&submit=Landing&\_submit=View... 4/30/2015

#### Responsible Organization: New Jersey Department of Community Affairs

#### Benefit Type: Area Benefit (Census)

Overall	Jan 1 thru Mar 31, 2015	To Date
Total Projected Budget from All Sources:	N/A	\$40,006.00
Total Budget:	\$40,006.00	\$40,006.00
Total Obligated:	\$40,006.00	\$40,006.00
Total Funds Drawdown	\$0.00	\$0.00
Program Funds Drawdown:	\$0.00	\$0.00
Program Income Drawdown:	\$0.00	\$0.00
Program Income Received:	\$0.00	\$0.00
Total Funds Expended:	\$0.00	\$0.00
New Jersey Department of Community Affairs	\$0.00	\$0.00
Match Contributed:	\$0.00	\$0.00

#### **Accomplishments Performance Measures**

	This Report Period	Cumulative Actual Total / Expected		
	Total	Total		
# of Public Facilities		0	0/1	
# of Non-business Organizations benefitting		0	0/1	
# of Elevated Structures		0	0/0	

#### LMI%: 50.77

# **Activity Description:**

The Township of Neptune is proposing to continue to construct the streetscape of approximately 1500LF within the Midtown section of the community along West Lake Avenue beginning at the intersection of West Lake Avenue and Route 35 and ending approximately 150ft east of Myrtle Avenue. The proposed improvements will include site clearing, milling and paving, installation of decorative lighting, bollards, trash receptacles, recycling containers, benches, bicycle racks, planters, crosswalks, traffic striping, concrete paver sidewalks and crosswalks, curbing, and tree plantings.

#### **Location Description:**

NEPTUNE.

#### **Activity Progress Narrative:**

This project is a Streetscape project within the Neighborhood & Community Revitalization program (NCR). The subrecipient agreement for this project was executed on January 7, 2015 and is in the procurement phase with a potential groundbreaking in the Summer of 2015.

Activity Location: Address	City	State	Zip	Status / Accept Visible on PDF?
No Activity Locations Found				
Other Funding Sources Bu Match Sources	dgeted - Detail		Am	ount
No Other Match Funding Sources For	und			
Other Funding Sources			Amoun	t
No Other Funding Sources Found				
Activity Supporting Docum Activity Supporting Documents: None	ients:			
Grantee Activity Number		Activity Title.		

Grantee Activity Number: NCR-EDA-STREETSCAPE-UN-OCEANPORT-R2

Activity Category: Rehabilitation/reconstruction of public facilities

**Project Number:** 

Activity Title: RECONSTRUCTION/REHABILITATION OF PUBLIC FACILI R2

Activity Status: Under Way

**Project Title:** 

0/1 0/1

0/0

#### S01EconRevR2

Projected Start Date: 07/29/2014

National Objective: Urgent Need

#### Responsible Organization: New Jersey Department of Community Affairs

Benefit Type: Area Benefit (Census)

Overall	Jan 1 thru Mar 31, 2015	To Date
Total Projected Budget from All Sources:	N/A	\$50,000.00
Total Budget:	\$50,000.00	\$50,000.00
Total Obligated:	\$50,000.00	\$50,000.00
Total Funds Drawdown	\$0.00	\$0.00
Program Funds Drawdown:	\$0.00	\$0.00
Program Income Drawdown:	\$0.00	\$0.00
Program Income Received:	\$0.00	\$0.00
Total Funds Expended:	\$0.00	\$0.00
New Jersey Department of Community Affairs	\$0.00	\$0.00
Match Contributed:	\$0.00	\$0.00

Economic Revitaliztion

**Projected End Date:** 

**Completed Activity Actual End Date:** 

07/28/2016

Accomplishments Performance Measures			
	This Report Period	Cumulative Ac	tual Total / Expected
	Total		Total
# of Public Facilities		0	C
# of Non-business Organizations benefitting		0	C
# of Elevated Structures		0	C

LMI%: 22.62

#### **Activity Description:**

The Borough of Oceanport is seeking funding to make streetscape improvements to East Main Street from Lake Drive to the county bridge. The proposed project is the third phase of streetscape improvements being made to East Main Street. Specific improvements include road paving, the widening of new brick paver sidewalks, crosswalks, decorative lighting, and street trees.

#### **Location Description:**

OCEANPORT.

#### **Activity Progress Narrative:**

This project is a Streetscape project within the Neighborhood & Community Revitalization program (NCR). The subrecipient agreement for this project was executed on January 21, 2015 and is in the procurement phase with a potential groundbreaking in the Summer of 2015.

Activity Location: Address	City	State	Zip	Status / Accept Visible on PDF?
No Activity Locations Found				
Other Funding Sources Budgeted - Detail Match Sources Amount			Amount	
No Other Match Funding Sources Found				
Other Funding Sources			Amo	unt
No Other Funding Sources Found				
Activity Supporting Documents Activity Supporting Documents: None				

Grantee Activity Number:

Activity Title:

NCR-EDA-STREETSCAPE-UN-SEA ISLE CITY-R2

Activity Category: Rehabilitation/reconstruction of public facilities

Project Number: S01EconRevR2

Projected Start Date: 07/29/2014

National Objective: Urgent Need

#### Responsible Organization:

New Jersey Department of Community Affairs

Benefit Type: Area Benefit (Census) RECONSTRUCTION/REHABILITATION OF PUBLIC FACILI R2

Activity Status: Under Way

Project Title: Economic Revitaliztion

Projected End Date: 07/28/2016

**Completed Activity Actual End Date:** 

Overall	Jan 1 thru Mar 31, 2015	To Date
Total Projected Budget from All Sources:	N/A	\$49,995.00
Total Budget:	\$49,995.00	\$49,995.00
Total Obligated:	\$49,995.00	\$49,995.00
Total Funds Drawdown	\$0.00	\$0.00
Program Funds Drawdown:	\$0.00	\$0.00
Program Income Drawdown:	\$0.00	\$0.00
Program Income Received:	\$0.00	\$0.00
Total Funds Expended:	\$0.00	\$0.00
New Jersey Department of Community Affairs	\$0.00	\$0.00
Match Contributed:	\$0.00	\$0.00

#### **Accomplishments Performance Measures**

	This Report Period	Cumulative Actual Total / Expected Total	
	Total		
# of Public Facilities		0	0/1
# of Non-business Organizations benefitting		0	0/1
# of Elevated Structures		0	0/0

LMI%: 36.51

#### **Activity Description:**

The project includes landscape and lighting improvements along Landis Avenue from 43rd Street to 39th Street in the City's central business district. Improvements include the installation of decorative sidewalk pavers, crosswalks, streetlights, bollards, benches, bike racks, and landscaping including trees and shrubs.

#### **Location Description:**

SEA ISLE CITY.

#### **Activity Progress Narrative:**

This project is a Streetscape project within the Neighborhood & Community Revitalization program (NCR). The subrecipient agreement for this project was executed on January 7, 2015 and is in the procurement phase with a potential groundbreaking in the Summer of 2015.

Activity Location: Address	City	State	Zip	Status / Accept Visible on PDF?
No Activity Locations Found				
Other Funding Sources Be Match Sources	udgeted - Detail		A	mount
No Other Match Funding Sources F	ound			
Other Funding Sources			Αποι	int
No Other Funding Sources Found				
Activity Supporting Docu	ments:			

Activity Supporting Documents: None

Grantee Activity Number:	Activity Title:
NCR-EDA-STREETSCAPE/D&I INFRA-LMI-R2	RECONSTRUCTION/REHABILITATION OF PUBLIC FACILI R2
Activity Category:	Activity Status:
Rehabilitation/reconstruction of public facilities	Under Way
Project Number:	Project Title:
S01EconRevR2	Economic Revitaliztion

**Projected Start Date:** 07/29/2014

National Objective: Low/Mod

Responsible Organization: New Jersey Department of Community Affairs

Benefit Type: Area Benefit (Census)

#### **Projected End Date:** 07/28/2016

**Completed Activity Actual End Date:** 

Overall	Jan 1 thru Mar 31, 2015	To Date
Total Projected Budget from All Sources:	N/A	\$13,908.00
Total Budget:	\$112,908.00	\$13,908.00
Total Obligated:	\$112,908.00	\$112,908.00
Total Funds Drawdown	\$0.00	\$0.00
Program Funds Drawdown:	\$0.00	\$0.00
Program Income Drawdown:	\$0.00	\$0.00
Program Income Received:	\$0.00	\$0.00
Total Funds Expended:	\$0.00	\$0.00
New Jersey Department of Community Affairs	\$0.00	\$0.00
Match Contributed:	\$0.00	\$0.00

#### **Accomplishments Performance Measures**

	This Report Period	Cumulative Actual Total / Expected		
	Total	Total		
# of Public Facilities		0	0/10	
# of Non-business Organizations benefitting		0	0/10	
# of Elevated Structures		0	0/0	

LMI%: 41.58

#### **Activity Description:**

The EDA will utilize CDBG-DR funds to support main street revitalization projects in order to advance the recovery of economic activity in the commercial corridors of storm-impacted communities. The program will offer financial assistance to support improvements such as streetscapes, lighting sidewalks, façade, code-related and other physical upgrades to commercial areas with LMI populations.

#### **Location Description:**

Atlantic City; Tuckerton; Perth Amboy; Jersey City; Newark; Little Ferry; Brigantine; Elizabeth.

#### **Activity Progress Narrative:**

The Neighborhood and Community Revitalization Program (NCR) currently consists of two subprograms: The Streetscape Program and the Development & Public Improvement Program (D&I). The Streetscape Program consists of 14 unique construction related projects. At the end of first quarter of 2015, twelve of these projects have received their AUGF from HUD with ten of these projects executing their sub-recipient agreements. Most of these projects anticipate breaking ground in the Summer of 2015. The D&I Program consists of 21 construction related projects with 2 completed (Seaside Heights and Seaside Park). Of the remaining 19 projects, 7 have received their AUGF from HUD with anticipation that their sub-recipient agreements will begin to be executed in the first quarter of 2015 and groundbreaking to commence shortly thereafter. As the subrecipient agreements are executed, an individual activity is established for the project.

Activity Location:				
Address No Activity Locations Found	City	State	Zip	Status / Accept Visible on PDF?
Other Funding Sources Bud Match Sources	geted - Detail		А	mount

No Other Match Funding Sources Found

To Date

Other Funding Sources

No Other Funding Sources Found

Amount

2015

# Activity Supporting Documents:

Activity Supporting Documents: None

#### Grantee Activity Number: NCR-EDA-STREETSCAPE/D&I INFRA-UN-R2

Activity Category: Rehabilitation/reconstruction of public facilities

Project Number: S01EconRevR2

Projected Start Date: 07/29/2014

National Objective: Urgent Need

Responsible Organization: New Jersey Department of Community Affairs

Benefit Type: Area Benefit (Census)

Overall

Jan 1 thru Mar 31,

Activity Title:

Activity Status:

Under Way

Project Title:

07/28/2016

Economic Revitaliztion

Projected End Date:

Completed Activity Actual End Date:

RECONSTRUCTION/REHABILITATION OF PUBLIC FACILI R2

Total Projected Budget from All Sources:	N/A	\$312,909.00
Total Budget:	\$312,909.00	\$312,909.00
Total Obligated:	\$312,909.00	\$312,909.00
Total Funds Drawdown	\$0.00	\$0.00
Program Funds Drawdown:	\$0.00	\$0.00
Program Income Drawdown:	\$0.00	\$0.00
Program Income Received:	\$0.00	\$0.00
Total Funds Expended:	\$0.00	\$0.00
New Jersey Department of Community Affairs	\$0.00	\$0.00
Match Contributed:	\$0.00	\$0.00

#### **Accomplishments Performance Measures**

	This Report Period	Cumulative Actual Total / Expected		
	Total	Total		
# of Public Facilities		0	0/16	
# of Non-business Organizations benefitting		0	0/16	
# of Elevated Structures		0	0/0	

#### LMI%: 47.21

#### **Activity Description:**

The EDA will utilize CDBG-DR funds to support main street revitalization projects in order to advance the recovery of economic activity in the commercial corridors of storm-impacted communities. The program will offer financial assistance to support improvements such as streetscapes, lighting sidewalks, façade, code-related and other physical upgrades to commercial areas with an urgent need of such assistance.

#### **Location Description:**

Keansburgh; Hoboken; Asbury Park; Sea Bright; Cape May; Point Pleasant; Beach Haven; Lacey; Somers Point; Tuckerton; Keyport; Carlstadt; Brigantine City; South Toms River; Little Egg Harbor.

#### **Activity Progress Narrative:**

The Neighborhood and Community Revitalization Program (NCR) currently consists of two subprograms: The Streetscape Program and the Development & Public Improvement Program (D&I). The Streetscape Program consists of 14 unique construction related projects. At the end of first quarter of 2015, twelve of these projects have received their AUGF from HUD with ten of these projects executing their sub-recipient agreements. Most of these projects and construction related projects with 2 completed (Seaside Heights and Seaside Park). Of the remaining 19 projects, 7 have received their AUGF from HUD with anticipation that their sub-recipient agreements will begin to be executed in the first quarter of 2015 and groundbreaking to commence shortly thereafter. As the subrecipient agreements are executed, an individual activity is established for the project.

Activity Location:				
Address	City	State	Zip	Status / Accept Visible
				on

# https://drgr.hud.gov/DRGRWeb/qpr.do? url=report.do&submit=Landing& submit=View... 4/30/2015

To Date

\$64,347.82

\$0.00

\$0.00

\$0.00

\$0.00

PDF? No Activity Locations Found **Other Funding Sources Budgeted - Detail** Match Sources Amount No Other Match Funding Sources Found **Other Funding Sources** Amount No Other Funding Sources Found **Activity Supporting Documents:** Activity Supporting Documents: None

#### Grantee Activity Number: NCR-EDA-UN-R2 Activity Title: NEIGHBORHOOD & COMMUNITY REVITALIZATION UN R2 Activity Category: Activity Status: Econ. development or recovery activity that creates/retains jobs Under Way **Project Title: Project Number:** Economic Revitaliztion S01EconRevR2 **Projected Start Date: Projected End Date:** 07/29/2014 07/28/2016 National Objective: **Completed Activity Actual End Date:** Urgent Need Responsible Organization: New Jersey Economic Development Authority Benefit Type: Direct Benefit (Persons) Overall Jan 1 thru Mar 31, 2015 \$140,250.00 **Total Projected Budget from All Sources:** N/A \$140,250.00 \$140,250.00 Total Budget: **Total Obligated:** \$140,250.00 \$140,250.00 \$64,347.82 **Total Funds Drawdown** \$64,347.82 Program Funds Drawdown: \$64,347.82 Program Income Drawdown: \$0.00 \$0.00 Program Income Received: Total Funds Expended: \$100,933.52 \$100,933.52 \$100,933.52 \$100,933.52 New Jersey Economic Development Authority

**Accomplishments Performance Measures Cumulative Actual Total / Expected This Report Period** Total Total # of Businesses 0 0/1 **Beneficiaries Performance Measures This Report Period Cumulative Actual Total / Expected** Low Mod Total Low Mod Total Low/Mod% # of Permanent Jobs Created 0 0 0/0 0/1 0 0 0/1 # of Permanent Jobs Retained 0 0 0 0/1 0/0 0/1 0 **This Report Period** Cumulative Actual Total / Expected Mod Total Mod Total Low/Mod% Low Low # of Persons 0 0 0 0/1 0/0 0/1 0

#### **Activity Description:**

Match Contributed:

This program will fund various types of projects including: streetscapes, facade replacements, commercial and mixed-use developments, transformative

neighborhood projects, multi-tenant technology business development and improvements to existing/planned park areas. Funds also will be dedicated for CDFIs to support micro-lending.

#### **Location Description:**

Counties: Atlantic, Bergen, Cape May, Essex, Hudson, Middlesex, Monmouth, Ocean, and Union.

#### **Activity Progress Narrative:**

The Neighborhood and Community Revitalization Program (NCR) currently consists of two subprograms: The Streetscape Program and the Development & Public Improvement Program (D&I). The Streetscape Program consists of 14 unique construction related projects. At the end of first quarter of 2015, twelve of these projects have received their AUGF from HUD with ten of these projects executing their sub-recipient agreements. Most of these projects anticipate breaking ground in the Summer of 2015. The D&I Program consists of 21 construction related projects with 2 completed (Seaside Heights and Seaside Park). Of the remaining 19 projects, 7 have received their AUGF from HUD with anticipation that their sub-recipient agreements will begin to be executed in the first quarter of 2015 and groundbreaking to commence shortly thereafter. As the subrecipient agreements are executed, an individual activity is established for each project.

Activity Location: Address	City	State	Zip St	atus / Accept Visible on PDF?
No Activity Locations Found				
Other Funding Sources Bud Match Sources	geted - Detail		Amou	nt
No Other Match Funding Sources Four	d			
Other Funding Sources			Amount	
No Other Funding Sources Found				
Activity Supporting Docume	mto			

### **Activity Supporting Documents:**

Activity Supporting Documents: None

Grantee Activity Number: SBG-EDA-LMI-R2	Activity Title: GRANTS/RECOV LOANS LMI R2	
Activity Category: Econ. development or recovery activity that creates/retains jobs	Activity Status: Under Way	
Project Number: S01EconRevR2	Project Title: Economic Revitaliztion	
Projected Start Date: 07/29/2014	Projected End Date: 07/28/2016	
National Objective: Low/Mod	Completed Activity Actual End Date:	
Responsible Organization: New Jersey Economic Development Authority		
Benefit Type: Direct Benefit (Persons)		
Overall	Jan 1 thru Mar 31, 2015	To Date
Total Projected Budget from All Sources:	N/A	\$500,000.00
Total Budget:	\$500,000.00	\$500,000.00
Total Obligated:	\$500,000.00	\$500,000.00
Total Funds Drawdown	\$7,535.56	\$7,535.56

Total Funds Drawdown	\$7,535.56	\$7,535.56
Program Funds Drawdown:	\$7,535.56	\$7,535.56
Program Income Drawdown:	\$0.00	\$0.00
Program Income Received:	\$0.00	\$0.00
Total Funds Expended:	\$7,396.78	\$7,396.78
New Jersey Economic Development Authority	\$7,396.78	\$7,396.78
Match Contributed:	\$0.00	\$0.00

#### **Accomplishments Performance Measures**

**This Report Period** Total

**Cumulative Actual Total / Expected** Total

0/1

#### # of Businesses

#### **Beneficiaries Performance Measures**

	This Report Period			Cumulative Actual Total / Expected				
	Low	Mod	Total	Low	Mod	Total Low/	/Mod%	
# of Permanent Jobs Created	0	0	0	0/1	0/0	0/1	0	
# of Permanent Jobs Retained	0	0	0	0/1	0/0	0/1	0	
							_	
	This Report Period				Cumulative Actual Total / Expected			
	Low	Mod	Total	Low	Mod	Total Low/	/Mod%	
# of Persons	0	0	0	0/1	0/0	0/1	0	

0

#### **Activity Description:**

The Stronger NJ Business Grant Program provides \$50,000 grants to eligible businesses for working capital or construction-related needs. As of September 30, 2013, of the total approved amount of \$25,223,250 from the program, \$0.00 had been disbursed. Jobs reporting for this program is required 6 months after the date of each grant's approval, and therefore will begin to be included in the next QPR. Outreach efforts remaining ongoing, and there are a significant number of applications in the pipeline being processed.

#### **Location Description:**

Counties: Atlantic, Bergen, Cape May, Essex, Hudson, Middlesex, Monmouth, Ocean, and Union.

#### **Activity Progress Narrative:**

The Stronger NJ Business Grant Program overall has approved 1,039 small businesses for recovery assistance totaling \$51,057,947, with 963 of these businesses receiving at least one disbursement totaling \$46,608,454. EDA continues to receive and evaluate job reporting data from grant recipients, which results in a subsequent reclassification of recorded assistance in some cases from Urgent Need to LMI. This R2 activity is a continuation of the Grant Program R1 activity, which reports a total of 18 applications, which retained 109 jobs, and fully disbursed for \$961,301. The EDA continues to undertake surveys to assist businesses to account for those that qualify for LMI jobs. This data evaluation and reclassification process is ongoing and it is anticipated that additional files will be identified and validated as LMI, which will result in additional reclassifications in subsequent QPRs.

Activity Location: Address	City	State	Zip	Status / Accept Visible on PDF?
No Activity Locations Found				
Other Funding Sources Bud Match Sources	geted - Detail		А	mount
No Other Match Funding Sources Four	nd			
Other Funding Sources			Amou	nt
No Other Funding Sources Found				
Activity Supporting Docum	ents:			

Activity Supporting Documents: None

Grantee Activity Number:	Activity Title:
SBG-EDA-UN-R2	GRANTS/RECOV LOANS UN R2
Activity Category:	Activity Status:
Econ. development or recovery activity that creates/retains jobs	Under Way
Project Number:	Project Title:
S01EconRevR2	Economic Revitaliztion
Projected Start Date:	Projected End Date:
07/29/2014	07/28/2016
National Objective: Urgent Need	Completed Activity Actual End Date:
Responsible Organization: New Jersey Economic Development Authority	
Benefit Type: Direct Benefit (Persons)	

Overall	Jan 1 thru Mar 31, 2015	To Date
Total Projected Budget from All Sources:	N/A	\$5,954,000.00
Total Budget:	\$4,954,000.00	\$5,954,000.00
Total Obligated:	\$4,954,000.00	\$4,954,000.00
Total Funds Drawdown	\$2,789,418.20	\$2,789,418.20
Program Funds Drawdown:	\$2,789,418.20	\$2,789,418.20
Program Income Drawdown:	\$0.00	\$0.00
Program Income Received:	\$0.00	\$0.00
Total Funds Expended:	\$2,788,631.79	\$2,788,631.79
New Jersey Economic Development Authority	\$2,788,631.79	\$2,788,631.79
Match Contributed:	\$0.00	\$0.00

Accomplishments Performance Measures

# of Businesses	This R	eport Perioc Total		Cumula 1	ative Actual Tot	Total / Expec al	<b>ted</b> 41/1
Beneficiaries Performance Measures							
	This Re	eport Period		Cumulati	ve Actual To	otal / Expecte	d
	Low	Mod	Total	Low	Mod	Total Low	/Mod%
# of Permanent Jobs Created	0	0	59	0/1	0/0	59/1	0
# of Permanent Jobs Retained	0	0	61	0/1	0/0	61/1	0
	This Re	eport Period		Cumulati	ve Actual To	otal / Expecte	d
	Low	Mod	Total	Low	Mod	Total Low	/Mod%
# of Persons	0	0	0	0/1	0/0	0/1	0

#### **Activity Description:**

The Stronger NJ Business Grant Program provides \$50,000 grants to eligible businesses for working capital or construction-related needs. As of September 30, 2013, of the total approved amount of \$25,223,250 from the program, \$0.00 had been disbursed. Jobs reporting for this program is required 6 months after the date of each grants approval, and therefore will begin to be included in the next QPR. Outreach efforts remaining ongoing, and there are a significant number of applications in the pipeline being processed.

#### **Location Description:**

Counties: Atlantic, Bergen, Cape May, Essex, Hudson, Middlesex, Monmouth, Ocean, and Union.

#### **Activity Progress Narrative:**

The Stronger NJ Business Grant Program overall has approved 1,039 small businesses for recovery assistance totaling \$51,057,947, with 963 of these businesses receiving at least one disbursement totaling \$46,608,454. The EDA continues to receive and evaluate job retention and job creation data provided by each grant recipient. Through the 1st quarter of 2015, EDA has determined that as a direct result of assistance to businesses classified as Urgent Need, 110 jobs have been retained and an additional 107 jobs have been created in the State.

Activity Location: Address	City	State	Zip	Status / Accept Visible on PDF?
No Activity Locations Found				
Other Funding Sources Budgeted - Match Sources	Detail			Amount
No Other Match Funding Sources Found				
Other Funding Sources			Amo	unt
No Other Funding Sources Found				
Activity Supporting Documents: Activity Supporting Documents: None				

Grantee Activity Number:	Activity Title:
SBL-EDA-LMI-R2	DIRECT LOANS FOR SMALL BUSINESSES EDA LMI R2
Activity Category:	Activity Status:
Econ. development or recovery activity that creates/retains jobs	Under Way
Project Number:	Project Title:
S01EconRevR2	Economic Revitaliztion
Projected Start Date:	Projected End Date:
07/29/2014	07/28/2016
National Objective: Low/Mod	Completed Activity Actual End Date:
Responsible Organization: New Jersey Economic Development Authority	

Overall	Jan 1 thru Mar 31, 2015	To Date
Total Projected Budget from All Sources:	N/A	\$5,720,875.00
Total Budget:	\$974,625.00	\$5,720,875.00
Total Obligated:	\$974,625.00	\$1,720,875.00
Total Funds Drawdown	\$1,114,304.58	\$1,114,901.21
Program Funds Drawdown:	\$1,114,304.58	\$1,114,901.21
Program Income Drawdown:	\$0.00	\$0.00
Program Income Received:	\$0.00	\$0.00
Total Funds Expended:	\$1,114,762.43	\$1,114,762.43
New Jersey Economic Development Authority	\$1,114,762.43	\$1,114,762.43
Match Contributed:	\$0.00	\$0.00

Accomplishments Performance Measures							
	This R	eport Period	I	Cumula	ative Actual	Total / Expec	ted
		Total			Tot	tal	
# of Businesses				1			1/1
Beneficiaries Performance Measures	This D	ment Devied		Cumulati			
	This Report Period Cumulative Actual T					· · ·	
	Low	Mod	Total	Low	Mod	Total Low	/Mod%
# of Permanent Jobs Created	0	0	0	0/0	0/3	0/3	0
# of Permanent Jobs Retained	0	0	0	0/4	0/4	0/8	0
	This Re	eport Period		Cumulative Actual Total / Expected			d
	Low	Mod	Total	Low	Mod	Total Low	/Mod%

	This Report Period				Cumulative Actual Total / Expected			
	Low	Mod	Total	Low	Mod	Total Low	/Mod%	
# of Persons	0	0	0	0/0	0/0	0/0	0	

#### **Activity Description:**

Benefit Type: Direct Benefit (Persons)

To assist impacted small businesses in New Jersey in the short term, NJEDA will offer access to capital through low-cost loans to credit-worthy businesses. The products offered will be in the form of direct loans to businesses through NJEDA. The loans are intended to assist businesses that suffered physical damage as a result of Superstorm Sandy as well as spur economic revitalization by providing funding for expansion and business relocation into storm-impacted areas. (LMI) Round 1 activation 2 07/29/14-07/28/16.

#### **Location Description:**

COUNTIES: ATLANTIC, BERGEN, CAPE MAY, ESSEX, HUDSON, MIDDLESEX, MONMOUTH, OCEAN AND UNION.

#### **Activity Progress Narrative:**

The Stronger NJ Business Loan Program continues to have a strong pipeline of activity. The loan program has approved 62 businesses cumulatively totaling \$49,124,308 in assistance to businesses throughout the State. Forty-five businesses have received funding totaling over \$33 million. The EDA continues to evaluate the job reporting data provided by fully-funded businesses and has determined 66 jobs were retained by this funding. This R2 activity is a continuation of the Loan Program-R1 activity. The EDA is still in the process of collecting and analyzing the job reporting data and will continue to update the figures in the second quarter of 2015.

Activity Location:				
Address	City	State	Zip	Status / Accept Visible on PDF?
No Activity Locations Found				

# **Other Funding Sources Budgeted - Detail** Match Sources Amount No Other Match Funding Sources Found **Other Funding Sources** Amount No Other Funding Sources Found **Activity Supporting Documents: Activity Supporting Documents:** None Grantee Activity Number: SBL-EDA-UN-R2

Activity Category: Econ. development or recovery activity that creates/retains jobs

Project Number: S01EconRevR2

**Projected Start Date:** 07/29/2014

National Objective: Urgent Need

**Responsible Organization:** New Jersey Economic Development Authority

Benefit Type: Direct Benefit (Persons) Activity Title: DIRECT LOANS FOR SMALL BUSINESSES EDA UN R2

Activity Status: Under Way

**Project Title:** Economic Revitaliztion

Projected End Date: 07/28/2016

**Completed Activity Actual End Date:** 

Overall	Jan 1 thru Mar 31, 2015	To Date
Total Projected Budget from All Sources:	N/A	\$16,601,625.00
Total Budget:	\$12,372,875.00	\$16,601,625.00
Total Obligated:	\$12,372,875.00	\$16,601,625.00
Total Funds Drawdown	\$10,671,857.36	\$10,675,238.25
Program Funds Drawdown:	\$10,671,857.36	\$10,675,238.25
Program Income Drawdown:	\$0.00	\$0.00
Program Income Received:	\$0.00	\$0.00
Total Funds Expended:	\$10,694,024.49	\$10,694,024.49
New Jersey Economic Development Authority	\$10,694,024.49	\$10,694,024.49
Match Contributed:	\$0.00	\$0.00

#### **Accomplishments Performance Measures**

	This R	eport Period	1	Cumula	ative Actual	Total / Expec	ted
		Total			Tot	al	
# of Businesses				6			6/4
Beneficiaries Performance Measures							
	This Re	eport Period		Cumulati	ve Actual To	otal / Expected	d
	Low	Mod	Total	Low	Mod	Total Low/	/Mod%
# of Permanent Jobs Created	0	0	11	0/11	0/11	11/22	0
# of Permanent Jobs Retained	0	0	37	0/21	0/21	37/42	0
	This Re	eport Period		Cumulati	ve Actual To	otal / Expecte	d
	Low	Mod	Total	Low	Mod	Total Low/	/Mod%
# of Persons	0	0	0	0/0	0/0	0/0	0

#### **Activity Description:**

To assist impacted small businesses in New Jersey in the short term, NJEDA will offer access to capital through low-cost loans to credit-worthy businesses. The products offered will be in the form of direct loans to businesses through NJEDA. The loans are intended to assist businesses that suffered physical damage as a result of Superstorm Sandy as well as spur economic revitalization by providing funding for expansion and business relocation into storm-impacted areas. (UN) Round 1 activation 2 07/29/14-07/28/16.

0/1

0/1

0/1

#### **Location Description:**

COUNTIES: ATLANTIC, BERGEN, CAPE MAY, ESSEX, HUDSON, MIDDLESEX, MONMOUTH, OCEAN AND UNION.

#### **Activity Progress Narrative:**

The Stronger NJ Business Loan Program continues to have a strong pipeline of activity. The loan program has approved 62 businesses cumulatively totaling \$49,124,308 in assistance to businesses throughout the State. Forty-five businesses have received funding, totaling over \$33 million. The EDA continues to evaluate the job reporting data provided by fully-funded businesses and has determined 187 jobs were retained and an additional 31 jobs created by this funding. The EDA is still in the process of collecting and analyzing the job reporting data and will continue to update the figures in the second quarter of 2015.

Activity Location: Address	City	State	Zip	Status	/ Accept	on
No Activity Locations Found						PDF?
Other Funding Sources Budgeted - Match Sources	Detail		Am	ount		
No Other Match Funding Sources Found						
Other Funding Sources			Amount	:		
No Other Funding Sources Found						
Activity Supporting Documents: Activity Supporting Documents: None						
Grantee Activity Number: TMKT-EDA-UN-R2		Activity Title: MARKETING				
Activity Category: Tourism (Waiver Only)		Activity Status: Under Way				
Project Number: S01EconRevR2		Project Title: Economic Revitaliztion				
Projected Start Date: 07/29/2014		Projected End Date: 07/28/2016				
National Objective: Urgent Need		Completed Activity Actual End Date:				
Responsible Organization: New Jersey Economic Development Authority						
Benefit Type: Area Benefit (Census)						
Querell			015		_	la Data
Overall Total Projected Budget from All Sources:		Jan 1 thru Mar 31, 2	015 N/A			<b>fo Date</b> 417.00
Total Budget:		\$45,417	,			417.00
Total Obligated:		\$45,417				417.00
Total Funds Drawdown			.00		+ 107	\$0.00
Program Funds Drawdown:			0.00			\$0.00
Program Income Drawdown:			0.00			\$0.00
Program Income Received:			0.00			\$0.00
Total Funds Expended:			0.00			\$0.00
New Jersey Economic Development Author	rity	\$C	0.00			\$0.00
Match Contributed:		\$C	0.00			\$0.00

# Accomplishments Performance Measures This Report Period Total Cumulative Actual Total / Expected Total # of Posted Advertisements for Tourism Initiatives # of Distributed Materials 0 # of events held 0

LMI%:

#### **Activity Description:**

Funds will be used to revitalize New Jersey's tourism and encourage consumer confidence in the impacted regions. The State will develop a comprehensive marketing effort to promote within and outside the State that the impacted areas of New Jersey, including the Jersey Shore, is recovering or open for business.

#### **Location Description:**

Counties: Atlantic, Bergen, Cape May, Essex, Hudson, Middlesex, Monmouth, Ocean, and Union.

#### **Activity Progress Narrative:**

Utilizing \$1.3 million in remaining funds from the CDBG-DR for tourism promotion to benefit Superstorm Sandy-impacted towns, EDA conducted a 2014 campaign under the tagline Going Strong to drive visitors to the Jersey Shore. The campaign kicked off in March 2014 in coordination with the NJ Division of Travel and Tourism, and included television, radio and digital media advertising. The campaign's broadcast advertising concluded in May, with digital ads remaining live through mid-August. As of Labor Day 2014, early indicators show positive results for shore town tourism activity, with beach badge sales in many of the impacted towns showing significant increase in sales over 2013, with some showing as much as 20 to 30% increases. More comprehensive statistical data will be available through the NJ Division of Travel and Tourism in March 2015. In late September 2014, EDA redirected all web domains and social media followers to NJ Travel and Tourism digital assets. A waiver request for an additional \$5 million in CDBG-DR funds was withdrawn in September 2014, and the Post-Sandy Tourism campaign undertaken by EDA is now concluded. With the campaign concluded, EDA is in the process of working with DCA to pay all final vendor invoices.

Activity Location: Address	City	State	Zip Status / Accept Visibl on PDF?	e
No Activity Locations Found				
Other Funding Sources Bud Match Sources	lgeted - Detail		Amount	
No Other Match Funding Sources Found	nd			
Other Funding Sources			Amount	
No Other Funding Sources Found				
Activity Supporting Docum	ents:			

Activity Supporting Documents: None

Project # / Project Title: S01GovEntR1 / Support For Governmental Entities

Grantee Activity Number: CODE-DCA-LMI-R1

Activity Category: Code enforcement

Project Number: S01GovEntR1

Projected Start Date: 05/13/2013

National Objective: Low/Mod

**Responsible Organization:** New Jersey Department of Community Affairs

Benefit Type: Area Benefit (Census) Activity Title: CODE ENFORCEMENT DCA LMI R1

Activity Status: Under Way

Project Title: Support For Governmental Entities

Projected End Date: 05/12/2015

Completed Activity Actual End Date:

Overall	Jan 1 thru Mar 31, 2015	To Date
Total Projected Budget from All Sources:	N/A	\$498,521.82
Total Budget:	(\$333,490.68)	\$498,521.82
Total Obligated:	(\$333,490.68)	\$498,521.82
Total Funds Drawdown	\$59,578.03	\$498,521.82
Program Funds Drawdown:	\$59,578.03	\$498,521.82
Program Income Drawdown:	\$0.00	\$0.00
Program Income Received:	\$0.00	\$0.00
Total Funds Expended:	(\$14,153.44)	\$498,521.82
New Jersey Department of Community Affairs	(\$14,153.44)	\$498,521.82

Match Contributed:					\$0	.00		\$0.00
Accomplishments Performan	ce Measures		oort Period		Cumula		ial Total / Expect	ted
# of Building Inspections		т	otal	12	9	т	<b>'otal</b> 2,153	3/2,024
Beneficiaries Performance Mo	easures							
		This Rep Low	ort Period Mod	Total	Cumulati Low	ve Actual Mod	Total / Expected Total Low/	
# of Cases closed		0	0	0	0/0	0/0	0/0	0
MI%:								
Activity Description: Ensuring that homes are built safer and necessary inspections and related activit					nousing sector	r. Funds w	ill support home	
Location Description:								
Counties: Atlantic, Bergen, Cape May, E	ssex, Hudson, Middlesex, M	lonmouth, Ocean, a	nd Union					
Activity Progress Narrative: Quarterly Report reflects totals of inspect in round 1 funds and 101 in round two f								as 129
Activity Location: Address	City		Sta	ate		Zip		on
No Activity Locations Found								PDF?
Other Funding Sources Budge Match Sources	eted - Detail					Amo	ount	
No Other Match Funding Sources Found								
Other Funding Sources						Amount		
No Other Funding Sources Found								
Activity Supporting Documen Activity Supporting Documents: None	ts:							
Grantee Activity Number: CODE-DCA-UN-R1		<b>Activi</b> CODE	<b>ty Title:</b> ENFORCEME	ENT DCA UN	R1			
Activity Category: Code enforcement		<b>Activi</b> Under	<b>ty Status:</b> Way					
Project Number: S01GovEntR1			rt <b>Title:</b> rt For Gover	mmental Ent	ities			
Projected Start Date: 05/13/2013		<b>Proje</b> 05/12/	<b>ted End D</b> a 2015	ate:				
National Objective: Urgent Need		Comp	leted Activ	ity Actual E	nd Date:			
Responsible Organization: New Jersey Department of Community A	Affairs							
Benefit Type:								

Overall Total Projected Budget from All Sources: 
 Jan 1 thru Mar 31, 2015
 To Date

 N/A
 \$2,107,975.48

To Date

# Disaster Recovery Grant Reporting System (DRGR)

Total Budget:	(\$424,062.02)	\$2,107,975.48
Total Obligated:	(\$424,062.02)	\$2,107,975.48
Total Funds Drawdown	\$231,151.94	\$2,107,975.48
Program Funds Drawdown:	\$231,151.94	\$2,107,975.48
Program Income Drawdown:	\$0.00	\$0.00
Program Income Received:	\$0.00	\$0.00
Total Funds Expended:	\$168,903.66	\$2,107,975.48
New Jersey Department of Community Affairs	\$168,903.66	\$2,107,975.48
Match Contributed:	\$0.00	\$0.00

#### **Accomplishments Performance Measures**

	This I	Report Perio	d	Cum	lative Actua	I Total / Expec	ted
		Total			То	tal	
# of Building Inspections			3,9	27		57,669,	/57,798
Beneficiaries Performance Measures							
	This Re	eport Period		Cumula	tive Actual To	otal / Expected	
	Low	Mod	Total	Low	Mod	Total Low/	/Mod%
# of Cases closed	0	0	3,927	0/0	0/0 53,1	59/50,000	0

LMI%:

#### **Activity Description:**

Ensuring that homes are built safer and up to code is necessary to effectively repair and rebuild New Jersey's housing sector. Funds will support home necessary inspections and related activities. In some cases, a home may require more than one inspection.

#### **Location Description:**

Counties: Atlantic, Bergen, Cape May, Essex, Hudson, Middlesex, Monmouth, Ocean, and Union

#### **Activity Progress Narrative:**

First quarter of 2015 spending reflects totals for inspections performed out of the DCA's Toms River code office during the first quarter. The following towns were assisted: Seaside Heights 134, Mantoloking 105, Manasquan 66, Union Beach 574, Brick 887, Lavallette 779, Point Pleasant Borough 29, Toms River 377, Point Pleasant Beach 107, Little Egg Harbor 869.

#### **Activity Location:**

Address	City	State	Zip	Status / Accept Visible on PDF?
No Activity Locations Found				
Other Funding Sources Budg Match Sources	geted - Detail		A	mount
No Other Match Funding Sources Found	1			
Other Funding Sources			Amou	nt
No Other Funding Sources Found				
Activity Supporting Docume	nts:			

Activity Supporting Documents: None

Grantee Activity Number:	Activity Title:
CODE-ZONING SUPPORT-DCA-1350-UN-R1	ZONING SUPPORT DCA UNION BEACH BORO UN R1
Activity Category:	Activity Status:
Public services	Under Way
Project Number:	Project Title:
S01GovEntR1	Support For Governmental Entities
Projected Start Date:	Projected End Date:
05/13/2013	05/12/2015
National Objective: Urgent Need	Completed Activity Actual End Date:

#### Responsible Organization: UNION BEACH BOROUGH

#### Benefit Type: Area Benefit (Census)

Overall	Jan 1 thru Mar 31, 2015	To Date
Total Projected Budget from All Sources:	N/A	\$38,209.19
Total Budget:	(\$21,639.93)	\$38,209.19
Total Obligated:	(\$21,639.93)	\$38,209.19
Total Funds Drawdown	\$30,224.69	\$38,209.19
Program Funds Drawdown:	\$30,224.69	\$38,209.19
Program Income Drawdown:	\$0.00	\$0.00
Program Income Received:	\$0.00	\$0.00
Total Funds Expended:	\$14,464.43	\$38,209.19
UNION BEACH BOROUGH	\$14,464.43	\$38,209.19
Match Contributed:	\$0.00	\$0.00

#### Ancillary Activities

Responsible Organization	Activity Type	Project#	Activity#	Activity Title	PIA Name
UNION BEACH	Public	S01GovEntR2	CODE-ZONING SUPPORT-DCA-	ZONING SUPPORT DCA UNION BEACH	General
BOROUGH	services		1350-UN-R2	BORO UN R2	Account

#### **Accomplishments Performance Measures**

	This Report Period	Cumulative Actual Total / Expected		
	Total		Total	
# of Non-business Organizations benefitting		0	1/1	

LMI%: 33.74

#### **Activity Description:**

Ensuring that homes are built safer and up to code is necessary to effectively repair and rebuild New Jersey's housing sector. Funds will support home necessary inspections and related activities. In some cases, a home may require more than one inspection.

#### **Location Description:**

MONMOUTH COUNTY.

#### **Activity Progress Narrative:**

Union Beach Borough requested \$59,849.12 for a full time Technical Assistant to the Construction/ Zoning Official (TACO) position and a full time IT Technician position to assist with the increased volume in Building/Zoning Permit applications and to install new computer hardware, software and network wiring in loaner office trailers.

Activity Location:				
Address	City	State	Zip Status / Accep	ot Visible on PDF?
No Activity Locations Found				
Other Funding Sources E Match Sources	Budgeted - Detail		Amount	
No Other Match Funding Sources	Found			
Other Funding Sources			Amount	
No Other Funding Sources Found				
Activity Supporting Docu Activity Supporting Document None				

Grantee Activity Number: CODE-ZONING SUPPORT-DCA-1507-UN-R1 Activity Title: ZONING SUPPORT DCA BRICK TWP UN R1 Activity Category: Public services

Project Number: S01GovEntR1

Projected Start Date: 05/13/2013

National Objective: Urgent Need

**Responsible Organization:** BRICK TOWNSHIP

Benefit Type: Area Benefit (Census)

Jan 1 thru Mar 31, 2015 To Date Overall **Total Projected Budget from All Sources:** N/A \$42,088.63 (\$17,911.37) \$42,088.63 **Total Budget:** Total Obligated: (\$17,911.37) \$42,088.63 **Total Funds Drawdown** \$6,384.97 \$42,088.63 \$6,384.97 \$42,088.63 Program Funds Drawdown: Program Income Drawdown: \$0.00 \$0.00 **Program Income Received:** \$0.00 \$0.00 \$42,088.63 **Total Funds Expended:** \$6,384.97 BRICK TOWNSHIP \$6,384.97 \$42,088.63 Match Contributed: \$0.00 \$0.00

Activity Status:

Project Title:

**Projected End Date:** 

Support For Governmental Entities

**Completed Activity Actual End Date:** 

Under Way

05/12/2015

#### Ancillary Activities

Responsible Organization	Activity Type	Project#	Activity#	Activity Title	PIA Name
BRICK TOWNSHIP	Public services	S01GovEntR2	CODE-ZONING SUPPORT-DCA-1507- UN-R2	ZONING SUPPORT DCA BRICK TWP UN R2	General Account

#### **Accomplishments Performance Measures**

	This Report Period	Cumulative Actual Total / Expected		
	Total		Total	
# of Non-business Organizations benefitting		1	1/1	

LMI%: 48.37

#### **Activity Description:**

Ensuring that homes are built safer and up to code is necessary to effectively repair and rebuild New Jersey's housing sector. Funds will support home necessary inspections and related activities. In some cases, a home may require more than one inspection.

#### **Location Description:**

OCEAN COUNTY.

#### **Activity Progress Narrative:**

Brick Township requested \$60,000.00 to fund the hiring, i.e. salaries and benefits, of administrative staff and to extend the hours of existing staff to assist with the scheduling of inspections, increased phone volume and permit review for applicants who are attempting to rebuild after damage received from Super Storm Sandy.

Activity Location:					
Address	City	State	Zip	Status / Accept Visible on PDF?	
No Activity Locations Found					
Other Funding Sources Budgeted - Detail Match Sources			Amount		
No Other Match Funding Sources For	und				
Other Funding Sources			Amou	int	
No Other Funding Sources Found					

## **Activity Supporting Documents:**

Activity Supporting Documents: None

Grantee Activity Number:
CODE-ZONING SUPPORT-DCA-1508-UN-R1

Activity Category: Public services

Project Number: S01GovEntR1

Projected Start Date: 05/13/2013

National Objective: Urgent Need

Responsible Organization: Toms River

Benefit Type: Area Benefit (Census) Activity Title: ZONING SUPPORT DCA TOMS RIVER TWP UN R1

Activity Status: Under Way

Project Title: Support For Governmental Entities

Projected End Date: 05/12/2015

**Completed Activity Actual End Date:** 

Overall	Jan 1 thru Mar 31, 2015	To Date
Total Projected Budget from All Sources:	N/A	\$50,482.56
Total Budget:	(\$9,517.44)	\$50,482.56
Total Obligated:	(\$9,517.44)	\$50,482.56
Total Funds Drawdown	\$11,997.15	\$50,482.56
Program Funds Drawdown:	\$11,997.15	\$50,482.56
Program Income Drawdown:	\$0.00	\$0.00
Program Income Received:	\$0.00	\$0.00
Total Funds Expended:	\$7,151.52	\$50,482.56
Toms River	\$7,151.52	\$50,482.56
Match Contributed:	\$0.00	\$0.00

### Ancillary Activities

Responsible Organization	Activity Type	Project#	Activity#	Activity Title	PIA Name
Toms River	Public services	S01GovEntR2	CODE-ZONING SUPPORT-DCA- 1508-UN-R2	ZONING SUPPORT DCA TOMS RIVER TWP UN R2	General Account

This Report Period	Cumulative	e Actual Total / Expe	cted
Total		Total	
	1		1/1
	Total	Total 1	

Ensuring that homes are built safer and up to code is necessary to effectively repair and rebuild New Jersey's housing sector. Funds will support home necessary inspections and related activities. In some cases, a home may require more than one inspection.

## **Location Description:**

OCEAN COUNTY.

## **Activity Progress Narrative:**

Toms River Township requested \$60,000.00 to fund the hiring, i.e. salaries and benefits, of an assistant zoning officer and grade level-3 clerk to assist with increased volume in zoning applications.

Activity Location:				
Address	City	State	Zip	Status / Accept Visible on PDF?
No Activity Locations Found				
Other Funding Sources Budg	jeted - Detail			
Match Sources			Α	mount

Amount

No Other Match Funding Sources Found

## **Other Funding Sources**

No Other Funding Sources Found

## Activity Supporting Documents: Activity Supporting Documents:

None

Grantee Activity Number: CODE-ZONING SUPPORT-DCA-1516-UN-R1

Activity Category: Public services

Project Number: S01GovEntR1

Projected Start Date: 05/13/2013

National Objective: Urgent Need

### **Responsible Organization:** LAVALLETTE BOROUGH

Benefit Type: Area Benefit (Census) Activity Title: ZONING SUPPORT DCA LAVALLETTE BORO UN R1

Activity Status: Under Way

Project Title: Support For Governmental Entities

Projected End Date: 05/12/2015

**Completed Activity Actual End Date:** 

Overall	Jan 1 thru Mar 31, 2015	To Date
Total Projected Budget from All Sources:	N/A	\$41,637.36
Total Budget:	(\$9,258.30)	\$41,637.36
Total Obligated:	(\$9,258.30)	\$41,637.36
Total Funds Drawdown	\$7,766.16	\$41,637.36
Program Funds Drawdown:	\$7,766.16	\$41,637.36
Program Income Drawdown:	\$0.00	\$0.00
Program Income Received:	\$0.00	\$0.00
Total Funds Expended:	\$7,766.16	\$41,637.36
LAVALLETTE BOROUGH	\$7,766.16	\$41,637.36
Match Contributed:	\$0.00	\$0.00

## **Ancillary Activities**

Responsible Organization	Activity Type	Project#	Activity#	Activity Title	PIA Name
LAVALLETTE BOROUGH	Public services	S01GovEntR2	CODE-ZONING SUPPORT-DCA- 1516-UN-R2	ZONING SUPPORT DCA LAVALLETTE BORO UN R2	General Account

## **Accomplishments Performance Measures**

	This Report Period Total	Cumulative Actual T	fotal / Expected
		Tota	I
# of Non-business Organizations benefitting		1	1/1

LMI%: 45.13

## **Activity Description:**

Ensuring that homes are built safer and up to code is necessary to effectively repair and rebuild New Jersey's housing sector. Funds will support home necessary inspections and related activities. In some cases, a home may require more than one inspection.

## **Location Description:**

OCEAN COUNTY.

## **Activity Progress Narrative:**

Lavallette Borough requested \$50,895.66 to fund the conversion of a part-time position into a fulltime position and for the hiring of a part-time clerical support staff.

Activity Location: Address	City	State	Zip	Status ,	/ Accept	Visible on PDF?
No Activity Locations Found						
Other Funding Sources Budgeted - De Match Sources	etail		An	nount		
No Other Match Funding Sources Found						
Other Funding Sources			Amoun	t		
No Other Funding Sources Found						
Activity Supporting Documents: Activity Supporting Documents: None						
Grantee Activity Number: CODE-ZONING SUPPORT-DCA-1517-UN-R1		Activity Title: ZONING SUPPORT DCA LITTLE EGG HARBO	R TWP UN	I R1		
Activity Category: Public services		Activity Status: Under Way				
Project Number: S01GovEntR1		Project Title: Support For Governmental Entities				
Projected Start Date: 05/13/2013		Projected End Date: 05/12/2015				
National Objective: Urgent Need		Completed Activity Actual End Date:				
Responsible Organization: LITTLE EGG HARBOR TOWNSHIP						
Benefit Type: Area Benefit (Census)						
Overall		Jan 1 thru Mar 31, 2	015		r	To Date
Total Projected Budget from All Sources:			N/A		\$15,	440.50
Total Budget:		(\$44,559.	50)		\$15,	440.50
Total Obligated:		(\$44,559.	50)		\$15,	440.50

Total Budget:	(\$44,559.50)	\$15,440.50
Total Obligated:	(\$44,559.50)	\$15,440.50
Total Funds Drawdown	\$2,885.50	\$15,440.50
Program Funds Drawdown:	\$2,885.50	\$15,440.50
Program Income Drawdown:	\$0.00	\$0.00
Program Income Received:	\$0.00	\$0.00
Total Funds Expended:	\$0.00	\$15,440.50
LITTLE EGG HARBOR TOWNSHIP	\$0.00	\$15,440.50
Match Contributed:	\$0.00	\$0.00

## Ancillary Activities

Responsible Organization	Activity Type	Project#	Activity#	Activity Title	PIA Name
LITTLE EGG HARBOR	Public	S01GovEntR2	CODE-ZONING SUPPORT-DCA-	ZONING SUPPORT DCA LITTLE EGG	General
TOWNSHIP	services		1517-UN-R2	HARBOR TWP UN R2	Account

## **Accomplishments Performance Measures**

	This Report Period	Cumulative Actual Total / Expected		
	Total		Total	
# of Non-business Organizations benefitting		1	1/1	

LMI%: 50.18

## **Activity Description:**

Ensuring that homes are built safer and up to code is necessary to effectively repair and rebuild New Jersey's housing sector. Funds will support home necessary inspections and related activities. In some cases, a home may require more than one inspection.

## **Location Description:**

OCEAN COUNTY.

## **Activity Progress Narrative:**

Little Egg Harbor Township requested \$60,000.00 to fund the hiring, i.e. salaries and benefits, of an additional person to work both Zoning & Code Enforcement.

## **Activity Location:**

Address	City	State	Zip	Status / Accept Visible on PDF?
No Activity Locations Found				
Other Funding Sources Bud Match Sources	geted - Detail		А	Amount
No Other Match Funding Sources Found	nd			
Other Funding Sources			Αποι	unt
No Other Funding Sources Found				
Activity Supporting Docum	ents:			

## Activity Supporting Documents:

None

Grantee Activity Number: CODE-ZONING SUPPORT-DCA-1528-LMI-R1

Activity Category: Public services

Project Number: S01GovEntR1

Projected Start Date: 05/13/2013

National Objective: Low/Mod

Responsible Organization: SEASIDE PARK BOROUGH

Benefit Type: Area Benefit (Census) Activity Title: ZONING SUPPORT DCA SEASIDE PARK BORO LMI R1

Activity Status: Under Way

Project Title: Support For Governmental Entities

Projected End Date: 05/12/2015

Completed Activity Actual End Date:

Overall	Jan 1 thru Mar 31, 2015	
Total Projected Budget from All Sources:	N/A	\$6,641.55
Total Budget:	(\$53,358.45)	\$6,641.55
Total Obligated:	(\$53,358.45)	\$6,641.55
Total Funds Drawdown	\$6,641.55	\$6,641.55
Program Funds Drawdown:	\$6,641.55	\$6,641.55
Program Income Drawdown:	\$0.00	\$0.00
Program Income Received:	\$0.00	\$0.00
Total Funds Expended:	\$6,641.55	\$6,641.55
SEASIDE PARK BOROUGH	\$6,641.55	\$6,641.55
Match Contributed:	\$0.00	\$0.00

### Ancillary Activities

Responsible Organization	Activity Type	Project#	Activity#	Activity Title	PIA Name
SEASIDE PARK	Public	S01GovEntR2	CODE-ZONING SUPPORT-DCA-	ZONING SUPPORT DCA SEASIDE PARK	General
BOROUGH	services		1528-LMI-R2	BORO LMI R2	Account

## Accomplishments Performance Measures

# of Non-business Organizations benefitting

```
This Report Period
Total
```

1

Cumulative Actual Total / Expected Total 1/1 LMI%: 58.91

## **Activity Description:**

Ensuring that homes are built safer and up to code is necessary to effectively repair and rebuild New Jersey's housing sector. Funds will support home necessary inspections and related activities. In some cases, a home may require more than one inspection.

## **Location Description:**

OCEAN COUNTY.

### **Activity Progress Narrative:**

Seaside Park Borough requested \$60,000 to fund the salaries of part-time and seasonal employees who support the zoning and code enforcement offices by performing inspections, reviews and responding to resident inquiries, to support the IT system which stores vital information pertaining to permits filed through the Borough Construction Office and to support contract personnel.

Activity Location: Address	City	State	Zip	Status / Accept Visible on PDF?
No Activity Locations Found				
Other Funding Sources Bu Match Sources	udgeted - Detail		Д	mount
No Other Match Funding Sources Fo	bund			
Other Funding Sources			Ато	int
No Other Funding Sources Found				
Activity Supporting Docu				

Activity Title:

Activity Status:

Projected End Date:

Under Way

**Project Title:** 

05/12/2015

CODE ZONING SUPPORT DCA LMI R1

Support For Governmental Entities

**Completed Activity Actual End Date:** 

Activity Supporting Documents: None

Grantee Activity Number: CODE-ZONING SUPPORT-DCA-LMI-R1

Activity Category: Public services

Project Number: S01GovEntR1

Projected Start Date: 05/13/2013

National Objective: Low/Mod

Responsible Organization: New Jersey Department of Community Affairs

Benefit Type: Area Benefit (Census)

Overall	Jan 1 thru Mar 31, 2015	To Date
Total Projected Budget from All Sources:	N/A	\$463.85
Total Budget:	(\$240,522.59)	\$463.85
Total Obligated:	(\$240,522.59)	\$464.91
Total Funds Drawdown	\$439.98	\$463.85
Program Funds Drawdown:	\$439.98	\$463.85
Program Income Drawdown:	\$0.00	\$0.00
Program Income Received:	\$0.00	\$0.00
Total Funds Expended:	\$463.85	\$463.85
New Jersey Department of Community Affairs	\$463.85	\$463.85
Match Contributed:	\$0.00	\$0.00

LMI%:

https://drgr.hud.gov/DRGRWeb/qpr.do? url=report.do&submit=Landing& submit=View... 4/30/2015

Ensuring that homes are built safer and up to code is necessary to effectively repair and rebuild New Jersey's housing sector. Funds will support home necessary inspections and related activities. In some cases, a home may require more than one inspection.

## **Location Description:**

ATLANTIC, BERGEN, CAPE MAY, ESSEX, HUDSON, MIDDLESEX, MONMOUTH, OCEAN & UNION.

### **Activity Progress Narrative:**

As of the first quarter 2015, three municipalities met the national objective for Low and Moderate Income. All three have signed sub-recipient agreements and are utilizing the majority of their committed funds toward staff augmentation, salaries/ benefits and training, and office equipment. 67 percent of the municipal grantees have submitted reimbursements for grant related activities. 42.4 percent of funds committed have pending reimbursement for expenditures that occurred as of the end of the first quarter 2015. All expended funds were for salaries/ benefits and training. This activity is the general category. The budgets will be shifted to individual applicants when their grant award is signed.

Activity Location: Address	City	State	Zip	Status / Accept Visible on PDF?
No Activity Locations Found				
Other Funding Sources Budgeted - Match Sources	Detail			Amount
No Other Match Funding Sources Found				
Other Funding Sources			Amo	unt
No Other Funding Sources Found				
Activity Supporting Documents: Activity Supporting Documents: None				

Grantee /	Activity	Number	
CODE-ZON	VING SU	PPORT-D	CA-UN-R1

Activity Category: Public services

Project Number: S01GovEntR1

Projected Start Date: 05/13/2013

National Objective: Urgent Need

Responsible Organization: New Jersey Department of Community Affairs

Benefit Type: Area Benefit (Census) Activity Title: CODE ZONING SUPPORT DCA UN R1

Activity Status: Under Way

Project Title: Support For Governmental Entities

Projected End Date: 05/12/2015

**Completed Activity Actual End Date:** 

Overall	Jan 1 thru Mar 31, 2015	To Date
Total Projected Budget from All Sources:	N/A	\$1,855.29
Total Budget:	(\$660,648.18)	\$1,855.29
Total Obligated:	(\$660,648.18)	\$1,859.54
Total Funds Drawdown	\$1,759.83	\$1,855.29
Program Funds Drawdown:	\$1,759.83	\$1,855.29
Program Income Drawdown:	\$0.00	\$0.00
Program Income Received:	\$0.00	\$0.00
Total Funds Expended:	\$1,855.29	\$1,855.29
New Jersey Department of Community Affairs	\$1,855.29	\$1,855.29
Match Contributed:	\$0.00	\$0.00

LMI%:

Ensuring that homes are built safer and up to code is necessary to effectively repair and rebuild New Jersey's housing sector. Funds will support home necessary inspections and related activities. In some cases, a home may require more than one inspection.

### **Location Description:**

ATLANTIC, BERGEN, CAPE MAY, ESSEX, HUDSON, MIDDLESEX, MONMOUTH, OCEAN & UNION.

### **Activity Progress Narrative:**

As of first quarter 2015, ten municipalities met the national objective for urgent need. All ten have signed sub-recipient agreements and are utilizing the majority of their committed funds toward staff augmentation, salaries/ benefits and training. 67 percent of the municipal grantees have submitted reimbursements for grant related activities. 44 percent of funds committed have been expended as of the end of the first quarter 2015. All expended funds to date were for staff salaries and benefits. This activity is the general category. The budgets will be shifted to individual applicants when their grant award is signed.

Activity Location: Address	City	State	Zip	Status / Accept Visible on PDF?
No Activity Locations Found				
Other Funding Sources Budgeted - Match Sources	Detail		I	Amount
No Other Match Funding Sources Found				
Other Funding Sources			Amo	unt
No Other Funding Sources Found				
Activity Supporting Documents: Activity Supporting Documents: None				

Total Projected Budget from All Sources:         N/A         \$7,497,707.0           Total Budget:         \$0.00         \$7,497,707.0           Total Obligated:         \$0.00         \$7,497,707.0           Total Dawdown         \$0.00         \$7,497,707.0           Program Funds Drawdown:         \$0.00         \$7,497,707.0           Program Income Received:         \$0.00         \$7,497,707.0           Total Funds Expended:         \$0.00         \$0.00           Atlantic City         \$0.00         \$7,497,707.0           New Jersey Department of Community Affairs         \$0.00         \$7,497,707.0			
Public services       Under Way         Project Number: S01GovEntR1       Support For Governmental Entities         Project Start Date: 01/01/2013       Project End Date: 12/31/2013         National Objective: Low/Mod       Completed Activity Actual End Date: 09/25/2013         Responsible Organization: Atlantic City       Support For Governmental Entities         Benefit Type: Area Benefit (Census)       Jan 1 thru Mar 31, 2015       To Da         Overall       Jan 1 thru Mar 31, 2015       To Da         Total Projected Budget from All Sources:       N/A       \$7,497,707.0         Total Projected Budget from All Sources:       \$0.00       \$7,497,707.0         Total Projected Budget from All Sources:       \$0.00       \$7,497,707.0         Program Income Drawdown:       \$0.00       \$7,497,707.0         Program Income Received:       \$0.00       \$7,497,707.0         Total Program Income Received:       \$0.00       \$7,497,707.0         Program Income Received:       \$0.00       \$0.00         Program Income Received:       \$0.00       \$7,497,707.0         Atlantic City       \$0.00       \$7,497,707.0         New Jersey Department of Community Affairs       \$0.00       \$7,497,707.0			
S01GovEntR1 Support For Governmental Entities Projected Start Date: 01/01/2013 Projected End Date: 12/31/2013 National Objective: Low/Mod O9/25/2013 Responsible Organization: Atlantic City Benefit (Census) Overal Jan 1 thru Mar 31, 2015 To Da Total Projected Budget from All Sources: VA \$7,497,707.0 Total Obligated: \$0,00 \$7,497,707.0 Total Obligated: \$0,00 \$7,497,707.0 Total Obligated: \$0,00 \$7,497,707.0 Program Income Drawdown: Program Income Received: \$0,00 \$7,497,707.0 \$0,00 \$0,00 \$7,497,707.0 \$0,00 \$1,000 \$1			
01/01/2013 12/31/2013 National Objective: Low/Mod O9/25/2013 Responsible Organization: Atlantic City Benefit Type: Area Benefit (Census) Overall Total Projected Budget from All Sources: Total Projected Budget from All Sources: Total Projected Budget from All Sources: Total Obligated: Source Sour			
Low/Mod 09/25/2013  Responsible Organization: Atlantic City Benefit Type: Area Benefit (Census)  Overall 1 budget from All Sources: Total Projected Budget from All Sources: Total Budget: Total Budget: Sources:			
Atlantic City       Jan 1 thru Mar 31, 2015       To Da         Overall       Jan 1 thru Mar 31, 2015       To Da         Total Projected Budget from All Sources:       N/A       \$7,497,707.0         Total Budget:       \$0.00       \$7,497,707.0         Total Obligated:       \$0.00       \$7,497,707.0         Total Funds Drawdown       \$0.00       \$7,497,707.0         Program Funds Drawdown:       \$0.00       \$7,497,707.0         Program Income Received:       \$0.00       \$0.00         Total Funds Expended:       \$0.00       \$7,497,707.0         Atlantic City       \$0.00       \$7,497,707.0         New Jersey Department of Community Affairs       \$0.00       \$7,497,707.0			
Area Benefit (Census)OverallJan 1 thru Mar 31, 2015To DatTotal Projected Budget from All Sources:N/A\$7,497,707.0Total Budget:\$0.00\$7,497,707.0Total Obligated:\$0.00\$7,497,707.0Total Funds Drawdown\$0.00\$7,497,707.0Program Funds Drawdown:\$0.00\$7,497,707.0Program Income Drawdown:\$0.00\$0.00Program Income Received:\$0.00\$7,497,707.0Total Funds Expended:\$0.00\$7,497,707.0Atlantic City\$0.00\$7,497,707.0New Jersey Department of Community Affairs\$0.00\$7,497,707.0			
Total Projected Budget from All Sources:         N/A         \$7,497,707.0           Total Budget:         \$0.00         \$7,497,707.0           Total Obligated:         \$0.00         \$7,497,707.0           Total Funds Drawdown         \$0.00         \$7,497,707.0           Program Funds Drawdown:         \$0.00         \$7,497,707.0           Program Income Received:         \$0.00         \$7,497,707.0           Total Funds Expended:         \$0.00         \$0.00           Atlantic City         \$0.00         \$7,497,707.0           New Jersey Department of Community Affairs         \$0.00         \$7,497,707.0			
Total Budget:         \$0.00         \$7,497,707.0           Total Obligated:         \$0.00         \$7,497,707.0           Total Obligated:         \$0.00         \$7,497,707.0           Total Funds Drawdown         \$0.00         \$7,497,707.0           Program Funds Drawdown:         \$0.00         \$7,497,707.0           Program Funds Drawdown:         \$0.00         \$7,497,707.0           Program Income Drawdown:         \$0.00         \$0.00           Program Income Received:         \$0.00         \$0.00           Total Funds Expended:         \$0.00         \$7,497,707.0           Atlantic City         \$0.00         \$7,497,707.0           New Jersey Department of Community Affairs         \$0.00         \$7,497,707.0	Overall	Jan 1 thru Mar 31, 2015	To Date
Total Obligated:         \$0.00         \$7,497,707.0           Total Funds Drawdown         \$0.00         \$7,497,707.0           Program Funds Drawdown:         \$0.00         \$7,497,707.0           Program Funds Drawdown:         \$0.00         \$7,497,707.0           Program Income Drawdown:         \$0.00         \$7,497,707.0           Program Income Received:         \$0.00         \$0.00           Total Funds Expended:         \$0.00         \$0.00           Atlantic City         \$0.00         \$0.00           New Jersey Department of Community Affairs         \$0.00         \$7,497,707.0			\$7,497,707.00
Total Funds Drawdown         \$0.00         \$7,497,707.0           Program Funds Drawdown:         \$0.00         \$7,497,707.0           Program Income Drawdown:         \$0.00         \$7,497,707.0           Program Income Drawdown:         \$0.00         \$0.00           Program Income Received:         \$0.00         \$0.00           Total Funds Expended:         \$0.00         \$7,497,707.0           Atlantic City         \$0.00         \$0.00           New Jersey Department of Community Affairs         \$0.00         \$7,497,707.0	-		\$7,497,707.00
Program Funds Drawdown:         \$0.00         \$7,497,707.0           Program Income Drawdown:         \$0.00         \$0.00           Program Income Received:         \$0.00         \$0.00           Total Funds Expended:         \$0.00         \$7,497,707.0           Atlantic City         \$0.00         \$0.00           New Jersey Department of Community Affairs         \$0.00         \$7,497,707.0	-		
Program Income Drawdown:         \$0.00         \$0.00           Program Income Received:         \$0.00         \$0.00           Total Funds Expended:         \$0.00         \$7,497,707.00           Atlantic City         \$0.00         \$0.00           New Jersey Department of Community Affairs         \$0.00         \$7,497,707.00			
Program Income Received:         \$0.00         \$0.00         \$0.00         \$0.00         \$0.00         \$0.00         \$7,497,707.00         \$0.00	-		
Total Funds Expended:         \$0.00         \$7,497,707.0           Atlantic City         \$0.00         \$0.00         \$0.00           New Jersey Department of Community Affairs         \$0.00         \$7,497,707.0	5		
Atlantic City\$0.00\$0.00New Jersey Department of Community Affairs\$0.00\$7,497,707.00	-		
New Jersey Department of Community Affairs \$0.00 \$7,497,707.0	•		\$7,497,707.00
			\$7,497,707.00
	, , , ,	\$0.00	\$0.00

**Accomplishments Performance Measures** 

This Report Period

**Cumulative Actual Total / Expected** 

	Total		Tot	al	
# of Non-business Organizations benefitting		0			1/1
Beneficiaries Performance Measures					
Beneficiaries Performance Measures		Beneficiaries -	Area Bene	fit / Census M	lethod
		Low	Mod	Total Low	/Mod%
# of Persons		16,546	8,852	39,038	65.06
LMI%: 65.06					

Financial Assistance will be made available to local governments where Community Disaster Loans are unavailable or insufficient to allow for the continuation of critical/essential public services.

## **Location Description:**

Atlantic City

## **Activity Progress Narrative:**

Atlantic City received 100% of its award allocation to address the impacts of Sandy on the community. This activity is complete.

Activity Location: Address	City	State	Zip St	tatus / Accept Vis on PD	
No Activity Locations Found					
Other Funding Sources Budgeted - De Match Sources	tail		Amou	nt	
No Other Match Funding Sources Found					
Other Funding Sources			Amount		
No Other Funding Sources Found					

## Activity Supporting Documents:

Activity Supporting Documents: None

### Grantee Activity Number: EPS-DCA-LMI-R1-TOMS RIVER BOE

Activity Category: Public services

Project Number: S01GovEntR1

Projected Start Date: 07/01/2013

National Objective: Low/Mod

**Responsible Organization:** TOMS RIVER BOE

Benefit Type: Area Benefit (Census) Activity Title: EPS DCA LMI R1 - S TOMS RIVER ELEM SCHOOL

Activity Status: Under Way

Project Title: Support For Governmental Entities

# Projected End Date: 06/30/2014

Overall	Jan 1 thru Mar 31, 2015	To Date
Total Projected Budget from All Sources:	N/A	\$279,837.00
Total Budget:	\$0.00	\$279,837.00
Total Obligated:	\$0.00	\$279,837.00
Total Funds Drawdown	\$0.00	\$279,837.00
Program Funds Drawdown:	\$0.00	\$279,837.00
Program Income Drawdown:	\$0.00	\$0.00
Program Income Received:	\$0.00	\$0.00
Total Funds Expended:	\$0.00	\$279,837.00

New Jersey Department of Community Affairs TOMS RIVER BOE Match Contributed:		\$0.00 \$0.00 \$0.00	\$0.00 \$279,837.00 \$0.00
Accomplishments Performance Measures	This Report Period	Cumulative	e Actual Total / Expected
# of Non-business Organizations benefitting	Total	0	Total 2/2
Beneficiaries Performance Measures			
# of Persons			Benefit / Census MethodModTotal Low/Mod%9793,60856.79
LMI%: 56.79			
Activity Description: FINANCIAL ASSISTANCE PROVIDED TO SCHOOL DISTRICTS TO	O SUPPORT TEACHERS SALARIES AT THE SC	OUTH TOMS ROVER EL	EMENTARY SCHOOL.
<b>Location Description:</b> BOROUGH OF SOUTH TOMS RIVER, OCEAN COUNTY.			
Activity Progress Narrative:			
Toms River Regional Board of Education is located in Ocean Co impacted by Sandy. This award went toward funding teacher s District whose service area is the LMI municipality of South To	alaries for South Toms River Elementary Sch		
Activity Location: Address City	State	Zip	Status / Accept Visible on PDF?
No Activity Locations Found			PDF
Other Funding Sources Budgeted - Detail Match Sources			Amount
No Other Match Funding Sources Found			
Other Funding Sources		An	nount
No Other Funding Sources Found			
Activity Supporting Documents: Activity Supporting Documents: None			
Grantee Activity Number: EPS-DCA-LMI-R1B-ATLANTIC CITY	Activity Title: PUBLIC SERVICES EPS DC/	A LMI R1B ATLANTIC (	СІТҮ
Activity Category: Public services	Activity Status: Under Way		
Project Number: S01GovEntR1	Project Title: Support For Governmental	Entities	
Projected Start Date: 05/13/2013	Projected End Date: 05/12/2015		

National Objective: Low/Mod

**Responsible Organization:** Atlantic City

Benefit Type: Area Benefit (Census)

Overall	Jan 1 thru Mar 31, 2015	To Date
Total Projected Budget from All Sources:	N/A	\$6,775,799.00
Total Budget:	\$0.00	\$6,775,799.00
Total Obligated:	\$0.00	\$6,775,799.00
Total Funds Drawdown	\$0.00	\$6,775,799.00
Program Funds Drawdown:	\$0.00	\$6,775,799.00
Program Income Drawdown:	\$0.00	\$0.00
Program Income Received:	\$0.00	\$0.00
Total Funds Expended:	\$0.00	\$6,775,799.00
Atlantic City	\$0.00	\$6,775,799.00
Match Contributed:	\$0.00	\$0.00

Accomplishments Performance Measures					
	This Report Period	Cumul	ative Actua	l Total / Exp	ected
	Total		То	tal	
# of Non-business Organizations benefitting		0			1/1
Beneficiaries Performance Measures					
		Beneficiaries	- Area Bene	efit / Census	Method
		Low	Mod	Total Lov	w/Mod%
# of Persons		14,399	7,893	34,216	65.15

LMI%: 65.15

## **Activity Description:**

Financial Assistance will be made available to local governments where Community Disaster Loans are unavailable or insufficient to allow for the continuation of critical/essential public services.

## **Location Description:**

Atlantic City.

## **Activity Progress Narrative:**

Atlantic City received 100% of its award allocation in the second round of funding to address the impacts of Sandy on the community. This activity is complete.

Activity Location: Address	City	State	Zip	Status / Accept Visible on PDF?
No Activity Locations Found				
Other Funding Sources Bu Match Sources	dgeted - Detail		A	mount
No Other Match Funding Sources Fou	Ind			
Other Funding Sources			Αποι	int
No Other Funding Sources Found				
Activity Supporting Docum	ents:			

Activity	Supporting	Document	s:	
None				

Grantee Activity Number: EPS-DCA-UN-R1

Activity Category: Public services

Project Number: S01GovEntR1

Projected Start Date: 05/13/2013

National Objective: Urgent Need Activity Title: ESSENTIAL PUBLIC SERVICES DCA UN R1

Activity Status: Under Way

Project Title: Support For Governmental Entities

Projected End Date: 05/12/2015

### Responsible Organization: New Jersey Department of Community Affairs

# Benefit Type: Area Benefit (Census)

Overall	Jan 1 thru Mar 31, 2015	To Date
Total Projected Budget from All Sources:	N/A	\$254,341.07
Total Budget:	\$0.00	\$254,341.07
Total Obligated:	\$0.00	\$446,982.00
Total Funds Drawdown	\$52,559.97	\$254,341.07
Program Funds Drawdown:	\$52,559.97	\$254,341.07
Program Income Drawdown:	\$0.00	\$0.00
Program Income Received:	\$0.00	\$0.00
Total Funds Expended:	\$55,085.06	\$254,341.07
New Jersey Department of Community Affairs	\$55,085.06	\$254,341.07
Match Contributed:	\$0.00	\$0.00

## **Accomplishments Performance Measures**

	This Report Period	Cumulative Actual Total / Expected		
	Total		Total	
# of Public Facilities		0	0/0	
# of Non-business Organizations benefitting		0	0/33	

### LMI%:

### **Activity Description:**

Financial assistance will be made available to local governments where Community Disaster Loans are unavailable or insufficient to allow for the continuation of critical/essential public services.

## **Location Description:**

Counties: Atlantic, Bergen, Cape May, Essex, Hudson, Middlesex, Monmouth, Ocean, and Union

### **Activity Progress Narrative:**

In 2013, the DCA-LGS allocated \$44,918,903 of the \$60,000,000 allocation from the Round 1 awards, funded with Tranche 1 (R1) funds, leaving a balance of balance of \$15,081,097. Of that balance \$7,778,626 was awarded and disbursed to Atlantic City and Sea Bright for Round 2 awards issued in 2014.

This is a general activity category. As the projects are awarded, the budgets are transferred to the individual subrecipient activity.

Activity Location: Address	City	State	Zip	Status / Accept Visible on PDF?
No Activity Locations Found				
Other Funding Sources Budget Match Sources	ted - Detail		A	mount
No Other Match Funding Sources Found				
Other Funding Sources			Amou	nt
No Other Funding Sources Found				
Activity Supporting Documents Activity Supporting Documents: None	s:			
Grantee Activity Number: EPS-DCA-UN-R1B-SEA BRIGHT		Activity Title: PUBLIC SERVICES UN R1B SEA BRIGHT		

Activity Category: Public services

Project Number: S01GovEntR1

Activity Status: Under Way

**Project Title:** Support For Governmental Entities

# Projected Start Date: 05/13/2013

### National Objective: Urgent Need

**Responsible Organization:** SEA BRIGHT

Benefit Type: Area Benefit (Census)

Area benefit (census)		
Overall	Jan 1 thru Mar 31, 2015	To Date
Total Projected Budget from All Sources:	N/A	\$1,002,827.00
Total Budget:	\$0.00	\$1,002,827.00
Total Obligated:	\$0.00	\$1,002,827.00
Total Funds Drawdown	\$1,002,827.00	\$1,002,827.00
Program Funds Drawdown:	\$1,002,827.00	\$1,002,827.00
Program Income Drawdown:	\$0.00	\$0.00
Program Income Received:	\$0.00	\$0.00
Total Funds Expended:	\$1,002,827.00	\$1,002,827.00
SEA BRIGHT	\$1,002,827.00	\$1,002,827.00
Match Contributed:	\$0.00	\$0.00

**Projected End Date:** 

**Completed Activity Actual End Date:** 

05/12/2015

02/25/2015

Accomplishments	Performance	Measures
-----------------	-------------	----------

	This Report Period	Cumula	Cumulative Actual Total / Expected		
	Total		Tot	al	
# of Non-business Organizations benefitting		1			1/1
Beneficiaries Performance Measures					
		Beneficiaries -	Area Bene	fit / Census	Method
		Low	Mod	Total Lov	v/Mod%
# of Persons		329	226	1,825	30.41

LMI%: 30.41

## **Activity Description:**

Financial Assistance will be made available to local governments where Community Disaster Loans are unavailable or insufficient to allow for the continuation of critical/essential public services.

## **Location Description:**

SEA BRIGHT, MONMOUTH COUNTY.

## Activity Progress Narrative:

The Borough of Sea Bright received 100% of its award allocation to address the impacts of Sandy on the community. This activity is complete.

## **Activity Location:**

Address	City	State	Zip	Status / Accept Visible on PDF?
No Activity Locations Found				
Other Funding Sources Budg Match Sources	geted - Detail		A	Amount
No Other Match Funding Sources Foun	d			
Other Funding Sources			Amou	unt
No Other Funding Sources Found				
Activity Supporting Docume	ents:			

**Activity Supporting Documents:** None

# Grantee Activity Number: FEMA MATCH-OMB-DEBRIS REMOVAL-UN-R1

**Activity Category:** Debris removal

**Project Number:** S01GovEntR1

**Projected Start Date:** 05/13/2013

National Objective: Urgent Need

**Responsible Organization:** Department of Treasury

Benefit Type: Area Benefit (Census)

## Overal

Total P Total B Total O Total F Pro Pro Progra

Activity Title: FEMA MATCH OMB DEBRIS REMOVAL UN R1

**Activity Status:** Under Way

**Project Title:** Support For Governmental Entities

**Projected End Date:** 05/12/2015

all	Jan 1 thru Mar 31, 2015	To Date
Projected Budget from All Sources:	N/A	\$14,850,878.94
Budget:	(\$2,400,120.75)	\$14,850,878.94
Obligated:	(\$2,400,120.75)	\$14,850,878.94
Funds Drawdown	\$0.00	\$14,850,878.94
rogram Funds Drawdown:	\$0.00	\$14,850,878.94
rogram Income Drawdown:	\$0.00	\$0.00
am Income Received:	\$0.00	\$0.00

Total Funds Expended:	\$0.00	\$14,850,878.94
Department of Treasury	\$0.00	\$14,850,878.94
Match Contributed:	\$0.00	\$0.00

**Accomplishments Performance Measures** 

	This Report Period	Cumulative Actual Total	/ Expected
	Total	Total	
# of Properties		0	9/9
# of Businesses		0	0/0

LMI%: 29.19

## **Activity Description:**

This program will provide critical funding support to eligible applicants (State agencies and local government entities) for some, or all, of the FEMA required non-federal match for FEMA eligible and funded programs (FEMA Public Assistance (PA) and other FEMA funded recovery programs). Eligible FEMA Category A Debris Removal activities provide a public service to the communities affected by Superstorm Sandy; the match provides funding for an unmet need based on cost share for work performed to remove various debris and vegetation from sites under state agency jurisdictions.

### **Location Description:**

9 MOST IMPACTED COUNTIES.

## **Activity Progress Narrative:**

During the first quarter, the team continued to review project worksheets for the FEMA Match category of debris removal. Since none of the projects reached close out during this quarter, no funds were approved or expended.

Activity Location: Address	City	State	Zip	Status / Accept Visible on PDF?
No Activity Locations Found				
Other Funding Sources Budg Match Sources	jeted - Detail		A	Imount
No Other Match Funding Sources Found	i			
Other Funding Sources			Amou	int
No Other Funding Sources Found				
Activity Supporting Docume Activity Supporting Documents: None	nts:			

Grantee Activity Number: FEMA MATCH-OMB-R1-PD-UN

Activity Category: Public services

Project Number: S01GovEntR1

Projected Start Date: 05/13/2013

National Objective: Urgent Need

**Responsible Organization:** Department of Treasury

Benefit Type: Area Benefit (Census) Activity Title: FEMA PRGM DELIVERY COSTS R1

Activity Status: Under Way

Project Title: Support For Governmental Entities

Projected End Date: 05/12/2015

Overall	Jan 1 thru Mar 31, 2015	To Date
Total Projected Budget from All Sources:	N/A	\$284,389.96
Total Budget:	\$284,833.13	\$284,389.96
Total Obligated:	\$284,833.13	\$284,833.13
Total Funds Drawdown	\$183,314.80	\$284,389.96
Program Funds Drawdown:	\$183,314.80	\$284,389.96
Program Income Drawdown:	\$0.00	\$0.00
Program Income Received:	\$0.00	\$0.00
Total Funds Expended:	\$193,258.60	\$284,389.96
Department of Treasury	\$193,258.60	\$284,389.96
Match Contributed:	\$0.00	\$0.00

LMI%:

## **Activity Description:**

This program will provide critical funding support to eligible applicants (State agencies and local government entities) for some, or all, of the FEMA required non-federal match for FEMA eligible and funded programs (FEMA Public Assistance (PA) and other FEMA funded recovery programs). Eligible activities provide a public service to the communities affected by Superstorm Sandy; the match provides funding for an unmet need based on cost share. The managerial functions of the program, from reviewing eligibility, requesting funds, and communicating with applicants and the subrecipient are covered under this code.

## **Location Description:**

9 MOST IMPACTED COUNTIES.

## **Activity Progress Narrative:**

During the first quarter, funds were expended in program delivery for processing payments and reporting.

Activity Location: Address	City	State	Zip	Status / Accept Visible on PDF?
No Activity Locations Found				
Other Funding Sources Bo Match Sources	udgeted - Detail		A	mount
No Other Match Funding Sources Fo	bund			
Other Funding Sources			Amou	nt
No Other Funding Sources Found				
Activity Supporting Docum Activity Supporting Documents: None				

<b>Grantee Activity</b>	Number:
FEMA Match-OMB-	R1-RECON/REHAB-UN

Activity Category: Rehabilitation/reconstruction of public facilities

Project Number: S01GovEntR1

Projected Start Date: 05/13/2013

National Objective: Urgent Need

**Responsible Organization:** Department of Treasury

Benefit Type: Area Benefit (Census)

Overall Total Projected Budget from All Sources: Total Budget: Activity Title: FEMA MATCH OMB R1 RECON/REHAB UN

Activity Status: Cancelled

Project Title: Support For Governmental Entities

Projected End Date: 05/12/2015

Jan 1 thru Mar 31, 2015	To Date
N/A	\$0.00
\$0.00	\$0.00

## Disaster Recovery Grant Reporting System (DRGR)

Total Obligated:	\$0.00	\$0.00
Total Funds Drawdown	\$0.00	\$0.00
Program Funds Drawdown:	\$0.00	\$0.00
Program Income Drawdown:	\$0.00	\$0.00
Program Income Received:	\$0.00	\$0.00
Total Funds Expended:	\$0.00	\$0.00
Department of Treasury	\$0.00	\$0.00
Match Contributed:	\$0.00	\$0.00

**Accomplishments Performance Measures** 

	This Report Period	C	Cumulative Actual Total / Expected
	Total		Total
# of Public Facilities		0	0/75
# of Elevated Structures		0	0/5

## LMI%: 28.86

## **Activity Description:**

This program will provide critical funding support to eligible applicants (State agencies and local government entities) for some, or all, of the FEMA required non-federal match for FEMA eligible and funded programs (FEMA Public Assistance (PA) and other FEMA funded recovery programs). Eligible FEMA Cat. C-G permanent work includes activities in the communities affected by Superstorm Sandy; the match provide program provides funding for an unmet need based on cost share. The Cat. C-G activities provide assistance where there is an unmet need or LMI population, and includes work on increasing infrastructure resilience and repairing damaged public facilities such as public utilities, roadways and parks.

### **Location Description:**

9 MOST IMPACTED COUNTIES.

## **Activity Progress Narrative:**

This activity has been moved to Round 2.

## **Activity Location:** Status / Accept Visible Address City State Zip on PDF? No Activity Locations Found **Other Funding Sources Budgeted - Detail** Match Sources Amount No Other Match Funding Sources Found **Other Funding Sources** Amount No Other Funding Sources Found **Activity Supporting Documents:**

Activity Supporting Documents:

None

Grantee Activity Number: FEMA MATCH-OMB-UN-R1

Activity Category: Public services

Project Number: S01GovEntR1

Projected Start Date: 05/13/2013

National Objective: Urgent Need

Responsible Organization: Department of Treasury

Benefit Type: Direct Benefit (Persons) Activity Title: FEMA MATCH OMB UN R1

Activity Status: Under Way

Project Title: Support For Governmental Entities

Projected End Date: 05/12/2015

Overall	Jan 1 thru Mar 31, 2015	To Date
Total Projected Budget from All Sources:	N/A	\$8,550,801.64
Total Budget:	(\$24,198,198.67)	\$8,550,801.64
Total Obligated:	(\$24,198,198.67)	\$8,550,801.64
Total Funds Drawdown	\$227,824.25	\$8,550,801.64
Program Funds Drawdown:	\$227,824.25	\$8,550,801.64
Program Income Drawdown:	\$0.00	\$0.00
Program Income Received:	\$0.00	\$0.00
Total Funds Expended:	\$227,824.25	\$8,550,801.64
Department of Treasury	\$227,824.25	\$8,550,801.64
Match Contributed:	\$0.00	\$0.00

Accomplishments Performance Measures							
	This R	eport Period	l i	Cum	ulative Actu	al Total / Expe	cted
		Total			т	otal	
# of Non-business Organizations benefitting				8			42/34
Beneficiaries Performance Measures							
	This Re	eport Period		Cumula	ative Actual	Total / Expect	ed
	Low	Mod	Total	Low	Mod	Total Low	/Mod%
# of Persons	0	0	0	0/0	0/15,000	0/15,000	0

FEMA Match – ONA – "Other Needs Assistance" is a FEMA Individual Assistance program that provides basic services to individuals impacted by disasters. The program is subject to a non-federal cost share. The cost share is provided through the NJ Department of Treasury, Office of Budget and Management.

## **Location Description:**

All disaster declared counties.

## **Activity Progress Narrative:**

During the first quarter 2015, \$227,824.25 was processed to cover the match for eight FEMA-funded projects for emergency services.

Activity Location: Address	City	State	Zip	Status / Accept Visible on PDF?
No Activity Locations Found				
Other Funding Sources Budgete Match Sources	d - Detail		А	mount
No Other Match Funding Sources Found				
Other Funding Sources			Amou	unt
No Other Funding Sources Found				
Activity Supporting Documents: Activity Supporting Documents: None				

Grantee Activity Number: USD-DCA-LMI-R1

Activity Category: Clearance and Demolition

Project Number: S01GovEntR1

Projected Start Date: 05/13/2013

National Objective:

Activity Title: HOUSING UNSAFE STRUCTURE DEMO PROG DCA LMI R1

Activity Status: Under Way

Project Title: Support For Governmental Entities

Projected End Date: 05/12/2015

## Low/Mod

## Responsible Organization:

New Jersey Department of Community Affairs

### Benefit Type: Area Benefit (Census)

Overall	Jan 1 thru Mar 31, 2015	To Date
Total Projected Budget from All Sources:	N/A	\$75,772.78
Total Budget:	(\$2,000,000.00)	\$75,772.78
Total Obligated:	(\$2,000,000.00)	\$250,000.00
Total Funds Drawdown	\$9,151.26	\$75,772.78
Program Funds Drawdown:	\$9,151.26	\$75,772.78
Program Income Drawdown:	\$0.00	\$0.00
Program Income Received:	\$0.00	\$0.00
Total Funds Expended:	\$9,350.14	\$75,772.78
New Jersey Department of Community Affairs	\$9,350.14	\$75,772.78
Match Contributed:	\$0.00	\$0.00

## Accomplishments Performance Measures

	This Report Period	Cumulative Actual Total	/ Expected
	Total	Total	
# of Properties		0	0/6

### LMI%:

## **Activity Description:**

Numerous homes were knocked off their foundations, were left in a state of dilapidation or disrepair, or were made a fire hazard or danger to public health or welfare. This program will provide funding to identify unsafe structures, damaged by Superstorm Sandy, in need of demolition; to demolish unsafe structures; to remove debris; and, to perform any additional activities or address other costs ancillary or related to demolitions.

## **Location Description:**

Sandy impacted counties

## **Activity Progress Narrative:**

In the first quarter, the title searches for 604 properties have been requested, received, and are being reviewed. Homeowner consent letters were sent to 21 property owners.

Activity Location: Address	City	State	Zip Status / Accept Visibl on PDF?	
No Activity Locations Found				
Other Funding Sources Budgeted - D Match Sources	etail		Amount	
No Other Match Funding Sources Found				
Other Funding Sources			Amount	
No Other Funding Sources Found				
Activity Supporting Documents: Activity Supporting Documents: None				

### Grantee Activity Number: USD-DCA-UN-R1

Activity Category: Clearance and Demolition

Project Number: S01GovEntR1 Activity Title: HOUSING UNSAFE STRUCTURE DEMO PROG DCA UN R1

### Activity Status: Under Way

Project Title: Support For Governmental Entities

# Projected Start Date: 05/13/2013

### National Objective: Urgent Need

Responsible Organization: New Jersey Department of Community Affairs

### Benefit Type: Area Benefit (Census)

Area Benefit (Census)

Overall	Jan 1 thru Mar 31, 2015	To Date
Total Projected Budget from All Sources:	N/A	\$78,480.19
Total Budget:	(\$12,000,000.00)	\$78,480.19
Total Obligated:	(\$12,000,000.00)	\$750,000.00
Total Funds Drawdown	\$20,145.81	\$78,480.19
Program Funds Drawdown:	\$20,145.81	\$78,480.19
Program Income Drawdown:	\$0.00	\$0.00
Program Income Received:	\$0.00	\$0.00
Total Funds Expended:	(\$213,358.69)	\$78,480.19
New Jersey Department of Community Affairs	(\$213,358.69)	\$78,480.19
Match Contributed:	\$0.00	\$0.00

Projected End Date:

**Completed Activity Actual End Date:** 

05/12/2015

## **Accomplishments Performance Measures**

	This Report Period	Cumulative Actual Total / Expected		
	Total	т	otal	
# of Properties		0	0/18	

## LMI%:

## **Activity Description:**

Numerous homes were knocked off their foundations, were left in a state of dilapidation or disrepair, or were made a fire hazard or danger to public health or welfare. This program will provide funding to identify unsafe structures, damaged by Superstorm Sandy, in need of demolition; to demolish unsafe structures; to remove debris; and, to perform any additional activities or address other costs ancillary or related to demolitions.

## **Location Description:**

Sandy impacted counties.

### **Activity Progress Narrative:**

In the first quarter, the program contracted for and received title searches for 604 properties which are currently under review. Homeowner consent letters were sent to 21 property owners.

Activity Location:				
Address	City	State	Zip	Status / Accept Visible
No Activity Locations Found				PDF?
Other Funding Sources Bu Match Sources	ıdgeted - Detail		Δ	Imount
No Other Match Funding Sources Fo	und			
Other Funding Sources			Αποι	int
No Other Funding Sources Found				
Activity Supporting Docur Activity Supporting Documents: None				

Project # / Project Title: S01GovEntR2 / Support For Governmental Entities

Grantee Activity Number: CODE-DCA-LMI-R2	Activity Title: CODE ENFORCEMENT LMI R2
Activity Category: Code enforcement	Activity Status: Under Way
Project Number: S01GovEntR2	Project Title: Support For Governmental Entities
Projected Start Date: 07/29/2014	Projected End Date: 07/28/2016
National Objective: Low/Mod	Completed Activity Actual End Date:
Responsible Organization:	

New Jersey Department of Community Affairs

Benefit Type: Area Benefit (Census)

Overall	Jan 1 thru Mar 31, 2015	To Date
Total Projected Budget from All Sources:	N/A	\$312,500.00
Total Budget:	\$312,500.00	\$312,500.00
Total Obligated:	\$312,500.00	\$312,500.00
Total Funds Drawdown	\$18,263.02	\$18,263.02
Program Funds Drawdown:	\$18,263.02	\$18,263.02
Program Income Drawdown:	\$0.00	\$0.00
Program Income Received:	\$0.00	\$0.00
Total Funds Expended:	\$27,957.24	\$27,957.24
New Jersey Department of Community Affairs	\$27,957.24	\$27,957.24
Match Contributed:	\$0.00	\$0.00

Accomplishments Performance Measures			
	This Report Period	Cumulative Actual Total / Expected	
	Total	Total	
# of Building Inspections	10	01 101/1,27	75

LMI%:

## **Activity Description:**

Ensuring that homes are built safer and up to code is necessary to effectively repair and rebuild New Jersey's housing sector. Funds will support home necessary inspections and related activities. In some cases, a home may require more than one inspection.

## **Location Description:**

NINE SANDY-IMPACTED COUNTIES.

## **Activity Progress Narrative:**

Quarterly Report reflects totals of inspections performed by the DCA's Toms River Codes Office for the town of Keansburg. Total number of inspections was 101 utilizing round 2 funds.

Activity Location: Address	City	State	Zip	Status / Accept Visible on PDF?
No Activity Locations Found				
Other Funding Sources Bu Match Sources	dgeted - Detail		A	mount
No Other Match Funding Sources Fo	und			
Other Funding Sources			Amou	nt
No Other Funding Sources Found				
Activity Supporting Docum Activity Supporting Documents:	ients:			

None

\$0.00

Grantee Activity Number: CODE-DCA-UN-R2	Activity Title: CODE ENFORCEMENT R2		
Activity Category: Code enforcement	Activity Status: Under Way		
Project Number: S01GovEntR2	Project Title: Support For Governmental Entities		
Projected Start Date: 07/29/2014	Projected End Date: 07/28/2016		
National Objective: Urgent Need	Completed Activity Actual End Date:		
Responsible Organization: New Jersey Department of Community Affairs			
Benefit Type: Area Benefit (Census)			
Overall	Jan 1 thru Mar 31, 2015	To Date	
Total Projected Budget from All Sources:	N/A	\$937,500.00	
Total Budget:	\$937,500.00	\$937,500.00	
Total Obligated:	\$937,500.00	\$937,500.00	
Total Funds Drawdown	\$66,794.80	\$66,794.80	
Program Funds Drawdown:	\$66,794.80	\$66,794.80	
Program Income Drawdown:	\$0.00	\$0.00	
Program Income Received:	\$0.00	\$0.00	
Total Funds Expended:	\$101,127.79	\$101,127.79	
New Jersey Department of Community Affairs	\$101,127.79	\$101,127.79	

Accomplishments Performance Measures

	This Report Period	Cumulative Actual Total / Expected
	Total	Total
# of Building Inspections	2,52	3 2,523/23,646

\$0.00

LMI%:

### **Activity Description:**

Match Contributed:

Ensuring that homes are built safer and up to code is necessary to effectively repair and rebuild New Jersey's housing sector. Funds will support home necessary inspections and related activities. In some cases, a home may require more than one inspection.

## **Location Description:**

NINE SANDY-IMPACTED COUNTIES.

## **Activity Progress Narrative:**

Spending reflects totals for inspections performed out of the DCA's Toms River code office during the first quarter of 2015. The following towns were assisted: Seaside Heights 116, Mantoloking 84, Manasquan 42, Union Beach 348, Brick 605, Lavallette 607, Point Pleasant Borough 3, Toms River 30, Point Pleasant Beach 63, Little Egg Harbor 625.

Activity Location:				
Address	City	State	Zip	Status / Accept Visible on PDF?
No Activity Locations Found				
Other Funding Sources B Match Sources	udgeted - Detail		Ar	nount
No Other Match Funding Sources F	ound			
Other Funding Sources			Amour	ıt
No Other Funding Sources Found				

### Activity Supporting Documents: Activity Supporting Documents:

https://drgr.hud.gov/DRGRWeb/qpr.do? url=report.do&submit=Landing& submit=View... 4/30/2015

None

Grantee Activity Number: CODE-ZONING SUPPORT-DCA-0513-LMI-R2 Activity Category:		
Activity Category:	Activity Title: ZONING SUPPORT DCA W.WILDWOOD BORO LMI R2	
Public services	Activity Status: Under Way	
Project Number: S01GovEntR2	Project Title: Support For Governmental Entities	
Projected Start Date:	Projected End Date:	
07/29/2014	07/28/2016	
National Objective: Low/Mod	Completed Activity Actual End Date:	
Responsible Organization: WEST WILDWOOD BOROUGH		
Benefit Type: Area Benefit (Census)		
Overall	Jan 1 thru Mar 31, 2015	To Da
Total Projected Budget from All Sources:	N/A	\$4,000.0
Total Budget:	\$4,000.00	\$4,000.0
Total Obligated: Total Funds Drawdown	\$4,000.00 \$0.00	\$4,000.0 \$0.0
Program Funds Drawdown:	\$0.00	\$0.0
Program Income Drawdown:	\$0.00	\$0.0
Program Income Received:	\$0.00	\$0.0
Total Funds Expended:	\$0.00	\$0.0
WEST WILDWOOD BOROUGH	\$0.00	\$0.0
Match Contributed:	\$0.00	\$0.0
Accomplishments Performance Measures	his Report Period Cumulative Actual 1 Total Tota	
# of Non-business Organizations benefitting	0	0/
LMI%: 65.95		
Activity Description:		
Activity Description: Ensuring that homes are built safer and up to code is necessary to effectively r necessary inspections and related activities. In some cases, a home may requ		upport home
Ensuring that homes are built safer and up to code is necessary to effectively r necessary inspections and related activities. In some cases, a home may requ		upport home
		upport home
Ensuring that homes are built safer and up to code is necessary to effectively r necessary inspections and related activities. In some cases, a home may requ Location Description:		upport home
Ensuring that homes are built safer and up to code is necessary to effectively r necessary inspections and related activities. In some cases, a home may requ Location Description: CAPE MAY COUNTY.	ire more than one inspection.	
Ensuring that homes are built safer and up to code is necessary to effectively of necessary inspections and related activities. In some cases, a home may requinate the same cases are the maximum of the same cases are the same cases are the same cases. A none may requinate the same cases are the same cases are the same cases are the same cases are the same cases. A none may requinate cases are the same cases are the same cases are the same cases are the same cases. A none may requinate cases are the same cases are the same cases are the same cases. The same cases are the same cases are the same cases are the same cases. A none may require the same cases are the same cases are the same cases. A none may require the same cases are the same cases. The same cases are the same cases are the same cases. The same cases are the same cases are the same cases. The same cases are the same cases are the same cases. The same cases are the same cases are the same cases. The same cases are the same cases are the same cases. The same cases are the same cases are the same cases. The same cases are the same cases are the same cases. The same cases are the same cases are the same cases. The same cases are the same cases are the same cases. The same cases are the same cases are the same cases are the same cases. The same cases are the same cases are the same cases are the same cases. The same cases are the same cases are the same cases are the same cases. The same cases are the same cases ar	ire more than one inspection.	ted grant funds as c
Ensuring that homes are built safer and up to code is necessary to effectively of necessary inspections and related activities. In some cases, a home may requinate the same comparison of the same comparison	ire more than one inspection.	ted grant funds as c tus / Accept Visib on
Ensuring that homes are built safer and up to code is necessary to effectively of necessary inspections and related activities. In some cases, a home may requinate the comparison of the compar	ire more than one inspection.	ted grant funds as c tus / Accept Visib on
Ensuring that homes are built safer and up to code is necessary to effectively of necessary inspections and related activities. In some cases, a home may requinate the same cases and the same cases are provided as a same case of the same cases are provided as a same case of the same cases. The same cases are provided as a same case of the same cases are provided as a same case of the same cases. The same cases of the same cases. The same cases of the same cases. The same cases of the same cases. The same cases of the same cases. The same cases of the same cases. The same cases of the same cases of the same cases of the same cases of the same cases. The same cases of the same cases of the same cases of the same cases of the same cases. The same cases of the same cases of the same cases of the same cases. The same cases of the same cases of the same cases of the same cases. The same cases of the same cases of the same cases of the same cases of the same cases. The same cases of the same cases of the same cases of the same cases. The same cases of the same cases of the same cases of the same cases of the same cases. The same cases of the same cases	ire more than one inspection.	ted grant funds as o
Ensuring that homes are built safer and up to code is necessary to effectively of necessary inspections and related activities. In some cases, a home may requinate the component of the componen	ire more than one inspection.	ted grant funds as c tus / Accept Visib on PDF?

## **Other Funding Sources**

No Other Funding Sources Found

Amount

### **Activity Supporting Documents:**

Activity Supporting Documents: None

### Grantee Activity Number: CODE-ZONING SUPPORT-DCA-1319-UN-R2

Activity Category: Public services

Project Number: S01GovEntR2

Projected Start Date: 07/29/2014

National Objective: Low/Mod

**Responsible Organization:** HIGHLANDS BOROUGH

Benefit Type: Area Benefit (Census) Activity Title: ZONING SUPPORT DCA HIGHLANDS BORO UN R2

Activity Status: Under Way

Project Title: Support For Governmental Entities

Projected End Date: 07/28/2016

**Completed Activity Actual End Date:** 

Overall	Jan 1 thru Mar 31, 2015	To Date
Total Projected Budget from All Sources:	N/A	\$10,000.00
Total Budget:	\$10,000.00	\$10,000.00
Total Obligated:	\$10,000.00	\$10,000.00
Total Funds Drawdown	\$0.00	\$0.00
Program Funds Drawdown:	\$0.00	\$0.00
Program Income Drawdown:	\$0.00	\$0.00
Program Income Received:	\$0.00	\$0.00
Total Funds Expended:	\$0.00	\$0.00
HIGHLANDS BOROUGH	\$0.00	\$0.00
Match Contributed:	\$0.00	\$0.00

# Accomplishments Performance Measures This Report Period Total Total Total Total Total Total

LMI%: 46.47

## **Activity Description:**

Ensuring that homes are built safer and up to code is necessary to effectively repair and rebuild New Jersey's housing sector. Funds will support home necessary inspections and related activities. In some cases, a home may require more than one inspection.

### **Location Description:**

MONMOUTH COUNTY.

## **Activity Progress Narrative:**

Highlands Borough requested \$28,220 to cover salaries, benefits, contract personnel, professional services, travel, and telephone equipment.

As of the first quarter 2015, the Borough had not yet utilized any of its committed grant funds.

Activity Location: Address	City	State	Zip	Status / Accept Visible on PDF?
No Activity Locations Found				
Other Funding Sources Bug Match Sources	dgeted - Detail		А	mount
No Other Match Funding Sources Fou	ind			
Other Funding Sources			Amou	int

No Other Funding Sources Found

### **Activity Supporting Documents:**

Activity Supporting Documents: None

### Grantee Activity Number: CODE-ZONING SUPPORT-DCA-1323-LMI-R2

Activity Category: Public services

Project Number: S01GovEntR2

Projected Start Date: 07/29/2014

National Objective: Low/Mod

**Responsible Organization:** KEANSBURG BOROUGH

Benefit Type: Area Benefit (Census) Activity Title: ZONING SUPPORT DCA KEANSBURG BORO LMI R2

Activity Status: Under Way

Project Title: Support For Governmental Entities

Projected End Date: 07/28/2016

**Completed Activity Actual End Date:** 

Overall	Jan 1 thru Mar 31, 2015	To Date
Total Projected Budget from All Sources:	N/A	\$35,000.00
Total Budget:	\$35,000.00	\$35,000.00
Total Obligated:	\$35,000.00	\$35,000.00
Total Funds Drawdown	\$0.00	\$0.00
Program Funds Drawdown:	\$0.00	\$0.00
Program Income Drawdown:	\$0.00	\$0.00
Program Income Received:	\$0.00	\$0.00
Total Funds Expended:	\$0.00	\$0.00
KEANSBURG BOROUGH	\$0.00	\$0.00
Match Contributed:	\$0.00	\$0.00

## **Accomplishments Performance Measures**

	This Report Period	Cumulative A	ctual Total / Expected
	Total		Total
# of Non-business Organizations benefitting		0	0/1

LMI%: 57.91

## **Activity Description:**

Ensuring that homes are built safer and up to code is necessary to effectively repair and rebuild New Jersey's housing sector. Funds will support home necessary inspections and related activities. In some cases, a home may require more than one inspection.

## **Location Description:**

MONMOUTH COUNTY.

### **Activity Progress Narrative:**

Keansburg Borough requested \$60,000 to fund an additional five hours per week of staff time toward review of Sandy related projects. The Grant will also fund the purchase equipment to digitize the construction plans being submitted.

As of the first quarter 2015, the Borough has submitted an invoice requesting reimbursements totaling \$11,455.83, leaving a remaining balance of \$48,544.17 to be expended by May 2015.

Activity Location:				
Address No Activity Locations Found	City	State	Zip	Status / Accept Visible on PDF?
Other Funding Sources Budg	eted - Detail			mount

https://drgr.hud.gov/DRGRWeb/qpr.do? url=report.do&submit=Landing& submit=View... 4/30/2015

No Other Match Funding Sources Found

### **Other Funding Sources**

No Other Funding Sources Found

### Activity Supporting Documents: Activity Supporting Documents:

None

Grantee Activity Number: CODE-ZONING SUPPORT-DCA-1325-UN-R2

Activity Category: Public services

Project Number: S01GovEntR2

Projected Start Date: 07/29/2014

National Objective: Urgent Need

Responsible Organization: LITTLE SILVER BOROUGH

Benefit Type: Area Benefit (Census) Activity Title: ZONING SUPPORT DCA LITTLE SILVER BORO UN R2

Activity Status: Under Way

Project Title: Support For Governmental Entities

Projected End Date: 07/28/2016

**Completed Activity Actual End Date:** 

Overall	Jan 1 thru Mar 31, 2015	To Date
Total Projected Budget from All Sources:	N/A	\$10,000.00
Total Budget:	\$10,000.00	\$10,000.00
Total Obligated:	\$10,000.00	\$10,000.00
Total Funds Drawdown	\$0.00	\$0.00
Program Funds Drawdown:	\$0.00	\$0.00
Program Income Drawdown:	\$0.00	\$0.00
Program Income Received:	\$0.00	\$0.00
Total Funds Expended:	\$0.00	\$0.00
LITTLE SILVER BOROUGH	\$0.00	\$0.00
Match Contributed:	\$0.00	\$0.00

	This Report Period Cumulative Actual Total		I / Expected
	Total	Total	
# of Non-business Organizations benefitting		0	0/1

LMI%: 13.95

### **Activity Description:**

Ensuring that homes are built safer and up to code is necessary to effectively repair and rebuild New Jersey's housing sector. Funds will support home necessary inspections and related activities. In some cases, a home may require more than one inspection.

## **Location Description:**

MONMOUTH COUNTY.

### **Activity Progress Narrative:**

Little Silver Borough requested \$13,250.00 to fund the hiring of additional staff in the Zoning office to help alleviate back up that has occurred do to the number of homes damaged from Superstorm Sandy.

As of the first quarter 2015, the Borough has requested reimbursements totaling \$1,453 for salary and benefit expenses for processing, leaving a remaining balance of \$11,797 to be expended by May 2015.

Activity Location:				
Address	City	State	Zip	Status / Accept Visible on PDF?

No Activity Locations Found

https://drgr.hud.gov/DRGRWeb/qpr.do? url=report.do&submit=Landing& submit=View... 4/30/2015

Amount

## **Other Funding Sources Budgeted - Detail** Match Sources

No Other Match Funding Sources Found

## **Other Funding Sources**

No Other Funding Sources Found

## **Activity Supporting Documents:**

Activity Supporting Documents: None

Grantee Activity Number: CODE-ZONING SUPPORT-DCA-1342-UN-R2

Activity Category: Public services

**Project Number:** S01GovEntR2

Projected Start Date: 07/29/2014

National Objective: Urgent Need

Responsible Organization: SEA BRIGHT BOROUGH

Benefit Type: Area Benefit (Census) Activity Title: ZONING SUPPORT DCA SEA BRIGHT BORO UN R2

Activity Status: Under Wav

**Project Title:** Support For Governmental Entities

Projected End Date: 07/28/2016

**Completed Activity Actual End Date:** 

Overall	Jan 1 thru Mar 31, 2015	To Date
Total Projected Budget from All Sources:	N/A	\$14,254.00
Total Budget:	\$14,254.00	\$14,254.00
Total Obligated:	\$14,254.00	\$14,254.00
Total Funds Drawdown	\$0.00	\$0.00
Program Funds Drawdown:	\$0.00	\$0.00
Program Income Drawdown:	\$0.00	\$0.00
Program Income Received:	\$0.00	\$0.00
Total Funds Expended:	\$0.00	\$0.00
SEA BRIGHT BOROUGH	\$0.00	\$0.00
Match Contributed:	\$0.00	\$0.00

Accomplishments Performance Measures			
	This Report Period	Cumulative Actual Total	/ Expected
	Total	Total	
# of Non-business Organizations benefitting		0	0/1

LMI%:

### **Activity Description:**

. . .

...

Ensuring that homes are built safer and up to code is necessary to effectively repair and rebuild New Jersey's housing sector. Funds will support home necessary inspections and related activities. In some cases, a home may require more than one inspection.

## **Location Description:**

MONMOUTH COUNTY.

## **Activity Progress Narrative:**

Sea Bright Borough requested \$60,000 to fund the salaries of two part time employees to help with zoning and land use applications and to upgrade utilities and lighting for staff space.

As of the first quarter 2015, the Borough had not yet submitted any invoices and/or activity reports seeking reimbursements.

## **Activity Location:**

Amount

Amount

Address	City	State	Zip	Status / Accept Visible on PDF?
No Activity Locations Found				
Other Funding Sources Budgete Match Sources	d - Detail		A	mount
No Other Match Funding Sources Found				
Other Funding Sources			Amou	nt
No Other Funding Sources Found				
Activity Supporting Documents: Activity Supporting Documents: None				

Grantee Activity Number: CODE-ZONING SUPPORT-DCA-1350-UN-R2

Activity Category: Public services

Project Number: S01GovEntR2

Projected Start Date: 07/29/2014

National Objective: Urgent Need

Responsible Organization: UNION BEACH BOROUGH

Benefit Type: Area Benefit (Census)

Activity Title: ZONING SUPPORT DCA UNION BEACH BORO UN R2

Activity Status: Under Way

Project Title: Support For Governmental Entities

Projected End Date: 07/28/2016

**Completed Activity Actual End Date:** 

Overall	Jan 1 thru Mar 31, 2015	To Date
Total Projected Budget from All Sources:	N/A	\$21,639.93
Total Budget:	\$21,639.93	\$21,639.93
Total Obligated:	\$21,639.93	\$21,639.93
Total Funds Drawdown	\$0.00	\$0.00
Program Funds Drawdown:	\$0.00	\$0.00
Program Income Drawdown:	\$0.00	\$0.00
Program Income Received:	\$0.00	\$0.00
Total Funds Expended:	\$5,873.61	\$5,873.61
UNION BEACH BOROUGH	\$5,873.61	\$5,873.61
Match Contributed:	\$0.00	\$0.00

LMI%: 31.15

## **Activity Description:**

Ensuring that homes are built safer and up to code is necessary to effectively repair and rebuild New Jersey's housing sector. Funds will support home necessary inspections and related activities. In some cases, a home may require more than one inspection.

## **Location Description:**

MONMOUTH COUNTY.

## **Activity Progress Narrative:**

Union Beach Borough requested \$59,849.12 for a full time Technical Assistant to the Construction/ Zoning Official (TACO) position and a full time IT Technician position to assist with the increased volume in Building/Zoning Permit applications and to install new computer hardware, software and network wiring in loaner office trailers.

Activity Location:				
Address	City	State	Zip	Status / Accept Visible
				on
				PDF?

### Other Funding Sources Budgeted - Detail Match Sources

No Other Match Funding Sources Found

### **Other Funding Sources**

No Other Funding Sources Found

### **Activity Supporting Documents:**

Activity Supporting Documents: None

Grantee Activity Number: CODE-ZONING SUPPORT-DCA-1507-UN-R2

Activity Category: Public services

Project Number: S01GovEntR2

Projected Start Date: 07/29/2014

National Objective: Urgent Need

**Responsible Organization:** BRICK TOWNSHIP

Benefit Type: Area Benefit (Census) Activity Title: ZONING SUPPORT DCA BRICK TWP UN R2

Activity Status: Under Way

Project Title: Support For Governmental Entities

Projected End Date: 07/28/2016

Completed Activity Actual End Date:

Overall	Jan 1 thru Mar 31, 2015	To Date
Total Projected Budget from All Sources:	N/A	\$17,911.37
Total Budget:	\$17,911.37	\$17,911.37
Total Obligated:	\$17,911.37	\$17,911.37
Total Funds Drawdown	\$0.00	\$0.00
Program Funds Drawdown:	\$0.00	\$0.00
Program Income Drawdown:	\$0.00	\$0.00
Program Income Received:	\$0.00	\$0.00
Total Funds Expended:	\$0.00	\$0.00
BRICK TOWNSHIP	\$0.00	\$0.00
Match Contributed:	\$0.00	\$0.00

LMI%: 43.98

## **Activity Description:**

Ensuring that homes are built safer and up to code is necessary to effectively repair and rebuild New Jersey's housing sector. Funds will support home necessary inspections and related activities. In some cases, a home may require more than one inspection.

### **Location Description:**

OCEAN COUNTY.

## **Activity Progress Narrative:**

Brick Township requested \$60,000.00 to fund the hiring, i.e. salaries and benefits, of administrative staff and to extend the hours of existing staff to assist with the scheduling of inspections, increased phone volume and permit review for applicants who are attempting to rebuild after damage received from Super Storm Sandy.

Activity Location:				
Address	City	State	Zip	Status / Accept Visible on PDF?
No Activity Locations Found				

Amount

Amount

Amount

Amount

## Other Funding Sources Budgeted - Detail Match Sources

No Other Match Funding Sources Found

### **Other Funding Sources**

No Other Funding Sources Found

## **Activity Supporting Documents:**

Activity Supporting Documents: None

### Grantee Activity Number: CODE-ZONING SUPPORT-DCA-1508-UN-R2

Activity Category: Public services

Project Number: S01GovEntR2

Projected Start Date: 07/29/2014

National Objective: Urgent Need

Responsible Organization: Toms River

Benefit Type: Area Benefit (Census) Activity Title: ZONING SUPPORT DCA TOMS RIVER TWP UN R2

Activity Status: Under Way

Project Title: Support For Governmental Entities

Projected End Date: 07/28/2016

**Completed Activity Actual End Date:** 

Overall	Jan 1 thru Mar 31, 2015	To Date
Total Projected Budget from All Sources:	N/A	\$9,517.44
Total Budget:	\$9,517.44	\$9,517.44
Total Obligated:	\$9,517.44	\$9,517.44
Total Funds Drawdown	\$0.00	\$0.00
Program Funds Drawdown:	\$0.00	\$0.00
Program Income Drawdown:	\$0.00	\$0.00
Program Income Received:	\$0.00	\$0.00
Total Funds Expended:	\$0.00	\$0.00
Toms River	\$0.00	\$0.00
Match Contributed:	\$0.00	\$0.00

### LMI%: 43.98

## **Activity Description:**

Ensuring that homes are built safer and up to code is necessary to effectively repair and rebuild New Jersey's housing sector. Funds will support home necessary inspections and related activities. In some cases, a home may require more than one inspection.

### **Location Description:**

OCEAN COUNTY.

## **Activity Progress Narrative:**

Toms River Township requested \$60,000.00 to fund the hiring, i.e. salaries and benefits, of an assistant zoning officer and grade level-3 clerk to assist with increased volume in zoning applications.

Activity Location: Address	City	State	Zip	Status / Accept	Visible on PDF?
No Activity Locations Found					PDT:
Other Funding Sources Budgeted - Do Match Sources	etail		А	mount	

No Other Match Funding Sources Found

### **Other Funding Sources**

No Other Funding Sources Found

## **Activity Supporting Documents:**

Activity Supporting Documents: None

Grantee Activity Number: CODE-ZONING SUPPORT-DCA-1516-UN-R2

Activity Category: Public services

**Project Number:** S01GovEntR2

**Projected Start Date:** 07/29/2014

National Objective: Urgent Need

**Responsible Organization:** LAVALLETTE BOROUGH

Benefit Type: Area Benefit (Census)

Overall	Jan 1 thru Mar 31, 2015	To Date
Total Projected Budget from All Sources:	N/A	\$9,258.30
Total Budget:	\$9,258.30	\$9,258.30
Total Obligated:	\$9,258.30	\$9,258.30
Total Funds Drawdown	\$0.00	\$0.00
Program Funds Drawdown:	\$0.00	\$0.00
Program Income Drawdown:	\$0.00	\$0.00
Program Income Received:	\$0.00	\$0.00
Total Funds Expended:	\$0.00	\$0.00
LAVALLETTE BOROUGH	\$0.00	\$0.00
Match Contributed:	\$0.00	\$0.00

LMI%: 43.98

## **Activity Description:**

Ensuring that homes are built safer and up to code is necessary to effectively repair and rebuild New Jersey's housing sector. Funds will support home necessary inspections and related activities. In some cases, a home may require more than one inspection.

## **Location Description:**

OCEAN COUNTY.

## **Activity Progress Narrative:**

Lavallette Borough requested \$50,895.66 to fund the conversion of a part-time position into a full time position and for the hiring of a part-time clerical support staff.

Activity Location: Address	City	State	Zip	Status / Accept Visible on PDF?
No Activity Locations Found				
Other Funding Sources Budgeted Match Sources	ther Funding Sources Budgeted - Detail atch Sources Amount			Amount
No Other Match Funding Sources Found				
Other Funding Sources			Amo	unt

Amount

Activity Title: ZONING SUPPORT DCA LAVALLETTE BORO UN R2

Activity Status:

Project Title:

07/28/2016

**Projected End Date:** 

Support For Governmental Entities

**Completed Activity Actual End Date:** 

Under Way

No Other Funding Sources Found

## **Activity Supporting Documents:**

Activity Supporting Documents: None

Grantee Activity Number: CODE-ZONING SUPPORT-DCA-1517-UN-R2

Activity Category: Public services

Project Number: S01GovEntR2

Projected Start Date: 07/29/2014

National Objective: Urgent Need

Responsible Organization: LITTLE EGG HARBOR TOWNSHIP

Benefit Type: Area Benefit (Census) Activity Title: ZONING SUPPORT DCA LITTLE EGG HARBOR TWP UN R2

Activity Status: Under Way

Project Title: Support For Governmental Entities

Projected End Date: 07/28/2016

**Completed Activity Actual End Date:** 

Overall	Jan 1 thru Mar 31, 2015	To Date
Total Projected Budget from All Sources:	N/A	\$32,559.50
Total Budget:	\$32,559.50	\$32,559.50
Total Obligated:	\$32,559.50	\$32,559.50
Total Funds Drawdown	\$0.00	\$0.00
Program Funds Drawdown:	\$0.00	\$0.00
Program Income Drawdown:	\$0.00	\$0.00
Program Income Received:	\$0.00	\$0.00
Total Funds Expended:	\$0.00	\$0.00
LITTLE EGG HARBOR TOWNSHIP	\$0.00	\$0.00
Match Contributed:	\$0.00	\$0.00

LMI%: 43.98

## **Activity Description:**

Ensuring that homes are built safer and up to code is necessary to effectively repair and rebuild New Jersey's housing sector. Funds will support home necessary inspections and related activities. In some cases, a home may require more than one inspection.

### **Location Description:**

OCEAN COUNTY.

## **Activity Progress Narrative:**

Little Egg Harbor Township requested \$60,000.00 to fund the hiring, i.e. salaries and benefits, of an additional person to work both Zoning & Code Enforcement.

Activity Location: Address	City	State	Zip	Status / Accept Vis on PD	1
No Activity Locations Found					
Other Funding Sources Budget Match Sources	ed - Detail		,	Amount	
No Other Match Funding Sources Found					
Other Funding Sources			Amo	unt	
No Other Funding Sources Found					

## **Activity Supporting Documents:**

Activity Supporting Documents: None

### Grantee Activity Number: CODE-ZONING SUPPORT-DCA-1528-LMI-R2

Activity Category: Public services

Project Number: S01GovEntR2

Projected Start Date: 07/29/2014

National Objective: Low/Mod

Responsible Organization: SEASIDE PARK BOROUGH

Benefit Type: Area Benefit (Census) Activity Title:

ZONING SUPPORT DCA SEASIDE PARK BORO LMI R2

Activity Status: Under Way

Project Title: Support For Governmental Entities

Projected End Date: 07/28/2016

**Completed Activity Actual End Date:** 

Overall	Jan 1 thru Mar 31, 2015	To Date
Total Projected Budget from All Sources:	N/A	\$18,358.45
Total Budget:	\$18,358.45	\$18,358.45
Total Obligated:	\$18,358.45	\$18,358.45
Total Funds Drawdown	\$0.00	\$0.00
Program Funds Drawdown:	\$0.00	\$0.00
Program Income Drawdown:	\$0.00	\$0.00
Program Income Received:	\$0.00	\$0.00
Total Funds Expended:	\$0.00	\$0.00
SEASIDE PARK BOROUGH	\$0.00	\$0.00
Match Contributed:	\$0.00	\$0.00

LMI%: 43.98

## **Activity Description:**

Ensuring that homes are built safer and up to code is necessary to effectively repair and rebuild New Jersey's housing sector. Funds will support home necessary inspections and related activities. In some cases, a home may require more than one inspection.

## **Location Description:**

Ocean County.

## **Activity Progress Narrative:**

Seaside Park Borough requested \$60,000 to fund the salaries of part-time and seasonal employees who support the zoning and code enforcement offices by performing inspections, reviews and responding to resident inquiries, to support the IT system which stores vital information pertaining to permits filed through the Borough Construction Office and to support contract personnel.

Activity Location:				
Address	City	State	Zip	Status / Accept Visible on PDF?
No Activity Locations Found				
Other Funding Sources Bud Match Sources	geted - Detail		Ar	mount
No Other Match Funding Sources Four	nd			
Other Funding Sources			Amou	nt
No Other Funding Sources Found				

## Activity Supporting Documents: Activity Supporting Documents:

None

### Grantee Activity Number: CODE-ZONING SUPPORT-DCA-1531-UN-R2

Activity Category: Public services

Project Number: S01GovEntR2

Projected Start Date: 07/29/2014

National Objective: Urgent Need

**Responsible Organization:** STAFFORD TOWNSHIP

Benefit Type: Area Benefit (Census)

### Activity Title: ZONING SUPPORT DCA STAFFORD TWP UN R2

Activity Status: Under Way

Project Title: Support For Governmental Entities

# Projected End Date: 07/28/2016

**Completed Activity Actual End Date:** 

Overall	Jan 1 thru Mar 31, 2015	To Date
Total Projected Budget from All Sources:	N/A	\$18,000.00
Total Budget:	\$18,000.00	\$18,000.00
Total Obligated:	\$18,000.00	\$18,000.00
Total Funds Drawdown	\$0.00	\$0.00
Program Funds Drawdown:	\$0.00	\$0.00
Program Income Drawdown:	\$0.00	\$0.00
Program Income Received:	\$0.00	\$0.00
Total Funds Expended:	\$0.00	\$0.00
STAFFORD TOWNSHIP	\$0.00	\$0.00
Match Contributed:	\$0.00	\$0.00

## **Accomplishments Performance Measures**

	This Report Period	Cumulative A	ctual Total / Expected
	Total		Total
# of Non-business Organizations benefitting		0	0/1

LMI%: 37.91

## **Activity Description:**

Ensuring that homes are built safer and up to code is necessary to effectively repair and rebuild New Jersey's housing sector. Funds will support home necessary inspections and related activities. In some cases, a home may require more than one inspection.

## **Location Description:**

OCEAN COUNTY.

## **Activity Progress Narrative:**

Stafford Township requested \$58,240.00 to fund the salaries of two part time employees; a zoning code enforcement officer and office clerk.

As of the first quarter 2015, the Township had not yet submitted any invoices and/or activity reports for reimbursement.

Activity Location: Address	City	State	Zip	Status / Accept Visible on PDF?
No Activity Locations Found				
Other Funding Sources Budget Match Sources	ed - Detail		А	mount
No Other Match Funding Sources Found				
Other Funding Sources			Amou	nt
No Other Funding Sources Found				

## **Activity Supporting Documents:**

Activity Supporting Documents: None

Grantee Activity Number: CODE-ZONING SUPPORT-DCA-LMI-R2

Activity Category: Public services

Project Number: S01GovEntR2

Projected Start Date: 07/29/2014

National Objective: Low/Mod

Responsible Organization: New Jersey Department of Community Affairs

Benefit Type: Area Benefit (Census) Activity Title: ZONING LMI R2

Activity Status: Under Way

Project Title: Support For Governmental Entities

Projected End Date: 07/28/2016

**Completed Activity Actual End Date:** 

Overall	Jan 1 thru Mar 31, 2015	To Date
Total Projected Budget from All Sources:	N/A	\$192,641.55
Total Budget:	\$192,641.55	\$192,641.55
Total Obligated:	\$192,641.55	\$192,641.55
Total Funds Drawdown	\$301.43	\$301.43
Program Funds Drawdown:	\$301.43	\$301.43
Program Income Drawdown:	\$0.00	\$0.00
Program Income Received:	\$0.00	\$0.00
Total Funds Expended:	\$295.88	\$295.88
New Jersey Department of Community Affairs	\$295.88	\$295.88
Match Contributed:	\$0.00	\$0.00

Accomplishments Performance Measures			
	This Report Period	Cumulative Actual	Total / Expected
	Total	Tota	al
# of Non-business Organizations benefitting		0	0/1

LMI%:

## **Activity Description:**

Ensuring that homes are built safer and up to code is necessary to effectively repair and rebuild New Jersey's housing sector. Funds will support home necessary inspections and related activities. In some cases, a home may require more than one inspection.

## **Location Description:**

NINE SANDY-IMPACTED COUNTIES

## **Activity Progress Narrative:**

As of the first quarter 2015, three municipalities met the national objective for Low and Moderate Income. All three have signed sub-recipient agreements and are utilizing the majority of their committed funds toward staff augmentation, salaries/ benefits and training, and office equipment. 67 percent of the municipal grantees have submitted reimbursements for grant related activities. 42.4 percent of funds committed have pending reimbursement for expenditures that occurred as of the end of the first quarter 2015. The majority of expended funds were for salaries/ benefits and training. This activity is the general category. The budgets will be shifted to individual applicants when their grant award is signed.

Activity Location: Address	City	State	Zip	Status / Accept Visible on PDF?
No Activity Locations Found				
Other Funding Sources Bug Match Sources	lgeted - Detail		A	mount
No Other Match Funding Sources Fou	nd			
Other Funding Sources			Αποι	int

No Other Funding Sources Found

## **Activity Supporting Documents:**

Activity Supporting Documents: None

Grantee Activity Number: CODE-ZONING SUPPORT-DCA-UN-R2

Activity Category: Public services

Project Number: S01GovEntR2

Projected Start Date: 07/29/2014

National Objective: Urgent Need

Responsible Organization: New Jersey Department of Community Affairs

Benefit Type: Area Benefit (Census) Activity Title: ZONING UN R2

Activity Status: Under Way

**Project Title:** Support For Governmental Entities

Projected End Date: 07/28/2016

**Completed Activity Actual End Date:** 

Overall	Jan 1 thru Mar 31, 2015	To Date
Total Projected Budget from All Sources:	N/A	\$606,859.46
Total Budget:	\$606,859.46	\$606,859.46
Total Obligated:	\$606,859.46	\$606,859.46
Total Funds Drawdown	\$7,079.30	\$7,079.30
Program Funds Drawdown:	\$7,079.30	\$7,079.30
Program Income Drawdown:	\$0.00	\$0.00
Program Income Received:	\$0.00	\$0.00
Total Funds Expended:	\$1,183.49	\$1,183.49
New Jersey Department of Community Affairs	\$1,183.49	\$1,183.49
Match Contributed:	\$0.00	\$0.00

## **Accomplishments Performance Measures**

	This Report Period	Cumulative Actual 1	Total / Expected
	Total	Tota	I
# of Non-business Organizations benefitting		0	0/1

## LMI%:

## **Activity Description:**

Ensuring that homes are built safer and up to code is necessary to effectively repair and rebuild New Jersey's housing sector. Funds will support home necessary inspections and related activities. In some cases, a home may require more than one inspection.

### **Location Description:**

NINE SANDY-IMPACTED COUNTIES.

## **Activity Progress Narrative:**

As of first quarter 2015, ten municipalities met the national objective for urgent need. All ten have signed sub-recipient agreements and are utilizing the majority of their committed funds toward staff augmentation, salaries/ benefits and training. 67 percent of the municipal grantees have submitted reimbursements for grant related activities. 44 percent of funds committed have been expended as of the end of the first quarter 2015. All expended funds to date were for staff salaries and benefits. This activity is the general category. The budgets will be shifted to individual applicants when their grant award is signed.

# Activity Location: Address City State Zip Status / Accept Visible on PDF? No Activity Locations Found Other Funding Sources Budgeted - Detail Match Sources Amount

No Other Match Funding Sources Found

Amount

## **Other Funding Sources**

No Other Funding Sources Found

## **Activity Supporting Documents:**

Activity Supporting Documents: None

Grantee Activity Number: EPS-DCA-LMI-R2

Activity Category: Public services

Project Number: S01GovEntR2

Projected Start Date: 07/29/2014

National Objective: Low/Mod

**Responsible Organization:** Department of Treasury

Benefit Type: Area Benefit (Census) Activity Title: EPS DCA LMI R2

Activity Status: Under Way

Project Title: Support For Governmental Entities

Projected End Date: 07/28/2016

**Completed Activity Actual End Date:** 

Overall	Jan 1 thru Mar 31, 2015	To Date
Total Projected Budget from All Sources:	N/A	\$7,763,277.59
Total Budget:	\$7,763,277.59	\$7,763,277.59
Total Obligated:	\$7,763,277.59	\$7,763,277.59
Total Funds Drawdown	\$0.00	\$0.00
Program Funds Drawdown:	\$0.00	\$0.00
Program Income Drawdown:	\$0.00	\$0.00
Program Income Received:	\$0.00	\$0.00
Total Funds Expended:	\$0.00	\$0.00
Department of Treasury	\$0.00	\$0.00
Match Contributed:	\$0.00	\$0.00

## **Accomplishments Performance Measures**

This Report Period	Cumulative Actual Total / Expected	
Total	Total	
	0	0/2

LMI%:

## **Activity Description:**

Financial assistance will be made available to local governments where Community Disaster Loans are unavailable or insufficient to allow for the continuation of critical/essential public services.

## **Location Description:**

NINE SANDY-IMPACTED COUNTIES.

## **Activity Progress Narrative:**

This activity is the general category. The budgets will be shifted to individual applicants when their grant award is signed.

Activity Location: Address	City	State	Zip	Status / Accept Visible
No Activity Locations Found				PDF?
Other Funding Sources Budg	geted - Detail		Α	mount

No Other Match Funding Sources Found

#### **Other Funding Sources**

No Other Funding Sources Found

#### Activity Supporting Documents: Activity Supporting Documents:

None

Grantee Activity Number: EPS-DCA-LMI-R2-SEASIDE HEIGHTS

Activity Category: Public services

Project Number: S01GovEntR2

Projected Start Date: 07/29/2014

National Objective: Low/Mod

**Responsible Organization:** SEASIDE HEIGHTS

Benefit Type: Area Benefit (Census) Activity Title: PUBLIC SERVICES LMI R2 SEASIDE HEIGHTS

Activity Status: Under Way

**Project Title:** Support For Governmental Entities

Projected End Date: 07/28/2016

**Completed Activity Actual End Date:** 

Overall	Jan 1 thru Mar 31, 2015	To Date
Total Projected Budget from All Sources:	N/A	\$2,905,000.00
Total Budget:	\$2,905,000.00	\$2,905,000.00
Total Obligated:	\$2,905,000.00	\$2,905,000.00
Total Funds Drawdown	\$0.00	\$0.00
Program Funds Drawdown:	\$0.00	\$0.00
Program Income Drawdown:	\$0.00	\$0.00
Program Income Received:	\$0.00	\$0.00
Total Funds Expended:	\$0.00	\$0.00
SEASIDE HEIGHTS	\$0.00	\$0.00
Match Contributed:	\$0.00	\$0.00

**Accomplishments Performance Measures** 

	This Report Period	Cumulative Actual Tot	/ Expected	
	Total	Total		
# of Non-business Organizations benefitting		0	0/2	

LMI%: 58.91

#### **Activity Description:**

Financial Assistance will be made available to local governments where Community Disaster Loans are unavailable or insufficient to allow for the continuation of critical/essential public services.

#### **Location Description:**

SEASIDE HEIGHTS, OCEAN COUNTY.

#### **Activity Progress Narrative:**

Seaside Heights and its residents continue to experience ongoing substantial impact from the effects of Superstorm Sandy. In June 2014, in round 2, Seaside Heights was awarded an Essential Services Grant of \$2,905,000, which will enable the Borough to continue providing services such as public safety, sanitation and public works services to its population, enabling them to progress in their recovery. Seaside Heights has submitted a request for reimbursement of the entire \$2,905,000, which is presently in review.

Activity Location: Address	City	State	Zip	Status / Accept Visible
				on PDF?
No Activity Locations Found				

Amount

# Other Funding Sources Budgeted - Detail Amount Match Sources Amount No Other Match Funding Sources Found Amount Other Funding Sources Amount No Other Funding Sources Found Amount

Activity Supporting Documents:

None

Grantee Activity Number: EPS-DCA-LMI-R2-TOMS RIVER REG BOE

Activity Category: Public services

Project Number: S01GovEntR2

Projected Start Date: 07/29/2014

National Objective: Low/Mod

Responsible Organization: TOMS RIVER BOE

Benefit Type: Area Benefit (Census) Activity Title: PUBLIC SERVICES LMI R2 TOMS RIVER REG BOE

Activity Status: Under Way

Project Title: Support For Governmental Entities

Projected End Date: 07/28/2016

**Completed Activity Actual End Date:** 

Overall	Jan 1 thru Mar 31, 2015	To Date
Total Projected Budget from All Sources:	N/A	\$331,722.41
Total Budget:	\$0.00	\$331,722.41
Total Obligated:	\$0.00	\$331,722.41
Total Funds Drawdown	\$110,682.54	\$221,365.08
Program Funds Drawdown:	\$110,682.54	\$221,365.08
Program Income Drawdown:	\$0.00	\$0.00
Program Income Received:	\$0.00	\$0.00
Total Funds Expended:	\$221,039.87	\$331,722.41
TOMS RIVER BOE	\$221,039.87	\$331,722.41
Match Contributed:	\$0.00	\$0.00

#### **Accomplishments Performance Measures**

	This Report Period	Cumulative Actual	Total / Expected
	Total	Tot	al
# of Non-business Organizations benefitting		1	1/2

LMI%: 56.79

#### **Activity Description:**

FINANCIAL ASSISTANCE PROVIDED TO SCHOOL DISTRICTS TO SUPPORT TEACHERS SALARIES AT THE SOUTH TOMS ROVER ELEMENTARY SCHOOL.

#### **Location Description:**

BOROUGH OF SOUTH TOMS RIVER, OCEAN COUNTY.

#### **Activity Progress Narrative:**

Toms River Regional Board of Education is located in Ocean County in one of the most impacted sections of the State. Schools, pupils and educators continue to be substantially impacted by the ongoing effects of Superstorm Sandy. Due to continued need, the Toms River Regional Board of Education was awarded a total of \$9,000,000 in Essential Services Grants, in June 2014 in round 2, to fund teachers \$331,722.41, of which is classified as Low-Moderate Income Area Basis with the balance classified as Urgent Need. The Urgent Need and LMI portions of the total grant award are subject to individual Subrecipient Agreements executed by the parties. As of the first quarter of 2015, 100% of grant funds attributable to LMI area have been disbursed to the subrecipient.

Activity Location:				
Address	City	State	Zip	Status / Accept Visible

https://drgr.hud.gov/DRGRWeb/qpr.do?\_url=report.do&submit=Landing&\_submit=View... 4/30/2015

No Activity Locations Found

 Other Funding Sources Budgeted - Detail Match Sources
 Amount

 No Other Match Funding Sources Found
 Amount

 Other Funding Sources Found
 Amount

#### Activity Supporting Documents: Activity Supporting Documents:

**Responsible Organization:** New Jersey Department of Community Affairs

Grantee Activity Number:

EPS-DCA-UN-R2

Public services

07/29/2014

Urgent Need

Benefit Type: Area Benefit (Census)

Activity Category:

Project Number: S01GovEntR2

**Projected Start Date:** 

National Objective:

None

Activity Title:

EPS DCA UN R2

Under Way
Project Title:

Support For Governmental Entities

Projected End Date: 07/28/2016

**Completed Activity Actual End Date:** 

Overall	Jan 1 thru Mar 31, 2015	To Date
Total Projected Budget from All Sources:	N/A	\$69,240.41
Total Budget:	(\$16,618,766.59)	\$69,240.41
Total Obligated:	\$69,240.41	\$69,240.41
Total Funds Drawdown	\$33,727.04	\$33,727.04
Program Funds Drawdown:	\$33,727.04	\$33,727.04
Program Income Drawdown:	\$0.00	\$0.00
Program Income Received:	\$0.00	\$0.00
Total Funds Expended:	\$34,457.75	\$34,457.75
New Jersey Department of Community Affairs	\$34,457.75	\$34,457.75
Match Contributed:	\$0.00	\$0.00

Accomplishments Performance Measures				
	This Report Period		Cumulative Actual Total / Expected	ed
	Total		Total	
# of Non-business Organizations benefitting		0		0/2

#### LMI%:

# **Activity Description:**

FINANCIAL ASSISTANCE WILL BE MADE AVAILABLE TO LOCAL GOVERNMENTS WHERE COMMUNITY DISASTER LOANS ARE UNAVAILABLE OR INSUFFICIENT TO ALLOW FOR THE CONTINUATION OF CRITICAL / ESSENTIAL PUBLIC SERVICES.

#### **Location Description:**

COUNTIES: ATLANTIC, BERGEN, CAPE MAY, ESSEX, HUDSON, MIDDLESEX, MONMOUTH, OCEAN, AND UNION.

#### **Activity Progress Narrative:**

In 2014, the Essential Services Grant Program awarded a total of \$42,946,108.00. As of the first quarter of 2015, \$27,131,994.82 in Urgent Need-classified funds have been disbursed. The R2 funds are and continuation of the program awards and disbursed once R1 funds are exhausted.

This activity is a general category. As subrecipients are awarded, the funds are move out of this holding activity to the individual activity by location.

Activity Location: Address	City	State	Zip	Status / Accept Visible on PDF?
No Activity Locations Found				
Other Funding Sources B Match Sources	udgeted - Detail		A	Amount
No Other Match Funding Sources I	Found			
Other Funding Sources			Amou	unt
No Other Funding Sources Found				
Activity Supporting Docu				

Activity Supporting Documents: None

Grantee Activity Number: EPS-DCA-UN-R2-BRICK TWP	Activity Title: PUBLIC SERVICES UN R2 BRICK TWP			
Activity Category: Public services	Activity Status: Under Way			
Project Number: S01GovEntR2	Project Title: Support For Governmental Entities			
Projected Start Date: 07/29/2014	Projected End Date: 07/28/2016			
National Objective: Urgent Need	Completed Activity Actual End Date:			
Responsible Organization: BRICK TOWNSHIP				
<b>Benefit Type:</b> Area Benefit (Census)				
Overall	Jan 1 thru Mar 31, 2015	To Date		
Total Projected Budget from All Sources:	N/A	\$3,750,000.00		
Total Budget:	\$3,750,000.00	\$3,750,000.00		
Total Obligated:	\$3,750,000.00	\$3,750,000.00		
Total Funds Drawdown	\$0.00	\$0.00		
Program Funds Drawdown:	\$0.00	\$0.00		
Program Income Drawdown:	\$0.00	\$0.00		
	\$0.00	\$0.00		
Program Income Received:	\$0.00	40100		
-	\$0.00	\$0.00		
Program Income Received: Total Funds Expended: BRICK TOWNSHIP	•			

#### **Accomplishments Performance Measures**

	This Report Period	Cumulative Actual Tot	al / Expected
	Total	Total	
# of Non-business Organizations benefitting		0	0/2

LMI%: 37.97

#### **Activity Description:**

Financial Assistance will be made available to local governments where Community Disaster Loans are unavailable or insufficient to allow for the continuation of critical/essential public services.

#### **Location Description:**

BRICK TOWNSHIP, OCEAN COUNTY.

#### **Activity Progress Narrative:**

Brick Township and its residents continue to experience ongoing substantial impact from the effects of Superstorm Sandy. Due to continued need, Brick Township has been awarded in 2014, in round 2 an Essential Services Grant of \$3,750,000, which will enable the Township to continue providing public safety, sanitation and public works services to its population, enabling them to progress in their recovery. The Township has submitted a funds request for \$3,750,000 that is currently being reviewed.

Activity Location: Address	City	State	Zip	Status / Accept Visible on PDF?
No Activity Locations Found				
Other Funding Sources Bug Match Sources	dgeted - Detail		А	mount
No Other Match Funding Sources Fou	Ind			
Other Funding Sources			Amou	int
No Other Funding Sources Found				

#### **Activity Supporting Documents:**

Activity Supporting Documents: None

Grantee Activity Number:
EPS-DCA-UN-R2-OCEAN COUNTY

Activity Category: Public services

Project Number: S01GovEntR2

Projected Start Date: 07/29/2014

National Objective: Urgent Need

Responsible Organization: OCEAN COUNTY

Benefit Type: Area Benefit (Census)

Projected End Date: 07/28/2016
Completed Activity Actual End Date:

Activity Status: Under Way

Activity Title: PUBLIC SERVICES UN R2 OCEAN COUNTY

**Project Title:** Support For Governmental Entities

Overall	Jan 1 thru Mar 31, 2015	To Date
Total Projected Budget from All Sources:	N/A	\$9,216,702.00
Total Budget:	\$0.00	\$9,216,702.00
Total Obligated:	\$0.00	\$9,216,702.00
Total Funds Drawdown	\$1,767,171.99	\$8,368,696.23
Program Funds Drawdown:	\$1,767,171.99	\$8,368,696.23
Program Income Drawdown:	\$0.00	\$0.00
Program Income Received:	\$0.00	\$0.00
Total Funds Expended:	\$1,767,171.99	\$8,368,696.23
OCEAN COUNTY	\$1,767,171.99	\$8,368,696.23
Match Contributed:	\$0.00	\$0.00

#### **Ancillary Activities**

Responsible Organization	Activity Type	Project#	Activity#	Activity Title	PIA Name
OCEAN COUNTY	Public services	S01GovEntR1	EPS-DCA-UN-R1-OCEAN COUNTY	PUBLIC SERVICES UN R1 OCEAN COUNTY	General Account

#### Accomplishments Performance Measures

	This Report Period	Cumulative Actual Total /	Expected
	Total	Total	
# of Non-business Organizations benefitting		0	0/2

**Beneficiaries Performance Measures** 

		Beneficiaries - Area Benefit / Census Method Low Mod Total Low/Mod%			
# of Persons		127,838	90,325		43.75
LMI%: 43.75					
Activity Description:					
Financial Assistance will be made available to loca critical/essential public services.	l governments where Community Disaster l	oans are unavailable or insuff.	icient to a	llow for the contin	uation of
Location Description: OCEAN COUNTY					
Activity Progress Narrative:					
Activity Location: Address	City	State	Zip	Status / Accep	on
No Activity Locations Found					PDF?
Other Funding Sources Budgeted - D Match Sources	etail		Ar	nount	
No Other Match Funding Sources Found					
Other Funding Sources			Amour	it	
No Other Funding Sources Found					
Activity Supporting Documents: Activity Supporting Documents: None					

Grantee Activity Number: EPS-DCA-UN-R2-SEASIDE PARK	Activity Title: PUBLIC SERVICES UN R2 SEASIDE PARK	
Activity Category:	Activity Status:	
Public services	Under Way	
Project Number:	Project Title:	
S01GovEntR2	Support For Governmental Entities	
Projected Start Date:	Projected End Date:	
07/29/2014	07/28/2016	
National Objective: Urgent Need	Completed Activity Actual End Date:	
Responsible Organization: SEASIDE PARK		
Benefit Type: Area Benefit (Census)		
Overall	Jan 1 thru Mar 31, 2015	To Date
Total Projected Budget from All Sources:	N/A	\$200,489.00
Total Budget:	\$200,489.00	\$200,489.00
Total Obligated:	\$200,489.00	\$200,489.00
Total Funds Drawdown	\$0.00	\$0.00
Program Funds Drawdown:	\$0.00	\$0.00
Program Income Drawdown:	\$0.00	\$0.00
Program Income Received:	\$0.00	\$0.00
Total Funds Expended:	\$0.00	\$0.00
SEASIDE PARK	*0.00	¢0.00
SEASIDE PARK	\$0.00	\$0.00

# **Accomplishments Performance Measures**

	This Report Period		Cumulative Actual Total / Expected	I I
	Total		Total	
# of Non-business Organizations benefitting		0		0/2

#### LMI%: 58.91

#### **Activity Description:**


Financial Assistance will be made available to local governments where Community Disaster Loans are unavailable or insufficient to allow for the continuation of critical/essential public services.

#### **Location Description:**

SEASIDE PARK, OCEAN COUNTY.

#### **Activity Progress Narrative:**

Seaside Park and its residents continue to experience ongoing substantial impact from the effects of Superstorm Sandy. In June 2014, in round 2, Seaside Park was awarded an Essential Services Grant of \$200,489, which will enable the Borough to continue providing services such as public safety, sanitation and public works services to its population, enabling them to progress in their recovery.



Activity Title:

Activity Status:

Projected End Date: 07/28/2016

Under Way
Project Title:

Grantee A	Activity	Num	ber:		
EPS-DCA-	UN-R2-T	OMS	RIVER	REG	BOE

Activity Category: Public services

Project Number: S01GovEntR2

Projected Start Date: 07/29/2014

National Objective: Urgent Need

Responsible Organization: TOMS RIVER BOE

Benefit Type: Area Benefit (Census)

PUBLIC SERVICES UN R2 TOMS RIVER REG BOE

Support For Governmental Entities

**Completed Activity Actual End Date:** 

Overall	Jan 1 thru Mar 31, 2015	To Date
Total Projected Budget from All Sources:	N/A	\$8,668,277.59
Total Budget:	\$0.00	\$8,668,277.59
Total Obligated:	\$0.00	\$8,668,277.59
Total Funds Drawdown	\$4,340,016.84	\$8,668,277.59
Program Funds Drawdown:	\$4,340,016.84	\$8,668,277.59
Program Income Drawdown:	\$0.00	\$0.00
Program Income Received:	\$0.00	\$0.00
Total Funds Expended:	\$4,340,016.84	\$8,668,277.59
TOMS RIVER BOE	\$4,340,016.84	\$8,668,277.59
Match Contributed:	\$0.00	\$0.00

Accomplishments Performance Measures					
	This Report Period	Cumul	ative Actua	l Total / Expe	cted
	Total		То	tal	
# of Non-business Organizations benefitting		5			5/2
Beneficiaries Performance Measures					
		Beneficiaries	- Area Ben	efit / Census I	Method
		Low	Mod	Total Low	/Mod%
# of Persons		21,634	17,517	103,698	37.75

LMI%: 37.75

#### **Activity Description:**

Financial Assistance will be made available to local governments where Community Disaster Loans are unavailable or insufficient to allow for the continuation of critical/essential public services.

#### **Location Description:**

TOMS RIVER REGIONAL BOARD OF EDUCATION, OCEAN COUNTY.

#### **Activity Progress Narrative:**

Toms River Regional Board of Education is located in Ocean County in one of the most impacted sections of the State. Schools, pupils and educators continue to be substantially impacted by the ongoing effects of Superstorm Sandy. Due to continued need, the Toms River Regional Board of Education was awarded a total of \$9,000,000 in Essential Services Grants in June 2014, in round 2, to fund teachers in the amount of \$8,668,277.59 as Urgent Need (the balance was classified as Low-Moderate Income Area Basis -LMI). The Urgent Need and LII portions of the total grant award are subject to individual Subrecipient Agreements executed by the parties. 100% of the Urgent Need classified portion of the grant award has been disbursed.

Activity Location: Address	City	State	Zip	Status / Accept Visible on PDF?
No Activity Locations Found				
Other Funding Sources Budg Match Sources	geted - Detail		A	mount
No Other Match Funding Sources Found	d			
Other Funding Sources			Amou	int
No Other Funding Sources Found				
Activity Supporting Docume Activity Supporting Documents: None	nts:			

#### Grantee Activity Number: EPS-DCA-UN-R2-TOMS RIVER TWP

Activity Category: Public services

Project Number: S01GovEntR2

Projected Start Date: 07/29/2014

National Objective: Urgent Need

Responsible Organization: Toms River

Benefit Type: Area Benefit (Census)

Overall Total Projected Budget from All Sources: Activity Title: PUBLIC SERVICES UN R2 TOMS RIVER TWP

Activity Status: Under Way

Project Title: Support For Governmental Entities

Projected End Date: 07/28/2016

Completed Activity Actual End Date: 12/01/2014

Jan 1 thru Mar 31, 2015 N/A **To Date** \$10,095,291.00

# Disaster Recovery Grant Reporting System (DRGR)

Total Budget:	\$0.00	\$10,095,291.00
Total Obligated:	\$0.00	\$10,095,291.00
Total Funds Drawdown	\$0.00	\$10,095,291.00
Program Funds Drawdown:	\$0.00	\$10,095,291.00
Program Income Drawdown:	\$0.00	\$0.00
Program Income Received:	\$0.00	\$0.00
Total Funds Expended:	\$0.00	\$10,095,291.00
Toms River	\$0.00	\$10,095,291.00
Match Contributed:	\$0.00	\$0.00

#### **Accomplishments Performance Measures**

	This Report Period	Cumu	lative Actua	ual Total / Expected	
	Total		То	tal	
# of Non-business Organizations benefitting		1			2/2
Beneficiaries Performance Measures					
		Beneficiaries	Beneficiaries - Area Benefit / Census Method		
		Low	Low Mod Total Low/		
# of Persons		18,513	13,989	87,830	37.01

# # of Persons 18,513 13,989 87,830

#### **Activity Description:**

Financial Assistance will be made available to local governments where Community Disaster Loans are unavailable or insufficient to allow for the continuation of critical/essential public services.

#### **Location Description:**

TOMS RIVER TWP., OCEAN COUNTY.

#### **Activity Progress Narrative:**

Toms River Township has received 100% of its award allocation to address the impacts of Sandy on the community. The project is ready for close out.

#### **Activity Location:** Address City State Zip Status / Accept Visible on PDF? No Activity Locations Found **Other Funding Sources Budgeted - Detail** Match Sources Amount No Other Match Funding Sources Found **Other Funding Sources** Amount No Other Funding Sources Found **Activity Supporting Documents:** Activity Supporting Documents: None

Grantee Activity Number: USD-DCA-LMI-R2

Activity Category: Clearance and Demolition

Project Number: S01GovEntR2

Projected Start Date: 07/29/2014

National Objective: Low/Mod

Responsible Organization: New Jersey Department of Community Affairs Activity Title: UNSAFE STRUCTURE LMI R2

Activity Status: Under Way

Project Title: Support For Governmental Entities

Projected End Date: 07/28/2016

**Completed Activity Actual End Date:** 

# Benefit Type:

Area Benefit (Census)

Overall	Jan 1 thru Mar 31, 2015	To Date
Total Projected Budget from All Sources:	N/A	\$500,000.00
Total Budget:	\$500,000.00	\$500,000.00
Total Obligated:	\$500,000.00	\$500,000.00
Total Funds Drawdown	\$2,511.85	\$2,511.85
Program Funds Drawdown:	\$2,511.85	\$2,511.85
Program Income Drawdown:	\$0.00	\$0.00
Program Income Received:	\$0.00	\$0.00
Total Funds Expended:	\$9,553.73	\$9,553.73
New Jersey Department of Community Affairs	\$9,553.73	\$9,553.73
Match Contributed:	\$0.00	\$0.00

#### **Accomplishments Performance Measures**

	This Report Period	Cumulative Actual Total / Expected			
	Total	Tot	al		
# of Properties		0	0/15		

#### LMI%:

#### **Activity Description:**

Numerous homes were knocked off their foundations, were left in a state of dilapidation or disrepair, or were made a fire hazard or danger to public health or welfare. This program will provide funding to identify unsafe structures, damaged by Superstorm Sandy, in need of demolition; to demolish unsafe structures; to remove debris; and, to perform any additional activities or address other costs ancillary or related to demolitions.

#### **Location Description:**

NINE SANDY-IMPACTED COUNTIES.

#### **Activity Progress Narrative:**

In the first quarter, the program contracted for and received title searches for 604 properties which are currently under review. Homeowner consent letters were sent to 21 property owners.

Activity Location: Address	City	State	Zip Sta	tus / Accept Visible on
No Activity Locations Found				PDF?
Other Funding Sources Bu Match Sources	dgeted - Detail		Amoun	t
No Other Match Funding Sources For	und			
Other Funding Sources			Amount	
No Other Funding Sources Found				

# Activity Supporting Documents:

Activity Supporting Documents: None

Grantee Activity Number: USD-DCA-UN-R2

Activity Category: Clearance and Demolition

Project Number: S01GovEntR2

Projected Start Date: 07/29/2014

National Objective:

Activity Title: UNSAFE STRUCTURE UN R2

Activity Status: Under Way

Project Title: Support For Governmental Entities

Projected End Date: 07/28/2016

**Completed Activity Actual End Date:** 

To Date

\$1,500,000.00

\$1,500,000.00

\$1,500,000.00

\$84,591.78

N/A

\$1,500,000.00

\$1,500,000.00

\$84,591.78

#### Urgent Need

#### Responsible Organization:

New Jersey Department of Community Affairs

#### Benefit Type: Area Benefit (Census)

Overall Jan 1 thru Mar 31, 2015 **Total Projected Budget from All Sources: Total Budget: Total Obligated: Total Funds Drawdown** Program Funds Drawdown:

\$84,591.78 \$84,591.78 Program Income Drawdown: \$0.00 \$0.00 **Program Income Received:** \$0.00 \$0.00 Total Funds Expended: \$16,950.51 \$16,950.51 New Jersey Department of Community Affairs \$16,950.51 \$16,950.51 Match Contributed: \$0.00 \$0.00

Accomplishments Performance Measures				
	This Report Period		Cumulative Actual Total / Exp	ected
	Total		Total	
# of Properties		0		0/50

LMT%:

#### **Activity Description:**

Numerous homes were knocked off their foundations, were left in a state of dilapidation or disrepair, or were made a fire hazard or danger to public health or welfare. This program will provide funding to identify unsafe structures, damaged by Superstorm Sandy, in need of demolition; to demolish unsafe structures; to remove debris; and, to perform any additional activities or address other costs ancillary or related to demolitions.

#### **Location Description:**

NINE SANDY-IMPACTED COUNTIES.

#### **Activity Progress Narrative:**

In the first quarter, the program contracted for and received title searches for 604 properties which are currently under review. Homeowner consent letters were sent to 21 property owners.

Activity Location:				
Address	City	State	Zip	Status / Accept Visible on PDF?
No Activity Locations Found				
Other Funding Sources Bo Match Sources	udgeted - Detail		A	mount
No Other Match Funding Sources Fo	ound			
Other Funding Sources			Amou	nt
No Other Funding Sources Found				
Activity Supporting Docum Activity Supporting Documents: None				

#### Project # / Project Title: S01HmHsgR1 / Homeowner Housing

Grantee Activity Number: HRP-DCA-LMI-R1

Activity Category:

Activity Title: HOUSING RESETTLEMENT PROGRAM DCA LMI R1 Activity Status:

Residential Location Incentive Grants - (Waiver only)

#### Project Number: S01HmHsgR1

Projected Start Date: 05/13/2013

National Objective: Low/Mod

Responsible Organization: New Jersey Department of Community Affairs

#### Benefit Type:

Direct Benefit (Households)

Overall	Jan 1 thru Mar 31, 2015	To Date
Total Projected Budget from All Sources:	N/A	\$79,571,838.00
Total Budget:	\$1,368,463.20	\$79,571,838.00
Total Obligated:	\$1,368,463.20	\$81,318,463.20
Total Funds Drawdown	\$48,138.11	\$79,564,733.77
Program Funds Drawdown:	\$48,138.11	\$79,564,733.77
Program Income Drawdown:	\$0.00	\$0.00
Program Income Received:	\$0.00	\$0.00
Total Funds Expended:	\$79,211.16	\$79,571,834.01
New Jersey Department of Community Affairs	\$79,211.16	\$79,571,834.01
Match Contributed:	\$0.00	\$0.00

Beneficiaries Performance Measures							
	This Report Period Cumulative			ve Actual To	Actual Total / Expected		
	Low	Mod	Total	Low	Mod	Total Low	/Mod%
# of Households	0	0	0 4,2	201/3,200 3,2	05/3,200 7,4	06/6,400	100
# Owner Households	0	0	0 4,2	201/3,200 3,2	05/3,200 7,4	06/6,400	100

#### **Cumulative Race Total**

	This Report Period						Cumulative Actual Total					
		Owner		Renter	Tot	al Households		Owner		Renter	tal Households	
Direct Benefit (Households)	Total	Hispanic/Latino	Total	Hispanic/Latino	Total	Hispanic/Latino	Total	Hispanic/Latino	Total	Hispanic/Latino	Total	Hispanic/Latino
White	0	0	0	0	0	0	5,567	155	0	0	5,567	155
Black/African American	0	0	0	0	0	0	256	0	0	0	256	0
Asian	0	0	0	0	0	0	365	2	0	0	365	2
American Indian/Alaskan Native	0	0	0	0	0	0	9	1	0	0	9	1
Native Hawaiian/Other Pacific Islander	0	0	0	0	0	0	5	4	0	0	5	4
American Indian/Alaskan Native and White	0	0	0	0	0	0	12	0	0	0	12	0
Asian and White	0	0	0	0	0	0	30	0	0	0	30	0
Black/African American and White	0	0	0	0	0	0	18	2	0	0	18	2
American Indian/Alaskan Native and Black/African American	0	0	0	0	0	0	9	2	0	0	9	2
Other multi- racial	0	0	0	0	0	0	153	76	0	0	153	76
Households Female	0		0		0		0		0		0	
Unknown	0	0	0	0	0	0	982	0	0	0	982	0

#### **Activity Description:**

Many Sandy-impacted homeowner had significant property damage to their residences and have suffered diminished property values. Moreover, some homeowners whose residences were substantially damaged by the storm will be required to elevate their residences. Additionally, with the passage of the Biggert-Waters Flood Insurance Act, flood insurance premiums for many are likely to rise, particularly for residences not above FEMA's base flood elevation. All of these costs threaten to force homeowners, and particularly LMI households, to leave their communities. The Homeowner Resettlement program is targeted to alleviate some of the pressures facing homeowners impacted by Superstorm Sandy.

https://drgr.hud.gov/DRGRWeb/qpr.do? url=report.do&submit=Landing& submit=View... 4/30/2015

Under Way

Project Title: Homeowner Housing

Projected End Date: 05/12/2015

#### **Completed Activity Actual End Date:**

#### **Location Description:**

Counties: Atlantic, Bergen, Cape May, Essex, Hudson, Middlesex, Monmouth, Ocean, and Union

#### **Activity Progress Narrative:**

The program continues review the residency requirement that is part of the terms for receiving the Homeowner Resettlement funds. No direct households were funded in this category during the reporting period.

Activity Location: Address	City	State	Zip Sta		/isible on PDF?
No Activity Locations Found					
Other Funding Sources Budgeted - De Match Sources	tail		Amour	nt	
No Other Match Funding Sources Found					
Other Funding Sources			Amount		
No Other Funding Sources Found					

# **Activity Supporting Documents:**

Activity Supporting Documents: None

Grantee Activity Number: HRP-DCA-UN-R1
Activity Category: Residential Location Incentive Grants - (Waiver only)

Project Number: S01HmHsgR1

Projected Start Date: 05/13/2013

National Objective: Urgent Need

Responsible Organization: New Jersey Department of Community Affairs

Benefit Type: Direct Benefit (Households) Activity Title: HOUSING RESETTLEMENT PROGRAM DCA UN R1

Activity Status: Under Way

Project Title: Homeowner Housing

Projected End Date: 05/12/2015

**Completed Activity Actual End Date:** 

Overall	Jan 1 thru Mar 31, 2015	To Date
Total Projected Budget from All Sources:	N/A	\$117,621,763.27
Total Budget:	\$912,308.92	\$117,621,763.27
Total Obligated:	\$912,308.92	\$119,962,308.92
Total Funds Drawdown	\$62,361.12	\$117,615,981.35
Program Funds Drawdown:	\$62,361.12	\$117,615,981.35
Program Income Drawdown:	\$0.00	\$0.00
Program Income Received:	\$0.00	\$0.00
Total Funds Expended:	\$79,540.53	\$117,621,763.27
New Jersey Department of Community Affairs	\$79,540.53	\$117,621,763.27
Match Contributed:	\$0.00	\$0.00

#### **Beneficiaries Performance Measures**

			This Re	eport Perio	1	Cumulative Actual Total / Expect				
			Low	Mod	Total	Low	Mod	Total Low/	/Mod%	
# of Households			0	0	0	0/0	0/0 11,204/11,204		0	
# Owner Household	s		0	0	0	0 0/0	0/0 11,2	04/11,204	0	
Cumulative Race	e Total									
		This Report Period	d	Cumulative Actual To						

https://drgr.hud.gov/DRGRWeb/qpr.do? url=report.do&submit=Landing& submit=View... 4/30/2015

		Owner		Renter	Tot	al Households		Owner		Renter	Total Households		
Direct Benefit (Households)	Total	Hispanic/Latino	Total	Hispanic/Latino									
White	0	0	0	0	0	0	9,261	192	0	0	9,261	192	
Black/African American	0	0	0	0	0	0	240	5	0	0	240	5	
Asian	0	0	0	0	0	0	203	0	0	0	203	0	
American Indian/Alaskan Native	0	0	0	0	0	0	4	0	0	0	4	0	
Native Hawaiian/Other Pacific Islander	0	0	0	0	0	0	24	3	0	0	24	3	
American Indian/Alaskan Native and White	0	0	0	0	0	0	26	2	0	0	26	2	
Asian and White	0	0	0	0	0	0	53	0	0	0	53	0	
Black/African American and White	0	0	0	0	0	0	16	3	0	0	16	3	
American Indian/Alaskan Native and Black/African American	0	0	0	0	0	0	10	0	0	0	10	0	
Other multi- racial	0	0	0	0	0	0	134	72	0	0	134	72	
Households Female	0		0		0		0		0		0		
Unknown	0	0	0	0	0	0	1,233	5	0	0	1,233	5	

#### **Activity Description:**

Many Sandy-impacted homeowner had significant property damage to their residences and have suffered diminished property values. Moreover, some homeowners whose residences were substantially damaged by the storm will be required to elevate their residences. Additionally, with the passage of the Biggert-Waters Flood Insurance Act, flood insurance premiums for many are likely to rise, particularly for residences not above FEMA's base flood elevation. All of these costs threaten to force homeowners, and particularly LNI households, to leave their communities. The Homeowner Resettlement program is targeted to alleviate some of the pressures facing homeowners impacted by Superstorm Sandy.

#### **Location Description:**

Counties: Atlantic, Bergen, Cape May, Essex, Hudson, Middlesex, Monmouth, Ocean, and Union

# **Activity Progress Narrative:**

The program continues to review the residency requirement for recipients of the Homeowner Resettlement funds. Residency is a condition of that award. No direct households were funded in this category during the reporting period.

Activity Location: Address	City	State	Zip	Status / Accept Visible on PDF?			
No Activity Locations Found							
Other Funding Sources Budgeted - De Match Sources	etail		A	mount			
No Other Match Funding Sources Found							
Other Funding Sources		Amount					
No Other Funding Sources Found							
Activity Supporting Documents: Activity Supporting Documents: None							

Grantee Activity Number: RREM-DCA-LMI-R1 Activity Title: RREM DCA LMI R1 Activity Category:

Rehabilitation/reconstruction of residential structures

Project Number: S01HmHsgR1

Projected Start Date: 05/13/2013

National Objective: Low/Mod

Responsible Organization: New Jersey Department of Community Affairs

Benefit Type: Direct Benefit (Households)

Overall	Jan 1 thru Mar 31, 2015	To Date
Total Projected Budget from All Sources:	N/A	\$227,829,928.37
Total Budget:	\$61,019,815.88	\$227,829,928.37
Total Obligated:	\$61,019,815.88	\$205,921,355.88
Total Funds Drawdown	\$22,642,203.17	\$224,384,044.03
Program Funds Drawdown:	\$22,642,203.17	\$224,384,044.03
Program Income Drawdown:	\$0.00	\$0.00
Program Income Received:	\$0.00	\$0.00
Total Funds Expended:	\$47,746,687.00	\$190,107,451.14
New Jersey Department of Community Affairs	\$47,746,687.00	\$190,107,451.14
Match Contributed:	\$0.00	\$0.00

Activity Status:

Under Way

05/12/2015

**Project Title:** 

Homeowner Housing

**Projected End Date:** 

**Completed Activity Actual End Date:** 

#### **Ancillary Activities**

Responsible Organization	Activity Type	Project#	Activity#	Activity Title	PIA Name
New Jersey Department of Community Affairs	Rehabilitation/reconstruction of residential structures	S01HmHsgR2	RREM-DCA-LMI- R2	RREM DCA LMI R2	General Account

# Accomplishments Performance Measures

	This Report Period	Cumulative Actual Total / Expected
	Total	Total
# of Properties	20	6 307/312
# of Substantially Rehabilitated Units	20	6 250/130
# of Elevated Structures	19	2 233/128

	This Report Period Total	Cumulative Actual Total / Expected Total
# of Housing Units # of Singlefamily Units	20 20	, -

#### **Beneficiaries Performance Measures**

	This Re	port Period		Cumulative Actual Total / Expected						
	Low	Mod	Total	Low	Mod	Total Lov	/Mod%			
# of Households	97	109	206	146/153	161/159	307/312	100			
# Owner Households	97	109	206	146/153	161/159	307/312	100			

# **Cumulative Race Total**

			٦	his Report Perio	d	Cumulative Actual Total						
		Owner	Renter		Tot	Total Households		Owner		Renter	Total Households	
Direct Benefit (Households)	Total	Hispanic/Latino	Total	Hispanic/Latino	Total	Hispanic/Latino	Total	Hispanic/Latino	Total	Hispanic/Latino	Total	Hispanic/Latino
White	168	3	0	0	168	3	256	4	0	0	256	4
Black/African American	5	0	0	0	5	0	7	0	0	0	7	0
Asian	2	0	0	0	2	0	2	0	0	0	2	0
Asian and White	1	0	0	0	1	0	1	0	0	0	1	0
Black/African American and White	1	1	0	0	1	1	1	1	0	0	1	1
Other multi- racial	2	0	0	0	2	0	4	2	0	0	4	2
Households Female	116		0		116		159		0		159	

Unknown	27	0	o	0	27	0	36	0	0	0	36	0	I
		I		I			,			I	_		·

#### **Activity Description:**

The RREM program will provide grant awards to eligible homeowners for activities necessary to restore their storm-damaged homes, including rehabilitation, reconstruction, elevation and/or other mitigation activities. The program will also provide reimbursement for eligible expenses incurred prior to the implementation of this program. (LMI) (SF) Round 1 05/13/13-05/12/15

#### **Location Description:**

Activity Locations

Counties: Atlantic, Bergen, Cape May, Essex, Hudson, Middlesex, Monmouth, Ocean, and Union

#### **Activity Progress Narrative:**

In the first quarter of 2015, the RREM Program witnessed continued progress in moving past the grant signing phase of the program and through the completion of construction. While the State prepares to move the remaining pending funded applicants through the pre-grant signing process as the third round of HUD funding is approved, the State focused on pushing the overwhelming majority of households funded through Action Plan allocations I and II through grant signing. As of April 1st, over 89% of these households had signed a grant agreement in the RREM Program and were entering or under construction. The remaining applicants are being aggressively worked with to finish out the grant signing process.

DCA is also seeing a rapid increase in construction being completed and anticipates accelerated growth in the coming quarters. A total of 419 awarded households completed construction in the first quarter of 2015, both LMI and non-LMI households. In addition, many more homeowners are similarly finishing or are already done with construction, and the State is in the process of collecting the necessary documentation for to finalized the reporting of the homes. A total of \$86,058,802.90 was disbursed to homeowners in Quarter 1 of 2015. Between the anticipated processing of pending funded applicants using Action Plan allocation III funds, and the ramp up of construction in the spring season for the vast majority of projects now beyond the grant signing process, the State expects continued tremendous progress in the RREM rebuilding efforts in the coming months.

Restructuring between Round 1 and Round 2 was completed in April 2015. Activity expenditures in the State's accounting system will be settled in the second quarter of 2015 QPR report.

Activity Location:					
Address	City	State	Zip	Status / Accept	Visible on PDF?
8 Point Rd	Toms River Township	New Jersey	8753	Not Validated / N	Yes
47 W Raritan Dr	Little Egg Harbor Township	New Jersey	8087	Not Validated / N	Yes
9 E Ryerson Lane	Long Beach Township	New Jersey	8008	Not Validated / N	Yes
126 N Spinnaker Dr	Little Egg Harbor Township	New Jersey	8087	Not Validated / N	Yes
8 W Navasink Dr	Little Egg Harbor Township	New Jersey	8087	Not Validated / N	
40 S Portland Dr	Little Egg Harbor Township	New Jersey	8087	Not Validated / N	
3 W Goodrich Ave	Long Beach Township	New Jersey	8008	Not Validated / N	
280 Silver Bay Rd	Toms River Township	New Jersey	8753	Not Validated / N	
230 William Cook Blvd	Stafford Township	New Jersey	8050	Not Validated / N	
8 Rona Ln	Stafford Township	New Jersey	8050	Not Validated / N	
67 Sea Breeze Rd	Toms River Township	New Jersey	8753	Not Validated / N	
153 S Captains Dr 65 Rogers Ave	Little Egg Harbor Township	New Jersey	8087 8736	Not Validated / N Not Validated / N	
1307 Sheridan Blvd	Manasquan Borough Brigantine City	New Jersey New Jersey	8203	Not Validated / N	
5 Toms Ct	Little Egg Harbor Township	New Jersey	8087	Not Validated / N	
57 Lawrence Ave	Keansburg Borough	New Jersey	7734	Not Validated / N	
7 Sycamore Ln	Toms River Township	New Jersey	8753	Not Validated / N	
238 Monmouth Blvd	Oceanport Borough	New Jersey	7757	Not Validated / N	
7 Spindrift Rd	Toms River Township	New Jersey	8751	Not Validated / N	
1964 Ship Ct	Toms River Township	New Jersey	8753	Not Validated / N	
614 E Long Branch Ave	Ocean Gate Borough	New Jersey	8740	Not Validated / N	
4903 Long Beach Blvd	Long Beach Township	New Jersey	8008	Not Validated / N	Yes
42 Seadrift Ave	Highlands Borough	New Jersey	7732	Not Validated / N	Yes
100 Dock Ave	Ocean Township	New Jersey	8758	Not Validated / N	Yes
145 Eileen Ln	Stafford Township	New Jersey	8050	Not Validated / N	Yes
27 Mark Drive	Stafford Township	New Jersey	8050	Not Validated / N	Yes
403 Terry Ave	Lacey Township	New Jersey	8734	Not Validated / N	
92 Edgewater Dr	Tuckerton Borough	New Jersey	8087	Not Validated / N	
89 Admiral Dr	Tuckerton Borough	New Jersey	8087	Not Validated / N	
4646 Riverside Dr	Mullica Township	New Jersey	8037	Not Validated / N	
9 Nimitz Pl	Sayreville Borough	New Jersey	8872	Not Validated / N	
210 3rd St Apt 1	Hoboken City	New Jersey	7030 8753	Not Validated / N	
345 Aldo Dr 509 Port Au Peck Ave	Toms River Township Oceanport Borough	New Jersey	8755 7757	Not Validated / N Not Validated / N	
205 Cartagena Dr	Brick Township	New Jersey New Jersey	8723	Not Validated / N	
103 Newark Ave	Union Beach Borough	New Jersey	7735	Not Validated / N	
404 Park Ave	Union Beach Borough	New Jersey	7735	Not Validated / N	
106 Hillcrest Ave	Neptune Township	New Jersey	7753	Not Validated / N	
988 Capstan Dr	Lacey Township	New Jersey	8731	Not Validated / N	
1524 Totten St	Rahway City	New Jersey	7065	Not Validated / N	
112 Joseph St	Toms River Township	New Jersey	8735	Not Validated / N	
1849 Kuehnle Ave	Atlantic City	New Jersey	8401	Not Validated / N	
215 Pine St	Union Beach Borough	New Jersey	7735	Not Validated / N	
1416 Mill Creek Rd	Stafford Township	New Jersey	8050	Not Validated / N	
	•	•			

12 Rona Ln 50 Normandie Pl 110 Georgian Dr 16 Gordon Ct 243 W 18th St 101 Eileen Ln 182 Bay Stream Dr 688 Bayview Dr 1903 Pennsylvania Ave 48 Lake Superior Dr 115 S 1st St 225 S Riverside Dr 1439 Paul Blvd 43 Vanard Dr 314 West Green Island Rd 206 Maple Dr 3139 Windsor Ave 125 S Forecastle Dr 33 Heald Rd 40 Washington Ave 84 Phyllis Ln 39 Maryland Rd 1906 Emerson Ave 134 L St 15 Beach St 86 Washington Ave 824 3rd St 128 E Longport Ave 11 Brookside Ave 528 S Park Dr 17 River Rd 151 Bay Stream Dr 620 Bayview Ave 125 N Ensign Dr 817 Sandpiper Dr 1841 Shore Blvd 826 2nd St 73 Sheridan St 178 Mast Rd 1357 Tioga Terrace 132 Ocean Bay Blvd 2217 Laurel Dr 20 Benton Ave 1821 Boat Point Dr 21 Albert Dr 131 Captains Dr 1850 Lookout Dr 3292 Windsor Ave 94 Dolphin Rd 24 N Commodore Dr 225 Trenton Ave 820 3rd St 48 Ralph Ln 19 Cove Point Rd 369 W 11th St 99 Morton Dr 1107 Beach Haven West Blvd 234 Lorillard Ave 33 Rona Ln 16 Pinehurst Ave 336 Silver Lagoon Dr 800 3rd St 243 Joseph St 826 3rd St 320 Park Ave 75 Jeffrey Dr 657 Bray Ave 123 N Spinnaker Dr 212 Seymour Ave 7 Nichols Ave 6 Fourth St 11 Hamilton Pl 3 Private Rd 67 Ocean Blvd 31 Beach Dr 465 Euclid Ave

Stafford Township Sea Bright Borough Brick Township Middletown Township Long Beach Township Stafford Township Toms River Township Toms River Township Ship Bottom Borough Little Egg Harbor Township Surf City Borough Neptune Township Stafford Township Brick Township Toms River Township Berkeley Township Toms River Township Little Egg Harbor Township Brigantine City Middletown Township Stafford Township Little Egg Harbor Township Atlantic City Seaside Park Borough Sea Bright Borough Highlands Borough Union Beach Borough Ocean Gate Borough Keansburg Borough Perth Amboy City Port Republic City Toms River Township Union Beach Borough Little Egg Harbor Township Lacey Township Point Pleasant Borough Union Beach Borough Ocean Township Brick Township Ocean City Toms River Township Point Pleasant Borough Middletown Township Point Pleasant Borough Stafford Township Brick Township Toms River Township Toms River Township Tuckerton Borough Little Egg Harbor Township Lavallette Borough Union Beach Borough Stafford Township Toms River Township Ship Bottom Borough Stafford Township Stafford Township Union Beach Borough Stafford Township Middletown Township Toms River Township Union Beach Borough Toms River Township Union Beach Borough Union Beach Borough Stafford Township Middletown Township Little Egg Harbor Township Point Pleasant Beach Borough Toms River Township Stafford Township Brigantine City Highlands Borough Little Egg Harbor Township Little Egg Harbor Township

New Jersey
New Jersey
New Jersey
New Jersey
New Jersey
New Jersey
New Jersey
New Jersey
New Jersey
New Jersey
New Jersey
New Jersey
New Jersey
New Jersey
New Jersey
New Jersey
New Jersey
New Jersey
New Jersey
nen seree)
New Jersey
New Jersey New Jersey
New Jersey New Jersey
New Jersey New Jersey New Jersey
New Jersey New Jersey New Jersey New Jersey
New Jersey New Jersey New Jersey New Jersey New Jersey
New Jersey New Jersey New Jersey New Jersey New Jersey New Jersey
New Jersey New Jersey New Jersey New Jersey New Jersey New Jersey New Jersey
New Jersey New Jersey New Jersey New Jersey New Jersey New Jersey
New Jersey New Jersey New Jersey New Jersey New Jersey New Jersey New Jersey
New Jersey New Jersey New Jersey New Jersey New Jersey New Jersey New Jersey

New Jersey

8050	Not Validated / N Yes
7760	Not Validated / N Yes
8738	Not Validated / N Yes
7758	Not Validated / N Yes
8008	Not Validated / N Yes
8050	
8753	Not Validated / N Yes
8753	Not Validated / N Yes
8008	Not Validated / N Yes
8087	Not Validated / N Yes
8008	Not Validated / N Yes
7753	Not Validated / N Yes
8050	Not Validated / N Yes
8723	Not Validated / N Yes
8753	Not Validated / N Yes
8721	
8753	Not Validated / N Yes
8087	Not Validated / N Yes
8203	Not Validated / N Yes
7760	Not Validated / N Yes
8050	Not Validated / N Yes
8087	Not Validated / N Yes
8401	Not Validated / N Yes
8752	Not Validated / N Yes
7760	Not Validated / N Yes
	Not Validated / N Yes
7732	
7735	Not Validated / N Yes
8740	Not Validated / N Yes
7734	Not Validated / N Yes
8861	Not Validated / N Yes
8241	Not Validated / N Yes
8753	Not Validated / N Yes
7735	Not Validated / N Yes
8087	Not Validated / N Yes
8734	Not Validated / N Yes
8742	Not Validated / N Yes
7735	Not Validated / N Yes
8758	Not Validated / N Yes
8723	Not Validated / N Yes
8226	Not Validated / N Yes
8735	Not Validated / N Yes
8742	Not Validated / N Yes
7737	Not Validated / N Yes
8742	Not Validated / N Yes
8050	Not Validated / N Yes
8723	Not Validated / N Yes
8753	Not Validated / N Yes
8753	Not Validated / N Yes
8087	Not Validated / N Yes
8087	Not Validated / N Yes
8751	Not Validated / N Yes
7735	Not Validated / N Yes
8050	Not Validated / N Yes
8753	Not Validated / N Yes
8008	Not Validated / N Yes
8050	Not Validated / N Yes
8050	Not Validated / N Yes
7735	Not Validated / N Yes
8050	Not Validated / N Yes
7758	
7758 8753	Not Validated / N Yes
8753	Not Validated / N Yes Not Validated / N Yes
8753 7735	Not Validated / N Yes Not Validated / N Yes Not Validated / N Yes
8753 7735 8735	Not Validated / N Yes Not Validated / N Yes Not Validated / N Yes Not Validated / N Yes
8753 7735 8735 7735	Not Validated / N Yes Not Validated / N Yes Not Validated / N Yes Not Validated / N Yes Not Validated / N Yes
8753 7735 8735 7735 7735	Not Validated / N Yes Not Validated / N Yes
8753 7735 8735 7735 7735 8050	Not Validated / N Yes Not Validated / N Yes
8753 7735 8735 7735 7735 8050 7758	Not Validated / N Yes Not Validated / N Yes
8753 7735 8735 7735 7735 8050	Not Validated / N Yes Not Validated / N Yes
8753 7735 8735 7735 7735 8050 7758	Not Validated / N Yes Not Validated / N Yes
8753 7735 8735 7735 7735 8050 7758 8087	Not Validated / N Yes Not Validated / N Yes
8753 7735 8735 7735 7735 8050 7758 8087 8742	Not Validated / N Yes Not Validated / N Yes
8753 7735 8735 7735 8050 7758 8087 8087 8742 8751	Not Validated / N Yes Not Validated / N Yes
8753 7735 8735 7735 8050 7758 8087 8742 8751 8050 8203	Not Validated / N Yes Not Validated / N Yes
8753 7735 8735 7735 8050 7758 8087 8742 8751 8050 8203 7732	Not Validated / N Yes Not Validated / N Yes
8753 7735 8735 7735 8050 7758 8087 8742 8751 8050 8203 7732 8087	Not Validated / N Yes Not Validated / N Yes
8753 7735 8735 7735 8050 7758 8087 8742 8751 8050 8203 7732	Not Validated / N Yes Not Validated / N Yes

Manasguan Borough

173 W Beach Way 80 1st Ave 27 4th St 214 Parkway 132 S Captains Dr 320 Berkelev Ave 104 Garden Rd 58 Ocean Blvd 309 N Cambridge Ave 400 3rd St 39 Waterwich Avenue 1408 Lake Ave 233 Heron Road 656 Brav Ave 130 Bayberry Rd 11 Holly Acres Dr 105 Milford Rd 23 Cruiser Ct 18 Pine Tree Rd 174 9th St S 1527 Mill Creek Rd 209 Longview Dr 717 3rd St 205 Herbert St 707 Center St 413 River Pl 37 Shrewsbury Ave 1607 Bay Blvd 39 Oak St 29 Lake Michigan Dr 26 Oneida Ave 27 Anglers Rd 1400 Emma Pl 402 Shore Rd 41 Harry Dr 87 Columbia Ave 4 Cabana Dr 17 W Thames Rd 9 Gordon Ct 120 Island View Dr 415 Prospect Ave 1259 West Mallard Drive 112 Dolphin Dr 39 W Potomac Dr 1805 Riviera Pkwy 36 Wills Ct 230 W 20th St 106 Michigan Ave 43 Sage Rd 102 Locust St 18 Anglers Rd 104 National Union Blvd 1858 Starboard Ct 232 Bryn Mawr Ave 1614 McKinlev Ave 32 Ship Dr 121 Bonita Rd 87 Waterman Ave 24 Kerr Ave 402 Park Ave 29 E Dune Way 17 Julia Dr 9 Harry Dr 36 Marguerite Ln 36 5th St 3150 Beachview Dr 5404 West Ave 376 Dock Rd 37 Good Luck Dr 1540 Ocean Ave Unit 21 350 Park Ave 104 Rochester Dr 17 Suffolk Ave 56 Cornwall St 5033 Haven Ave

Union Beach Borough Toms River Township Avon-By-The-Sea Borough Highlands Borough Point Pleasant Beach Borough Little Egg Harbor Township Beach Haven Borough Shrewsbury Borough Little Egg Harbor Township Ventnor City Beach Haven Borough Highlands Borough Seaside Park Borough Tuckerton Borough Middletown Township Toms River Township Brick Township Neptune Township Toms River Township Toms River Township Brigantine City Stafford Township Berkeley Township Union Beach Borough Union Beach Borough Union Beach Borough Manasquan Borough Highlands Borough Lavallette Borough Keansburg Borough Little Egg Harbor Township Oceanport Borough Tuckerton Borough Linden City Spring Lake Borough Stafford Township Long Branch City Brick Township Little Egg Harbor Township Middletown Township Toms River Township Aberdeen Township Stafford Township Toms River Township Little Egg Harbor Township Point Pleasant Borough Toms River Township Long Beach Township Ocean Township Toms River Township Middletown Township Tuckerton Borough Little Egg Harbor Township Toms River Township Lavallette Borough Atlantic Citv Little Egg Harbor Township Ocean Township Rumson Borough Lavallette Borough Union Beach Borough Toms River Township Stafford Township Stafford Township Stafford Township Highlands Borough Toms River Township Ocean City Fagleswood Township Berkeley Township Sea Bright Borough Union Beach Borough Brick Township Middletown Township Highlands Borough

New Jersey New Jersev New Jersey New Jersev New Jersev New Jersey New Jersev New Jersey New Jersey New Jersey New Jersey New Jersev New Jersev New Jersey New Jersev New Jersev New Jersev New Jersev New Jersey New Jersev New Jersey New Jersey New Jersey New Jersey New Jersev New Jersev New Jersey New Jersev New Jersev New Jersev New Jersey New Jersev New Jersev New Jersev New Jersev New Jersey New Jersev New Jersey New Jersev New Jersey New Jersev New Jersev New Jersey New Jersey New Jersey New Jersey New Jersev New Jersey New Jersey New Jersey New Jersey New Jersev New Jersey New Jersev New Jersev New Jersey New Jersey New Jersey New Jersey New Jersev New Jersey

7735	Not Validated / N	Yes
8735	Not Validated / N	Yes
7717	Not Validated / N	Yes
7732	Not Validated / N	Yes
8742	Not Validated / N	Yes
8087	Not Validated / N	Yes
8008	Not Validated / N	Yes
7702	Not Validated / N	Yes
8087	Not Validated / N	Yes
8406	Not Validated / N	Yes
8008	Not Validated / N	Yes
7732	Not Validated / N	Yes
8752	Not Validated / N	Yes
8087	Not Validated / N	Yes
7758	Not Validated / N	Yes
8735	Not Validated / N	Yes
8723	Not Validated / N	Yes
7753	Not Validated / N	Yes
8753	Not Validated / N	Yes
8753	Not Validated / N	Yes
8203	Not Validated / N	Yes
8050	Not Validated / N	Yes
8721	Not Validated / N	Yes
7735	Not Validated / N	Yes
7735	Not Validated / N	Yes
7735	Not Validated / N	Yes
8736	Not Validated / N	Yes
7732	Not Validated / N	Yes
8735	Not Validated / N	Yes
7734	Not Validated / N	Yes
8087	Not Validated / N	Yes
7757	Not Validated / N	Yes
8087	Not Validated / N	Yes
7036	Not Validated / N	Yes
7762	Not Validated / N	Yes
8050	Not Validated / N	Yes
7740	Not Validated / N	Yes
8723	Not Validated / N	Yes
8087	Not Validated / N	Yes
7758	Not Validated / N	Yes
8735	Not Validated / N	Yes
7735	Not Validated / N	Yes
8050	Not Validated / N	Yes
8751	Not Validated / N	Yes
8087	Not Validated / N	Yes
8742	Not Validated / N	Yes
8753	Not Validated / N	Yes
8008	Not Validated / N	Yes
8758	Not Validated / N	Yes
8753	Not Validated / N	Yes
7718	Not Validated / N	Yes
8087 8087	Not Validated / N	Yes
8753	Not Validated / N Not Validated / N	Yes
8735	Not Validated / N	Yes Yes
8401	Not Validated / N	Yes
8087	Not Validated / N	Yes
8758	Not Validated / N	Yes
7760	Not Validated / N	Yes
8735	Not Validated / N	Yes
7735	Not Validated / N	Yes
8735	Not Validated / N	Yes
8050	Not Validated / N	Yes
8050	Not Validated / N	Yes
8050	Not Validated / N	Yes
7732	Not Validated / N	Yes
8753	Not Validated / N	Yes
8226	Not Validated / N	Yes
8092	Not Validated / N	Yes
8721	Not Validated / N	Yes
7760	Not Validated / N	Yes
7735	Not Validated / N	Yes
8723	Not Validated / N	Yes
7758	Not Validated / N	Yes
7732	Not Validated / N	Yes
8226	Not Validated / N	

New Jersey

Ocean City

	Toms River Township	New Jersey	8735	Not Validated / N Yes
156 Evelyn Dr	Stafford Township	New Jersey	8050	Not Validated / N Yes
260 Hancock Ave	Seaside Heights Borough	New Jersey	8751	Not Validated / N Yes
13 Queen Ann Rd	Brick Township	New Jersey	8723	Not Validated / N Yes
423 Bay Ave	Somers Point City	New Jersey	8244	Not Validated / N Yes
215 10th Ave	Seaside Park Borough	New Jersey	8752	Not Validated / N Yes
4018 Winchester Ave	Atlantic City	New Jersey	8401	Not Validated / N Yes
212 Raritan St	Union Beach Borough	New Jersey	7735	Not Validated / N Yes
630 Front St	Union Beach Borough	New Jersey	7735	Not Validated / N Yes
7 W California Ave	Long Beach Township	New Jersey	8008	Not Validated / N Yes

#### Other Funding Sources Budgeted - Detail Match Sources

No Other Match Funding Sources Found

#### **Other Funding Sources**

No Other Funding Sources Found

#### **Activity Supporting Documents:**

Activity Supporting Documents: None

Grantee Activity Number: RREM-DCA-UN-R1

**Project Number:** 

**Projected Start Date:** 

National Objective:

S01HmHsqR1

05/13/2013

Urgent Need

\_\_\_\_\_

Activity Title: RREM DCA UN R1

Activity Status: Under Way

Project Title: Homeowner Housing

Projected End Date: 05/12/2015

**Completed Activity Actual End Date:** 

Responsible Organization: New Jersey Department of Community Affairs Benefit Type:

Activity Category: Rehabilitation/reconstruction of residential structures

Direct Benefit (Households)

Overall	Jan 1 thru Mar 31, 2015	To Date
Total Projected Budget from All Sources:	N/A	\$176,063,866.23
Total Budget:	\$77,258,280.69	\$176,063,866.23
Total Obligated:	\$77,258,280.69	\$156,356,740.69
Total Funds Drawdown	\$48,246,234.69	\$173,043,244.64
Program Funds Drawdown:	\$48,246,234.69	\$173,043,244.64
Program Income Drawdown:	\$0.00	\$0.00
Program Income Received:	\$0.00	\$0.00
Total Funds Expended:	\$74,544,273.04	\$149,604,413.83
New Jersey Department of Community Affairs	\$74,544,273.04	\$149,604,413.83
Match Contributed:	\$0.00	\$0.00

#### **Ancillary Activities**

Responsible Organization	Activity Type	Project#	Activity#	Activity Title	PIA Name
New Jersey Department of Community Affairs	Rehabilitation/reconstruction of residential structures	S01HmHsgR2	RREM-DCA-UN- R2	RREM DCA UN R2	General Account

Accomplishments Performance Measures			
	This Report Period	Cumulative Actual Total / Exp	ected
	Total	Total	
# of Properties	19	7	262/338
# of Substantially Rehabilitated Units	19	7	245/48
# of Elevated Structures	19	2	240/48

https://drgr.hud.gov/DRGRWeb/qpr.do? url=report.do&submit=Landing& submit=View... 4/30/2015

Amount

Amount

	This Report Period	Cumulative Actual Total / Expected
	Total	Total
# of Housing Units	1	97 262/338
# of Singlefamily Units	1	97 262/338

**Beneficiaries Performance Measures** 

	This Report Period			Cumulative Actual Total / Expected			
	Low	Mod	Total	Low	Mod	Total Low/	Mod%
# of Households	0	0	197	0/169	0/169	304/338	0
# Owner Households	0	0	197	0/169	0/169	304/338	0

#### **Cumulative Race Total**

	This R							Cumulative Actual Total				
		Owner		Renter	Tot	al Households		Owner		Renter	Total Households	
Direct Benefit (Households)		Hispanic/Latino	Total	Hispanic/Latino	Total	Hispanic/Latino	Total	Hispanic/Latino	Total	Hispanic/Latino	Total	Hispanic/Latino
White	152	2	0	0	152	2	244	4	0	0	244	4
Black/African American	2	0	0	0	2	0	5	0	0	0	5	C
Asian and White	1	0	0	0	1	0	2	0	0	0	2	C
Other multi- racial	1	0	0	0	1	0	4	3	0	0	4	3
Households Female	86		0		86		129		0		129	
Unknown	41	0	0	0	41	0	49	0	0	0	49	C

#### **Activity Description:**

The RREM program will provide grant awards to eligible homeowners for activities necessary to restore their storm-damaged homes, including rehabilitation, reconstruction, elevation and/or other mitigation activities. The program will also provide reimbursement for eligible expenses incurred prior to the implementation of this program. (UN) (SF) Round 1 05/13/13-05/12/15

#### **Location Description:**

Counties: Atlantic, Bergen, Cape May, Essex, Hudson, Middlesex, Monmouth, Ocean, and Union

#### **Activity Progress Narrative:**

In the first quarter of 2015, the RREM Program witnessed continued progress in moving past the grant signing phase of the program and through the completion of construction. While the State prepares to move the remaining pending funded applicants through the pre-grant signing process as the third round of HUD funding is approved, the State focused on pushing the overwhelming majority of homeowners funded through the Action Plan allocations I and II through grant signing. As of April 1st, over 89% of these applicants had signed a grant agreement in the RREM Program and were entering or under construction. The remaining applicants are being aggressively worked with to finish out the grant signing process.

DCA is also seeing a rapid increase in construction being completed and anticipates accelerated growth in the coming quarters. A total of 419 awarded households completed construction in the first quarter of 2015, of both LMI and non-LMI households. In addition, many more awarded households are similarly finishing or are already done with construction, and the State is in the process of collecting the necessary documentation to finalized the reporting of those homes. A total of \$86,058,802.90 was disbursed to homeowners in Quarter 1 of 2015. Between the anticipated processing of pending funded applicants using Action Plan allocation III funds, and the ramp up of construction in the spring season for the vast majority of projects now beyond the grant signing process, the State expects continued tremendous progress in the RREM rebuilding efforts in the coming months.

Restructuring between Round 1 and Round 2 was completed in April 2015. Activity expenditures in the State's accounting system will be settled in the second quarter of 2015 QPR report.

Activity Location:					
Address	City	State	Zip	Status / Accept	Visible on PDF?
214 Eisenhower Ave	Toms River Township	New Jersey	8751	Not Validated / N	Yes
1620 Beach Blvd	Lacey Township	New Jersey	8731	Not Validated / N	Yes
403 Kelly Ave	Tuckerton Borough	New Jersey	8087	Not Validated / N	Yes
1179 Beach Haven West Blvd	Stafford Township	New Jersey	8050	Not Validated / N	Yes
1215 Walter Blvd	Stafford Township	New Jersey	8050	Not Validated / N	Yes
167 Brennan Concourse	Berkeley Township	New Jersey	8721	Not Validated / N	Yes
413 N Barnegat Ave	Ship Bottom Borough	New Jersey	8008	Not Validated / N	Yes
17 N Captains Dr	Little Egg Harbor Township	New Jersey	8087	Not Validated / N	Yes
2207 Christine Ct	Point Pleasant Borough	New Jersey	8742	Not Validated / N	Yes
366 Orlando Dr	Toms River Township	New Jersey	8735	Not Validated / N	Yes
1641 East Dr	Point Pleasant Borough	New Jersey	8742	Not Validated / N	Yes
234 Coolidge Ave	Toms River Township	New Jersey	8751	Not Validated / N	Yes
56 Mary Alice Rd	Stafford Township	New Jersey	8050	Not Validated / N	Yes
586 Wood St	Toms River Township	New Jersey	8753	Not Validated / N	Yes
208 Central Ave	Point Pleasant Beach Borough	New Jersey	8742	Not Validated / N	Yes
93 Ocean Ave	Manasquan Borough	New Jersey	8736	Not Validated / N	Yes
134 S Captains Dr	Little Egg Harbor Township	New Jersey	8087	Not Validated / N	Yes

9 Center St 220 Haven Ave 476 Anchor Ave 922 5th St 35 Mark Dr 424 Twin Lakes Blvd 304 Coolidae Ave 7 Clearwater Way 1127 E Hickory Dr 5 E Brownson Ave 410 Lafayette Blvd 249 Everareen Dr 26 Itaska Place 5611 Long Beach Blvd 55 Ruth Ann Dr 251 S Shore Dr 203 Durborow Ave 63 15th St 59 Gooseneck Point Rd 415 Lorillard Ave 3253 Meadow St 2206 Christine Ct 9 Obispo Dr 33 A Hill St 801 Bay Ave 125 East Rd 14 S Spinnaker Dr 818 2nd St 304 Maine St 127 Bonita Rd 725 Charlotte St 144 West Ave 114 Caldwell Rd 1612 N Ohio Ave 908 2nd St 113 Lawrence Dr 9 Vardon Rd 32 Riverdale Ave # A 635 Bayview Dr 131 2nd Ave 35 Rosalvn Dr 101 N Burgee Dr 118 Woodland Ave 1225 Beach Blvd 1402 Sheridan Blvd 16 S Spinnaker Dr 57 Longman St 58 Driftwood Dr 518 Park Ave 1823 Washington Ave 71 Moonachie Rd 26 Beckert Dr 6 Lori Rd 95 Bavview Dr 32 Waterwitch Ave 70 Gooseneck Point Rd 106 Lafayette Pl 215 Fernwood Dr 137 Washington Ave 6 Tobago Ave 100 W 21st St 1299 Paul Blvd 20 Brainard Ave 209 Coolidge Ave 78 Dickman Dr 15 5th St 24 Pineview Ave 818 Bowline Dr 43 S Ensign Dr 19 Joan Dr 26 Bay Point Dr 39 W Raritan Dr 338 Stephan Ave 7 Ocean Ave 38 S Burgee Dr 138 Henry St

Sea Bright Borough Ocean City Tuckerton Borough Union Beach Borough Stafford Township Little Egg Harbor Township Toms River Township Toms River Township Lacey Township Long Beach Township Brigantine City Berkeley Township Oceanport Borough Long Beach Township Stafford Township Toms River Township Toms River Township Toms River Township Oceanport Borough Union Beach Borough Toms River Township Point Pleasant Borough Brick Township Union Beach Borough Ocean City Middletown Township Little Egg Harbor Township Union Beach Borough Toms River Township Ocean Township Toms River Township Ocean City Ocean Township Atlantic City Union Beach Borough Stafford Township Brigantine City Monmouth Beach Borough Toms River Township Manasquan Borough Stafford Township Little Egg Harbor Township Keansburg Borough Lacey Township Brigantine City Little Egg Harbor Township Toms River Township Brick Township Union Beach Borough Toms River Township Moonachie Borough Brick Township Monmouth Beach Borough Brick Township Highlands Borough Oceanport Borough Brigantine City Berkeley Township Avon-By-The-Sea Borough Toms River Township Long Beach Township Stafford Township Middletown Township Toms River Township Lavallette Borough Highlands Borough Keansburg Borough Lacev Township Little Egg Harbor Township Stafford Township Toms River Township Little Egg Harbor Township Toms River Township Highlands Borough Little Egg Harbor Township Union Beach Borough

New Jersey
New Jersey
New Jersey
New Jersey
New Jersey
New Jersey
New Jersey
New Jersey
New Jersey
New Jersey
New Jersey
New Jersey
New Jersev
New Jersey New Jersey
New Jersey
New Jersey
New Jersey
New Jersey
New Jersey
New Jersey
New Jersey
New Jersey
New Jersey
New Jersey
Now Jorcov
New Jersey

7760	Not Validated / N	Yes
8226	Not Validated / N	Yes
8087	Not Validated / N	Yes
7735	Not Validated / N	Yes
8050	Not Validated / N	Yes
8087	Not Validated / N	Yes
8751	Not Validated / N	Yes
8753	Not Validated / N	Yes
8734	Not Validated / N	Yes
8008	Not Validated / N	Yes
8203	Not Validated / N	Yes
8721	Not Validated / N	Yes
7757	Not Validated / N	Yes
8008	Not Validated / N	Yes
8050		
	Not Validated / N	Yes
8753	Not Validated / N	Yes
8751	Not Validated / N	Yes
8753	Not Validated / N	Yes
7757	Not Validated / N	Yes
7735	Not Validated / N	Yes
8753	Not Validated / N	Yes
8742	Not Validated / N	Yes
8723	Not Validated / N	Yes
7734	Not Validated / N	Yes
8226	Not Validated / N	Yes
7718	Not Validated / N	Yes
8087	Not Validated / N	Yes
7735	Not Validated / N	Yes
8753	Not Validated / N	Yes
8758	Not Validated / N	Yes
8753	Not Validated / N	Yes
8226	Not Validated / N	Yes
8005	Not Validated / N	Yes
8401	Not Validated / N	Yes
7735	Not Validated / N	Yes
8050	Not Validated / N	Yes
8203		Yes
7750	Not Validated / N Not Validated / N	Yes
8753	Not Validated / N	
		Yes
8736	Not Validated / N	Yes
8050	Not Validated / N	Yes
8087	Not Validated / N	Yes
7734	Not Validated / N	Yes
8731	Not Validated / N	Yes
8203	Not Validated / N	Yes
8087	Not Validated / N	Yes
8753	Not Validated / N	Yes
8723	Not Validated / N	Yes
7735	Not Validated / N	Yes
8751	Not Validated / N	Yes
7074	Not Validated / N	Yes
8723	Not Validated / N	Yes
7750	Not Validated / N	Yes
8723	Not Validated / N	Yes
7732	Not Validated / N	Yes
7757	Not Validated / N	Yes
8203	Not Validated / N	Yes
8721	Not Validated / N	Yes
7717	Not Validated / N	Yes
8753	Not Validated / N	Yes
8008	Not Validated / N	Yes
8050	Not Validated / N	Yes
7758	Not Validated / N	Yes
8751	Not Validated / N	Yes
8735	Not Validated / N	Yes
7732		Yes
7734	Not Validated / N	Yes
8731		Yes
8087	Not Validated / N	
		Yes
8050 8752		Yes
8753	Not Validated / N	Yes
8087		Yes
8753	Not Validated / N	Yes
7732	Not Validated / N	Yes
8087	Not Validated / N	Yes
7735	Not Validated / N	Yes

New Jersey

50 Riverdale Ave 325 4th St Apt 1 119 E Navasink Dr 533 George Rd 501 Edmunds Ave 309 Cedar Ave 258 Dogwood Dr 112 E Dory Dr 30 W Navasink Dr 315 Iroquois Ave 234 Montclair Rd S 51 Sunrise Way 111 N Ensign Dr 3 Lanark Ave 113 Washington Ave 129 Island View Dr 904 North Main St 311 Pine Ave 996 Jennifer Ln 422 W Cala Breeze Way 94 Lake Superior Dr 209 Central Ave Unit 4 1809 Capstan Dr 218 N 6th St 1072 Radio Rd 1355 Tioga Ter 17 W Potomac Dr 8 Ward Dr 7 Tudor Ave 726 2nd St 2208 Middle Ave 527 Lafavette Blvd 39 Muriel Dr 20 E Channel Way 16 Gravelly Point Rd 3709 Oxford Ln 213 Silver Beach Rd 228 Sunset Dr N 350 Lorillard Ave 410 Pine St 24 Lake Superior Dr 112 Point O Woods Dr 17 Riverdale Ave 7 Atlantic Way 307 1/2 Evergreen Avenue 1412 Pleasure Ave 1807 Binnacle Rd 5 E 26th St 1115 High Ave 1315 Barnegat Ave 115 Arnold Ave 38 Pilot Rd 3935 West Ave 2 Woollev St 226 Ocean Bay Blvd 83 Patty Lane 902 Clairmore Ave 39 Ward Dr 1061 Somers Point Rd 13 Sands Point Rd 49 2nd St 15 Gordon Ct 25 W Mohawk Dr 2305 Baltimore Ave 126 Herbert St 714 Buchanan St 4 Bluebeard Way 112 Fisenhower Ave 221 Newark Ave 13 Gordon Ct 52 Bertolotto Ave 74 Waterman Ave 322 N Somerset Ave 306 Lafayette Pl 263 William Cook Blvd

Berkeley Township Monmouth Beach Borough Jersey City Little Egg Harbor Township Toms River Township Union Beach Borough Manasquan Borough Berkeley Township Little Egg Harbor Township Little Egg Harbor Township Beach Haven Borough Barnegat Township Toms River Township Little Egg Harbor Township Middletown Township Point Pleasant Beach Borough Toms River Township Berkeley Township Manasquan Borough Stafford Township Little Egg Harbor Township Little Egg Harbor Township Point Pleasant Beach Borough Toms River Township Beach Haven Borough Little Egg Harbor Township Ocean City Little Egg Harbor Township Brick Township Berkelev Township Union Beach Borough Point Pleasant Borough Brigantine City Stafford Township Toms River Township Highlands Borough Ocean City Toms River Township Berkeley Township Union Beach Borough Union Beach Borough Little Egg Harbor Township Toms River Township Monmouth Beach Borough Sea Bright Borough Bradley Beach Borough Ocean City Lacey Township Long Beach Township Union Beach Borough Ship Bottom Borough Point Pleasant Beach Borough Toms River Township Ocean City Monmouth Beach Borough Toms River Township Stafford Township Lacey Township Brick Township Egg Harbor Township Ocean Township Highlands Borough Middletown Township Little Egg Harbor Township Lavallette Borough Union Beach Borough Toms River Township Ocean Township Toms River Townshin Lavallette Borough Middletown Township Little Ferry Borough Rumson Borough Ventnor City Brigantine City Stafford Township

N
New Jersey
New Jersey
New Jersey
New Jersey
New Jersey
New Jersey
nen serve,
Now Jorsov
New Jersey
New Jersey New Jersey
New Jersey New Jersey New Jersey
New Jersey New Jersey New Jersey
New Jersey New Jersey New Jersey New Jersey
New Jersey New Jersey New Jersey New Jersey New Jersey
New Jersey New Jersey New Jersey New Jersey New Jersey New Jersey
New Jersey New Jersey New Jersey New Jersey New Jersey New Jersey New Jersey
New Jersey New Jersey New Jersey New Jersey New Jersey New Jersey
New Jersey New Jersey New Jersey New Jersey New Jersey New Jersey New Jersey New Jersey New Jersey
New Jersey New Jersey New Jersey New Jersey New Jersey New Jersey New Jersey
New Jersey New Jersey New Jersey New Jersey New Jersey New Jersey New Jersey New Jersey New Jersey
New Jersey New Jersey
New Jersey New Jersey
New Jersey New Jersey
New Jersey New Jersey
New Jersey New Jersey
New Jersey New Jersey
New Jersey New Jersey
New Jersey New Jersey
New Jersey New Jersey
New Jersey New Jersey
New Jersey New Jersey
New Jersey New Jersey
New Jersey New Jersey
New Jersey New Jersey
New Jersey New Jersey
New Jersey New Jersey
New Jersey New Jersey
New Jersey New Jersey
New Jersey New Jersey
New Jersey New Jersey
New Jersey New Jersey
New Jersey New Jersey
New Jersey New Jersey
New Jersey New Jersey
New Jersey New Jersey
New Jersey New Jersey

8751Not Validated / N Yes7750Not Validated / N Yes7302Not Validated / N Yes8087Not Validated / N Yes8753Not Validated / N Yes8736Not Validated / N Yes8737Not Validated / N Yes8087Not Validated / N Yes8075Not Validated / N Yes8075Not Validated / N Yes8753Not Validated / N Yes8742Not Validated / N Yes8735Not Validated / N Yes8736Not Validated / N Yes8737Not Validated / N Yes8087Not Validated / N Yes8073Not Validated / N Yes8074Not Validated / N Yes8075Not Validated / N Yes8087Not Validated / N Yes8087Not Validated / N Yes8087Not Validated / N Yes8087Not Validated / N Yes8073Not Validated / N Yes8074Not Validated / N Yes8075Not Validated / N Yes8075Not Validated / N Yes8075Not Validated / N Yes8075Not Validated / N Yes80		
7302Not Validated / N Yes8087Not Validated / N Yes8753Not Validated / N Yes8736Not Validated / N Yes8737Not Validated / N Yes8087Not Validated / N Yes8087Not Validated / N Yes8088Not Validated / N Yes8087Not Validated / N Yes8087Not Validated / N Yes8087Not Validated / N Yes8087Not Validated / N Yes8742Not Validated / N Yes8742Not Validated / N Yes8744Not Validated / N Yes8745Not Validated / N Yes8746Not Validated / N Yes8070Not Validated / N Yes8087Not Validated / N Yes8050Not Validated / N Yes8742Not Validated / N Yes8743Not Validated / N Yes8744Not Validated / N Yes8745Not Validated / N Yes8745Not Validated / N Yes8745Not Validated / N Yes8755Not Validated / N Yes8751Not Validated / N Yes8753Not Validated / N Yes87	8751	Not Validated / N Yes
8087Not Validated / N Yes8753Not Validated / N Yes8736Not Validated / N Yes8737Not Validated / N Yes8087Not Validated / N Yes8087Not Validated / N Yes8088Not Validated / N Yes8087Not Validated / N Yes8087Not Validated / N Yes8087Not Validated / N Yes8087Not Validated / N Yes8742Not Validated / N Yes8742Not Validated / N Yes8735Not Validated / N Yes8735Not Validated / N Yes8736Not Validated / N Yes8071Not Validated / N Yes8087Not Validated / N Yes8074Not Validated / N Yes8742Not Validated / N Yes8735Not Validated / N Yes8742Not Validated / N Yes8735Not Validated / N Yes87		
8753Not Validated / N Yes7735Not Validated / N Yes8736Not Validated / N Yes8087Not Validated / N Yes8087Not Validated / N Yes80887Not Validated / N Yes8005Not Validated / N Yes8005Not Validated / N Yes8073Not Validated / N Yes8087Not Validated / N Yes8753Not Validated / N Yes8742Not Validated / N Yes8735Not Validated / N Yes8736Not Validated / N Yes8737Not Validated / N Yes8087Not Validated / N Yes80887Not Validated / N Yes8087Not Validated / N Yes80887Not Validated / N Yes8087Not Validated / N Yes8050Not Validated / N Yes8050Not Validated / N Yes8051Not Validated / N Yes8052Not Validated / N Yes <td< td=""><td></td><td></td></td<>		
7735Not Validated / N Yes8736Not Validated / N Yes8087Not Validated / N Yes8087Not Validated / N Yes8008Not Validated / N Yes8008Not Validated / N Yes8007Not Validated / N Yes8073Not Validated / N Yes8753Not Validated / N Yes8774Not Validated / N Yes8735Not Validated / N Yes8736Not Validated / N Yes8737Not Validated / N Yes8738Not Validated / N Yes8739Not Validated / N Yes8087Not Validated / N Yes8087Not Validated / N Yes8087Not Validated / N Yes8087Not Validated / N Yes8088Not Validated / N Yes8087Not Validated / N Yes8088Not Validated / N Yes8087Not Validated / N Yes8742Not Validated / N Yes8742Not Validated / N Yes8743Not Validated / N Yes8744Not Validated / N Yes8745Not Validated / N Yes8745Not Validated / N Yes8753Not Validated / N Yes8753Not Validated / N Yes8753Not Validated / N Yes8753Not Validated / N Yes8754Not Validated / N Yes87		
8736Not Validated / N Yes8721Not Validated / N Yes8087Not Validated / N Yes8087Not Validated / N Yes8005Not Validated / N Yes8005Not Validated / N Yes8075Not Validated / N Yes8753Not Validated / N Yes8742Not Validated / N Yes8735Not Validated / N Yes8736Not Validated / N Yes8737Not Validated / N Yes8736Not Validated / N Yes8077Not Validated / N Yes8087Not Validated / N Yes8741Not Validated / N Yes8742Not Validated / N Yes8743Not Validated / N Yes8744Not Validated / N Yes8753Not Validated / N Yes8753Not Validated / N Yes8754Not Validated / N Yes8755Not Validated / N Yes8755Not Validated / N Yes8756Not Validated / N Yes8757Not Validated / N Yes87		
8721Not Validated / N Yes8087Not Validated / N Yes8008Not Validated / N Yes8008Not Validated / N Yes8005Not Validated / N Yes8057Not Validated / N Yes8753Not Validated / N Yes8742Not Validated / N Yes8735Not Validated / N Yes8735Not Validated / N Yes8736Not Validated / N Yes8737Not Validated / N Yes8087Not Validated / N Yes8732Not Validated / N Yes8741Not Validated / N Yes8735Not Validated / N Yes8742Not Validated / N Yes8735Not Validated / N Yes8736Not Validated / N Yes87		
8087Not Validated / N Yes8008Not Validated / N Yes8005Not Validated / N Yes8073Not Validated / N Yes8742Not Validated / N Yes8742Not Validated / N Yes8735Not Validated / N Yes8742Not Validated / N Yes8736Not Validated / N Yes8087Not Validated / N Yes8087Not Validated / N Yes8087Not Validated / N Yes8087Not Validated / N Yes8074Not Validated / N Yes8075Not Validated / N Yes8074Not Validated / N Yes8075Not Validated / N Yes8076Not Validated / N Yes8077Not Validated / N Yes8078Not Validated / N Yes8074Not Validated / N Yes8075Not Validated / N Yes8741Not Validated / N Yes8742Not Validated / N Yes8743Not Validated / N Yes8744Not Validated / N Yes8745Not Validated / N Yes8735Not Validated / N Yes8739Not Validated / N Yes8739Not Validated / N Yes8731Not Validated / N Yes8733Not Validated / N Yes8734Not Validated / N Yes8735Not Validated / N Yes8736Not Validated / N Yes8737Not Validated / N Yes8738Not Validated / N Yes8739Not Validated / N Yes8731Not Validated / N Yes87		
8008Not Validated / N Yes8005Not Validated / N Yes8753Not Validated / N Yes87754Not Validated / N Yes8742Not Validated / N Yes8735Not Validated / N Yes8735Not Validated / N Yes8736Not Validated / N Yes8087Not Validated / N Yes8088Not Validated / N Yes8087Not Validated / N Yes8742Not Validated / N Yes8742Not Validated / N Yes8743Not Validated / N Yes8744Not Validated / N Yes8735Not Validated / N Yes8735Not Validated / N Yes8739Not Validated / N Yes8739Not Validated / N Yes8731Not Validated / N Yes8733Not Validated / N Yes8734Not Validated / N Yes8735Not Validated / N Yes8736Not Validated / N Yes8737Not Validated / N Yes8738Not Validated / N Yes8739Not Validated / N Yes8731Not Validated / N Yes8	8087	Not Validated / N Yes
8005Not Validated / N Yes8753Not Validated / N Yes8087Not Validated / N Yes87758Not Validated / N Yes8742Not Validated / N Yes8735Not Validated / N Yes8736Not Validated / N Yes8050Not Validated / N Yes8050Not Validated / N Yes8087Not Validated / N Yes8087Not Validated / N Yes8087Not Validated / N Yes8087Not Validated / N Yes8088Not Validated / N Yes8087Not Validated / N Yes8088Not Validated / N Yes8087Not Validated / N Yes8087Not Validated / N Yes8087Not Validated / N Yes8087Not Validated / N Yes8742Not Validated / N Yes8742Not Validated / N Yes8743Not Validated / N Yes8744Not Validated / N Yes8745Not Validated / N Yes8742Not Validated / N Yes8735Not Validated / N Yes8742Not Validated / N Yes8735Not Validated / N Yes8736Not Validated / N Yes8737Not Validated / N Yes8738Not Validated / N Yes8739Not Validated / N Yes8731Not Validated / N Yes8735Not Validated / N Yes8		
8753Not Validated / N Yes8087Not Validated / N Yes7758Not Validated / N Yes8742Not Validated / N Yes8735Not Validated / N Yes8736Not Validated / N Yes8737Not Validated / N Yes8050Not Validated / N Yes8051Not Validated / N Yes8052Not Validated / N Yes8087Not Validated / N Yes8087Not Validated / N Yes8087Not Validated / N Yes8088Not Validated / N Yes8087Not Validated / N Yes8742Not Validated / N Yes8742Not Validated / N Yes8743Not Validated / N Yes8744Not Validated / N Yes8745Not Validated / N Yes8745Not Validated / N Yes8755Not Validated / N Yes8756Not Validated / N Yes8757Not Validated / N Yes8753Not Validated / N Yes8754Not Validated / N Yes8755Not Validated / N Yes8756Not Validated / N Yes8757Not Validated / N Yes8758Not Validated / N Yes8759Not Validated / N Yes8750Not Validated / N Yes8751Not Validated / N Yes87		
8087Not Validated / N Yes7758Not Validated / N Yes8742Not Validated / N Yes8735Not Validated / N Yes8736Not Validated / N Yes8050Not Validated / N Yes8051Not Validated / N Yes8087Not Validated / N Yes8732Not Validated / N Yes8741Not Validated / N Yes8742Not Validated / N Yes8050Not Validated / N Yes8050Not Validated / N Yes8732Not Validated / N Yes8733Not Validated / N Yes8734Not Validated / N Yes8735Not Validated / N Yes8735Not Validated / N Yes8753Not Validated / N Yes8753Not Validated / N Yes8754Not Validated / N Yes8755Not Validated / N Yes8756Not Validated / N Yes8757Not Validated / N Yes8758Not Validated / N Yes8753Not Validated / N Yes8754Not Validated / N Yes87		
7758Not Validated / N Yes8742Not Validated / N Yes8735Not Validated / N Yes8735Not Validated / N Yes8736Not Validated / N Yes8050Not Validated / N Yes8051Not Validated / N Yes8087Not Validated / N Yes8732Not Validated / N Yes8741Not Validated / N Yes8742Not Validated / N Yes8735Not Validated / N Yes8735Not Validated / N Yes8739Not Validated / N Yes8739Not Validated / N Yes8739Not Validated / N Yes8731Not Validated / N Yes8733Not Validated / N Yes8734Not Validated / N Yes8735Not Validated / N Yes8736Not Validated / N Yes8737Not Validated / N Yes8738Not Validated / N Yes8739Not Validated / N Yes8731Not Validated / N Yes8733Not Validated / N Yes8744Not Validated / N Yes8753Not Validated / N Yes87		
8742Not Validated / N Yes8735Not Validated / N Yes8736Not Validated / N Yes8737Not Validated / N Yes8050Not Validated / N Yes8051Not Validated / N Yes8087Not Validated / N Yes8087Not Validated / N Yes8073Not Validated / N Yes8087Not Validated / N Yes8732Not Validated / N Yes8741Not Validated / N Yes8742Not Validated / N Yes8743Not Validated / N Yes8735Not Validated / N Yes8735Not Validated / N Yes8739Not Validated / N Yes8739Not Validated / N Yes8739Not Validated / N Yes8735Not Validated / N Yes8735Not Validated / N Yes8753Not Validated / N Yes8753Not Validated / N Yes8753Not Validated / N Yes8753Not Validated / N Yes8754Not Validated / N Yes8755Not Validated / N Yes8756Not Validated / N Yes8757Not Validated / N Yes8758Not Validated / N Yes8759Not Validated / N Yes8759Not Validated / N Yes87		
8721Not Validated / N Yes8736Not Validated / N Yes8050Not Validated / N Yes8087Not Validated / N Yes8087Not Validated / N Yes8742Not Validated / N Yes8073Not Validated / N Yes8087Not Validated / N Yes8732Not Validated / N Yes8742Not Validated / N Yes8741Not Validated / N Yes8742Not Validated / N Yes8743Not Validated / N Yes8744Not Validated / N Yes8735Not Validated / N Yes8736Not Validated / N Yes8737Not Validated / N Yes8738Not Validated / N Yes8739Not Validated / N Yes8751Not Validated / N Yes8753Not Validated / N Yes8754Not Validated / N Yes8755Not Validated / N Yes8750Not Validated / N Yes8751Not Validated / N Yes8753Not Validated / N Yes8754Not Validated / N Yes8755Not Validated / N Yes8754Not Validated / N Yes8755Not Validated / N Yes8756Not Validated / N Yes8757Not Validated / N Yes8758Not Validated / N Yes8758Not Validated / N Yes87	8742	
8736Not Validated / N Yes8050Not Validated / N Yes8087Not Validated / N Yes8087Not Validated / N Yes8087Not Validated / N Yes80742Not Validated / N Yes8008Not Validated / N Yes8008Not Validated / N Yes8087Not Validated / N Yes8087Not Validated / N Yes8087Not Validated / N Yes8087Not Validated / N Yes8732Not Validated / N Yes8742Not Validated / N Yes8742Not Validated / N Yes8742Not Validated / N Yes8742Not Validated / N Yes8735Not Validated / N Yes8736Not Validated / N Yes8737Not Validated / N Yes8738Not Validated / N Yes8739Not Validated / N Yes8731Not Validated / N Yes8753Not Validated / N Yes8754Not Validated / N Yes8755Not Validated / N Yes8750Not Validated / N Yes8751Not Validated / N Yes8753Not Validated / N Yes8754Not Validated / N Yes8755Not Validated / N Yes8755Not Validated / N Yes8756Not Validated / N Yes8757Not Validated / N Yes8758Not Validated / N Yes8758Not Validated / N Yes8759Not Validated / N Yes8759Not Validated / N Yes8751Not Validated / N Yes8	8735	
8050Not Validated / N Yes8087Not Validated / N Yes8087Not Validated / N Yes8742Not Validated / N Yes8753Not Validated / N Yes8087Not Validated / N Yes80887Not Validated / N Yes8087Not Validated / N Yes8087Not Validated / N Yes8087Not Validated / N Yes8087Not Validated / N Yes8742Not Validated / N Yes8735Not Validated / N Yes8735Not Validated / N Yes8735Not Validated / N Yes8739Not Validated / N Yes8751Not Validated / N Yes8753Not Validated / N Yes8753Not Validated / N Yes8753Not Validated / N Yes7750Not Validated / N Yes8753Not Validated / N Yes8753Not Validated / N Yes8754Not Validated / N Yes8755Not Validated / N Yes8753Not Validated / N Yes8754Not Validated / N Yes8755Not Validated / N Yes8755Not Validated / N Yes8755Not Validated / N Yes8756Not Validated / N Yes8757Not Validated / N Yes8758Not Validated / N Yes8758Not Validated / N Yes8		
8087Not Validated / N Yes8087Not Validated / N Yes8742Not Validated / N Yes8753Not Validated / N Yes8008Not Validated / N Yes8007Not Validated / N Yes8087Not Validated / N Yes8087Not Validated / N Yes8087Not Validated / N Yes8087Not Validated / N Yes8732Not Validated / N Yes8741Not Validated / N Yes8741Not Validated / N Yes8742Not Validated / N Yes8050Not Validated / N Yes8050Not Validated / N Yes8735Not Validated / N Yes8735Not Validated / N Yes8735Not Validated / N Yes8739Not Validated / N Yes8751Not Validated / N Yes8753Not Validated / N Yes8753Not Validated / N Yes8753Not Validated / N Yes8754Not Validated / N Yes8755Not Validated / N Yes8750Not Validated / N Yes8720Not Validated / N Yes8731Not Validated / N Yes8008Not Validated / N Yes8008Not Validated / N Yes8753Not Validated / N Yes8754Not Validated / N Yes8755Not Validated / N Yes8754Not Validated / N Yes8755Not Validated / N Yes8756Not Validated / N Yes8757Not Validated / N Yes8758Not Validated / N Yes87		
8087Not Validated / N Yes8742Not Validated / N Yes8753Not Validated / N Yes8008Not Validated / N Yes8087Not Validated / N Yes8732Not Validated / N Yes8733Not Validated / N Yes8741Not Validated / N Yes8742Not Validated / N Yes8050Not Validated / N Yes8051Not Validated / N Yes8732Not Validated / N Yes8733Not Validated / N Yes8734Not Validated / N Yes8735Not Validated / N Yes8739Not Validated / N Yes8751Not Validated / N Yes8753Not Validated / N Yes8753Not Validated / N Yes8753Not Validated / N Yes8754Not Validated / N Yes8755Not Validated / N Yes8750Not Validated / N Yes8731Not Validated / N Yes8733Not Validated / N Yes8742Not Validated / N Yes8753Not Validated / N Yes8753Not Validated / N Yes8754Not Validated / N Yes8755Not Validated / N Yes8754Not Validated / N Yes8755Not Validated / N Yes8754Not Validated / N Yes8755Not Validated / N Yes8754Not Validated / N Yes87		
8742Not Validated / N Yes8753Not Validated / N Yes8008Not Validated / N Yes8008Not Validated / N Yes8026Not Validated / N Yes8027Not Validated / N Yes8087Not Validated / N Yes8087Not Validated / N Yes8087Not Validated / N Yes8732Not Validated / N Yes8741Not Validated / N Yes8741Not Validated / N Yes8742Not Validated / N Yes8050Not Validated / N Yes8735Not Validated / N Yes8735Not Validated / N Yes8736Not Validated / N Yes8737Not Validated / N Yes8739Not Validated / N Yes8751Not Validated / N Yes8753Not Validated / N Yes8753Not Validated / N Yes8753Not Validated / N Yes8754Not Validated / N Yes8755Not Validated / N Yes8756Not Validated / N Yes8731Not Validated / N Yes8733Not Validated / N Yes8742Not Validated / N Yes8753Not Validated / N Yes8753Not Validated / N Yes8753Not Validated / N Yes8754Not Validated / N Yes8755Not Validated / N Yes8754Not Validated / N Yes8755Not Validated / N Yes8753Not Validated / N Yes8754Not Validated / N Yes8755Not Validated / N Yes87		
8753Not Validated / N Yes8008Not Validated / N Yes8087Not Validated / N Yes8226Not Validated / N Yes8732Not Validated / N Yes8732Not Validated / N Yes8733Not Validated / N Yes8741Not Validated / N Yes8742Not Validated / N Yes8743Not Validated / N Yes8744Not Validated / N Yes8050Not Validated / N Yes8735Not Validated / N Yes8736Not Validated / N Yes8737Not Validated / N Yes8738Not Validated / N Yes8739Not Validated / N Yes8731Not Validated / N Yes8753Not Validated / N Yes8753Not Validated / N Yes8754Not Validated / N Yes8755Not Validated / N Yes8756Not Validated / N Yes8757Not Validated / N Yes8758Not Validated / N Yes8751Not Validated / N Yes8753Not Validated / N Yes8754Not Validated / N Yes8755Not Validated / N Yes8753Not Validated / N Yes8754Not Validated / N Yes8755Not Validated / N Yes8756Not Validated / N Yes8757Not Validated / N Yes8758Not Validated / N Yes8758Not Validated / N Yes8759Not Validated / N Yes8751Not Validated / N Yes8753Not Validated / N Yes87		
8008Not Validated / N Yes8087Not Validated / N Yes8226Not Validated / N Yes8087Not Validated / N Yes8732Not Validated / N Yes8741Not Validated / N Yes8741Not Validated / N Yes8742Not Validated / N Yes8742Not Validated / N Yes8743Not Validated / N Yes8744Not Validated / N Yes8735Not Validated / N Yes8736Not Validated / N Yes8737Not Validated / N Yes8738Not Validated / N Yes8739Not Validated / N Yes8731Not Validated / N Yes8753Not Validated / N Yes8753Not Validated / N Yes8753Not Validated / N Yes7750Not Validated / N Yes8751Not Validated / N Yes8753Not Validated / N Yes8754Not Validated / N Yes8755Not Validated / N Yes8751Not Validated / N Yes8752Not Validated / N Yes8753Not Validated / N Yes8754Not Validated / N Yes8755Not Validated / N Yes8755Not Validated / N Yes8755Not Validated / N Yes8756Not Validated / N Yes8757Not Validated / N Yes8758Not Validated / N Yes8759Not Validated / N Yes8759Not Validated / N Yes8751Not Validated / N Yes8753Not Validated / N Yes87		,
8226Not Validated / N Yes8087Not Validated / N Yes8732Not Validated / N Yes8741Not Validated / N Yes8742Not Validated / N Yes8742Not Validated / N Yes8050Not Validated / N Yes8050Not Validated / N Yes8735Not Validated / N Yes8735Not Validated / N Yes8736Not Validated / N Yes8737Not Validated / N Yes8738Not Validated / N Yes8739Not Validated / N Yes8751Not Validated / N Yes8753Not Validated / N Yes8753Not Validated / N Yes8753Not Validated / N Yes8753Not Validated / N Yes7750Not Validated / N Yes7760Not Validated / N Yes7720Not Validated / N Yes8731Not Validated / N Yes8733Not Validated / N Yes8008Not Validated / N Yes8008Not Validated / N Yes8742Not Validated / N Yes8753Not Validated / N Yes8754Not Validated / N Yes8755Not Validated / N Yes8756Not Validated / N Yes8758Not Validated / N Yes87	8008	
8087Not Validated / N Yes8732Not Validated / N Yes8741Not Validated / N Yes8741Not Validated / N Yes8742Not Validated / N Yes8203Not Validated / N Yes8050Not Validated / N Yes8735Not Validated / N Yes8735Not Validated / N Yes8737Not Validated / N Yes8738Not Validated / N Yes8739Not Validated / N Yes8739Not Validated / N Yes8735Not Validated / N Yes8735Not Validated / N Yes8735Not Validated / N Yes8753Not Validated / N Yes8753Not Validated / N Yes8753Not Validated / N Yes8754Not Validated / N Yes8755Not Validated / N Yes8756Not Validated / N Yes8757Not Validated / N Yes8008Not Validated / N Yes80108Not Validated / N Yes8026Not Validated / N Yes80731Not Validated / N Yes80742Not Validated / N Yes80753Not Validated / N Yes8753Not Validated / N Yes8754Not Validated / N Yes8755Not Validated / N Yes8754Not Validated / N Yes8755Not Validated / N Yes8758Not Validated / N Yes8753Not Validated / N Yes8754Not Validated / N Yes8755Not Validated / N Yes8756Not Validated / N Yes <t< td=""><td>8087</td><td>Not Validated / N Yes</td></t<>	8087	Not Validated / N Yes
8732Not Validated / N Yes8741Not Validated / N Yes7735Not Validated / N Yes8742Not Validated / N Yes8030Not Validated / N Yes8050Not Validated / N Yes8735Not Validated / N Yes8735Not Validated / N Yes8737Not Validated / N Yes8738Not Validated / N Yes8739Not Validated / N Yes8739Not Validated / N Yes8751Not Validated / N Yes8753Not Validated / N Yes8750Not Validated / N Yes8751Not Validated / N Yes8753Not Validated / N Yes8754Not Validated / N Yes8755Not Validated / N Yes8008Not Validated / N Yes8008Not Validated / N Yes8742Not Validated / N Yes8753Not Validated / N Yes8754Not Validated / N Yes8755Not Validated / N Yes8756Not Validated / N Yes8757Not Validated / N Yes8758Not Validated / N Yes8758Not Validated / N Yes8753Not Validated / N Yes8754Not Validated / N Yes8755Not Validated / N Yes8756Not Validated / N Yes8757Not Validated / N Yes8758Not Validated / N Yes87	8226	
8741Not Validated / N Yes7735Not Validated / N Yes8742Not Validated / N Yes8203Not Validated / N Yes8050Not Validated / N Yes8735Not Validated / N Yes8735Not Validated / N Yes8736Not Validated / N Yes8737Not Validated / N Yes8738Not Validated / N Yes8739Not Validated / N Yes8739Not Validated / N Yes8751Not Validated / N Yes8753Not Validated / N Yes8753Not Validated / N Yes8753Not Validated / N Yes8753Not Validated / N Yes7750Not Validated / N Yes7720Not Validated / N Yes8008Not Validated / N Yes8731Not Validated / N Yes8008Not Validated / N Yes8008Not Validated / N Yes8008Not Validated / N Yes8008Not Validated / N Yes8753Not Validated / N Yes8754Not Validated / N Yes8755Not Validated / N Yes8756Not Validated / N Yes8723Not Validated / N Yes8734Not Validated / N Yes8735Not Validated / N Yes8736Not Validated / N Yes8737Not Validated / N Yes8738Not Validated / N Yes8739Not Validated / N Yes8735Not Validated / N Yes8735Not Validated / N Yes8735Not Validated / N Yes87		
7735Not Validated / N Yes8742Not Validated / N Yes8203Not Validated / N Yes8050Not Validated / N Yes8735Not Validated / N Yes8735Not Validated / N Yes8737Not Validated / N Yes8738Not Validated / N Yes8739Not Validated / N Yes8739Not Validated / N Yes8731Not Validated / N Yes8735Not Validated / N Yes8735Not Validated / N Yes8753Not Validated / N Yes8753Not Validated / N Yes8753Not Validated / N Yes8750Not Validated / N Yes7760Not Validated / N Yes7750Not Validated / N Yes8731Not Validated / N Yes8008Not Validated / N Yes8008Not Validated / N Yes8008Not Validated / N Yes8008Not Validated / N Yes8753Not Validated / N Yes8754Not Validated / N Yes8755Not Validated / N Yes8754Not Validated / N Yes8755Not Validated / N Yes8758Not Validated / N Yes8753Not Validated / N Yes8754Not Validated / N Yes8755Not Validated / N Yes8756Not Validated / N Yes8757Not Validated / N Yes8758Not Validated / N Yes8759Not Validated / N Yes8751Not Validated / N Yes8753Not Validated / N Yes87		
8742Not Validated / N Yes8203Not Validated / N Yes8050Not Validated / N Yes8735Not Validated / N Yes8736Not Validated / N Yes8737Not Validated / N Yes8739Not Validated / N Yes8731Not Validated / N Yes8735Not Validated / N Yes8735Not Validated / N Yes8737Not Validated / N Yes8737Not Validated / N Yes8737Not Validated / N Yes8738Not Validated / N Yes8751Not Validated / N Yes7750Not Validated / N Yes7760Not Validated / N Yes7720Not Validated / N Yes8731Not Validated / N Yes8731Not Validated / N Yes8733Not Validated / N Yes8742Not Validated / N Yes8742Not Validated / N Yes8753Not Validated / N Yes8754Not Validated / N Yes8755Not Validated / N Yes8734Not Validated / N Yes8735Not Validated / N Yes8738Not Validated / N Yes8738Not Validated / N Yes8735Not Validated / N Yes87		
8203Not Validated / N Yes8050Not Validated / N Yes8735Not Validated / N Yes8735Not Validated / N Yes8739Not Validated / N Yes8739Not Validated / N Yes8739Not Validated / N Yes8731Not Validated / N Yes7735Not Validated / N Yes7735Not Validated / N Yes8751Not Validated / N Yes7735Not Validated / N Yes7736Not Validated / N Yes7750Not Validated / N Yes7760Not Validated / N Yes7720Not Validated / N Yes7720Not Validated / N Yes8088Not Validated / N Yes8731Not Validated / N Yes8731Not Validated / N Yes8733Not Validated / N Yes8742Not Validated / N Yes8753Not Validated / N Yes8753Not Validated / N Yes8754Not Validated / N Yes8755Not Validated / N Yes8754Not Validated / N Yes8755Not Validated / N Yes8758Not Validated / N Yes8758Not Validated / N Yes8753Not Validated / N Yes8754Not Validated / N Yes8755Not Validated / N Yes87		,
8050Not Validated / N Yes8735Not Validated / N Yes8735Not Validated / N Yes8226Not Validated / N Yes8739Not Validated / N Yes8739Not Validated / N Yes8751Not Validated / N Yes8753Not Validated / N Yes7735Not Validated / N Yes8753Not Validated / N Yes8753Not Validated / N Yes7750Not Validated / N Yes7760Not Validated / N Yes7760Not Validated / N Yes7720Not Validated / N Yes8226Not Validated / N Yes8731Not Validated / N Yes8008Not Validated / N Yes8008Not Validated / N Yes8008Not Validated / N Yes8008Not Validated / N Yes8742Not Validated / N Yes8753Not Validated / N Yes8753Not Validated / N Yes8754Not Validated / N Yes8755Not Validated / N Yes8754Not Validated / N Yes8755Not Validated / N Yes8758Not Validated / N Yes8753Not Validated / N Yes8753Not Validated / N Yes8754Not Validated / N Yes8755Not Validated / N Yes87		
7732Not Validated / N Yes8226Not Validated / N Yes8739Not Validated / N Yes8751Not Validated / N Yes8751Not Validated / N Yes7735Not Validated / N Yes7735Not Validated / N Yes7735Not Validated / N Yes8753Not Validated / N Yes7750Not Validated / N Yes7760Not Validated / N Yes7720Not Validated / N Yes7720Not Validated / N Yes8087Not Validated / N Yes8073Not Validated / N Yes8073Not Validated / N Yes8008Not Validated / N Yes8008Not Validated / N Yes8073Not Validated / N Yes8074Not Validated / N Yes8753Not Validated / N Yes8754Not Validated / N Yes8755Not Validated / N Yes8756Not Validated / N Yes8757Not Validated / N Yes8758Not Validated / N Yes8758Not Validated / N Yes8753Not Validated / N Yes8754Not Validated / N Yes8755Not Validated / N Yes87		
8226Not Validated / N Yes8739Not Validated / N Yes8731Not Validated / N Yes7735Not Validated / N Yes7735Not Validated / N Yes8087Not Validated / N Yes8753Not Validated / N Yes7750Not Validated / N Yes7750Not Validated / N Yes7760Not Validated / N Yes7720Not Validated / N Yes7720Not Validated / N Yes8087Not Validated / N Yes8731Not Validated / N Yes8008Not Validated / N Yes8008Not Validated / N Yes8008Not Validated / N Yes8008Not Validated / N Yes8742Not Validated / N Yes8753Not Validated / N Yes8753Not Validated / N Yes8754Not Validated / N Yes8755Not Validated / N Yes8734Not Validated / N Yes8735Not Validated / N Yes8734Not Validated / N Yes8735Not Validated / N Yes8736Not Validated / N Yes87373Not Validated / N Yes8735Not Validated / N Yes8	8735	Not Validated / N Yes
8739Not Validated / N Yes8751Not Validated / N Yes7735Not Validated / N Yes7735Not Validated / N Yes8087Not Validated / N Yes8087Not Validated / N Yes8753Not Validated / N Yes8753Not Validated / N Yes7750Not Validated / N Yes7720Not Validated / N Yes8721Not Validated / N Yes8088Not Validated / N Yes8008Not Validated / N Yes8753Not Validated / N Yes8754Not Validated / N Yes8755Not Validated / N Yes8756Not Validated / N Yes8723Not Validated / N Yes8723Not Validated / N Yes8723Not Validated / N Yes8758Not Validated / N Yes8755Not Validated / N Yes87	7732	Not Validated / N Yes
8751Not Validated / N Yes7735Not Validated / N Yes7735Not Validated / N Yes8087Not Validated / N Yes8087Not Validated / N Yes8753Not Validated / N Yes7750Not Validated / N Yes7750Not Validated / N Yes7750Not Validated / N Yes7720Not Validated / N Yes8721Not Validated / N Yes8088Not Validated / N Yes8008Not Validated / N Yes8008Not Validated / N Yes8008Not Validated / N Yes8742Not Validated / N Yes8753Not Validated / N Yes8753Not Validated / N Yes8754Not Validated / N Yes8755Not Validated / N Yes8756Not Validated / N Yes8723Not Validated / N Yes8734Not Validated / N Yes8735Not Validated / N Yes8738Not Validated / N Yes8735Not Validated / N Yes8735Not Validated / N Yes8735Not Validated / N Yes8735Not Validated / N Yes8753Not Validated / N Yes8753Not Validated / N Yes8753Not Validated / N Yes8754Not Validated / N Yes8755Not Validated / N Yes8756Not Validated / N Yes8757Not Validated / N Yes8758Not Validated / N Yes8759Not Validated / N Yes8751Not Validated / N Yes87		
7735Not Validated / N Yes7735Not Validated / N Yes8087Not Validated / N Yes8087Not Validated / N Yes8753Not Validated / N Yes7750Not Validated / N Yes7760Not Validated / N Yes7760Not Validated / N Yes7760Not Validated / N Yes8720Not Validated / N Yes8226Not Validated / N Yes8008Not Validated / N Yes8008Not Validated / N Yes8008Not Validated / N Yes8008Not Validated / N Yes8742Not Validated / N Yes8753Not Validated / N Yes8753Not Validated / N Yes8753Not Validated / N Yes8755Not Validated / N Yes8735Not Validated / N Yes8734Not Validated / N Yes8758Not Validated / N Yes8758Not Validated / N Yes8758Not Validated / N Yes8753Not Validated / N Yes8754Not Validated / N Yes8755Not Validated / N Yes8756Not Validated / N Yes8757Not Validated / N Yes8758Not Validated / N Yes8755Not Validated / N Yes8755Not Validated / N Yes8756Not Validated / N Yes8757Not Validated / N Yes87		
7735Not Validated / N Yes8087Not Validated / N Yes8753Not Validated / N Yes8753Not Validated / N Yes7750Not Validated / N Yes7760Not Validated / N Yes7760Not Validated / N Yes7720Not Validated / N Yes8226Not Validated / N Yes8088Not Validated / N Yes8008Not Validated / N Yes8008Not Validated / N Yes8008Not Validated / N Yes8742Not Validated / N Yes8753Not Validated / N Yes8753Not Validated / N Yes8753Not Validated / N Yes8755Not Validated / N Yes8755Not Validated / N Yes8734Not Validated / N Yes8735Not Validated / N Yes8738Not Validated / N Yes8758Not Validated / N Yes8758Not Validated / N Yes8753Not Validated / N Yes8754Not Validated / N Yes8755Not Validated / N Yes8755Not Validated / N Yes8756Not Validated / N Yes8757Not Validated / N Yes8758Not Validated / N Yes8755Not Validated / N Yes8756Not Validated / N Yes8757Not Validated / N Yes8758Not Validated / N Yes87		
8087Not Validated / N Yes8753Not Validated / N Yes7750Not Validated / N Yes7760Not Validated / N Yes7760Not Validated / N Yes7760Not Validated / N Yes7720Not Validated / N Yes8226Not Validated / N Yes8731Not Validated / N Yes8731Not Validated / N Yes8008Not Validated / N Yes8008Not Validated / N Yes8742Not Validated / N Yes8753Not Validated / N Yes8753Not Validated / N Yes8754Not Validated / N Yes8755Not Validated / N Yes8756Not Validated / N Yes8723Not Validated / N Yes8758Not Validated / N Yes8758Not Validated / N Yes8758Not Validated / N Yes8758Not Validated / N Yes8755Not Validated / N Yes8756Not Validated / N Yes8757Not Validated / N Yes8758Not Validated / N Yes8759Not Validated / N Yes8759Not Validated / N Yes87		
7750Not Validated / N Yes7760Not Validated / N Yes7720Not Validated / N Yes8226Not Validated / N Yes82731Not Validated / N Yes8008Not Validated / N Yes8073Not Validated / N Yes8742Not Validated / N Yes8753Not Validated / N Yes8754Not Validated / N Yes8755Not Validated / N Yes8734Not Validated / N Yes8735Not Validated / N Yes8734Not Validated / N Yes8735Not Validated / N Yes8758Not Validated / N Yes8735Not Validated / N Yes8735Not Validated / N Yes8735Not Validated / N Yes8753Not Validated / N Yes8754Not Validated / N Yes8755Not Validated / N Yes8758Not Validated / N Yes8755Not Validated / N Yes8755Not Validated / N Yes8755Not Validated / N Yes8756Not Validated / N Yes8757Not Validated / N Yes8760Not Validated / N Yes8406Not Validated / N Yes8203Not Validated / N Yes		
7760Not Validated / N Yes7720Not Validated / N Yes8226Not Validated / N Yes8731Not Validated / N Yes8008Not Validated / N Yes8742Not Validated / N Yes8753Not Validated / N Yes8753Not Validated / N Yes8754Not Validated / N Yes8735Not Validated / N Yes8734Not Validated / N Yes8735Not Validated / N Yes8734Not Validated / N Yes8735Not Validated / N Yes8758Not Validated / N Yes8735Not Validated / N Yes8735Not Validated / N Yes8735Not Validated / N Yes8753Not Validated / N Yes8754Not Validated / N Yes8755Not Validated / N Yes8758Not Validated / N Yes8758Not Validated / N Yes8755Not Validated / N Yes8755Not Validated / N Yes8755Not Validated / N Yes8756Not Validated / N Yes8760Not Validated / N Yes8406Not Validated / N Yes84	8753	
7720Not Validated / N Yes8226Not Validated / N Yes8731Not Validated / N Yes8008Not Validated / N Yes8735Not Validated / N Yes8742Not Validated / N Yes8753Not Validated / N Yes8753Not Validated / N Yes8735Not Validated / N Yes8735Not Validated / N Yes8734Not Validated / N Yes8723Not Validated / N Yes8723Not Validated / N Yes8735Not Validated / N Yes8758Not Validated / N Yes8753Not Validated / N Yes8753Not Validated / N Yes8753Not Validated / N Yes8753Not Validated / N Yes8754Not Validated / N Yes8755Not Validated / N Yes8756Not Validated / N Yes8757Not Validated / N Yes8760Not Validated / N Yes8406Not Validated / N Yes8406Not Validated / N Yes8406Not Validated / N Yes8406Not Validated / N Yes84		
8226Not Validated / N Yes8731Not Validated / N Yes8008Not Validated / N Yes8742Not Validated / N Yes8753Not Validated / N Yes8753Not Validated / N Yes8755Not Validated / N Yes8735Not Validated / N Yes8734Not Validated / N Yes8723Not Validated / N Yes8723Not Validated / N Yes8735Not Validated / N Yes8758Not Validated / N Yes8755Not Validated / N Yes8756Not Validated / N Yes7760Not Validated / N Yes8406Not Validated / N Yes84		
8731Not Validated / N Yes8008Not Validated / N Yes7735Not Validated / N Yes8008Not Validated / N Yes8008Not Validated / N Yes8742Not Validated / N Yes8753Not Validated / N Yes8226Not Validated / N Yes8735Not Validated / N Yes8736Not Validated / N Yes8737Not Validated / N Yes8738Not Validated / N Yes8734Not Validated / N Yes8735Not Validated / N Yes8738Not Validated / N Yes8738Not Validated / N Yes7732Not Validated / N Yes7735Not Validated / N Yes8735Not Validated / N Yes8753Not Validated / N Yes8754Not Validated / N Yes8755Not Validated / N Yes8756Not Validated / N Yes8757Not Validated / N Yes8758Not Validated / N Yes8751Not Validated / N Yes8755Not Validated / N Yes8756Not Validated / N Yes8757Not Validated / N Yes7760Not Validated / N Yes8406Not Validated / N Yes8203Not Validated / N Yes		
8008Not Validated / N Yes7735Not Validated / N Yes8008Not Validated / N Yes8008Not Validated / N Yes8742Not Validated / N Yes8753Not Validated / N Yes8226Not Validated / N Yes8735Not Validated / N Yes8735Not Validated / N Yes8735Not Validated / N Yes8736Not Validated / N Yes8737Not Validated / N Yes8738Not Validated / N Yes8739Not Validated / N Yes8738Not Validated / N Yes8738Not Validated / N Yes8735Not Validated / N Yes8735Not Validated / N Yes8735Not Validated / N Yes8753Not Validated / N Yes8754Not Validated / N Yes8755Not Validated / N Yes8756Not Validated / N Yes8757Not Validated / N Yes8758Not Validated / N Yes8759Not Validated / N Yes8751Not Validated / N Yes8755Not Validated / N Yes8760Not Validated / N Yes8406Not Validated / N Yes		
8008Not Validated / N Yes8742Not Validated / N Yes8753Not Validated / N Yes8226Not Validated / N Yes8753Not Validated / N Yes8735Not Validated / N Yes8735Not Validated / N Yes8734Not Validated / N Yes8733Not Validated / N Yes8734Not Validated / N Yes8733Not Validated / N Yes8723Not Validated / N Yes8734Not Validated / N Yes8758Not Validated / N Yes8758Not Validated / N Yes8087Not Validated / N Yes8735Not Validated / N Yes8735Not Validated / N Yes8753Not Validated / N Yes8754Not Validated / N Yes8755Not Validated / N Yes8756Not Validated / N Yes8757Not Validated / N Yes8758Not Validated / N Yes8755Not Validated / N Yes8756Not Validated / N Yes8757Not Validated / N Yes7758Not Validated / N Yes7643Not Validated / N Yes8406Not Validated / N Yes8203Not Validated / N Yes	8008	
8742Not Validated / N Yes8753Not Validated / N Yes8226Not Validated / N Yes7750Not Validated / N Yes8735Not Validated / N Yes8050Not Validated / N Yes8734Not Validated / N Yes8734Not Validated / N Yes8723Not Validated / N Yes8723Not Validated / N Yes8724Not Validated / N Yes8725Not Validated / N Yes8758Not Validated / N Yes8758Not Validated / N Yes8087Not Validated / N Yes8735Not Validated / N Yes8735Not Validated / N Yes8753Not Validated / N Yes8754Not Validated / N Yes8755Not Validated / N Yes7756Not Validated / N Yes7643Not Validated / N Yes8406Not Validated / N Yes8203Not Validated / N Yes	7735	
8753Not Validated / N Yes8226Not Validated / N Yes7750Not Validated / N Yes8735Not Validated / N Yes8736Not Validated / N Yes8737Not Validated / N Yes8738Not Validated / N Yes8723Not Validated / N Yes8723Not Validated / N Yes8723Not Validated / N Yes8758Not Validated / N Yes8758Not Validated / N Yes8758Not Validated / N Yes8735Not Validated / N Yes8735Not Validated / N Yes8753Not Validated / N Yes8753Not Validated / N Yes8754Not Validated / N Yes8755Not Validated / N Yes8756Not Validated / N Yes8757Not Validated / N Yes8758Not Validated / N Yes8755Not Validated / N Yes8760Not Validated / N Yes8406Not Validated / N Yes8203Not Validated / N Yes		
8226Not Validated / N Yes7750Not Validated / N Yes8735Not Validated / N Yes8050Not Validated / N Yes8734Not Validated / N Yes8733Not Validated / N Yes8723Not Validated / N Yes8734Not Validated / N Yes8735Not Validated / N Yes8758Not Validated / N Yes7732Not Validated / N Yes7735Not Validated / N Yes8735Not Validated / N Yes8735Not Validated / N Yes8753Not Validated / N Yes8753Not Validated / N Yes8754Not Validated / N Yes8755Not Validated / N Yes8755Not Validated / N Yes8755Not Validated / N Yes8755Not Validated / N Yes8756Not Validated / N Yes8757Not Validated / N Yes8760Not Validated / N Yes8406Not Validated / N Yes8203Not Validated / N Yes		
7750Not Validated / N Yes8735Not Validated / N Yes8050Not Validated / N Yes8734Not Validated / N Yes8734Not Validated / N Yes8723Not Validated / N Yes8734Not Validated / N Yes8735Not Validated / N Yes7732Not Validated / N Yes7735Not Validated / N Yes8087Not Validated / N Yes8735Not Validated / N Yes8735Not Validated / N Yes8753Not Validated / N Yes8754Not Validated / N Yes8755Not Validated / N Yes8756Not Validated / N Yes8757Not Validated / N Yes8758Not Validated / N Yes8754Not Validated / N Yes7760Not Validated / N Yes8406Not Validated / N Yes8203Not Validated / N Yes		
8735Not Validated / N Yes8050Not Validated / N Yes8734Not Validated / N Yes8733Not Validated / N Yes8723Not Validated / N Yes8734Not Validated / N Yes8735Not Validated / N Yes7732Not Validated / N Yes7735Not Validated / N Yes8087Not Validated / N Yes8735Not Validated / N Yes8735Not Validated / N Yes8753Not Validated / N Yes8754Not Validated / N Yes8755Not Validated / N Yes8751Not Validated / N Yes7758Not Validated / N Yes7758Not Validated / N Yes7643Not Validated / N Yes8406Not Validated / N Yes8203Not Validated / N Yes		
8734Not Validated / N Yes8723Not Validated / N Yes8234Not Validated / N Yes8758Not Validated / N Yes7732Not Validated / N Yes7735Not Validated / N Yes8087Not Validated / N Yes8735Not Validated / N Yes8735Not Validated / N Yes8753Not Validated / N Yes8753Not Validated / N Yes8754Not Validated / N Yes8755Not Validated / N Yes8756Not Validated / N Yes8757Not Validated / N Yes8758Not Validated / N Yes8758Not Validated / N Yes7758Not Validated / N Yes7643Not Validated / N Yes8406Not Validated / N Yes8203Not Validated / N Yes		
8723Not Validated / N Yes8234Not Validated / N Yes8758Not Validated / N Yes7732Not Validated / N Yes7735Not Validated / N Yes8087Not Validated / N Yes8735Not Validated / N Yes8735Not Validated / N Yes8753Not Validated / N Yes8753Not Validated / N Yes8754Not Validated / N Yes8755Not Validated / N Yes8756Not Validated / N Yes8757Not Validated / N Yes8735Not Validated / N Yes7758Not Validated / N Yes7643Not Validated / N Yes8406Not Validated / N Yes8203Not Validated / N Yes	8050	Not Validated / N Yes
8234Not Validated / N Yes8758Not Validated / N Yes7732Not Validated / N Yes7735Not Validated / N Yes8087Not Validated / N Yes8735Not Validated / N Yes8735Not Validated / N Yes8753Not Validated / N Yes8753Not Validated / N Yes8754Not Validated / N Yes8755Not Validated / N Yes8756Not Validated / N Yes8757Not Validated / N Yes8735Not Validated / N Yes7758Not Validated / N Yes7643Not Validated / N Yes8406Not Validated / N Yes8203Not Validated / N Yes	8734	Not Validated / N Yes
8758Not Validated / N Yes7732Not Validated / N Yes7758Not Validated / N Yes8087Not Validated / N Yes8735Not Validated / N Yes8735Not Validated / N Yes8753Not Validated / N Yes8754Not Validated / N Yes8755Not Validated / N Yes8756Not Validated / N Yes8757Not Validated / N Yes8758Not Validated / N Yes8758Not Validated / N Yes7758Not Validated / N Yes7643Not Validated / N Yes8406Not Validated / N Yes8406Not Validated / N Yes8203Not Validated / N Yes		
7732Not Validated / N Yes7758Not Validated / N Yes8087Not Validated / N Yes8735Not Validated / N Yes8735Not Validated / N Yes8753Not Validated / N Yes8754Not Validated / N Yes8755Not Validated / N Yes8735Not Validated / N Yes8735Not Validated / N Yes8735Not Validated / N Yes7758Not Validated / N Yes7643Not Validated / N Yes7640Not Validated / N Yes8406Not Validated / N Yes8203Not Validated / N Yes		
7758Not Validated / N Yes8087Not Validated / N Yes8735Not Validated / N Yes7735Not Validated / N Yes8753Not Validated / N Yes8758Not Validated / N Yes8751Not Validated / N Yes8735Not Validated / N Yes7758Not Validated / N Yes7758Not Validated / N Yes7643Not Validated / N Yes7760Not Validated / N Yes8406Not Validated / N Yes8203Not Validated / N Yes		
8087Not Validated / N Yes8735Not Validated / N Yes7735Not Validated / N Yes8753Not Validated / N Yes8758Not Validated / N Yes8751Not Validated / N Yes8735Not Validated / N Yes7758Not Validated / N Yes7643Not Validated / N Yes8760Not Validated / N Yes8406Not Validated / N Yes8203Not Validated / N Yes		
8735Not Validated / N Yes7735Not Validated / N Yes8753Not Validated / N Yes8758Not Validated / N Yes8751Not Validated / N Yes8735Not Validated / N Yes7758Not Validated / N Yes7643Not Validated / N Yes8406Not Validated / N Yes8203Not Validated / N Yes		,
8753Not Validated / NYes8758Not Validated / NYes8751Not Validated / NYes8735Not Validated / NYes7758Not Validated / NYes7643Not Validated / NYes7760Not Validated / NYes8406Not Validated / NYes8203Not Validated / NYes		
8758Not Validated / N Yes8751Not Validated / N Yes8735Not Validated / N Yes7758Not Validated / N Yes7643Not Validated / N Yes7760Not Validated / N Yes8406Not Validated / N Yes8203Not Validated / N Yes	7735	Not Validated / N Yes
8751Not Validated / N Yes8735Not Validated / N Yes7758Not Validated / N Yes7643Not Validated / N Yes7760Not Validated / N Yes8406Not Validated / N Yes8203Not Validated / N Yes		
8735Not Validated / N Yes7758Not Validated / N Yes7643Not Validated / N Yes7760Not Validated / N Yes8406Not Validated / N Yes8203Not Validated / N Yes		
7758Not Validated / N Yes7643Not Validated / N Yes7760Not Validated / N Yes8406Not Validated / N Yes8203Not Validated / N Yes		
7643Not Validated / N Yes7760Not Validated / N Yes8406Not Validated / N Yes8203Not Validated / N Yes		
7760Not Validated / NYes8406Not Validated / NYes8203Not Validated / NYes		
8406Not Validated / NYes8203Not Validated / NYes		
8203 Not Validated / N Yes		
8050 Not Validated / N Yes		
	8050	Not Validated / N Yes

New Jersey

	Sea Bright Borough	New Jersey	7760	Not Validated / N Yes
51 Center Ave	Atlantic Highlands Borough	New Jersey	7716	Not Validated / N Yes
138 Decatur Ave	Somers Point City	New Jersey	8244	Not Validated / N Yes
14 Pine Crest Dr	Toms River Township	New Jersey	8753	Not Validated / N Yes
35 Linda Rd	Stafford Township	New Jersey	8050	Not Validated / N Yes
11 Creekview Rd	Barnegat Township	New Jersey	8005	Not Validated / N Yes
3271 Heron Ln	Toms River Township	New Jersey	8735	Not Validated / N Yes
250 Riverside Ave	Lyndhurst Township	New Jersey	7071	Not Validated / N Yes
704 4th St	Union Beach Borough	New Jersey	7735	Not Validated / N Yes
1857 Lookout Dr	Toms River Township	New Jersey	8753	Not Validated / N Yes
3442 Maritime Dr	Toms River Township	New Jersey	8753	Not Validated / N Yes
809 Prospect Ave	Aberdeen Township	New Jersey	7735	Not Validated / N Yes
148 Ocean Ave	Monmouth Beach Borough	New Jersey	7750	Not Validated / N Yes
312 E Virginia Ave	Manasquan Borough	New Jersey	8736	Not Validated / N Yes
12 Pinehurst Ave	Middletown Township	New Jersey	7758	Not Validated / N Yes
2 W Farragut Ave	Long Beach Township	New Jersey	8008	Not Validated / N Yes
918 Bayview Ave	Union Beach Borough	New Jersey	7735	Not Validated / N Yes
106 E 6th St	Ocean City	New Jersey	8226	Not Validated / N Yes
908 5th St	Union Beach Borough	New Jersey	7735	Not Validated / N Yes
321 State St	Union Beach Borough	New Jersey	7735	Not Validated / N Yes
773 Barberry Dr	Brick Township	New Jersey	8723	Not Validated / N Yes
241 Harbor Dr	Toms River Township	New Jersey	8735	Not Validated / N Yes
228 Gull Ln	Toms River Township	New Jersey	8735	Not Validated / N Yes
1838 Grantwood Dr	Toms River Township	New Jersey	8753	Not Validated / N Yes
16 Robert Dr	Stafford Township	New Jersey	8050	Not Validated / N Yes
7 Paul Jones Dr	Brick Township	New Jersey	8723	Not Validated / N Yes
228 Comanche Dr	Oceanport Borough	New Jersey	7757	Not Validated / N Yes
208 Palermo Ave	Egg Harbor Township	New Jersey	8232	Not Validated / N Yes

#### Other Funding Sources Budgeted - Detail Match Sources

No Other Match Funding Sources Found

#### **Other Funding Sources**

No Other Funding Sources Found

#### **Activity Supporting Documents:**

Activity Supporting Documents: None Amount

Amount

Project # / Project Title: S01HmHsgR2 / Homeowner Housing

Grantee Activity Number: BAB-DEP-LMI-R2

Activity Category: Clearance and Demolition

Project Number: S01HmHsgR2

Projected Start Date: 07/28/2014

National Objective: Low/Mod

Responsible Organization: NEW JERSEY DEPARTMENT OF ENVIRONMENTAL PROTECTION

Benefit Type: Area Benefit (Census)

#### Overall

Total Projected Budget from All Sources: Total Budget: Total Obligated: Total Funds Drawdown Program Funds Drawdown: Activity Title: BLUE ACRES BUYOUT PROGRAM LMI R2

Activity Status: Under Way

Project Title: Homeowner Housing

Projected End Date: 07/29/2016

**Completed Activity Actual End Date:** 

#### Jan 1 thru Mar 31, 2015 N/A \$75,000.00 \$75,000.00 \$0.00

\$0.00

**To Date** \$14,925,000.00 \$14,925,000.00 \$15,000,000.00 \$0.00 \$0.00 ...

Program Income Drawdown:	\$0.00	\$0.00
Program Income Received:	\$0.00	\$0.00
Total Funds Expended:	\$0.00	\$0.00
NEW JERSEY DEPARTMENT OF ENVIRONMENTAL PROTECTION	\$0.00	\$0.00
Match Contributed:	\$0.00	\$0.00

Accomplishments Performance Measures			
	This Report Period	Cumulative Actual	Total / Expected
	Total	Tota	d
# of Properties		0	0/49

#### LMI%:

#### **Activity Description:**

10.00

Acquisition in support of demolition. The funding is being provided to buyout flood-prone properties and convert them to create open areas that can help absord flood waters in future stoms, making the state more resilient to future weather events. Buyouts may also allow communicities to create, or add to, to local park lands, or expland wetlands, forest and wildlife advantagement areas. Round 1 - Activation 2 07/29/2014 - 07/28/2016.

#### **Location Description:**

Counties: Atlantic, Bergen, Cape May, Essex, Hudson, Middlesex, Monmouth, Ocean, and Union.

#### Activity Progress Narrative:

The MOU with the Township of Old Bridge was made on November 11, 2014 for the acquisition of 29 flood-prone properties with CDBG-DR grant monies under Disaster Record-NJ-4086. Environmental and Historic Preservation reviews, appraisal reviews, and Duplication of Benefit reviews have been completed for all 29 properties in Old Bridge. It has been determined that 26 out of the 29 properties are located in an area to meet the LMI area benefit. Offers are expected to be made in the Township of Old Bridge in 2015.

Activity Location:				
Address	City	State	Zip	Status / Accept Visible on PDF?
No Activity Locations Found				
Other Funding Sources B Match Sources	Budgeted - Detail		,	Amount
No Other Match Funding Sources	Found			
Other Funding Sources			Amo	unt
No Other Funding Sources Found				
Activity Supporting Docu Activity Supporting Documents None				
Grantee Activity Number: BAB-DEP-UN-R2		Activity Title: BLUE ACRES BUYOUT PROGRAM UN R2		

Activity Status:

Project Title:

Homeowner Housing

Projected End Date:

**Completed Activity Actual End Date:** 

Under Wav

07/28/2016

Activity Category: Clearance and Demolition

Project Number: S01HmHsqR2

Projected Start Date: 07/29/2014

National Objective: Urgent Need

Responsible Organization: NEW JERSEY DEPARTMENT OF ENVIRONMENTAL PROTECTION

Benefit Type: Area Benefit (Census)

Overall

Jan 1 thru Mar 31, 2015

To Date

Total Projected Budget from All Sources:	N/A	\$44,775,000.00
Total Budget:	\$225,000.00	\$44,775,000.00
Total Obligated:	\$225,000.00	\$45,000,000.00
Total Funds Drawdown	\$0.00	\$0.00
Program Funds Drawdown:	\$0.00	\$0.00
Program Income Drawdown:	\$0.00	\$0.00
Program Income Received:	\$0.00	\$0.00
Total Funds Expended:	\$108,064.42	\$108,064.42
NEW JERSEY DEPARTMENT OF ENVIRONMENTAL PROTECTION	\$108,064.42	\$108,064.42
Match Contributed:	\$0.00	\$0.00

#### **Accomplishments Performance Measures**

	This Report Period	Cumulative A	ctual Total / Expected
	Total		Total
# of Properties		0	0/147

#### LMI%:

#### **Activity Description:**

Acquisition in support of demolition. The funding is being provided to buyout flood-prone properties and convert them to create open areas that can help absord flood waters in future stoms, making the state more resilient to future weather events. Buyouts may also allow communicities to create, or add to, to local park lands, or expland wetlands, forest and wildlife advantagement areas. Round 1 - Activation 2 07/29/2014 - 07/28/2016.

#### **Location Description:**

Counties: Atlantic, Bergen, Cape May, Essex, Hudson, Middlesex, Monmouth, Ocean, and Union.

#### **Activity Progress Narrative:**

The MOU with the City of Linden for the acquisition of 43 flood-prone properties with CDBG-DR grant monies under Disaster Record-NJ-4086 was fully executed in January 2015. Environmental and Historic Preservation reviews, appraisal reviews, and Duplication of Benefit reviews have been completed for all 43 properties in Linden. These 43 properties are determined to have an area benefit that does not meet the LMI threshold. Offers are expected to be made in the City of Linden in early Q2 2015.

The MOU with the Township of Old Bridge was made on November 11, 2014 for the acquisition of 29 flood-prone properties with CDBG-DR grant monies under Disaster Record-NJ-4086. Environmental and Historic Preservation reviews, appraisal reviews, and Duplication of Benefit reviews have been completed for all 29 properties in Old Bridge. It has been determined that the area benefit of the location of 3 properties along Shoreline Avenue do not meet the LMI threshold. Offers are expected to be made in the Township of Old Bridge in 2015.

Activity Location: Address	City	State	Zip	Status / Accept Visible
Address	City	State	Ζiþ	on PDF?
No Activity Locations Found				
Other Funding Sources Budg Match Sources	jeted - Detail		A	mount
No Other Match Funding Sources Found	t			
Other Funding Sources			Amou	
-			Amot	inc
No Other Funding Sources Found				
Activity Supporting Docume Activity Supporting Documents:	nts:			
None				

Grantee Activity Number: HRB-DCA-LMI-R2

Activity Category: Rehabilitation/reconstruction of residential structures

Project Number: S01HmHsgR2

Projected Start Date: 07/29/2014

National Objective:

#### Activity Title: LMI HOMEOWNERS REBUILDING PRGM R2

Activity Status: Under Way

Project Title: Homeowner Housing

Projected End Date: 07/28/2016

Completed Activity Actual End Date:

#### Low/Mod

# Responsible Organization:

# New Jersey Department of Community Affairs

#### Benefit Type: Direct Benefit (Households)

Overall	Jan 1 thru Mar 31, 2015	To Date
Total Projected Budget from All Sources:	N/A	\$85,000.00
Total Budget:	(\$14,940,000.00)	\$85,000.00
Total Obligated:	(\$14,940,000.00)	\$60,000.00
Total Funds Drawdown	\$49,425.18	\$51,016.19
Program Funds Drawdown:	\$49,425.18	\$51,016.19
Program Income Drawdown:	\$0.00	\$0.00
Program Income Received:	\$0.00	\$0.00
Total Funds Expended:	\$50,646.11	\$50,646.11
New Jersey Department of Community Affairs	\$50,646.11	\$50,646.11
Match Contributed:	\$0.00	\$0.00

#### **Accomplishments Performance Measures**

	This Report Period	Cumulative Actual	Total / Expected
	Total	Tota	al
# of Properties		0	0/1
# of Substantially Rehabilitated Units		0	0/1
# of Elevated Structures		0	0/1

	This Report Period	<b>Cumulative Actual Tota</b>	I / Expected
	Total	Total	
# of Housing Units		0	0/1
# of Singlefamily Units		0	0/1

#### **Beneficiaries Performance Measures**

	This Re	port Period		Cumulati	tive Actual Total / Expected		
	Low	Mod	Total	Low	Mod	Total Low/	/Mod%
# of Households	0	0	0	0/0	0/1	0/1	0
# Owner Households	0	0	0	0/0	0/1	0/1	0

#### **Activity Description:**

Funds will target LMI households that may have been eligible for RREM assistance but did not submit an application during the RREM application period. Round 1 - Activation 2 07/29/2014 - 07/28/2016.

#### **Location Description:**

Counties: Atlantic, Bergen, Cape May, Essex, Hudson, Middlesex, Monmouth, Ocean, and Union.

#### **Activity Progress Narrative:**

During the quarter, the LMI Homeowner Rebuilding Program accepted applications for assistance. The applications were accepted from January 5, 2015 - March 20, 2015. Immediately following intake, the program initiated the randomization process and began processing applications to determine preliminary eligibility. The program expects to begin reporting households that will receive benefits by next quarter.

Activity Location:				
Address	City	State	Zip	Status / Accept Visible
				on PDF?
No Activity Locations Found				
Other Funding Courses Bud	and Datell			
Other Funding Sources Budg Match Sources	geted - Detail		۸	mount
				inounc
No Other Match Funding Sources Foun	d			
Other Funding Sources			Amou	int
No Other Funding Sources Found				

#### **Activity Supporting Documents:**

# Activity Supporting Documents:

None

#### Grantee Activity Number: HRP-DCA-LMI-R2

Activity Category: Residential Location Incentive Grants - (Waiver only)

Project Number: S01HmHsgR2

Projected Start Date: 07/29/2014

National Objective: Low/Mod

Responsible Organization: New Jersey Department of Community Affairs

Benefit Type: Direct Benefit (Households) Activity Title: HOUSING RESETTLEMENT PROGRAM DCA LMI R2

Activity Status: Under Way

Project Title: Homeowner Housing

Projected End Date: 07/28/2016

**Completed Activity Actual End Date:** 

Overall	Jan 1 thru Mar 31, 2015	To Date
Total Projected Budget from All Sources:	N/A	\$654,917.67
Total Budget:	(\$1,005,000.00)	\$654,917.67
Total Obligated:	(\$1,005,000.00)	\$595,000.00
Total Funds Drawdown	\$360,723.16	\$630,391.50
Program Funds Drawdown:	\$360,723.16	\$630,391.50
Program Income Drawdown:	\$0.00	\$0.00
Program Income Received:	\$0.00	\$0.00
Total Funds Expended:	\$365,456.85	\$624,775.29
New Jersey Department of Community Affairs	\$365,456.85	\$624,775.29
Match Contributed:	\$0.00	\$0.00

## **Accomplishments Performance Measures**

	This R	eport Period		Cumula	ative Actual	Total / Expected
		Total			Tot	al
# of Properties				9		9/0
Beneficiaries Performance Measures						
	This Re	port Period		Cumulati	ve Actual To	otal / Expected
	Low	Mod	Total	Low	Mod	Total Low / Mod%

	THIS RE	sport Period		Cumulati	ve Actual To	otal / Expecte	a	
	Low	Mod	Total	Low	Mod	Total Low/Mod%		
# of Households	5	4	9	5/0	4/0	9/0	100	
# Owner Households	5	4	9	5/0	4/0	9/0	100	

#### **Cumulative Race Total**

			T	his Report Perio	d	Cumulative Actual Total							
		Owner		Renter	Tot	al Households		Owner	Owner Renter			Total Households	
Direct Benefit (Households)		Hispanic/Latino	Total	Hispanic/Latino	Total	Hispanic/Latino	Total	Hispanic/Latino	Total	Hispanic/Latino	Total	Hispanic/Latino	
White	5	1	0	0	5	1	5	1	0	0	5	1	
Black/African American	1	0	0	0	1	0	1	0	0	0	1	0	
Asian	1	0	0	0	1	0	1	0	0	0	1	0	
Households Female	1		0		1		1		0		1		
Unknown	2	0	0	0	2	0	2	0	0	0	2	0	

### **Activity Description:**

Many Sandy-impacted homeowner had significant property damage to their residences and have suffered diminished property values. Moreover, some homeowners whose residences were substantially damaged by the storm will be required to elevate their residences. Additionally, with the passage of the Biggert-Waters Flood Insurance Act, flood insurance premiums for many are likely to rise, particularly for residences not above FEMA's base flood elevation. All of these costs threaten to force homeowners, and particularly LMI households, to leave their communities. The Homeowner Resettlement program is targeted to alleviate some of the pressures facing homeowners impacted by Superstorm Sandy.

#### **Location Description:**

COUNTIES: ATLANTIC, BERGEN, CAPE MAY, ESSEX, HUDSON, MIDDLESEX, MONMOUTH, OCEAN, AND UNION.

# Activity Progress Narrative:

The program continues to approve final applicants and review the residency requirement for recipients of the Homeowner Resettlement funds. Residency is a condition of that award. In addition, the program has begun to recover funds from applicants that are no longer compliant with the program requirements.

Activity Location: Address No Activity Locations Found	City	State	Zip	Status / Accept Visible on PDF?
Other Funding Sources Bu Match Sources No Other Match Funding Sources Fo	-		A	mount
Other Funding Sources No Other Funding Sources Found	und		Amou	int
Activity Supporting Docun Activity Supporting Documents: None	nents:			
Grantee Activity Number: HRP-DCA-UN-R2 Activity Category:		Activity Title: HOUSING RESETTLEMENT PROGRAM D Activity Status:	CA UN R2	
Residential Location Incentive Grant <b>Project Number:</b> S01HmHsgR2	s - (Waiver only)	Under Way <b>Project Title:</b> Homeowner Housing		
Projected Start Date: 07/29/2014		Projected End Date: 07/28/2016		

National Objective: Urgent Need

Responsible Organization: New Jersey Department of Community Affairs

**Accomplishments Performance Measures** 

Benefit Type: Direct Benefit (Households)

Overall	Jan 1 thru Mar 31, 2015	To Date
Total Projected Budget from All Sources:	N/A	\$536,296.11
Total Budget:	(\$1,928,649.00)	\$536,296.11
Total Obligated:	(\$1,928,649.00)	\$471,351.00
Total Funds Drawdown	\$234,088.34	\$510,567.16
Program Funds Drawdown:	\$234,088.34	\$510,567.16
Program Income Drawdown:	\$0.00	\$0.00
Program Income Received:	\$0.00	\$0.00
Total Funds Expended:	\$226,909.99	\$486,228.43
New Jersey Department of Community Affairs	\$226,909.99	\$486,228.43
Match Contributed:	\$0.00	\$0.00

**Completed Activity Actual End Date:** 

	This R	eport Period Total	1	Cumula	ative Actual Tot	Total / Expec	ted
# of Properties				9			9/0
Beneficiaries Performance Measures							
	This Re	eport Period		Cumulati	ve Actual T	otal / Expected	1
	Low	Mod	Total	Low	Mod	Total Low/	Mod%
# of Households	0	0	9	0/0	0/0	9/0	0

0

# Owner Households

0

0/0

9

0/0

9/0

0

# **Cumulative Race Total**

			٦	his Report Perio	d	Cumulative Actual Total						
		Owner		Renter Total Households			Owner	Renter	Renter Total Households			
Direct Benefit (Households)		Hispanic/Latino	Total	Hispanic/Latino	Total	Hispanic/Latino	Total	Hispanic/Latino	Total	Hispanic/Latino	Total	Hispanic/Latino
White	5	0	0	0	5	0	5	0	0	0	5	0
Black/African American	1	0	0	0	1	0	1	0	0	0	1	0
Households Female	4		0		4		4		0		4	
Unknown	3	0	0	0	3	0	3	0	0	0	3	0

# **Activity Description:**

Many Sandy-impacted homeowner had significant property damage to their residences and have suffered diminished property values. Moreover, some homeowners whose residences were substantially damaged by the storm will be required to elevate their residences. Additionally, with the passage of the Biggert-Waters Flood Insurance Act, flood insurance premiums for many are likely to rise, particularly for residences not above FEMA's base flood elevation. All of these costs threaten to force homeowners, and particularly LMI households, to leave their communities. The Homeowner Resettlement program is targeted to alleviate some of the pressures facing homeowners impacted by Superstorm Sandy.

#### **Location Description:**

COUNTIES: ATLANTIC, BERGEN, CAPE MAY, ESSEX, HUDSON, MIDDLESEX, MONOUTH, OCEAN AND UNION.

#### **Activity Progress Narrative:**

The program continues to review awards to final applicants and the residency requirement for recipients of the Homeowner Resettlement funds. Residency is a condition of that award. In addition, the program has begun to recover funds from applicants that are no longer compliant with the program requirements.

Activity Location: Address	City	State	Zip	Status / Accept Visible on PDF?
No Activity Locations Found				
Other Funding Sources Budgeted - D Match Sources	etail		А	mount
No Other Match Funding Sources Found				
Other Funding Sources			Amou	nt
No Other Funding Sources Found				
Activity Supporting Documents: Activity Supporting Documents: None				
Grantee Activity Number: RREM-DCA-LMI-R2		Activity Title: RREM DCA LMI R2		
Activity Category: Rehabilitation/reconstruction of residential structur	res	Activity Status: Under Way		
Project Number: S01HmHsgR2		Project Title: Homeowner Housing		
Projected Start Date: 07/29/2014		Projected End Date: 07/28/2016		

National Objective: Low/Mod

**Responsible Organization:** New Jersey Department of Community Affairs

Benefit Type: Direct Benefit (Households)

Overall **Total Projected Budget from All Sources:** Total Budget:

07/28/2016

**Completed Activity Actual End Date:** 

Jan 1 thru Mar 31, 2015 N/A (\$41,661,500.00)

To Date \$106,990,082.33 \$106,990,082.33

# Disaster Recovery Grant Reporting System (DRGR)

Total Obligated:	(\$41,661,500.00)	\$104,050,000.00
Total Funds Drawdown	\$14,633,809.54	\$58,962,712.62
Program Funds Drawdown:	\$14,633,809.54	\$58,962,712.62
Program Income Drawdown:	\$0.00	\$0.00
Program Income Received:	\$0.00	\$0.00
Total Funds Expended:	(\$9,091,997.14)	\$94,865,507.32
New Jersey Department of Community Affairs	(\$9,091,997.14)	\$94,865,507.32
Match Contributed:	\$0.00	\$0.00

**Accomplishments Performance Measures** 

	This Report Period	Cumulative Actual Total / Expected		
	Total	Total		
# of Properties	10	10/300		
# of Substantially Rehabilitated Units	10	10/150		
# of Elevated Structures	9	9/120		

	This Report Period Total		ial Total / Expected Total
# of Housing Units		10	10/300
# of Singlefamily Units		10	10/300

#### **Beneficiaries Performance Measures**

	This Report Period			Cumulat	umulative Actual Total / Expected			
	Low	Mod	Total	Low	Mod	Total Low	/Mod%	
# of Households	4	6	10	4/150	6/150	10/300	100	
# Owner Households	4	6	10	4/150	6/150	10/300	100	

#### **Cumulative Race Total**

	This Report Period						Cur	nulative Actual T	otal			
		Owner		Renter	Tot	al Households		Owner		Renter	Tot	al Households
Direct Benefit (Households)		Hispanic/Latino	Total	Hispanic/Latino	Total	Hispanic/Latino	Total	Hispanic/Latino	Total	Hispanic/Latino	Total	Hispanic/Latino
White	10	0	0	0	10	0	10	0	0	0	10	0
Households Female	4		0		4		4		0		4	

#### **Activity Description:**

The RREM program will provide grant awards to eligible homeowners for activities necessary to restore their storm-damaged homes, including rehabilitation, reconstruction, elevation and/or other mitigation activities. The RREM program will provide grant awards to eligible homeowners for activities necessary to restore their storm-damaged homes, including rehabilitation, reconstruction, elevation and/or other mitigation activities. The program will provide grant awards to eligible homeowners for activities necessary to restore their storm-damaged homes, including rehabilitation, reconstruction, elevation and/or other mitigation activities. The program will also provide reimbursement for eligible expenses incurred prior to the implementation of this program. (LMI) (SF) Round 1, Activation 2 07/29/14-07/28/16.

#### **Location Description:**

COUNTIES: ATLANTIC, BERGEN, CAPE MAY, ESSEX, HUDSON, MIDDLESEX, MONMOUTH, OCEAN, AND UNION.

#### **Activity Progress Narrative:**

In the first quarter of 2015, the RREM Program witnessed continued progress in moving past the grant signing phase of the program and through the completion of construction. While the State prepares to move the remaining pending funded applicants through the pre-grant signing process as the third round of HUD funding is approved, the State focused on pushing the overwhelming majority of homeowners funded through Action Plan allocations I and II through grant signing. As of April 1st, over 89% of these homeowners had signed a grant agreement in the RREM Program and were entering or under construction. The remaining applicants are being aggressively worked with to finish out the grant signing process.

DCA is also seeing a rapid increase in construction being completed and anticipates accelerated growth in the coming quarters. A total of 419 applicants completed construction in the first quarter of 2015, both LMI and non-LMI households. In addition, many more applicants are similarly finishing or are already done with construction, and the State is in the process of collecting the necessary documentation for finalizing reporting the homes. A total of \$86,058,802.90 was disbursed to homeowners in Quarter 1 of 2015. Between the anticipated processing of pending funded applicants using Action Plan allocation III funds, and the ramp up of construction in the spring season for the vast majority of homeowners now beyond the grant signing process, the State expects continued tremendous progress in the RREM rebuilding efforts in the coming months.

Restructuring between Round 1 and Round 2 was completed in April 2015. Activity expenditures in the State's accounting system will be settled in the second quarter of 2015 QPR report.

Activity Location: Address	City	State	Zip	Status / Accept	Visible on PDF?
442 Eisenhower Ave	Toms River Township	New Jersey	8751	Not Validated / N	Yes
139 Club House Rd	Brick Township	New Jersey	8723	Not Validated / N	Yes
133 Jeteemale Dr	Stafford Township	New Jersey	8050	Not Validated / N	Yes
824 Riverside Dr	Berkeley Township	New Jersey	8721	Not Validated / N	Yes

Amount

Amount

1848 Cable Dr	Toms River Township	New Jersey	8753	Not Validated / N Yes
106 Campbell St	Union Beach Borough	New Jersey	7735	Not Validated / N Yes
16 Heald Rd	Brigantine City	New Jersey	8203	Not Validated / N Yes
100 Adriatic Ave	Ocean Township	New Jersey	8758	Not Validated / N Yes
104 Lincoln Dr	Brigantine City	New Jersey	8203	Not Validated / N Yes
1608 Northstream Pkwy	Point Pleasant Borough	New Jersey	8742	Not Validated / N Yes

#### **Other Funding Sources Budgeted - Detail** Match Sources

No Other Match Funding Sources Found

#### **Other Funding Sources**

No Other Funding Sources Found

# **Activity Supporting Documents:**

**Activity Supporting Documents:** None

Grantee Activity Number: RREM-DCA-UN-R2

Activity Category: Rehabilitation/reconstruction of residential structures

Project Number: S01HmHsgR2

**Projected Start Date:** 07/29/2014

#### National Objective: Urgent Need

Responsible Organization: New Jersey Department of Community Affairs

Benefit Type: Direct Benefit (Households)

Activity Title:	
RREM DCA UN R2	

Activity Status: Under Way

Project Title: Homeowner Housing

**Projected End Date:** 07/28/2016

**Completed Activity Actual End Date:** 

Overall	Jan 1 thru Mar 31, 2015	To Date
Total Projected Budget from All Sources:	N/A	\$127,719,118.91
Total Budget:	(\$14,961,500.00)	\$127,719,118.91
Total Obligated:	(\$14,961,500.00)	\$130,750,000.00
Total Funds Drawdown	\$15,565,880.27	\$80,636,290.83
Program Funds Drawdown:	\$15,565,880.27	\$80,636,290.83
Program Income Drawdown:	\$0.00	\$0.00
Program Income Received:	\$0.00	\$0.00
Total Funds Expended:	(\$7,013,043.14)	\$108,131,086.47
New Jersey Department of Community Affairs	(\$7,013,043.14)	\$108,131,086.47
Match Contributed:	\$0.00	\$0.00

#### **Accomplishments Performance Measures**

	This Report Period	Cumu	lative Actual Total / Expected
	Total		Total
# of Properties		6	6/200
# of Substantially Rehabilitated Units		6	6/100
# of Elevated Structures		3	3/80

	This Report Period	Cumulativ	e Actual Total / Expected
	Total		Total
# of Housing Units		6	6/200
# of Singlefamily Units		6	6/200
Beneficiaries Performance Measures			

	This Report Period			Cumulative Actual Total / Expected			
	Low	Mod	Total	Low	Mod	Total Low/	/Mod%
# of Households	0	0	6	0/100	0/100	6/200	0

#### # Owner Households

# 0 0 6 0/100 0/100 6/200 0

#### **Cumulative Race Total**

	This Report Period				Cumulative Actual Total							
		Owner		Renter	Tot	al Households		Owner		Renter	Tot	al Households
Direct Benefit (Households)		Hispanic/Latino	Total	Hispanic/Latino	Total	Hispanic/Latino	Total	Hispanic/Latino	Total	Hispanic/Latino	Total	Hispanic/Latino
White	5	0	0	0	5	0	5	0	0	0	5	0
Other multi- racial	1	1	0	0	1	1	1	1	0	0	1	1
Households Female	3		0		3		3		0		3	

#### **Activity Description:**

The RREM program will provide grant awards to eligible homeowners for activities necessary to restore their storm-damaged homes, including rehabilitation, reconstruction, elevation and/or other mitigation activities. The RREM program will provide grant awards to eligible homeowners for activities necessary to restore their storm-damaged homes, including rehabilitation, reconstruction, elevation and/or other mitigation activities. The program will also provide reimbursement for eligible expenses incurred prior to the implementation of this program. (UN) (SF) Round 1, Activation 2 07/29/14-07/28/16.

#### **Location Description:**

COUNTIES: ATLANTIC, BERGEN, CAPE MAY, ESSEX, HUDSON, MIDDLESEX, MONMOUTH, OCEAN, AND UNION.

#### Activity Progress Narrative:

In the first quarter of 2015, the RREM Program witnessed continued progress in moving past the grant signing phase of the program and through the completion of construction. While the State prepares to move the remaining pending funded applicants through the pre-grant signing process as the third round of HUD funding is approved, the State focused on pushing the overwhelming majority of homeowners funded through Action Plan I and II allocations through grant signing. As of April 1st, over 89% of these homeowners had signed a grant agreement in the RREM Program and were entering or under construction. The remaining applicants are being aggressively worked with to finish out the grant signing process.

DCA is also seeing a rapid increase in construction being completed and anticipates accelerated growth in the coming quarters. A total of 419 homeowners completed construction in the first quarter of 2015, both LMI and non-LMI homeowners. In addition, many more households are similarly finishing or are already done with construction, and the State is in the process of collecting the necessary documentation for finalizing reporting of the homes. A total of \$87,862,291.29 was disbursed to homeowners in Quarter 1 of 2015. Between the anticipated processing of pending funded applicants using Action Plan allocation III funds, and the ramp up of construction in the spring season for the vast majority of projects now beyond the grant signing process, the State expects continued tremendous progress in the RREM rebuilding efforts in the coming months.

Restructuring between Round 1 and Round 2 was completed in April 2015. Activity expenditures in the State's accounting system will be settled in the second quarter of 2015 QPR report.

Activity Location:					
Address	City	State	Zip	Status / Acce	pt Visible
					on PDF?
5 Cayman Ave	Toms River Township	New Jersey	08753	Match / N	Yes
444 West Ave	Ocean City	New Jersey	08226	Match / N	Yes
40 Pointview Terrace	Bayonne City	New Jersey	07002	No Match / Y	Yes
1335 Laurel Blvd	Lacey Township	New Jersey	08734	Match / N	Yes
428 3rd St	Beach Haven Borough	New Jersey	08008	Match / N	Yes
313 Neary Ave	Berkeley Township	New Jersey	08721	Match / N	Yes

#### Other Funding Sources Budgeted - Detail Match Sources

No Other Match Funding Sources Found

#### **Other Funding Sources**

No Other Funding Sources Found

#### **Activity Supporting Documents:**

Activity Supporting Documents: None Amount

Amount

Project # / Project Title: S01InfrastructureR2 / Infrastructure

Grantee Activity Number: ERB-EDA-LMI-R2

Activity Category: Rehabilitation/reconstruction of public facilities

Project Number: S01InfrastructureR2

Projected Start Date: 07/29/2014

National Objective: Low/Mod

Responsible Organization: New Jersey Economic Development Authority

Benefit Type: Area Benefit (Census) Activity Title: NJ ENERGY RESILIENCE BANK LMI R2

Activity Status: Under Way

Project Title: Infrastructure

Projected End Date: 07/28/2016

**Completed Activity Actual End Date:** 

Overall	Jan 1 thru Mar 31, 2015	To Date
Total Projected Budget from All Sources:	N/A	\$400,000.00
Total Budget:	(\$7,055,000.00)	\$400,000.00
Total Obligated:	(\$7,055,000.00)	\$1,900,000.00
Total Funds Drawdown	\$148,488.29	\$153,261.31
Program Funds Drawdown:	\$148,488.29	\$153,261.31
Program Income Drawdown:	\$0.00	\$0.00
Program Income Received:	\$0.00	\$0.00
Total Funds Expended:	\$152,151.08	\$152,151.08
New Jersey Economic Development Authority	\$152,151.08	\$152,151.08
Match Contributed:	\$0.00	\$0.00

#### **Accomplishments Performance Measures**

	This Report Period	Cumulative Actual Total / Expected		
	Total	Total		
# of Public Facilities		0	0/1	
# of Elevated Structures		0	0/0	

#### LMI%:

#### **Activity Description:**

New Jersey Economic Development Agency will use \$200 million in CDBG-DR funds for grants to eligible applicants (initially water and wastewater treatment facilities will be prioritized), that will build energy resilience by ensuring the availability of a highly reliable power supply in the event that a large electrical grid fails ( due to storm, or any other incapacitating event).

#### **Location Description:**

ATLANTIC, BERGEN, CAPE MAY, ESSEX, HUDSON, MIDDLESEX, MONMOUTH, OCEAN, UNION.

#### **Activity Progress Narrative:**

The extensive damage and outages caused by Superstorm Sandy prompted the State of New Jersey to prioritize its efforts to minimize the potential impacts of future major power outages and increase energy resiliency. The New Jersey Board of Public Utilities (BPU) and the New Jersey Economic Development Authority (EDA) have partnered to commit \$200 million in Community Development Block Grant-Disaster Recovery (CDBG-DR) funding for the Energy Resilience Bank (ERB) to assist critical facilities with securing resilient energy technologies that will make them —and by extension, the communities they serve—less vulnerable to future severe weather events and other emergencies. The first phase of the ERB launched in October 2014 when EDA and BPU began accepting intake forms for funding for Wastewater and Water Treatment Plants. A total of 32 intake forms have been completed and submitted to the EDA for review. The official application is expected to be available on the EDA website in the summer of 2015. Additional phases of the ERB will launch at later dates, however EDA and BPU are currently focused on meeting with pipeline projects for Wastewater and Water Treatment Plants, including municipal, county and regional utility authorities.

Activity Location: Address	City	State	Zip	Status / Accept Visible on PDF?		
No Activity Locations Found						
Other Funding Sources Budgeted - Detail Match Sources			Amount			
No Other Match Funding Sources Fou	ind					
Other Funding Sources			Amou	int		

No Other Funding Sources Found

#### **Activity Supporting Documents:**

Activity Supporting Documents: None

#### Grantee Activity Number: ERB-EDA-UN-R2

Activity Category: Rehabilitation/reconstruction of public facilities

Project Number: S01InfrastructureR2

Projected Start Date: 07/29/2014

National Objective: Urgent Need

Responsible Organization: New Jersey Economic Development Authority

Benefit Type: Area Benefit (Census) Activity Title: NJ ENERGY RESILIENCE BANK UN R2

Activity Status: Under Way

Project Title: Infrastructure

Projected End Date: 07/28/2016

**Completed Activity Actual End Date:** 

Overall	Jan 1 thru Mar 31, 2015	To Date
Total Projected Budget from All Sources:	N/A	\$3,100,000.00
Total Budget:	(\$4,370,000.00)	\$3,100,000.00
Total Obligated:	(\$4,370,000.00)	\$1,600,000.00
Total Funds Drawdown	\$327,867.20	\$353,505.42
Program Funds Drawdown:	\$327,867.20	\$353,505.42
Program Income Drawdown:	\$0.00	\$0.00
Program Income Received:	\$0.00	\$0.00
Total Funds Expended:	\$322,562.00	\$352,765.27
New Jersey Economic Development Authority	\$322,562.00	\$352,765.27
Match Contributed:	\$0.00	\$0.00

#### **Accomplishments Performance Measures**

	This Report Period	Cumulative Actual Total / Expected		
	Total	Total		
# of Public Facilities		0	0/1	
# of Elevated Structures		0	0/0	

#### LMI%:

#### **Activity Description:**

New Jersey Economic Development Agency will use \$200 million in CDBG-DR funds for grants to eligible applicants (initially water and wastewater treatment facilities will be prioritized), that will build energy resilience by ensuring the availability of a highly reliable power supply in the event that a large electrical grid fails ( due to storm, or any other incapacitating event).

#### **Location Description:**

ATLANTIC, BERGEN, CAPE MAY, ESSEX, HUDSON, MIDDLESEX, MONMOUTH, OCEAN, UNION.

#### **Activity Progress Narrative:**

The extensive damage and outages caused by Superstorm Sandy prompted the State of New Jersey to prioritize its efforts to minimize the potential impacts of future major power outages and increase energy resiliency. The New Jersey Board of Public Utilities (BPU) and the New Jersey Economic Development Authority (EDA) have partnered to commit \$200 million in Community Development Block Grant-Disaster Recovery (CDBG-DR) funding for the Energy Resilience Bank (ERB) to assist critical facilities with securing resilient energy technologies that will make them —and by extension, the communities they serve—less vulnerable to future severe weather events and other emergencies. The first phase of the ERB launched in October 2014 when EDA and BPU began accepting intake forms for funding for Wastewater and Water Treatment Plants. A total of 32 intake forms have been completed and submitted to the EDA for review. The official application is expected to be available on the EDA website in the summer of 2015. Additional phases of the ERB will launch at later dates, however EDA and BPU are currently focused on meeting with pipeline projects for Wastewater and Water Treatment Plants, including municipal, county and regional utility authorities.

Activity Location:				
Address	City	State	Zip	Status / Accept Visible on
				PDF?

No Activity Locations Found

# https://drgr.hud.gov/DRGRWeb/qpr.do? url=report.do&submit=Landing& submit=View... 4/30/2015

#### **Other Funding Sources Budgeted - Detail** Match Sources

No Other Match Funding Sources Found

#### **Other Funding Sources**

No Other Funding Sources Found

#### **Activity Supporting Documents:**

Activity Supporting Documents: None

Grantee Activity Number: FEMA MATCH-OMB-DEBRIS REMOVAL-UN-R2

Activity Category: Debris removal

**Project Number:** S01InfrastructureR2

Projected Start Date: 07/29/2014

National Objective: Urgent Need

Responsible Organization: Department of Treasury

Benefit Type: Area Benefit (Census) Activity Title: FEMA MATCH OMB DEBRIS REMOVAL UN R2

Activity Status: Under Wav

Project Title: Infrastructure

Projected End Date: 07/28/2016

**Completed Activity Actual End Date:** 

Overall	Jan 1 thru Mar 31, 2015	To Date
Total Projected Budget from All Sources:	N/A	\$2,400,120.75
Total Budget:	\$2,400,120.75	\$2,400,120.75
Total Obligated:	\$2,400,120.75	\$2,400,120.75
Total Funds Drawdown	\$0.00	\$0.00
Program Funds Drawdown:	\$0.00	\$0.00
Program Income Drawdown:	\$0.00	\$0.00
Program Income Received:	\$0.00	\$0.00
Total Funds Expended:	\$0.00	\$0.00
Department of Treasury	\$0.00	\$0.00
Match Contributed:	\$0.00	\$0.00

#### **Ancillary Activities**

Responsible Organization	Activity Type	Project#	Activity#	Activity Title	PIA Name
Department of Treasury	Debris removal	S01GovEntR1	FEMA MATCH-OMB-DEBRIS REMOVAL-UN-R1	FEMA MATCH OMB DEBRIS REMOVAL UN R1	General Account

#### **Accomplishments Performance Measures**

	This Report Period	Cumulative Actual Total / Expected		
	Total	Tota	l i i i i i i i i i i i i i i i i i i i	
# of Properties		0	0/20	

#### LMI%:

#### **Activity Description:**

This program will provide critical funding support to eligible applicants (State agencies and local government entities) for some, or all, of the FEMA required non-federal match for FEMA eligible and funded programs (FEMA Public Assistance (PA) and other FEMA funded recovery programs). Eligible FEMA Category A Debris Removal activities provide a public service to the communities affected by Superstorm Sandy; the match provides funding for an unmet need based on cost share for work performed to remove various debris and vegetation from sites under state agency jurisdictions.

#### **Location Description:**

9 MOST IMPACTED COUNTIES.

# https://drgr.hud.gov/DRGRWeb/qpr.do? url=report.do&submit=Landing& submit=View... 4/30/2015

Amount

Amount

#### **Activity Progress Narrative:**

During the first quarter, the team continued to review project worksheets for FEMA Match category debris removal. None were ready for payment during this quarter.

Activity Location: Address No Activity Locations Found	City	State	e Zip	Status / Accept Visible on PDF?		
Other Funding Sources Budgeted - Detail Match Sources No Other Match Funding Sources Found				Amount		
Other Funding Sources No Other Funding Sources Found			Ап	nount		

Activity Title: FEMA PRGM DELIVERY COSTS R2

**Completed Activity Actual End Date:** 

Activity Status:

**Projected End Date:** 

Under Way

**Project Title:** 

Infrastructure

07/28/2016

#### **Activity Supporting Documents:** Activity Supporting Documents:

None

Grantee Activity Number: FEMA MATCH-OMB-R2-PD-UN

Activity Category: Public services

Project Number: S01InfrastructureR2

Projected Start Date: 07/29/2014

National Objective: Urgent Need

Responsible Organization: Department of Treasury

Benefit Type: Area Benefit (Census)

Overall	Jan 1 thru Mar 31, 2015	To Date	
Total Projected Budget from All Sources:	N/A	\$331,298.26	
Total Budget:	\$331,298.26	\$331,298.26	
Total Obligated:	\$331,298.26	\$331,298.26	
Total Funds Drawdown	\$125,592.65	\$125,592.65	
Program Funds Drawdown:	\$125,592.65	\$125,592.65	
Program Income Drawdown:	\$0.00	\$0.00	
Program Income Received:	\$0.00	\$0.00	
Total Funds Expended:	\$123,279.67	\$123,279.67	
Department of Treasury	\$123,279.67	\$123,279.67	
Match Contributed:	\$0.00	\$0.00	

Accomplishments Performance Measures				
	This Report Period Cumulative Actual Total / Expected		d	
	Total		Total	
# of Public Facilities		0		0/0

#### LMI%:

Ac

#### **Activity Description:**

This program will provide critical funding support to eligible applicants (State agencies and local government entities) for some, or all, of the FEMA required non-federal match for FEMA eligible and funded programs (FEMA Public Assistance (PA) and other FEMA funded recovery programs). Eligible activities provide a public service to the communities affected by Superstorm Sandy; the match provides funding for an unmet need based on cost share. The managerial functions of the program, from reviewing eligibility, requesting funds, and communicating with applicants and the subrecipient are covered under this code.

on PDF?

#### **Location Description:**

9 MOST IMPACTED COUNTIES.

#### **Activity Progress Narrative:**

During the first quarter, funds were expended in program delivery for processing payments and reporting.

# **Activity Location:** Address City State Zip Status / Accept Visible No Activity Locations Found **Other Funding Sources Budgeted - Detail** Match Sources Amount No Other Match Funding Sources Found **Other Funding Sources** Amount No Other Funding Sources Found

#### **Activity Supporting Documents:**

**Activity Supporting Documents:** None

**Grantee Activity Number:** FEMA MATCH-OMB-R2-RECON/REHAB-LMI

Activity Category: Rehabilitation/reconstruction of public facilities

**Project Number:** S01InfrastructureR2

Projected Start Date: 07/29/2014

National Objective: Low/Mod

Responsible Organization: Department of Treasury

Benefit Type: Area Benefit (Census) Activity Title: FEMA MATCH OMB R2 RECON/REHAB LMI

Activity Status: Under Way

Project Title: Infrastructure

**Projected End Date:** 07/28/2016

**Completed Activity Actual End Date:** 

Overall	Jan 1 thru Mar 31, 2015	To Date
Total Projected Budget from All Sources:	N/A	\$50,000.00
Total Budget:	\$50,000.00	\$50,000.00
Total Obligated:	\$50,000.00	\$50,000.00
Total Funds Drawdown	\$0.00	\$0.00
Program Funds Drawdown:	\$0.00	\$0.00
Program Income Drawdown:	\$0.00	\$0.00
Program Income Received:	\$0.00	\$0.00
Total Funds Expended:	\$0.00	\$0.00
Department of Treasury	\$0.00	\$0.00
Match Contributed:	\$0.00	\$0.00

Report Period	Cumulative Actual Total / Expected
Total	Total
0	0/5
0	0/1

LMI%: 28.86

#### **Activity Description:**

https://drgr.hud.gov/DRGRWeb/qpr.do? url=report.do&submit=Landing& submit=View... 4/30/2015

This program will provide critical funding support to eligible applicants (State agencies and local government entities) for some, or all, of the FEMA required non-federal match for FEMA eligible and funded programs (FEMA Public Assistance (PA) and other FEMA funded recovery programs). Eligible FEMA Cat. C-G permanent work includes activities in the communities affected by Superstorm Sandy; the match provide program provides funding for an unmet need based on cost share. The Cat. C-G activities provide assistance where there is an unmet need or LMI population, and includes work on increasing infrastructure resilience and repairing damaged public facilities such as public utilities, roadways and parks.

#### **Location Description:**

9 MOST IMPACTED COUNTIES

#### **Activity Progress Narrative:**

During the first quarter, a funds request documentation procedure was developed for the OMB request for the non-federal cost share for FEMA Public Assistance projects for categories C through G, or permanent repair and reconstruction activities. The request is related to 110 project worksheets and is being reviewed for CDBG-DR eligibility and payment processing. The environmental review was completed and an authorized use of grant funds was given to these activities.

Activity Location: Address	City	State	Zip	Status / Accept Visible on PDF?
No Activity Locations Found				
Other Funding Sources Budgete Match Sources	d - Detail		Ar	nount
No Other Match Funding Sources Found				
Other Funding Sources			Amou	nt
No Other Funding Sources Found				
Activity Supporting Documents Activity Supporting Documents: None				

<b>Grantee Activ</b>	ity Number:
FEMA Match-OI	MB-R2-RECON/REHAB-UN

Activity Category: Rehabilitation/reconstruction of public facilities

Project Number: S01InfrastructureR2

Projected Start Date: 07/29/2014

National Objective: Urgent Need

**Responsible Organization:** Department of Treasury

Benefit Type: Area Benefit (Census)

#### Activity Status: Under Way

Activity Title: FEMA MATCH OMB R2 RECON/REHAB UN

Project Title: Infrastructure

Projected End Date: 07/28/2016

**Completed Activity Actual End Date:** 

Overall	Jan 1 thru Mar 31, 2015	To Date
Total Projected Budget from All Sources:	N/A	\$1,450,000.00
Total Budget:	\$1,450,000.00	\$1,450,000.00
Total Obligated:	\$1,450,000.00	\$1,450,000.00
Total Funds Drawdown	\$0.00	\$0.00
Program Funds Drawdown:	\$0.00	\$0.00
Program Income Drawdown:	\$0.00	\$0.00
Program Income Received:	\$0.00	\$0.00
Total Funds Expended:	\$0.00	\$0.00
Department of Treasury	\$0.00	\$0.00
Match Contributed:	\$0.00	\$0.00

#### **Accomplishments Performance Measures**

This Report Period Total Cumulative Actual Total / Expected Total

# of Public Facilities	0	0/75
# of Elevated Structures	0	0/5

#### LMI%:

#### **Activity Description:**

This program will provide critical funding support to eligible applicants (State agencies and local government entities) for some, or all, of the FEMA required non-federal match for FEMA eligible and funded programs (FEMA Public Assistance (PA) and other FEMA funded recovery programs). Eligible FEMA Cat. C-G permanent work includes activities in the communities affected by Superstorm Sandy; the match provide program provides funding for an unmet need based on cost share. The Cat. C-G activities provide assistance where there is an unmet need or LMI population, and includes work on increasing infrastructure resilience and repairing damaged public facilities such as public utilities, roadways and parks.

#### **Location Description:**

9 MOST IMPACTED COUNTIES.

#### **Activity Progress Narrative:**

During the first quarter, a funds request documentation procedure was developed for the OMB request for the non-federal cost share for FEMA Public Assistance projects for categories C through G, or permanent repair and reconstruction activities. The request is related to 110 project worksheets and is being reviewed for CDBG-DR eligibility and payment processing. The environmental review was completed and an authorized use of grant funds was given to these activities.

Activity Location: Address	City	State	Zip	Status / Accept Visible on PDF?
No Activity Locations Found				
Other Funding Sources Budgeter Match Sources	d - Detail		А	mount
No Other Match Funding Sources Found				
Other Funding Sources			Amou	int
No Other Funding Sources Found				

#### **Activity Supporting Documents:**

Activity Supporting Documents: None

Grantee Activity Number: FEMA MATCH-OMB-UN-R2

Activity Category: Public services

Project Number: S01InfrastructureR2

Projected Start Date: 07/29/2014

National Objective: Urgent Need

Responsible Organization: Department of Treasury

Benefit Type: Area Benefit (Census) Activity Title: FEMA MATCH OMB UN R2

Activity Status: Under Way

Project Title: Infrastructure

Projected End Date: 07/28/2016

Overall	Jan 1 thru Mar 31, 2015	To Date
Total Projected Budget from All Sources:	N/A	\$568,580.99
Total Budget:	\$568,580.99	\$568,580.99
Total Obligated:	\$568,580.99	\$568,580.99
Total Funds Drawdown	\$0.00	\$0.00
Program Funds Drawdown:	\$0.00	\$0.00
Program Income Drawdown:	\$0.00	\$0.00
Program Income Received:	\$0.00	\$0.00
Total Funds Expended:	\$0.00	\$0.00
Department of Treasury	\$0.00	\$0.00

Match Contributed:	\$0.00	\$0.00

## **Accomplishments Performance Measures**

This R	eport Perio	d	Cumula	ative Actu	al Total / Expe	cted
	Total			T	otal	
			0			0/31
This Re	port Period		Cumulati	ve Actual	ual Total / Expected	
Low	Mod	Total	Low	Mod	Total Low	/Mod%
0	0	0	0/11,515	0/0	0/11,515	100
0	0	0	0/11,515	0/0	0/11,515	100
	This Re Low 0	Total This Report Period Low Mod 0 0	This Report Period Low Mod Total 0 0 0	Total O This Report Period Cumulati Low Mod Total Low 0 0 0 0/11,515	Total Total To O This Report Period Cumulative Actual Low Mod Total Low Mod O O O 0/11,515 0/0	Total     Total       0     0       This Report Period     Cumulative Actual Total / Expected       Low     Mod       0     0       0     0       0     0

LMI%:

#### **Activity Description:**

FEMA Match – ONA – Other Needs Assistance" is a FEMA Individual Assistance program that provides basic services to individuals mpacted by disasters. The program is subject to a non-federal cost share. The cost share is provided through the NJ Department of Treasury, Office of Budget and Managemen

#### **Location Description:**

NINE IMPACTED-SANDY COUNTIES.

#### **Activity Progress Narrative:**

During the first quarter, the team continues to review the progress of FEMA projects in emergency protective measures (Category B) that will require the match payment with CDBG funds. None were closed out and ready for payment within this quarter. Funds requests within the quarter involve program delivery expenses, for program oversight and management. These costs will be categorized under program delivery.

Activity Location: Address	City	State	Zip Status / Accept Visible on PDF?
No Activity Locations Found			
Other Funding Sources Budgeted Match Sources	- Detail		Amount
No Other Match Funding Sources Found			
Other Funding Sources			Amount
No Other Funding Sources Found			
Activity Supporting Documents: Activity Supporting Documents: None			

Grantee	Activity	Number:
FHRA-DE	P-LMI-R2	

Activity Category: Acquisition - buyout of residential properties

Project Number: S01InfrastructureR2

Projected Start Date: 07/29/2014

National Objective: Low/Mod

Responsible Organization: NEW JERSEY DEPARTMENT OF ENVIRONMENTAL PROTECTION

Benefit Type: Area Benefit (Census) Activity Title: FLOOD HAZARD RISK ACQUISITION LMI R2

Activity Status: Under Way

Project Title: Infrastructure

Projected End Date: 07/28/2016

Overall	Jan 1 thru Mar 31, 2015	To Date
Total Projected Budget from All Sources:	N/A	\$1,865,625.00
Total Budget:	\$9,375.00	\$1,865,625.00
Total Obligated:	\$9,375.00	\$1,875,000.00
Total Funds Drawdown	\$0.00	\$0.00
Program Funds Drawdown:	\$0.00	\$0.00
Program Income Drawdown:	\$0.00	\$0.00
Program Income Received:	\$0.00	\$0.00
Total Funds Expended:	\$0.00	\$0.00
NEW JERSEY DEPARTMENT OF ENVIRONMENTAL PROTECTION	\$0.00	\$0.00
Match Contributed:	\$0.00	\$0.00

Accomplishments Performance Measures				
	This Report Period		Cumulative Actual Total / Expect	ed
	Total		Total	
# of Properties		0		0/17

#### LMI%:

#### **Activity Description:**

New Jersey Department of Environmental Protection (NJDEP) will use \$50 million in CDBG-DR funds for an easement acquisition program to support Army Corps' efforts to implement flood risk reduction measures.

#### **Location Description:**

ATLANTIC, BERGEN, CAPE MAY, ESSEX, HUDSON, MIDDLESEX, MONMOUTH, OCEAN, UNION.

#### **Activity Progress Narrative:**

This easements program's policies and procedures are fully drafted but not finalized due to ongoing consultation with HUD over the program eligible activity and environmental review requirements. Resolution to these issues is anticipaed shortly for the program to move forward.

# **Activity Location:** Address City State Status / Accept Visible Zip on PDF? No Activity Locations Found **Other Funding Sources Budgeted - Detail** Match Sources Amount No Other Match Funding Sources Found **Other Funding Sources** Amount No Other Funding Sources Found **Activity Supporting Documents:**

**Activity Supporting Documents:** None

Grantee Activity Number: FHRA-DEP-UN-R2

Activity Category: Acquisition - buyout of residential properties

**Project Number:** S01InfrastructureR2

Projected Start Date: 07/29/2014

National Objective: Urgent Need

**Responsible Organization:** NEW JERSEY DEPARTMENT OF ENVIRONMENTAL PROTECTION

Benefit Type: Area Benefit (Census)

Activity Title: FLOOD HAZARD RISK ACQUISITION UN R2

Activity Status: Under Wav

**Project Title:** Infrastructure

Projected End Date: 07/28/2016

Overall	Jan 1 thru Mar 31, 2015	To Date
Total Projected Budget from All Sources:	N/A	\$5,596,875.00
Total Budget:	\$28,125.00	\$5,596,875.00
Total Obligated:	\$28,125.00	\$5,625,000.00
Total Funds Drawdown	\$0.00	\$0.00
Program Funds Drawdown:	\$0.00	\$0.00
Program Income Drawdown:	\$0.00	\$0.00
Program Income Received:	\$0.00	\$0.00
Total Funds Expended:	\$90,895.00	\$528,689.00
NEW JERSEY DEPARTMENT OF ENVIRONMENTAL PROTECTION	\$90,895.00	\$528,689.00
Match Contributed:	\$0.00	\$0.00

Accomplishments Performance Measures			
	This Report Period		Cumulative Actual Total / Expected
	Total		Total
# of Properties		0	0/48

LMI%:

### **Activity Description:**

New Jersey Department of Environmental Protection (NJDEP) will use \$50 million in CDBG-DR funds for an easement acquisition program to support Army Corps' efforts to implement flood risk reduction measures.

### **Location Description:**

ATLANTIC, BERGEN, CAPE MAY, ESSEX, HUDSON, MIDDLESEX, MONMOUTH, OCEAN, UNION.

#### **Activity Progress Narrative:**

This easements program's policies and procedures are fully drafted but not finalized due to ongoing consultation with HUD over the program eligible activity and environmental review requirements. Resolution to these issues is anticipaed shortly for the program to move forward.

Activity Location: Address	City	State	Zip	Status / Accept Visible on PDF?
No Activity Locations Found				
Other Funding Sources Budgete Match Sources	ed - Detail		A	mount
No Other Match Funding Sources Found				
Other Funding Sources			Αποι	int
No Other Funding Sources Found				
Activity Supporting Documents Activity Supporting Documents: None	:			
Grantee Activity Number: FHRI-DEP-LMI-R2		Activity Title: FLOOD HAZARD RISK INFRASTRUCTURE I	_MI R2	
Activity Category: Rehabilitation/reconstruction of public facili	ties	Activity Status: Under Way		
Project Number: S01InfrastructureR2		Project Title: Infrastructure		
Projected Start Date: 07/29/2014		Projected End Date: 07/28/2016		
National Objective: Low/Mod		Completed Activity Actual End Date:		
Responsible Organization: NEW JERSEY DEPARTMENT OF ENVIRONME	NTAL PROTECTION			

#### Benefit Type: Area Benefit (Census)

Area Benefit (Census)

Overall	Jan 1 thru Mar 31, 2015	To Date
Total Projected Budget from All Sources:	N/A	\$1,865,625.00
Total Budget:	\$9,375.00	\$1,865,625.00
Total Obligated:	\$9,375.00	\$1,875,000.00
Total Funds Drawdown	\$0.00	\$0.00
Program Funds Drawdown:	\$0.00	\$0.00
Program Income Drawdown:	\$0.00	\$0.00
Program Income Received:	\$0.00	\$0.00
Total Funds Expended:	\$0.00	\$0.00
NEW JERSEY DEPARTMENT OF ENVIRONMENTAL PROTECTION	\$0.00	\$0.00
Match Contributed:	\$0.00	\$0.00

### **Accomplishments Performance Measures**

	This Report Period	Cumulative Actual Total / Expected	
	Total	Total	
# of Public Facilities		0	0/1
# of Elevated Structures		0	0/1

### LMI%:

#### **Activity Description:**

New Jersey Department of Environmental Protection (NJDEP) will use \$50 million in CDBG-DR funds for competitive grants to eligible local government entities for eligible flood hazard risk reduction and resiliency infrastructure measure improvements or projects.

#### **Location Description:**

ATLANTIC, BERGEN, CAPE MAY, HUDSON, ESSEX, MONMOUTH, MIDDLESEX, OCEAN, UNION,

#### **Activity Progress Narrative:**

Additional clarifying information was requested from grant applicants for eligibility determination and scoring purposes in early February, 2015 with submission expected by April 7, 2015. Conditional awards are expected to be announced in May, 2015.

Activity Location: Address	City	State	Zip	Status / Accept Visible
No Activity Locations Found				PDF?
Other Funding Sources Bud Match Sources	lgeted - Detail		P	mount
No Other Match Funding Sources Fou	nd			
Other Funding Sources			Amou	int
No Other Funding Sources Found				
Activity Supporting Docum Activity Supporting Documents: None	ents:			

Grantee Activity Number: FHRI-DEP-UN-R2

Activity Category: Rehabilitation/reconstruction of public facilities

Project Number: S01InfrastructureR2

Projected Start Date: 07/29/2014

National Objective:

Activity Title: FLOOD HAZARD RISK INFRASTRUCTURE UN R2

Activity Status: Under Way

Project Title: Infrastructure

Projected End Date: 07/28/2016

#### Urgent Need

# Responsible Organization: NEW JERSEY DEPARTMENT OF ENVIRONMENTAL PROTECTION

# Benefit Type: Area Benefit (Census)

Overall	Jan 1 thru Mar 31, 2015	To Date
Total Projected Budget from All Sources:	N/A	\$5,596,875.00
Total Budget:	\$28,125.00	\$5,596,875.00
Total Obligated:	\$28,125.00	\$5,625,000.00
Total Funds Drawdown	\$0.00	\$0.00
Program Funds Drawdown:	\$0.00	\$0.00
Program Income Drawdown:	\$0.00	\$0.00
Program Income Received:	\$0.00	\$0.00
Total Funds Expended:	\$0.00	\$0.00
NEW JERSEY DEPARTMENT OF ENVIRONMENTAL PROTECTION	\$0.00	\$0.00
Match Contributed:	\$0.00	\$0.00

### **Accomplishments Performance Measures**

	This Report Period	Cumulativ	e Actual Total / Expected
	Total		Total
# of Public Facilities		0	0/1
# of Elevated Structures		0	0/1

#### LMI%:

#### **Activity Description:**

New Jersey Department of Environmental Protection (NJDEP) will use \$50 million in CDBG-DR funds for competitive grants to eligible local government entities for eligible flood hazard risk reduction and resiliency infrastructure measure improvements or projects.

#### **Location Description:**

ATLANTIC, BERGEN, CAPE MAY, ESSEX, HUDSON, MIDDLESEX, MONMOUTH, OCEAN, UNION.

#### **Activity Progress Narrative:**

Additional clarifying information was requested from grant applicants for eligibility determination and scoring purposes in early February, 2015 with submission expected by April 7, 2015. Conditional awards are expected to be announced in May, 2015.

Activity Location: Address	City	State	Zip Status / Accept Visible on PDF?
No Activity Locations Found			
Other Funding Sources Bu Match Sources	dgeted - Detail		Amount
No Other Match Funding Sources Fo	und		
Other Funding Sources			Amount
No Other Funding Sources Found			
Activity Supporting Docum Activity Supporting Documents: None	nents:		

Project # / Project Title: S01RentHsgR1 / Rental Housing

Grantee Activity Number: INCLL-DCA-LMI-R1

**Activity Category:** 

Activity Title: INCENTIVE FOR LANDLORDS DCA LMI R1

**Activity Status:** 

Affordable Rental Housing

Project Number: S01RentHsgR1

Projected Start Date: 05/13/2013

National Objective: Low/Mod

Responsible Organization: New Jersey Department of Community Affairs

Benefit Type:

Direct Benefit (Households)

Overall	Jan 1 thru Mar 31, 2015	To Date
Total Projected Budget from All Sources:	N/A	\$3,603,537.99
Total Budget:	(\$2,496,462.01)	\$3,603,537.99
Total Obligated:	(\$2,496,462.01)	\$3,603,537.99
Total Funds Drawdown	\$724,086.66	\$3,603,537.99
Program Funds Drawdown:	\$724,086.66	\$3,603,537.99
Program Income Drawdown:	\$0.00	\$0.00
Program Income Received:	\$0.00	\$0.00
Total Funds Expended:	\$715,655.08	\$3,603,537.99
New Jersey Department of Community Affairs	\$715,655.08	\$3,603,537.99
Match Contributed:	\$0.00	\$0.00

Under Way

Project Title: Rental Housing

Projected End Date: 05/12/2015

**Completed Activity Actual End Date:** 

**Accomplishments Performance Measures** 

	This Report Period Total	Cumulative Actual Tota Total	I / Expected
# of Properties	i otai	36	36/0
	This Report Period	Cumulative Actual Tota	I / Expected
	Total	Total	
# of Housing Units		36	429/433
# of Multifamily Units		36	429/433

#### **Beneficiaries Performance Measures**

	This R	This Report Period			Cumulative Actual Total / Expected			
	Low	Mod	Total	Low	Mod	Total Low/Mod%		
# of Households	32	4	36	381/385	48/48	429/433	100	
# Renter Households	32	4	36	381/385	48/48	429/433	100	

### **Cumulative Race Total**

		This Report Period					Cumulative Actual Total					
		Owner		Renter	Tot	al Households		Owner Renter		Renter	Total Households	
Direct Benefit (Households)		Hispanic/Latino	Total	Hispanic/Latino	Total	Hispanic/Latino	Total	Hispanic/Latino	Total	Hispanic/Latino	Total	Hispanic/Latino
White	0	0	13	7	13	7	0	0	134	88	134	88
Black/African American	0	0	22	3	22	3	0	0	244	23	244	23
Asian	0	0	0	0	0	0	0	0	2	0	2	0
American Indian/Alaskan Native	0	0	1	0	1	0	0	0	1	0	1	0
Asian and White	0	0	0	0	0	0	0	0	3	0	3	0
Black/African American and White	0	0	0	0	0	0	0	0	2	0	2	0
Households Female	0		30		30		0		306		306	
Unknown	0	0	0	0	0	0	0	0	43	3	43	3

#### **Activity Description:**

Superstorm Sandy significantly reduced rental stock in New Jersey, placing upward pressure on rental prices and making rental housing less affordable. This program supports the needs of displaced LMI households by making rental housing more affordable. Incentive payments will be provided to qualified rental property owners to subsidize the cost of rents.

### **Location Description:**

Counties: Atlantic, Bergen, Cape May, Essex, Hudson, Middlesex, Monmouth, Ocean, and Union

#### **Activity Progress Narrative:**

To date, there are 91 grants totaling 576 units (approximately \$13.71 million); 438 households have been leased up and 7 applications totaling 40 additional units are under staff review (approximately \$700,000).

# **Activity Location:**

Address	City	State	Zip	Status / Accept	Visible on PDF?
649 S 18th Street 2nd Floor	Newark	New Jersey	7103	Not Validated / N	Yes
121 Dewey Street	Newark	New Jersey	7112	Not Validated / N	Yes
368 Wainwright Street Apt#2 R	Newark	New Jersey	7112	Not Validated / N	Yes
37 N. Massachusetts Ave	Atlantic City	New Jersey	8401	Not Validated / N	Yes
37 N. Massachusetts Ave	Atlantic City	New Jersey	8401	Not Validated / N	Yes
37 N. Massachusetts Ave	Atlantic City	New Jersey	8401	Not Validated / N	Yes
368 Wainwright Street Apt#1 R	Newark	New Jersey	7112	Not Validated / N	Yes
368 Wainwright Street Apt# 1L	Newark	New Jersey	7112	Not Validated / N	Yes
649 S 18th Street 3rd Floor	Newark	New Jersey	7103	Not Validated / N	Yes
1009 W. White Horse Pike	Galloway	New Jersey	8215	Not Validated / N	Yes
348 Florence Ave. 2nd Fl.	Hillside	New Jersey	7205	Not Validated / N	Yes
17 Warren St. Apt. #2	Newark	New Jersey	7102	Not Validated / N	Yes
121 Dewey Steet	Newark	New Jersey	7112	Not Validated / N	Yes

# **Other Funding Sources Budgeted - Detail**

Match Sources

No Other Match Funding Sources Found

#### **Other Funding Sources**

No Other Funding Sources Found

# **Activity Supporting Documents:**

Activity Supporting Documents: None

#### Grantee Activity Number: LMF-HMFA-02508-LMI-R1

Activity Category: Affordable Rental Housing

Project Number: S01RentHsgR1

Projected Start Date: 05/13/2013

National Objective: Low/Mod

Responsible Organization: New Jersey Housing Mortgage Finance Agency

Benefit Type: Direct Benefit (Households)

#### Overall

Total Projected Budget from All Sources:
Total Budget:
Total Obligated:
Total Funds Drawdown
Program Funds Drawdown:
Program Income Drawdown:
Program Income Received:
Total Funds Expended:
New Jersey Housing Mortgage Finance Agency
Match Contributed:

Activity Title: GREEN HERON POINT LMI R1

Activity Status: Under Way

Project Title: Rental Housing

Projected End Date: 05/12/2015

Completed Activity Actual End Date:

Jan 1 thru Mar 31, 2015	To Date
N/A	\$2,501,997.30
\$2,501,997.30	\$2,501,997.30
\$2,501,997.30	\$2,501,997.30
\$2,501,997.30	\$2,501,997.30
\$2,501,997.30	\$2,501,997.30
\$0.00	\$0.00
\$0.00	\$0.00
\$2,501,997.30	\$2,501,997.30
\$2,501,997.30	\$2,501,997.30
\$0.00	\$0.00

Amount

Amount

# Ancillary Activities

Responsible Organization	Activity Type	Project#	Activity#	Activity Title	PIA Name
New Jersey Housing Mortgage Finance	Affordable Rental	S01RentHsgR2	LMF-HMFA-02508-LMI-	GREEN HERON POINT	General
Agency	Housing		R2	LMI R2	Account

#### **Accomplishments Performance Measures**

			Cumulative Actual Total / Expected
	Total		Total
# of Properties		0	0/1
	This Report Period		Cumulative Actual Total / Expected
	Total		Total
# of Housing Units		0	0/80
# of Multifamily Units		0	0/80

#### **Beneficiaries Performance Measures**

	This Report Period			Cumulative Actual Total / Expected			
	Low	Mod	Total	Low	Mod	Total Low/Mod%	
# of Households	0	0	0	0/80	0/0	0/80	0
# Renter Households	0	0	0	0/80	0/0	0/80	0

### **Activity Description:**

80 LMI UNITS OF AFFORDABLE RENTAL HOUSING IN CAPE MAY COUNTY.

## **Location Description:**

MIDDLE TOWNSHIP, CAPE MAY COUNTY.

#### **Activity Progress Narrative:**

Project financially closed and started to draw down on their CDBG-DR Funds in the first quarter of 2015. Construction is over 23% completed, and is expected to continue through 2015. The total project cost is funded through leveraging the CDBG-DR Funds with tax credits and/or private financing.

#### **Activity Location:**

Address	City	State	Zip	Status / Accept Visible on PDF?
No Activity Locations Found				
Other Funding Sources Buc Match Sources No Other Match Funding Sources Fou	-		А	mount
-				
Other Funding Sources No Other Funding Sources Found			Amou	int

# Activity Supporting Documents:

Activity Supporting Documents: None

Grantee Activity Number:	Activity Title:
LMF-HMFA-02589-LMI-R1	GLENNVIEW TOWNHOUSES PHASE II LMI R1
Activity Category:	Activity Status:
Affordable Rental Housing	Under Way
Project Number:	Project Title:
S01RentHsgR1	Rental Housing
Projected Start Date:	Projected End Date:
05/13/2013	05/12/2015

National Objective: Low/Mod

0/56

# Responsible Organization:

New Jersey Housing Mortgage Finance Agency

Benefit Type: Direct Benefit (Households)

Overall	Jan 1 thru Mar 31, 2015	To Date
Total Projected Budget from All Sources:	N/A	\$301,942.48
Total Budget:	\$614,000.00	\$301,942.48
Total Obligated:	\$614,000.00	\$614,000.00
Total Funds Drawdown	\$301,942.48	\$301,942.48
Program Funds Drawdown:	\$301,942.48	\$301,942.48
Program Income Drawdown:	\$0.00	\$0.00
Program Income Received:	\$0.00	\$0.00
Total Funds Expended:	\$301,942.48	\$301,942.48
New Jersey Housing Mortgage Finance Agency	\$301,942.48	\$301,942.48
Match Contributed:	\$0.00	\$0.00

#### **Ancillary Activities**

Responsible Organization	Activity Type	Project#	Activity#	Activity Title	PIA Name
New Jersey Housing Mortgage	Affordable Rental	S01RentHsgR2	LMF-HMFA-02589-	GLENNVIEW TOWNHOUSES PHASE	General
Finance Agency	Housing		LMI-R2	II LMI R2	Account

#### **Accomplishments Performance Measures**

	This Report Period	This Report Period		ted
	Total		Total	
# of Properties		0		0/1
	This Report Period		Cumulative Actual Total / Expec	ted
	Total		Total	
# of Housing Units		0		0/56

0

# of Housing Units

# of Multifamily Units

#### **Beneficiaries Performance Measures**

	This Report Period			Cumulative Actual Total / Expected			
	Low	Mod	Total	Low	Mod	Total Low	/Mod%
# of Households	0	0	0	0/56	0/0	0/56	0
# Renter Households	0	0	0	0/56	0/0	0/56	0

#### **Activity Description:**

56 LMI UNITS OF AFFORDABLE RENTAL HOUSING IN HUDSON COUNTY.

#### **Location Description:**

JERSEY CITY, HUDSON COUNTY.

### **Activity Progress Narrative:**

Property financially closed on the CDBG-DR Mortgage at the end of 2014. Project began to draw down funds in the first quarter of 2015. Construction is over 3% completed and will continue through 2015. The total project cost is funded through leveraging the CDBG-DR funds with tax credits and/or private financing.

# **Activity Location:**

Address	City	State	Zip	Status / Accept Visible on PDF?
No Activity Locations Found				
Other Funding Sources Bug Match Sources	dgeted - Detail		A	mount
No Other Match Funding Sources Fou	ind			
Other Funding Sources			Amou	int
No Other Funding Sources Found				

https://drgr.hud.gov/DRGRWeb/qpr.do? url=report.do&submit=Landing& submit=View... 4/30/2015

# **Activity Supporting Documents:**

Activity Supporting Documents: None

#### Grantee Activity Number: LMF-HMFA-02599-LMI-R1

Activity Category: Affordable Rental Housing

Project Number: S01RentHsgR1

Projected Start Date: 05/13/2013

National Objective: Low/Mod

Responsible Organization: New Jersey Housing Mortgage Finance Agency

Benefit Type: Direct Benefit (Households) Activity Title: WILLOWS AT WARETOWN LMI R1

Activity Status: Under Way

Project Title: Rental Housing

Projected End Date: 05/12/2015

**Completed Activity Actual End Date:** 

Overall	Jan 1 thru Mar 31, 2015	To Date
Total Projected Budget from All Sources:	N/A	\$4,093,608.34
Total Budget:	\$0.00	\$4,093,608.34
Total Obligated:	\$0.00	\$4,097,990.00
Total Funds Drawdown	\$2,239,509.67	\$4,093,608.34
Program Funds Drawdown:	\$2,239,509.67	\$4,093,608.34
Program Income Drawdown:	\$0.00	\$0.00
Program Income Received:	\$0.00	\$0.00
Total Funds Expended:	\$2,239,509.67	\$4,093,608.34
New Jersey Housing Mortgage Finance Agency	\$2,239,509.67	\$4,093,608.34
Match Contributed:	\$0.00	\$0.00

#### Ancillary Activities

Responsible Organization	Activity Type	Project#	Activity#	Activity Title	PIA Name
New Jersey Housing Mortgage Finance	Affordable Rental	S01RentHsgR2	LMF-HMFA-02599-	WILLOWS AT WARETOWN	General
Agency	Housing		LMI-R2	LMI R2	Account

Accomplishments Performance Measures							
	This R	eport Period	I .	Cumul	ative Actual	Total / Expec	ted
		Total			Tot	al	
# of Properties				0			0/1
	This R	eport Period		Cumul	ative Actual	Total / Expec	ted
		Total			Tot	al	
# of Housing Units				0			0/76
# of Multifamily Units				0			0/76
Beneficiaries Performance Measures							
	This Re	eport Period		Cumulat	ive Actual To	otal / Expected	d
	Low	Mod	Total	Low	Mod	Total Low/	/Mod%
# of Households	0	0	0	0/76	0/0	0/76	0

0

0

0

0/76

0/0

0/76

0

# Renter Households

#### **Activity Description:**

76 LMI UNITS OF AFFORDABLE RENTAL HOUSING IN OCEAN COUNTY.

### **Location Description:**

OCEAN TOWNSHIP, OCEAN COUNTY.

#### **Activity Progress Narrative:**

The property started to draw down their funds in the third quarter of 2014. Construction is over 51% completed and is expected to continue until the end of 2015. The total project cost is funded through leveraging the CDBG-DR Funds with tax credits and/or private financing.

Activity Location: Address	City	State	Zip Status / Accept Visi on PDI	
No Activity Locations Found				-
Other Funding Sources Budg Match Sources	jeted - Detail		Amount	
No Other Match Funding Sources Found	1			
Other Funding Sources			Amount	
No Other Funding Sources Found				
Activity Supporting Docume	nts:			

Activity Supporting Documents: None

Grantee Activity Number: LMF-HMFA-02683-LMI-R1	Activity Title: BEACHVIEW RESIDENCE LMI R1					
Activity Category: Affordable Rental Housing	Activity Status: Under Way					
Project Number: S01RentHsgR1	Project Title: Rental Housing					
Projected Start Date: 05/13/2013	Projected End Date: 05/12/2015					
National Objective: Low/Mod	Completed Activity Actual End Date:					
Responsible Organization: New Jersey Housing Mortgage Finance Agency						
Benefit Type: Direct Benefit (Households)						
Overall	Jan 1 thru Mar 31, 2015	To Dat				
overall						
	N/A	\$3,758,863.6				
Total Projected Budget from All Sources: Total Budget:	\$0.00	\$3,758,863.6				
Total Projected Budget from All Sources: Total Budget: Total Obligated:	\$0.00 \$0.00	\$3,758,863.6 \$5,642,518.0				
Total Projected Budget from All Sources: Total Budget: Total Obligated: Total Funds Drawdown	\$0.00 \$0.00 \$375,706.55	\$3,758,863.63 \$5,642,518.00 \$3,758,863.63				
Total Projected Budget from All Sources: Total Budget: Total Obligated: Total Funds Drawdown Program Funds Drawdown:	\$0.00 \$0.00 \$375,706.55 \$375,706.55	\$3,758,863.6 \$5,642,518.0 \$3,758,863.6 \$3,758,863.6				
Total Projected Budget from All Sources: Total Budget: Total Obligated: Total Funds Drawdown Program Funds Drawdown: Program Income Drawdown:	\$0.00 \$0.00 \$375,706.55 \$375,706.55 \$0.00	\$3,758,863.6 \$5,642,518.0 \$3,758,863.6 \$3,758,863.6 \$3,758,863.6 \$0.0				
Total Projected Budget from All Sources: Total Budget: Total Obligated: Total Funds Drawdown Program Funds Drawdown: Program Income Drawdown: Program Income Received:	\$0.00 \$0.00 \$375,706.55 \$375,706.55 \$0.00 \$0.00	\$3,758,863.6 \$5,642,518.0 \$3,758,863.6 \$3,758,863.6 \$0.0 \$0.0				
Total Projected Budget from All Sources: Total Budget: Total Obligated: Total Funds Drawdown Program Funds Drawdown:	\$0.00 \$0.00 \$375,706.55 \$375,706.55 \$0.00	\$3,758,863.6 \$5,642,518.0 \$3,758,863.6 \$3,758,863.6 \$3,758,863.6 \$0.0				

Ancillary Activities

# of Properties

Responsible Organization	Activity Type	Project#	Activity#	Activity Title	PIA Name
New Jersey Housing Mortgage Finance	Affordable Rental	S01RentHsgR2	LMF-HMFA-02683-	BEACHVIEW RESIDENCE	General
Agency	Housing		LMI-R2	LMI R2	Account

### **Accomplishments Performance Measures**

This Report Period		Cumulative Actual Total / Ex	<pre>cted</pre>
Total		Total	
	0		0/1

This Report Period Total Cumulative Actual Total / Expected Total

# of Housing Units	0	0/58
# of Multifamily Units	0	0/58

# **Beneficiaries Performance Measures**

	This Report Period			Cumulati	Cumulative Actual Total / Expected			
	Low	Mod	Total	Low	Mod	Total Low/	/Mod%	
# of Households	0	0	0	0/58	0/0	0/58	0	
# Renter Households	0	0	0	0/58	0/0	0/58	0	

#### **Activity Description:**

58 LMI UNITS OF AFFORDABLE RENTAL HOUSING IN ATLANTIC COUNTY.

#### **Location Description:**

ATLANTIC CITY, ATLANTIC COUNTY.

#### **Activity Progress Narrative:**

Project financially closed on the CDBG-DR funds in the fourth quarter of 2014 and started to draw down on them. Construction is over 45% completed, and should be completed by the end of 2015. The total project cost is funded through leveraging the CDBG-DR Funds with tax credits and/or private financing.

Activity Location: Address	City	State	Zip	Status / Accept Visible on PDF?
No Activity Locations Found				
Other Funding Sources Bud Match Sources	geted - Detail		A	nount
No Other Match Funding Sources Four	nd			
Other Funding Sources			Amou	nt
No Other Funding Sources Found				

#### Activity Supporting Documents: Activity Supporting Documents:

None

#### Grantee Activity Number: LMF-HMFA-02704-LMI-R1

Activity Category: Affordable Rental Housing

Project Number: S01RentHsgR1

# Projected Start Date: 05/13/2013

National Objective: Low/Mod

Responsible Organization: New Jersey Housing Mortgage Finance Agency

Benefit Type: Direct Benefit (Households) Activity Title: CONIFER VILLAGE AT RITTENBERG HMFA LMI R1

Activity Status: Under Way

Project Title: Rental Housing

Projected End Date: 05/12/2015

Overall	Jan 1 thru Mar 31, 2015	To Date
Total Projected Budget from All Sources:	N/A	\$5,412,163.00
Total Budget:	\$0.00	\$5,412,163.00
Total Obligated:	\$0.00	\$5,412,163.00
Total Funds Drawdown	\$0.00	\$5,412,163.00
Program Funds Drawdown:	\$0.00	\$5,412,163.00
Program Income Drawdown:	\$0.00	\$0.00
Program Income Received:	\$0.00	\$0.00
Total Funds Expended:	\$0.00	\$5,412,163.00

New Jersey Heuring Mertages Finance Agency	\$0.00	\$5,412,163.00
New Jersey Housing Mortgage Finance Agency	\$0.00	\$5,412,165.00
Match Contributed:	\$0.00	\$0.00

**Accomplishments Performance Measures** 

	This Report Period Total		Cumulative Actual Total / Expected Total
# of Properties		0	0/1
	This Report Period		Cumulative Actual Total / Expected
	Total		Total
# of Housing Units		0	0/100
# of Multifamily Units		0	0/100

#### **Beneficiaries Performance Measures**

This Report Period			Cumulati	Cumulative Actual Total / Expected			
Low	Mod	Total	Low	Mod	Total Low/	Mod%	
0	0	0	0/100	0/0	0/100	0	
0	0	0	0/100	0/0	0/100	0	
				Low         Mod         Total         Low           0         0         0         0/100	Low         Mod         Total         Low         Mod           0         0         0         0/100         0/0	Low         Mod         Total         Low         Mod         Total Low/           0         0         0         0/100         0/0         0/100	

#### **Activity Description:**

100 LMI UNITS OF AFFORDABLE RENTAL HOUSING WITHIN ATLANTIC COUNTY.

#### **Location Description:**

ATLANTIC COUNTY

#### **Activity Progress Narrative:**

Project has drawn down all of their CDBG-DR Funds. Project is now over 95% completed and is expected to complete construction later this year. The total project cost is funded through leveraging the CDBG-DR funds with tax credits and/or private financing.

# **Activity Location:** Address City State Zip Status / Accept Visible on PDF? No Activity Locations Found **Other Funding Sources Budgeted - Detail** Match Sources Amount No Other Match Funding Sources Found **Other Funding Sources** Amount No Other Funding Sources Found **Activity Supporting Documents:** Activity Supporting Documents: None

Grantee Activity Number: LMF-HMFA-02732-LMI-R1

Activity Category: Affordable Rental Housing

Project Number: S01RentHsgR1

Projected Start Date: 05/13/2013

National Objective: Low/Mod

Responsible Organization: New Jersey Housing Mortgage Finance Agency Activity Title: GREGORY SCHOOL & GARRETT STREET ANNEX LMI R1

Activity Status: Under Way

Project Title: Rental Housing

Projected End Date: 05/12/2015

Benefit Type: Direct Benefit (Households)

Overall	Jan 1 thru Mar 31, 2015	To Date
Total Projected Budget from All Sources:	N/A	\$3,949,636.00
Total Budget:	\$0.00	\$3,949,636.00
Total Obligated:	\$0.00	\$3,949,636.00
Total Funds Drawdown	\$2,817,138.48	\$3,949,636.00
Program Funds Drawdown:	\$2,817,138.48	\$3,949,636.00
Program Income Drawdown:	\$0.00	\$0.00
Program Income Received:	\$0.00	\$0.00
Total Funds Expended:	\$2,817,138.48	\$3,949,636.00
New Jersey Housing Mortgage Finance Agency	\$2,817,138.48	\$3,949,636.00
Match Contributed:	\$0.00	\$0.00

# **Accomplishments Performance Measures**

This Report Period	Cumulative A	ctual Total / Expected
Total		Total
	0	0/1
	-	Total

	This Report Period	Cumul	ative Actual Total / Expected
	Total		Total
# of Housing Units		0	0/52
# of Multifamily Units		0	0/52

# **Beneficiaries Performance Measures**

	This F	This Report Period			Cumulative Actual Total / Expected			
	Low	Mod	Total	Low	Mod	Total Low	/Mod%	
# of Households	0	0	0	0/52	0/0	0/52	0	
# Renter Households	0	0	0	0/52	0/0	0/52	0	

# **Activity Description:**

52 LMI UNITS OF AFFORDABLE RENTAL HOUSING IN MONMOUTH COUNTY.

#### **Location Description:**

LONG BRANCH CITY, MONMOUTH COUNTY.

### **Activity Progress Narrative:**

Project completed the draw down of CDBG-DR Funds in the first quarter of 2015. The construction is over 60% complete and expects to complete construction before the end of 2015. The total project cost is funded through leveraging the CDBG-DR Funds with tax credits and/or private funding.

Activity Location: Address	City	State	Zip	Status / Accept Visible on PDF?
No Activity Locations Found				
Other Funding Sources Budger Match Sources	ted - Detail		,	Amount
No Other Match Funding Sources Found				
Other Funding Sources			Amo	unt
No Other Funding Sources Found				
Activity Supporting Document Activity Supporting Documents: None	s:			

Grantee Activity Number: LMF-HMFA-02735-LMI-R1

Activity Category: Affordable Rental Housing

Project Number: S01RentHsgR1

Projected Start Date: 05/13/2013

National Objective: Low/Mod

Responsible Organization: New Jersey Housing Mortgage Finance Agency

Benefit Type: Direct Benefit (Households) Activity Title: REINHARD MANOR HMFA LMI-R1

Activity Status: Under Way

Project Title: Rental Housing

Projected End Date: 05/12/2015

**Completed Activity Actual End Date:** 

Overall	Jan 1 thru Mar 31, 2015	To Date
Total Projected Budget from All Sources:	N/A	\$4,808,931.00
Total Budget:	\$0.00	\$4,808,931.00
Total Obligated:	\$0.00	\$4,808,931.00
Total Funds Drawdown	\$0.00	\$4,808,931.00
Program Funds Drawdown:	\$0.00	\$4,808,931.00
Program Income Drawdown:	\$0.00	\$0.00
Program Income Received:	\$0.00	\$0.00
Total Funds Expended:	\$0.00	\$4,808,931.00
New Jersey Housing Mortgage Finance Agency	\$0.00	\$4,808,931.00
Match Contributed:	\$0.00	\$0.00

**Accomplishments Performance Measures** 

	This Report Period	Cumulative Actual Total / Expected
	Total	Total
# of Properties		0 0/1
	This Penort Period	Cumulative Actual Total / Expected

	This Report Period	Cumulative Actual Total / Expected
	Total	Total
# of Housing Units		0 0/62
# of Multifamily Units		0 0/62

**Beneficiaries Performance Measures** 

	This Report Period			Cumulative Actual Total / Expected			d
	Low	Mod	Total	Low	Mod	Total Low/	/Mod%
# of Households	0	0	0	0/62	0/0	0/62	0
# Renter Households	0	0	0	0/62	0/0	0/62	0

**Activity Description:** 

THE ACTIVITY WILL PROVIDE 62 MULTI FAMILY UNITS BENEFITTING 100% LMI HOUSEHOLDS.

#### **Location Description:**

WOODBRIDGE TOWNSHIP, MIDDLESEX COUNTY

# **Activity Progress Narrative:**

Property has completely drawn down their CDBG-DR Funds. Construction is more than 88% completed and is expected to be 100% completed later this year. The total project cost is funded through leveraging of CDBG-DR Funds with tax credits and/or private financing.

Activity Location: Address No Activity Locations Found	City	State	Zip	Status / Accept Visible on PDF?
Other Funding Sources Budg Match Sources	jeted - Detail		A	mount
No Other Match Funding Sources Found	1			

Amount

#### **Other Funding Sources**

No Other Funding Sources Found

### **Activity Supporting Documents:**

Activity Supporting Documents: None

Grantee Activity Number: LMF-HMFA-02756-LMI-R1

Activity Category: Affordable Rental Housing

Project Number: S01RentHsgR1

Projected Start Date: 05/13/2013

National Objective: Low/Mod

Responsible Organization: New Jersey Housing Mortgage Finance Agency

Benefit Type: Direct Benefit (Households)

Activity Title: HARRISON SENIOR HOUSING-R1
Activity Status:

Under Way

Project Title: Rental Housing

Projected End Date: 05/12/2015

**Completed Activity Actual End Date:** 

Overall	Jan 1 thru Mar 31, 2015	To Date
Total Projected Budget from All Sources:	N/A	\$1,800,000.00
Total Budget:	\$0.00	\$1,800,000.00
Total Obligated:	\$0.00	\$1,800,000.00
Total Funds Drawdown	\$0.00	\$1,800,000.00
Program Funds Drawdown:	\$0.00	\$1,800,000.00
Program Income Drawdown:	\$0.00	\$0.00
Program Income Received:	\$0.00	\$0.00
Total Funds Expended:	\$0.00	\$1,800,000.00
New Jersey Housing Mortgage Finance Agency	\$0.00	\$1,800,000.00
Match Contributed:	\$0.00	\$0.00

### **Accomplishments Performance Measures**

	This Report Period		Cumulative Actual Total / Expected
	Total		Total
# of Properties		0	0/1
	This Report Period		Cumulative Actual Total / Expected
	Total		Total
# of Housing Units		7	7/15
# of Multifamily Units		7	7/15

#### **Beneficiaries Performance Measures**

	This Report Period			Cumulative Actual Total / Expected			d
	Low	Mod	Total	Low	Mod	Total Low/	/Mod%
# of Households	0	0	0	0/15	0/0	0/15	0
# Renter Households	0	0	0	0/15	0/0	0/15	0

### **Activity Description:**

15 LMI senior housing units in Hudson County.

#### **Location Description:**

Harrison, Hudson County

### **Activity Progress Narrative:**

https://drgr.hud.gov/DRGRWeb/qpr.do? url=report.do&submit=Landing& submit=View... 4/30/2015

Property completed drawing down their CDBG-DR Funds. Construction is completed and they plan to be 100% occupied during the second quarter of 2015. The total project cost is funded through leveraging the CDBG-DR Funds with private financing.

Complete demographic information will be captured in the next QPR.

Activity Location: Address	City	State	Zip	Status / Accept Visible on PDF?
No Activity Locations Found				
Other Funding Sources Budgete Match Sources	ed - Detail			Amount
No Other Match Funding Sources Found				
Other Funding Sources			Amo	unt
No Other Funding Sources Found				

# **Activity Supporting Documents:** Activity Supporting Documents: None

Grantee Activity Number: LMF-HMFA-02772-LMI-R1	Activity Title: THE MEADOWS (ATLANTIC CITY HOPE VI) LMI R1				
Activity Category: Affordable Rental Housing	Activity Status: Under Way				
Project Number: S01RentHsgR1	Project Title: Rental Housing				
Projected Start Date: 05/13/2013	Projected End Date: 05/12/2015				
National Objective: Low/Mod	Completed Activity Actual End Date:				
Responsible Organization: New Jersey Housing Mortgage Finance Agency					
<b>Benefit Type:</b> Direct Benefit (Households)					
Overall	Jan 1 thru Mar 31, 2015	To Da			
	Jan 1 thru Mar 31, 2015 N/A				
Total Projected Budget from All Sources: Total Budget:	N/A \$467,636.13	\$467,636.1 \$467,636.1			
Total Projected Budget from All Sources: Total Budget: Total Obligated:	N/A \$467,636.13 \$467,636.13	<b>To Da</b> \$467,636.1 \$467,636.1 \$467,636.1			
Total Projected Budget from All Sources: Total Budget: Total Obligated: Total Funds Drawdown	N/A \$467,636.13 \$467,636.13 \$467,636.13	\$467,636.1 \$467,636.1 \$467,636.1 \$467,636.1			
Total Projected Budget from All Sources: Total Budget: Total Obligated: Total Funds Drawdown Program Funds Drawdown:	N/A \$467,636.13 \$467,636.13 \$467,636.13 \$467,636.13	\$467,636.1 \$467,636.1 \$467,636.1 \$467,636.1 \$467,636.1			
Total Projected Budget from All Sources: Total Budget: Total Obligated: Total Funds Drawdown Program Funds Drawdown: Program Income Drawdown:	N/A \$467,636.13 \$467,636.13 \$467,636.13 \$467,636.13 \$467,636.13 \$0.00	\$467,636.1 \$467,636.1 \$467,636.1 \$467,636.1 \$467,636.1 \$467,636.1 \$0.0			
Total Projected Budget from All Sources: Total Budget: Total Obligated: Total Funds Drawdown Program Funds Drawdown: Program Income Drawdown: Program Income Received:	N/A \$467,636.13 \$467,636.13 \$467,636.13 \$467,636.13 \$0.00 \$0.00	\$467,636.1 \$467,636.1 \$467,636.1 \$467,636.1 \$467,636.1 \$0.0 \$0.0			
5	N/A \$467,636.13 \$467,636.13 \$467,636.13 \$467,636.13 \$467,636.13 \$0.00	\$467,636.1 \$467,636.1 \$467,636.1 \$467,636.1 \$467,636.1 \$467,636.1			

#### **Ancillary Activities**

Responsible Organization	Activity Type	Project#	Activity#	Activity Title	PIA Name
New Jersey Housing Mortgage	Affordable Rental	S01RentHsgR2	LMF-HMFA-02772-	THE MEADOWS (ATLANTIC CITY	General
Finance Agency	Housing		LMI-R2	HOPE VI) LMI R2	Account

#### **Accomplishments Performance Measures**

# of Properties

This Report Period Total

0

**Cumulative Actual Total / Expected** Total

0/1

This Report Period Total

**Cumulative Actual Total / Expected** Total

# of Housing Units	0	0/90
# of Multifamily Units	0	0/90

# **Beneficiaries Performance Measures**

	This Report Period			Cumulative Actual Total / Expected			
	Low	Mod	Total	Low	Mod	Total Low/	Mod%
# of Households	0	0	0	0/90	0/0	0/90	0
# Renter Households	0	0	0	0/90	0/0	0/90	0

# **Activity Description:**

90 LMI UNTIS OF AFFORDABLE RENTAL HOUSING IN ATLANTIC COUNTY.

#### **Location Description:**

ATLANTIC CITY, ATLANTIC COUNTY.

#### **Activity Progress Narrative:**

Project financially closed on CDBG-DR Funds in the fourth quarter of 2014. Developer started to draw down CDBG-DR Funds in the first quarter of 2015. Construction is over 7% completed and will continue through 2015. The total project cost is funded through leveraging the CDBG-DR Funds with tax credits and/or private financing.

#### **Activity Location:** Address City State Zip Status / Accept Visible on PDF? No Activity Locations Found **Other Funding Sources Budgeted - Detail** Match Sources Amount No Other Match Funding Sources Found **Other Funding Sources** Amount No Other Funding Sources Found 1.1.1.1 1.1 .

Activity Supporting Documents:
Activity Supporting Documents:
None

**Program Income Received:** 

Grantee Activity Number: LMF-HMFA-02787-LMI-R1	Activity Title: SOMERSET STREET MEWS LMF HMFA LMI R1	
LMF-MMFA-02787-LMI-RI	SOMERSET STREET MEWS LMF HMFA LMI RI	
Activity Category:	Activity Status:	
Affordable Rental Housing	Under Way	
Project Number:	Project Title:	
S01RentHsgR1	Rental Housing	
Projected Start Date:	Projected End Date:	
05/13/2013	05/12/2015	
National Objective:	Completed Activity Actual End Date:	
Low/Mod		
Responsible Organization: New Jersey Housing Mortgage Finance Agency		
Benefit Type:		
Direct Benefit (Households)		
Overall	Jan 1 thru Mar 31, 2015	To Date
Total Projected Budget from All Sources:	N/A	\$4,800,000.00
Total Budget:	\$0.00	\$4,800,000.00
Total Obligated:	\$0.00	\$4,800,000.00
Total Funds Drawdown	\$0.00	\$4,800,000.00
Program Funds Drawdown:	\$0.00	\$4,800,000.00
Program Income Drawdown:	\$0.00	\$0.00

\$0.00

\$0.00

Total Funds Expended:	\$0.00	\$4,800,000.00
New Jersey Housing Mortgage Finance Agency	\$0.00	\$4,800,000.00
Match Contributed:	\$0.00	\$0.00

### **Accomplishments Performance Measures**

	This Report Period	Cum	ulative Actual Total / Expected
	Total		Total
# of Properties		0	0/1
	This Report Period	Cum	ulative Actual Total / Expected
	Total		Total
# of Housing Units		0	0/48
# of Multifamily Units		0	0/48
Beneficiaries Performance Measures			

	This Report Period			Cumulative Actual Total / Expected			
	Low	Mod	Total	Low	Mod	Total Low/	/Mod%
# of Households	0	0	0	0/48	0/0	0/48	0
# Renter Households	0	0	0	0/48	0/0	0/48	0

## **Activity Description:**

THE ACTIVITY WILL PROVIDE 48 MULTI FAMILY UNITS BENEFITTING 100% LMI HOUSEHOLDS.

#### **Location Description:**

NEW BRUNSWICK CITY, MIDDLESEX COUNTY

#### **Activity Progress Narrative:**

The CDBG-DR Funds for this property have been fully expended. Construction is on-going and is over 95% completed. Construction is expected to be completed in 2015. The total project cost is funded through leveraging the CDBG-DR funds with tax credits and/or private financing.

Activity Location: Address	City	State	Zip	Status /	Accept	Visible on PDF?
No Activity Locations Found						
Other Funding Sources Budgeted - D Match Sources	etail		An	nount		
No Other Match Funding Sources Found						
Other Funding Sources			Amoun	ıt		
No Other Funding Sources Found						
Activity Supporting Documents: Activity Supporting Documents: None						
Grantee Activity Number: LMF-HMFA-02836-LMI-R1		Activity Title: AKABE VILLAGE APARTMENTS LMI R1				
Activity Category: Affordable Rental Housing		Activity Status: Under Way				
Project Number: S01RentHsgR1		Project Title: Rental Housing				
Projected Start Date: 05/13/2013		Projected End Date: 05/12/2015				
National Objective: Low/Mod		Completed Activity Actual End Date:				
Responsible Organization:						

New Jersey Housing Mortgage Finance Agency

Benefit Type: Direct Benefit (Households)

Overall	Jan 1 thru Mar 31, 2015	To Date
Total Projected Budget from All Sources:	N/A	\$706,920.60
Total Budget:	\$0.00	\$706,920.60
Total Obligated:	\$0.00	\$2,840,000.00
Total Funds Drawdown	\$15,307.59	\$706,920.60
Program Funds Drawdown:	\$15,307.59	\$706,920.60
Program Income Drawdown:	\$0.00	\$0.00
Program Income Received:	\$0.00	\$0.00
Total Funds Expended:	\$15,307.59	\$706,920.60
New Jersey Housing Mortgage Finance Agency	\$15,307.59	\$706,920.60
Match Contributed:	\$0.00	\$0.00

#### Ancillary Activities

Responsible Organization	Activity Type	Project#	Activity#	Activity Title	PIA Name
New Jersey Housing Mortgage Finance	Affordable Rental	S01RentHsgR2	LMF-HMFA-02836-	AKABE VILLAGE APARTMENTS	General
Agency	Housing		LMI-R2	LMI R2	Account

# **Accomplishments Performance Measures**

	This Report Period		Cumulative Actual Total / Expected
	Total		Total
# of Properties		0	0/1
	This Demonstration		
	This Report Period		Cumulative Actual Total / Expected
	Total		Total
# of Housing Units		0	0/32
# of Multifamily Units		0	0/32

# **Beneficiaries Performance Measures**

	This Report Period			Cumulative Actual Total / Expected				
	Low	Mod	Total	Low	Mod	Total Low	/Mod%	
# of Households	0	0	0	0/32	0/0	0/32	0	
# Renter Households	0	0	0	0/32	0/0	0/32	0	

#### **Activity Description:**

32 LMI UNITS OF AFFORDABLE RENTAL HOUSING IN MONMOUTH COUNTY.

#### **Location Description:**

HOWELL TOWNSHIP, MONMOUTH COUNTY.

### **Activity Progress Narrative:**

Property financially closed on CDBG-DR Funds in the third quarter of 2014 and started to draw down funds in the fourth quarter of 2014. Construction is over 62% completed and is expected to finish in 2015. The total project cost is funded through leveraging the CDBG-DR funds with the tax credits and/or private financing.

Activity Location: Address	City	State	Zip	Status / Accept Visible on PDF?
No Activity Locations Found				
Other Funding Sources Bug Match Sources	lgeted - Detail		А	mount
No Other Match Funding Sources Fou	nd			
Other Funding Sources			Amou	int

No Other Funding Sources Found

# Activity Supporting Documents:

Activity Supporting Documents: None

Grantee Activity Number: LMF-HMFA-02837-LMI-R1

Activity Category: Affordable Rental Housing

Project Number: S01RentHsgR1

Projected Start Date: 05/13/2013

National Objective: Low/Mod

Responsible Organization: New Jersey Housing Mortgage Finance Agency

Benefit Type: Direct Benefit (Households) Activity Title: MEADOW LARK RUN LMI R1

Activity Status: Under Way

Project Title: Rental Housing

Projected End Date: 05/12/2015

**Completed Activity Actual End Date:** 

Overall	Jan 1 thru Mar 31, 2015	To Date
Total Projected Budget from All Sources:	N/A	\$5,086,261.00
Total Budget:	\$0.00	\$5,086,261.00
Total Obligated:	\$0.00	\$5,086,261.00
Total Funds Drawdown	\$0.00	\$5,086,261.00
Program Funds Drawdown:	\$0.00	\$5,086,261.00
Program Income Drawdown:	\$0.00	\$0.00
Program Income Received:	\$0.00	\$0.00
Total Funds Expended:	\$0.00	\$5,086,261.00
New Jersey Housing Mortgage Finance Agency	\$0.00	\$5,086,261.00
Match Contributed:	\$0.00	\$0.00

#### **Accomplishments Performance Measures**

	This Report Period	Cumulative Actual Total / Expecte		
	Total		Total	
# of Properties		0		0/1

	This Report Period Total	I / Expected	
# of Housing Units		0	0/80
# of Multifamily Units		0	0/80

#### **Beneficiaries Performance Measures**

	This Report Period			Cumulative Actual Total / Expected			
	Low	Mod	Total	Low	Mod	Total Low/Mod%	
# of Households	0	0	0	0/80	0/0	0/80	0
# Renter Households	0	0	0	0/80	0/0	0/80	0

#### **Activity Description:**

80 LMI UNITS OF AFFORDABLE RENTAL HOUSING IN CAPE MAY COUNTY.

#### **Location Description:**

MIDDLE TOWNSHIP, CAPE MAY COUNTY.

#### **Activity Progress Narrative:**

Property financially closed and drew down all of their CDBG-DR Funds in the fourth quarter of 2014. Construction is over 96% completed and should finish in 2015. The total project cost is funded through leveraging the CDBG-DR funds with tax credits and/or private financing.

#### **Activity Location:**

\$0.00

\$1,676,834.70

\$1,676,834.70

\$391,460.35

\$391,460.35

\$0.00

Address	City	State	Zip Sta	tus / Accept Visible on PDF?
No Activity Locations Found				
Other Funding Sources Budg Match Sources	geted - Detail		Amoun	t
No Other Match Funding Sources Foun	d			
Other Funding Sources			Amount	
No Other Funding Sources Found				
Activity Supporting Docume	nts:			
Activity Supporting Documents: None				

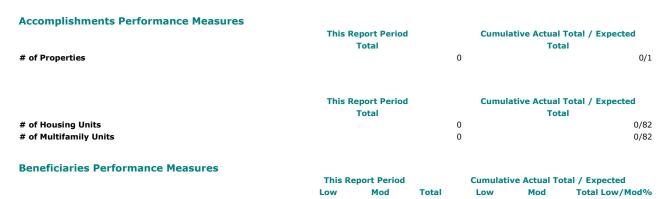
Grantee Activity Number: LMF-HMFA-02844-LMI-R1	Activity Title: HERITAGE VILLAGE AT BLOOMFIELD LMI R1	
Activity Category: Affordable Rental Housing	Activity Status: Under Way	
Project Number: S01RentHsgR1	Project Title: Rental Housing	
Projected Start Date: 05/13/2013	Projected End Date: 05/12/2015	
National Objective: Low/Mod	Completed Activity Actual End Date:	
Responsible Organization: New Jersey Housing Mortgage Finance Agency		
Benefit Type: Direct Benefit (Households)		
Overall	Jan 1 thru Mar 31, 2015	To Date
Total Projected Budget from All Sources:	N/A	\$1,676,834.70
Total Budget:	\$0.00	\$1,676,834.70
Total Obligated:	\$0.00	\$3,453,332.00
Total Funds Drawdown Program Funds Drawdown:	\$391,460.35 \$391,460.35	\$1,676,834.70 \$1,676,834.70
Program Funds Drawdown: Program Income Drawdown:	\$391,460.35 \$0.00	\$1,676,834.70
Program Income Received:	\$0.00	\$0.00
	40100	40100

Match Contributed:

Total Funds Expended:

New Jersey Housing Mortgage Finance Agency

Ancillary Activities						
Responsible Organization	Activity Type	Project#	Activity#	Activity Title	PIA Name	
New Jersey Housing Mortgage Finance Agency	Affordable Rental Housing	S01RentHsgR2	LMF-HMFA-02844- LMI-R2	HERITAGE VILLAGE AT BLOOMFIELD LMI R2	General Account	



https://drgr.hud.gov/DRGRWeb/qpr.do? url=report.do&submit=Landing& submit=View... 4/30/2015

# of Households	0	0	0	0/82	0/0	0/82	0
# Renter Households	0	0	0	0/82	0/0	0/82	0

### **Activity Description:**

82 LMI UNITS OF AFFORDABLE RENTAL IN ESSEX COUNTY.

### **Location Description:**

BLOOMFIELD, ESSEX COUNTY.

### **Activity Progress Narrative:**

Project financially closed in third quarter of 2014 and is continuing to draw down their CDBG-DR funds. Construction is over 29% completed and is expected to be completed in 2015. The total project cost is funded through leveraging the CDBG-DR funds with tax credits and/or private financing.

Activity Location: Address	City	State	Zip	Status / Accept Visible on PDF?
No Activity Locations Found				
Other Funding Sources Budgeted - D Match Sources	Detail			Amount
No Other Match Funding Sources Found				
Other Funding Sources			Amo	unt
No Other Funding Sources Found				
Activity Supporting Documents: Activity Supporting Documents: None				

Grantee Activity Number: LMF-HMFA-02845-LMI-R1	Activity Title: FREEDOM VILLAGE AT TOMS RIVER LMI R1					
Activity Category: Affordable Rental Housing	Activity Status: Under Way					
Project Number: S01RentHsgR1	Project Title: Rental Housing					
Projected Start Date: 05/13/2013	Projected End Date: 05/12/2015					
National Objective: Low/Mod	Completed Activity Actual End Date:	Completed Activity Actual End Date:				
Responsible Organization: New Jersey Housing Mortgage Finance Agency						
Benefit Type: Direct Benefit (Households)						
Overall	Jan 1 thru Mar 31, 2015	To Date				
Total Projected Budget from All Sources:	N/A	\$2,542,796.68				
Total Budget:	\$0.00	\$2,542,796.68				
Total Obligated:	\$0.00	\$3,200,000.00				
Total Funds Drawdown	\$1,024,685.10	\$2,542,796.68				
		\$2,542,796.68				
Program Funds Drawdown:	\$1,024,685.10	\$2,542,750.00				
	\$1,024,685.10 \$0.00	\$0.00				
Program Funds Drawdown: Program Income Drawdown:						
Program Funds Drawdown: Program Income Drawdown: Program Income Received:	\$0.00	\$0.00				
Program Funds Drawdown:	\$0.00 \$0.00	\$0.00 \$0.00				

Responsible Organization	Activity Type	Project#	Activity#	Activity Title	PIA Name

0/54

New Jersey Housing Mortgage Finance Agency	Affordable Rental Housing	S01RentHsgR2	LMF-HMFA-02845- LMI-R2	FREEDOM VILLAGE AT TOMS RIVER LMI R2	General Account
Accomplishments Perform	ance Measures	This	s Report Period	Cumulative Actual To	otal / Expected
# of Properties		1113	Total	Total	
		This	s Report Period	Cumulative Actual To	otal / Expected
			Total	Total	
# of Housing Units				0	0/54

# of Multifamily Units

**Beneficiaries Performance Measures** 

	This Report Period			Cumulative Actual Total / Expected			
	Low	Mod	Total	Low	Mod	Total Low/Mod%	
# of Households	0	0	0	0/54	0/0	0/54	0
# Renter Households	0	0	0	0/54	0/0	0/54	0

0

#### **Activity Description:**

54 LMI UNITS OF AFFORDABLE RENTAL HOUSING IN OCEAN COUNTY.

### **Location Description:**

TOMS RIVER TOWNSHIP, OCEAN COUNTY.

#### **Activity Progress Narrative:**

Property financially closed in third quarter of 2014 and started to draw down CDBG-DR Funds. Property completed the drawdown of their CDBG-DR Funds in the first quarter. Property is over35% completed and is scheduled to finish by the end of 2015. The total project cost is funded through leveraging the CDBG-DR funds with tax credits and/or private funding.

#### **Activity Location:**

Address	City	State	Zip	Status / Accept Visible on PDF?
No Activity Locations Found Other Funding Sources Bud	geted - Detail			
Match Sources No Other Match Funding Sources Four	nd		A	umount
Other Funding Sources			Amou	int
No Other Funding Sources Found				
Activity Supporting Docume Activity Supporting Documents: None	ents:			
Grantee Activity Number: LMF-HMFA-02850-LMI-R1		Activity Title: KILMER HOMES PHASE I R1		

Activity Category: Affordable Rental Housing

Project Number: S01RentHsgR1

Projected Start Date: 05/13/2013

National Objective: Low/Mod

Responsible Organization: New Jersey Housing Mortgage Finance Agency Activity Status: Under Way

Project Title: Rental Housing

Projected End Date: 05/12/2015

Benefit Type: Direct Benefit (Households)

Overall	Jan 1 thru Mar 31, 2015	To Date
Total Projected Budget from All Sources:	N/A	\$3,524,310.00
Total Budget:	(\$128,877.00)	\$3,524,310.00
Total Obligated:	(\$128,877.00)	\$3,524,310.00
Total Funds Drawdown	\$0.00	\$3,524,310.00
Program Funds Drawdown:	\$0.00	\$3,524,310.00
Program Income Drawdown:	\$0.00	\$0.00
Program Income Received:	\$0.00	\$0.00
Total Funds Expended:	\$0.00	\$3,524,310.00
New Jersey Housing Mortgage Finance Agency	\$0.00	\$3,524,310.00
Match Contributed:	\$0.00	\$0.00

# **Accomplishments Performance Measures**

	This Report Period Total	Cumulative Actual Total / Expected Total
# of Properties		0 0/1
	This Report Period	Cumulative Actual Total / Expected

	This Report Ferrou	culture Actual Total / Expected
	Total	Total
# of Housing Units	0	0/45
# of Multifamily Units	0	0/45

# **Beneficiaries Performance Measures**

	This Report Period			Cumulative Actual Total / Expected			
	Low	Mod	Total	Low	Mod	Total Low/Mod%	
# of Households	0	0	0	0/45	0/0	0/45	0
# Renter Households	0	0	0	0/45	0/0	0/45	0

# **Activity Description:**

45 LMI MULTI-FAMILY UNITS IN MIDDLESEX COUNTY.

#### **Location Description:**

EDISON TOWNSHIP, MIDDLESEX COUNTY.

### **Activity Progress Narrative:**

The property finished drawing down their CDBG-DR LMF Funds in the fourth quarter of 2014. Construction is over 96% completed and they expect to be completed in 2015. The total project cost is funded through leveraging the CDBG-DR funds with tax credits and/or private financing.

Activity Location: Address	City	State	Zip	Status / Accept Visible on PDF?
No Activity Locations Found				
Other Funding Sources Budgete Match Sources	d - Detail		A	Amount
No Other Match Funding Sources Found				
Other Funding Sources			Αποι	int
No Other Funding Sources Found				
Activity Supporting Documents Activity Supporting Documents: None	:			

Grantee Activity Number: LMF-HMFA-02851-LMI-R1

Activity Category: Affordable Rental Housing

Project Number: S01RentHsgR1

Projected Start Date: 05/13/2013

National Objective: Low/Mod

Responsible Organization: New Jersey Housing Mortgage Finance Agency

Benefit Type: Direct Benefit (Households) Activity Title: KILMER HOMES PHASE II R1

Activity Status: Under Way

Project Title: Rental Housing

Projected End Date: 05/12/2015

**Completed Activity Actual End Date:** 

Overall	Jan 1 thru Mar 31, 2015	To Date
Total Projected Budget from All Sources:	N/A	\$3,524,310.00
Total Budget:	(\$128,877.00)	\$3,524,310.00
Total Obligated:	(\$128,877.00)	\$3,524,310.00
Total Funds Drawdown	\$0.00	\$3,524,310.00
Program Funds Drawdown:	\$0.00	\$3,524,310.00
Program Income Drawdown:	\$0.00	\$0.00
Program Income Received:	\$0.00	\$0.00
Total Funds Expended:	\$0.00	\$3,524,310.00
New Jersey Housing Mortgage Finance Agency	\$0.00	\$3,524,310.00
Match Contributed:	\$0.00	\$0.00

**Accomplishments Performance Measures** 

	This Report Period	Cumulative Actual Total / Expected
	Total	Total
# of Properties		0 0/1
	This Report Period	Cumulative Actual Total / Expected

	Total	Total		
# of Housing Units	0	0/45		
# of Multifamily Units	0	0/45		

**Beneficiaries Performance Measures** 

	This Report Period			Cumulative Actual Total / Expected				
	Low	Mod	Total	Low	Mod	Total Low	/Mod%	
# of Households	0	0	0	0/45	0/0	0/45	0	
# Renter Households	0	0	0	0/45	0/0	0/45	0	

**Activity Description:** 

45 LMI MULTI-FAMILY UNITS IN MIDDLESEX COUNTY.

#### **Location Description:**

EDISON TOWNSHIP, MIDDLESEX COUNTY.

### **Activity Progress Narrative:**

Property finished drawing down their CDBG-DR LMF funds in the fourth quarter of 2014. Construction is over 75% completed and they expect to finish construction in 2015. The total project cost is funded through leveraging the CDBG-DR funds with tax credits and/or private financing.

Activity Location: Address	City	State	Zip	Status / Accept Visible
No Activity Locations Found				PDF?
Other Funding Sources Budge Match Sources	ted - Detail		А	mount

https://drgr.hud.gov/DRGRWeb/qpr.do? url=report.do&submit=Landing& submit=View... 4/30/2015

No Other Match Funding Sources Found

#### **Other Funding Sources**

No Other Funding Sources Found

#### Activity Supporting Documents: Activity Supporting Documents:

None

Grantee Activity Number: LMF-HMFA-02853-LMI-R1

Activity Category: Affordable Rental Housing

Project Number: S01RentHsgR1

Projected Start Date: 05/13/2013

National Objective: Low/Mod

Responsible Organization: New Jersey Housing Mortgage Finance Agency

Benefit Type: Direct Benefit (Households)

Overall	Jan 1 thru Mar 31, 2015	To Date
Total Projected Budget from All Sources:	N/A	\$2,440,865.11
Total Budget:	\$0.00	\$2,440,865.11
Total Obligated:	\$0.00	\$3,000,000.00
Total Funds Drawdown	\$0.00	\$2,440,865.11
Program Funds Drawdown:	\$0.00	\$2,440,865.11
Program Income Drawdown:	\$0.00	\$0.00
Program Income Received:	\$0.00	\$0.00
Total Funds Expended:	\$0.00	\$2,440,865.11
New Jersey Housing Mortgage Finance Agency	\$0.00	\$2,440,865.11
Match Contributed:	\$0.00	\$0.00

#### **Ancillary Activities**

Responsible Organization	Activity Type	Project#	Activity#	Activity Title	PIA Name
New Jersey Housing Mortgage	Affordable Rental	S01RentHsgR2	LMF-HMFA-02853-	CATHERINE TODD SENIOR LIVING	General
Finance Agency	Housing		LMI-R2	CENTER LMI R2	Account

# Accomplishments Performance Measures

# of Properties	This R	eport Period Total	i	Cumula 0	ative Actual Tot	Total / Expe tal	<b>cted</b> 0/1
	This R	eport Perioo Total	i	Cumula	ative Actual Tot	Total / Expe	cted
# of Housing Units		Total		0	101	d	0/68
# of Multifamily Units				0			0/68
Beneficiaries Performance Measures							
	This Report Period			Cumulative Actual Total / Expected			ed
	Low	Mod	Total	Low	Mod	Total Low	/Mod%
# of Households	0	0	0	0/68	0/0	0/68	0
# Renter Households	0	0	0	0/68	0/0	0/68	0

#### **Activity Description:**

68 LMI Units of affordable rental housing in Hudson County.

Amount

Activity Title: CATHERINE TODD SENIOR LIVING CENTER LMI R1

Activity Status:

Projected End Date: 05/12/2015

**Completed Activity Actual End Date:** 

Under Way
Project Title:
Rental Housing

#### **Location Description:**

Jersey City, Hudson County.

## **Activity Progress Narrative:**

Project closed in the fourth quarter of 2014. Construction has started and will continue through most of 2015. The total project cost is funded through leveraging the CDBG-DR funds with tax credits and/or private financing.

#### **Activity Location:** Address City State Zip Status / Accept Visible on PDF? No Activity Locations Found **Other Funding Sources Budgeted - Detail** Match Sources Amount No Other Match Funding Sources Found **Other Funding Sources** Amount No Other Funding Sources Found

# **Activity Supporting Documents:**

**Activity Supporting Documents:** None

# Grantee Activity Number: LMF-HMFA-02856-LMI-R1

Activity Category: Affordable Rental Housing

Project Number: S01RentHsgR1

Projected Start Date: 05/13/2013

National Objective: Low/Mod

Responsible Organization: New Jersey Housing Mortgage Finance Agency

Benefit Type: Direct Benefit (Households)

# Activity Title: SPRUCE STREET SENIORS R1

Activity Status: Under Way

Project Title: Rental Housing

Projected End Date: 05/12/2015

**Completed Activity Actual End Date:** 

Overall	Jan 1 thru Mar 31, 2015	To Date
Total Projected Budget from All Sources:	N/A	\$4,275,000.00
Total Budget:	\$0.00	\$4,275,000.00
Total Obligated:	\$0.00	\$4,275,000.00
Total Funds Drawdown	\$0.00	\$4,275,000.00
Program Funds Drawdown:	\$0.00	\$4,275,000.00
Program Income Drawdown:	\$0.00	\$0.00
Program Income Received:	\$0.00	\$0.00
Total Funds Expended:	\$0.00	\$4,275,000.00
New Jersey Housing Mortgage Finance Agency	\$0.00	\$4,275,000.00
Match Contributed:	\$0.00	\$0.00

Accomplishments Performance Measures				
	This Report Period		Cumulative Actual Total / Expecte	d
	Total		Total	
# of Properties		0		0/1
	This Report Period		Cumulative Actual Total / Expecte	d
	Total		Total	
# of Housing Units		0		0/57

0/57

# # of Multifamily Units

Beneficiaries	Performance	Measures

	This Report Period			Cumulative Actual Total / Expected			
	Low	Mod	Total	Low	Mod	Total Low/	/Mod%
# of Households	0	0	0	0/57	0/0	0/57	0
# Renter Households	0	0	0	0/57	0/0	0/57	0

0

#### **Activity Description:**

57 LMI MULTI-FAMILY UNITS IN ESSEX COUNTY.

#### **Location Description:**

NEWARK, ESSEX COUNTY.

#### **Activity Progress Narrative:**

Project finished drawing down their CDBG-DR funds in the fourth quarter of 2014. The project is over 82% completed and plans to finish construction in 2015. The total project cost is funded through leveraging the CDBG-DR funds with tax credits and/or private financing.

Activity Location: Address	City	State	Zip	Status / Accept Visible on PDF?
No Activity Locations Found				
Other Funding Sources Bud Match Sources	dgeted - Detail		A	mount
No Other Match Funding Sources Fou	Ind			
Other Funding Sources			Amou	nt
No Other Funding Sources Found				

Activity Title:

Activity Status:

Project Title:

Rental Housing

Projected End Date:

Under Way

05/12/2015

OCEAN GREEN SENIOR APARTMENTS R1

#### **Activity Supporting Documents:** Activity Supporting Documents:

None

Grantee Activity Number: LMF-HMFA-02858-LMI-R1

Activity Category: Affordable Rental Housing

Project Number: S01RentHsgR1

**Projected Start Date:** 05/13/2013

National Objective: Low/Mod	Completed Activity Actual End Date:
Responsible Organization: New Jersey Housing Mortgage Finance Agency	
Benefit Type: Direct Benefit (Households)	
Overall	Jan 1 thru Mar 31, 2015
Total Projected Budget from All Sources:	N/A
Total Budget:	\$0.00
Total Obligated:	\$0.00

**Total Obligated: Total Funds Drawdown** \$266,023.45 Program Funds Drawdown: \$266,023.45 Program Income Drawdown: \$0.00 **Program Income Received:** \$0.00 Total Funds Expended: \$267,077.36 New Jersey Housing Mortgage Finance Agency \$267,077.36

To Date \$2,925,000.00 \$2,925,000.00 \$2,925,000.00 \$2,925,000.00 \$2,925,000.00 \$0.00 \$0.00 \$2,925,000.00 \$2,925,000.00

# Disaster Recovery Grant Reporting System (DRGR)

## Match Contributed:

\$0.00

\$0.00

Ancillary Activities					
Responsible Organization	Activity Type	Project#	Activity#	Activity Title	PIA Name
New Jersey Housing Mortgage Finance Agency	Affordable Rental Housing	S01RentHsgR2	LMF-HMFA-02858- LMI-R2	OCEAN GREEN SENIOR APARTMENTS R2	General Account
Accomplishments Perform	ance Measures				
Accompnishments renorm	ance measures	This	Report Period	Cumulative Actual To	tal / Expected
			Total	Total	

			the second se	
	Total		Total	
# of Properties		0		0/1
	This Report Period		Cumulative Actual Total / Expecte	d
	This Report Period		Cumulative Actual Total / Expecte	u
	Total		Total	
# of Housing Units		0		0/39
# of Multifamily Units		0		0/39

#### **Beneficiaries Performance Measures**

	This Report Period			Cumulative Actual Total / Expected			
	Low	Mod	Total	Low	Mod	Total Low/	/Mod%
# of Households	0	0	0	0/39	0/0	0/39	0
# Renter Households	0	0	0	0/39	0/0	0/39	0

# **Activity Description:**

39 LMI MULTI FAMILY UNITS IN HUDSON COUNTY.

# **Location Description:**

JERSEY CITY, HUDSON COUNTY.

### **Activity Progress Narrative:**

Property has been drawing down their CDBG-DR LMF Funding. Construction has started and is over 62% completed. HMFA plans to finish drawing down the CDBG-DR funds in the first quarter of 2015. Construction should be completed in 2015. The total project cost is funded through leveraging the CDBG-DR funds with tax credits and/or private financing.

Activity Location: Address	City	State	Zip	Status / Accept Visible on PDF?
No Activity Locations Found				
Other Funding Sources Bu Match Sources	ıdgeted - Detail		A	mount
No Other Match Funding Sources Fo	bund			
Other Funding Sources			Amou	nt
No Other Funding Sources Found				
Activity Supporting Docur Activity Supporting Documents: None				

Grantee Activity Number: LMF-HMFA-02859-LMI-R1

Activity Category: Affordable Rental Housing

Project Number: S01RentHsgR1

**Projected Start Date:** 

Activity Title: CAROLINA & CONNECTICUT CRESCENT LMI R1

Activity Status: Under Way

Project Title: Rental Housing

**Projected End Date:** 

#### 05/13/2013

#### National Objective: Low/Mod

05/12/2015

#### **Completed Activity Actual End Date:**

Responsible Organization: New Jersey Housing Mortgage Finance Agency

# Benefit Type: Direct Benefit (Households)

Overall	Jan 1 thru Mar 31, 2015	To Date
Total Projected Budget from All Sources:	N/A	\$5,092,803.00
Total Budget:	\$947,082.00	\$5,092,803.00
Total Obligated:	\$947,082.00	\$5,092,803.00
Total Funds Drawdown	\$1,358,717.00	\$5,092,803.00
Program Funds Drawdown:	\$1,358,717.00	\$5,092,803.00
Program Income Drawdown:	\$0.00	\$0.00
Program Income Received:	\$0.00	\$0.00
Total Funds Expended:	\$1,358,717.00	\$5,092,803.00
New Jersey Housing Mortgage Finance Agency	\$1,358,717.00	\$5,092,803.00
Match Contributed:	\$0.00	\$0.00

#### **Ancillary Activities**

Responsible Organization	Activity Type	Project#	Activity#	Activity Title	PIA Name
New Jersey Housing Mortgage	Affordable Rental	S01RentHsgR2	LMF-HMFA-02859-	CAROLINA & CONNECTICUT	General
Finance Agency	Housing		LMI-R2	CRESCENT LMI R2	Account

# **Accomplishments Performance Measures**

	This Report Period		Cumulative Actual Total / Expected
	Total		Total
# of Properties		0	0/1
	This Report Period		Cumulative Actual Total / Expected
	Total		Total
# of Housing Units		0	0/91
# of Multifamily Units		0	0/91

# **Beneficiaries Performance Measures**

This Report Period			Cumulative Actual Total / Expected			
Low	Mod	Total	Low	Mod	Total Low/	/Mod%
0	0	0	0/91	0/0	0/91	0
0	0	0	0/91	0/0	0/91	0
				Low         Mod         Total         Low           0         0         0         0/91	Low         Mod         Total         Low         Mod           0         0         0         0/91         0/0	Low         Mod         Total         Low         Mod         Total Low/           0         0         0         0/91         0/0         0/91

## **Activity Description:**

91 LMI UNITS OF AFFORDABLE HOUSING WITHIN ATLANTIC CITY, ATLANTIC COUNTY.

## **Location Description:**

ATLANTIC CITY, ATLANTIC COUNTY.

### **Activity Progress Narrative:**

This property started to draw down their CDBG-DR Funds in the third quarter of 2014. Construction is over 63% completed and is expected to be completed in 2015. The total project cost is funded through leveraging the CDBG-DR funds with tax credits and/or private financing.

Activity Location: Address	City	State	Zip	Status / Accept Visible on PDF?
No Activity Locations Found				
Other Funding Sources Bud Match Sources	geted - Detail		А	mount
No Other Match Funding Sources Four	nd			
Other Funding Sources			Αποι	int

https://drgr.hud.gov/DRGRWeb/qpr.do? url=report.do&submit=Landing& submit=View... 4/30/2015

No Other Funding Sources Found

#### **Activity Supporting Documents:**

Activity Supporting Documents: None

#### Grantee Activity Number: LMF-HMFA-02861-LMI-R1

Activity Category: Affordable Rental Housing

Project Number: S01RentHsgR1

Projected Start Date: 05/13/2013

National Objective: Low/Mod

Responsible Organization: New Jersey Housing Mortgage Finance Agency

#### Benefit Type: Direct Benefit (Households)

Activity Title: EGG HARBOR HOTEL CONVERSION LMI R1

Activity Status: Under Way

Project Title: Rental Housing

Projected End Date: 05/12/2015

**Completed Activity Actual End Date:** 

Overall	Jan 1 thru Mar 31, 2015	To Date
Total Projected Budget from All Sources:	N/A	\$5,549,899.00
Total Budget:	\$0.00	\$5,549,899.00
Total Obligated:	\$0.00	\$5,549,899.00
Total Funds Drawdown	\$0.00	\$5,549,899.00
Program Funds Drawdown:	\$0.00	\$5,549,899.00
Program Income Drawdown:	\$0.00	\$0.00
Program Income Received:	\$0.00	\$0.00
Total Funds Expended:	\$0.00	\$5,549,899.00
New Jersey Housing Mortgage Finance Agency	\$0.00	\$5,549,899.00
Match Contributed:	\$0.00	\$0.00

### **Accomplishments Performance Measures**

This Report Period		Cumu	Cumulative Actual Total / Expected		
	Total		Total		
# of Properties		0		0/1	

	This Report Period	Cumulative A	ctual Total / Expected
	Total		Total
# of Housing Units		0	0/84
# of Multifamily Units		0	0/84

# **Beneficiaries Performance Measures**

This Report Period			Cumulative Actual Total / Expected			
Low	Mod	Total	Low	Mod	Total Low/	/Mod%
0	0	0	0/84	0/0	0/84	0
0	0	0	0/84	0/0	0/84	0
				Low         Mod         Total         Low           0         0         0         0/84	Low         Mod         Total         Low         Mod           0         0         0         0/84         0/0	Low         Mod         Total         Low         Mod         Total Low/           0         0         0         0/84         0/0         0/84

#### **Activity Description:**

84 LMI UNITS OF AFFORDABLE RENTAL HOUSING IN ATLANTIC COUNTY.

#### **Location Description:**

EGG HARBOR, ATLANTIC COUNTY.

#### **Activity Progress Narrative:**

Property started and finished drawing down CDBG-DR Funds in the fourth quarter of 2014. Construction is over 5% completed and they expect to be completed in early 2016. The total project cost is funded through leveraging the CDBG-DR Funds with tax credits and/or private financing.

Activity Location: Address	City	State	Zip	Status / Accept Visible on PDF?
No Activity Locations Found				
Other Funding Sources Budg Match Sources	jeted - Detail		А	mount
No Other Match Funding Sources Found	t			
Other Funding Sources			Amou	nt
No Other Funding Sources Found				
Activity Supporting Docume Activity Supporting Documents: None	nts:			
Grantee Activity Number: LMF-HMFA-02869-LMI-R1		Activity Title: WESTMONT STATION LMI R1		
Activity Category: Affordable Rental Housing		Activity Status: Under Way		
Project Number: S01RentHsgR1		Project Title: Rental Housing		

Projected End Date: 05/12/2015

**Completed Activity Actual End Date:** 

Projected Start Date: 05/13/2013

National Objective: Low/Mod

Responsible Organization: New Jersey Housing Mortgage Finance Agency

Benefit Type: Direct Benefit (Households)

Overall	Jan 1 thru Mar 31, 2015	To Date
Total Projected Budget from All Sources:	N/A	\$5,477,486.00
Total Budget:	\$2,000,000.00	\$5,477,486.00
Total Obligated:	\$2,000,000.00	\$5,477,486.00
Total Funds Drawdown	\$2,702,563.02	\$5,477,486.00
Program Funds Drawdown:	\$2,702,563.02	\$5,477,486.00
Program Income Drawdown:	\$0.00	\$0.00
Program Income Received:	\$0.00	\$0.00
Total Funds Expended:	\$2,702,563.02	\$5,477,486.00
New Jersey Housing Mortgage Finance Agency	\$2,702,563.02	\$5,477,486.00
Match Contributed:	\$0.00	\$0.00

### **Accomplishments Performance Measures**

	This Report Period Total			Cumulative Actual Total / Expected Total			
# of Properties				0		0/1	
	This Re	port Period		Cumu	lative Actual	Total / Expected	
	Total			Total			
# of Housing Units				0		0/104	
# of Multifamily Units				0		0/104	
Beneficiaries Performance Measures							
	This Report Period			Cumulative Actual Total / Expected			
	Low	Mod	Total	Low	Mod	Total Low/Mod%	

	Low	Mod	Total	Low	Mod	Total Low/Mod%	
# of Households	0	0	0	0/104	0/0	0/104	0
# Renter Households	0	0	0	0/104	0/0	0/104	0

#### **Activity Description:**

104 LMI UNITS OF AFFORDABLE RENTAL HOUSING IN WODD-RIDGE-BOROUGH IN BERGEN COUNTY.

#### **Location Description:**

WOOD-RIDGE BOROUGH, BERGEN COUNTY.

#### **Activity Progress Narrative:**

The property completed the draw down of their CDBG-DR funds in the first quarter of 2015. Construction is over 33% completed and should be completed in 2015. The total project cost is funded through leveraging the CDBG-DR funds with tax credits and/or private funding.

Activity Location:				
Address	City	State	Zip	Status / Accept Visible on PDF?
No Activity Locations Found				
Other Funding Sources B Match Sources	udgeted - Detail		Д	mount
No Other Match Funding Sources F	ound			
Other Funding Sources			Amou	int
-				
No Other Funding Sources Found				

#### **Activity Supporting Documents:**

Activity Supporting Documents: None

Grantee Activity Number: LMF-HMFA-02870-LMI-R1	
Activity Category: Affordable Rental Housing	

Project Number: S01RentHsgR1

Projected Start Date: 05/13/2013

National Objective: Low/Mod

Responsible Organization: New Jersey Housing Mortgage Finance Agency

Benefit Type: Direct Benefit (Households) Activity Title: WOODROW WILSON III HMFA LMI R1

Activity Status: Under Way

Project Title: Rental Housing

Projected End Date: 05/12/2015

**Completed Activity Actual End Date:** 

Overall	Jan 1 thru Mar 31, 2015	To Date
Total Projected Budget from All Sources:	N/A	\$3,499,030.00
Total Budget:	\$0.00	\$3,499,030.00
Total Obligated:	\$0.00	\$3,499,030.00
Total Funds Drawdown	\$0.00	\$3,499,030.00
Program Funds Drawdown:	\$0.00	\$3,499,030.00
Program Income Drawdown:	\$0.00	\$0.00
Program Income Received:	\$0.00	\$0.00
Total Funds Expended:	\$0.00	\$3,499,030.00
New Jersey Housing Mortgage Finance Agency	\$0.00	\$3,499,030.00
Match Contributed:	\$0.00	\$0.00

#### Accomplishments Performance Measures

# This Report Period Cumulative Actual Total / Expected Total Total # of Properties 0 0/1

https://drgr.hud.gov/DRGRWeb/qpr.do? url=report.do&submit=Landing& submit=View... 4/30/2015

	This Report Period	Cumulative Actual Total / Expected		
	Total	Total		
# of Housing Units	4	40/51		
# of Multifamily Units	4	40/51		

#### **Beneficiaries Performance Measures**

	This Report Period			Cumulative Actual Total / Expected			
	Low	Mod	Total	Low	Mod	Total Low/	/Mod%
# of Households	0	0	0	0/51	0/0	0/51	0
# Renter Households	0	0	0	0/51	0/0	0/51	0

#### **Activity Description:**

51 multi family units of affordable housing.

#### **Location Description:**

Long Branch City, Monmouth County

#### **Activity Progress Narrative:**

This property has expended all of their CDBG-DR Funds. The construction is completed. The management company has started to actively rent to tenants in the first quarter of 2015. The total project cost is funded through leveraging the CDBG-DR funds with tax credits and/or private financing.

The demographic information will be available in the next QPR.

City	State	Zip	Status / Accept Visible on PDF?
geted - Detail		A	Imount
d			
		Amou	int
nts:			
	City geted - Detail d	<b>geted - Detail</b> d	geted - Detail d

None

#### Grantee Activity Number: LMF-HMFA-02878-LMI-R1

Activity Category: Affordable Rental Housing

Project Number: S01RentHsgR1

**Projected Start Date:** 05/13/2013

National Objective: Low/Mod

**Responsible Organization:** New Jersey Housing Mortgage Finance Agency

Benefit Type: Direct Benefit (Households)

#### Overall

**Total Projected Budget from All Sources:** Total Budget: **Total Obligated:** 

Activity Title: THE RESIDENCES AT WILLOW POND VILLAGE LMI R1

Activity Status: Under Way

Project Title: Rental Housing

**Projected End Date:** 05/12/2015

**Completed Activity Actual End Date:** 

#### Jan 1 thru Mar 31, 2015 N/A \$166,206.84 \$166,206.84

To Date \$166,206.84 \$166,206.84 \$166,206.84

### Disaster Recovery Grant Reporting System (DRGR)

Total Funds Drawdown	\$166,206.84	\$166,206.84
Program Funds Drawdown:	\$166,206.84	\$166,206.84
Program Income Drawdown:	\$0.00	\$0.00
Program Income Received:	\$0.00	\$0.00
Total Funds Expended:	\$166,206.84	\$166,206.84
New Jersey Housing Mortgage Finance Agency	\$166,206.84	\$166,206.84
Match Contributed:	\$0.00	\$0.00

#### Ancillary Activities

Responsible Organization	Activity Type	Project#	Activity#	Activity Title	PIA Name
New Jersey Housing Mortgage	Affordable Rental	S01RentHsgR2	LMF-HMFA-02878-	THE RESIDENCES AT WILLOW POND	General
Finance Agency	Housing		LMI-R2	VILLAGE LMI R2	Account

#### **Accomplishments Performance Measures**

	This Report Period Total		Cumulative Actual Total / Expected Total	
# of Properties		0	0,	/1
	This Report Period		Cumulative Actual Total / Expected	
	Total		Total	
# of Housing Units		0	0/7	//)

# of Housing Units	0	0/70
# of Multifamily Units	0	0/70

#### **Beneficiaries Performance Measures**

	This Report Period			Cumulative Actual Total / Expected			
	Low	Mod	Total	Low	Mod	Total Low/	Mod%
# of Households	0	0	0	0/70	0/0	0/70	0
# Renter Households	0	0	0	0/70	0/0	0/70	0

#### **Activity Description:**

70 LMI UNITS OF AFFORDABLE RENTAL HOUSING IN MIDDLESEX COUNTY.

#### **Location Description:**

PERTH AMBOY, MIDDLESEX COUNTY.

#### **Activity Progress Narrative:**

The project financially closed on CDBG-DR Funds in the last quarter of 2014, and started to draw down on CDBG-DR Funds in the first quarter of 2015. Construction is over 6% completed, and will be continuing through 2016. The total project cost is funded through leveraging the CDBG-DR funds with private financing.

Activity Location: Address	City	State	Zip	Status / Accept Visible on PDF?
No Activity Locations Found				
Other Funding Sources Budg Match Sources	eted - Detail		,	Amount
No Other Match Funding Sources Found				
Other Funding Sources			Amo	unt
No Other Funding Sources Found				
Activity Supporting Documer Activity Supporting Documents: None	nts:			

Grantee Activity Number: LMF-HMFA-02879-LMI-R1 Activity Title: BROAD PHASE II LMI R1 Activity Category: Affordable Rental Housing

Project Number: S01RentHsgR1

Projected Start Date: 05/13/2013

National Objective: Low/Mod

Responsible Organization: New Jersey Housing Mortgage Finance Agency

Benefit Type: Direct Benefit (Households)

Overall	Jan 1 thru Mar 31, 2015	To Date
Total Projected Budget from All Sources:	N/A	\$1,905,334.46
Total Budget:	\$0.00	\$1,905,334.46
Total Obligated:	\$500,000.00	\$2,485,017.00
Total Funds Drawdown	\$0.00	\$1,905,334.46
Program Funds Drawdown:	\$0.00	\$1,905,334.46
Program Income Drawdown:	\$0.00	\$0.00
Program Income Received:	\$0.00	\$0.00
Total Funds Expended:	\$0.00	\$1,905,334.46
New Jersey Housing Mortgage Finance Agency	\$0.00	\$1,905,334.46
Match Contributed:	\$0.00	\$0.00

Activity Status:

Under Way

**Project Title:** 

Rental Housing

05/12/2015

**Projected End Date:** 

**Completed Activity Actual End Date:** 

#### **Ancillary Activities**

Responsible Organization	Activity Type	Project#	Activity#	Activity Title	PIA Name
New Jersey Housing Mortgage Finance	Affordable Rental	S01RentHsgR2	LMF-HMFA-02879-LMI-	BROAD PHASE II LMI	General
Agency	Housing		R2	R2	Account

Accomplishments Performance Measures							
	This R	eport Period Total	1	Cumul	ative Actual Tot	Total / Expected	d
# of Properties				0			0/1
	This R	eport Period	1	Cumul	ative Actual	Total / Expected	d
		Total			Tot	al	
# of Housing Units				0			0/75
# of Multifamily Units				0			0/75
Beneficiaries Performance Measures							
	This Re	eport Period		Cumulati	ve Actual T	otal / Expected	
	Low	Mod	Total	Low	Mod	Total Low/M	od%
# -611	0	0	0	0/75	0/0	0/75	~

	Low	Mod	Total	Low	Mod	Total Low	/Mod%
# of Households	0	0	0	0/75	0/0	0/75	0
# Renter Households	0	0	0	0/75	0/0	0/75	0

#### **Activity Description:**

75 LMI UNITS OF AFFORDABLE RENTAL HOUSING IN ESSEX COUNTY.

#### **Location Description:**

ESSEX COUNTY

#### **Activity Progress Narrative:**

The project started to draw down funds in the fourth quarter of 2014. Construction is more than 90% completed and is expected to be completed in 2015. The total project cost is funded through leveraging the CDBG-DR funds with tax credits and/or private financing.

Activity Location: Address	City	State	Zip	Status / Accept Visible on
No Activity Locations Found				PDF?

Other Funding Sources Budgeted - Detail

Match Sources

No Other Match Funding Sources Found

#### **Other Funding Sources**

No Other Funding Sources Found

#### **Activity Supporting Documents:**

Activity Supporting Documents: None

Grantee Activity Number: LMF-HMFA-02883-LMI-R1

Activity Category: Affordable Rental Housing

Project Number: S01RentHsgR1

Projected Start Date: 05/13/2013

National Objective: Low/Mod

Responsible Organization: New Jersey Housing Mortgage Finance Agency

Benefit Type: Direct Benefit (Households) Activity Title: PLEASANTVILLE-MIXED INCOME LMI R1

Activity Status: Under Way

Project Title: Rental Housing

Projected End Date: 05/12/2015

**Completed Activity Actual End Date:** 

Overall	Jan 1 thru Mar 31, 2015	To Date
Total Projected Budget from All Sources:	N/A	\$1,577,253.65
Total Budget:	\$0.00	\$1,577,253.65
Total Obligated:	\$0.00	\$2,747,339.00
Total Funds Drawdown	\$670,000.00	\$1,577,253.65
Program Funds Drawdown:	\$670,000.00	\$1,577,253.65
Program Income Drawdown:	\$0.00	\$0.00
Program Income Received:	\$0.00	\$0.00
Total Funds Expended:	\$670,000.00	\$1,577,253.65
New Jersey Housing Mortgage Finance Agency	\$670,000.00	\$1,577,253.65
Match Contributed:	\$0.00	\$0.00

#### Ancillary Activities

Responsible Organization	Activity Type	Project#	Activity#	Activity Title	PIA Name
New Jersey Housing Mortgage	Affordable Rental	S01RentHsgR2	LMF-HMFA-02883-	PLEASANTVILLE-MIXED INCOME	General
Finance Agency	Housing		LMI-R2	LMI R2	Account

Accomplishments Performance Measures							
	This R	eport Period		Cumu	lative Actual	Total / Expec	ted
		Total			Tot	al	
# of Properties				0			0/1
	This R	eport Period		Cumu	lative Actual	Total / Expect	ted
		Total			Tot	al	
# of Housing Units				0			0/53
# of Multifamily Units				0			0/53
Beneficiaries Performance Measures							
	This Re	port Period		Cumulat	tive Actual To	otal / Expected	1
	Low	Mod	Total	Low	Mod	Total Low/	Mod%
# of Households	0	0	0	0/53	0/0	0/53	0

0

0

0

0/53

0/0

0/53

0

# Renter Households

#### **Activity Description:**

https://drgr.hud.gov/DRGRWeb/qpr.do? url=report.do&submit=Landing& submit=View... 4/30/2015

Amount

Amount

53 MIXED INCOME LMI UNITS OF AFFORDABLE RENTAL HOUSING WITHIN ATLANTIC COUNTY.

#### **Location Description:**

PLEASANTVILLE, ATLANTIC COUNTY.

#### **Activity Progress Narrative:**

This property started to draw down their CDBG-DR Funds in the fourth quarter of 2014. The construction is over 79% completed and is expected to be completed in 2015. The total project cost is funded through leveraging the CDBG-DR funds with tax credits and/or private financing.

Activity Location: Address	City	State	Zip	Status / Accept Visible on PDF?
No Activity Locations Found				
Other Funding Sources Bud Match Sources	dgeted - Detail		А	mount
No Other Match Funding Sources Fou	ind			
Other Funding Sources			Amou	int
No Other Funding Sources Found				
Activity Supporting Docum Activity Supporting Documents: None	ents:			
Grantee Activity Number: LMF-HMFA-02884-LMI-R1		Activity Title: PLEASANTVILLE-MIXED USE LMI R1		
Activity Category: Affordable Rental Housing		Activity Status: Under Way		

Activity Category: Affordable Rental Housing

**Project Number:** S01RentHsqR1

Projected Start Date: 05/13/2013

National Objective: Low/Mod

Responsible Organization: New Jersey Housing Mortgage Finance Agency

Benefit Type: Direct Benefit (Households)

Overall	Jan 1 thru Mar 31, 2015	To Date
Total Projected Budget from All Sources:	N/A	\$1,578,875.03
Total Budget:	\$0.00	\$1,578,875.03
Total Obligated:	\$0.00	\$2,558,902.00
Total Funds Drawdown	\$785,000.00	\$1,578,875.03
Program Funds Drawdown:	\$785,000.00	\$1,578,875.03
Program Income Drawdown:	\$0.00	\$0.00
Program Income Received:	\$0.00	\$0.00
Total Funds Expended:	\$785,000.00	\$1,578,875.03
New Jersey Housing Mortgage Finance Agency	\$785,000.00	\$1,578,875.03
Match Contributed:	\$0.00	\$0.00

**Project Title:** Rental Housing

**Projected End Date:** 05/12/2015

**Completed Activity Actual End Date:** 

#### Ancillary Activities

Responsible Organization	Activity Type	Project#	Activity#	Activity Title	PIA Name
New Jersey Housing Mortgage Finance	Affordable Rental	S01RentHsgR2	LMF-HMFA-02884-	PLEASANTVILLE-MIXED USE	General
Agency	Housing		LMI-R2	LMI R2	Account

#### **Accomplishments Performance Measures**

**This Report Period** 

**Cumulative Actual Total / Expected** 

# of Properties	Total	0	Total	0/1
	This Report Period		Cumulative Actual Total / Expected	ed
# of Housing Units	Total	0	Total	0/50
# of Multifamily Units		0		0/50

#### **Beneficiaries Performance Measures**

	This Report Period			Cumulative Actual Total / Expected			d
	Low	Mod	Total	Low	Mod	Total Low/	/Mod%
# of Households	0	0	0	0/50	0/0	0/50	0
# Renter Households	0	0	0	0/50	0/0	0/50	0

#### **Activity Description:**

50 MIXED USE LMI UNITS OF AFFORDABLE RENTAL HOUSING IN ATLANTIC COUNTY.

#### **Location Description:**

PLEASANTVILLE, ATLANTIC COUNTY.

### **Activity Progress Narrative:**

This property started to draw down CDBG-DR funds in the fourth quarter of 2014. The construction is over 64% completed and is planning on being finished in 2015. The total project cost is funded through leveraging the CDBG-DR funds with tax credits and/or private financing.

Activity Location: Address	City	State	Zip	Status / Accept Visible on PDF?
No Activity Locations Found				
Other Funding Sources Budgeted Match Sources	l - Detail		А	Amount
No Other Match Funding Sources Found				
Other Funding Sources			Αποι	unt
No Other Funding Sources Found				
Activity Supporting Documents: Activity Supporting Documents: None				

#### Grantee Activity Number: LMF-HMFA-02885-LMI-R1

Activity Category: Affordable Rental Housing

Project Number: S01RentHsgR1

Projected Start Date: 05/13/2013

National Objective: Low/Mod

Responsible Organization: New Jersey Housing Mortgage Finance Agency

Benefit Type: Direct Benefit (Households)

Overall

Total Projected Budget from All Sources:

Activity Title: FRANKLIN MANOR LMI R1

Activity Status: Under Way

Project Title: Rental Housing

Projected End Date: 05/12/2015

**Completed Activity Actual End Date:** 

Jan 1 thru Mar 31, 2015 N/A **To Date** \$1,452,566.17

Total Budget:	\$452,566.17	\$1,452,566.17
Total Obligated:	\$452,566.17	\$1,452,566.17
Total Funds Drawdown	\$755,368.38	\$1,452,566.17
Program Funds Drawdown:	\$755,368.38	\$1,452,566.17
Program Income Drawdown:	\$0.00	\$0.00
Program Income Received:	\$0.00	\$0.00
Total Funds Expended:	\$755,368.38	\$1,452,566.17
New Jersey Housing Mortgage Finance Agency	\$755,368.38	\$1,452,566.17
Match Contributed:	\$0.00	\$0.00

#### Ancillary Activities

Responsible Organization	Activity Type	Project#	Activity#	Activity Title	PIA Name
New Jersey Housing Mortgage Finance	Affordable Rental	S01RentHsgR2	LMF-HMFA-02885-LMI-	FRANKLIN MANOR LMI	General
Agency	Housing		R2	R2	Account

#### **Accomplishments Performance Measures**

	This Report Period		Cumulative Actual Total / Expected
	Total		Total
# of Properties		0	0/1
	This Report Period		Cumulative Actual Total / Expected
	Total		Total
# of Housing Units		0	0/86
# of Multifamily Units		0	0/86

#### **Beneficiaries Performance Measures**

	This Report Period			Cumulative Actual Total / Expected			
	Low	Mod	Total	Low	Mod	Total Low,	/Mod%
# of Households	0	0	0	0/86	0/0	0/86	0
# Renter Households	0	0	0	0/86	0/0	0/86	0

#### **Activity Description:**

86 LMI Units of affordable rental housing in Essex County.

#### **Location Description:**

Bellevile Tonship, Essex County.

#### **Activity Progress Narrative:**

This property financially closed in the fourth quarter of 2014. Construction is over 8% completed and is expected to continue through the end of 2015. The total project cost is funded through leveraging the CDBG-DR funds with tax credits and/or private financing.

Activity Location: Address	City	State	Zip	Status / Accept Visible on PDF?
No Activity Locations Found				
Other Funding Sources Budger Match Sources	ted - Detail		A	Amount
No Other Match Funding Sources Found				
Other Funding Sources			Amou	unt
No Other Funding Sources Found				
Activity Supporting Document Activity Supporting Documents: None	s:			

**Grantee Activity Number:** 

Activity Title:

LMF-HMFA-DEL-R1

Activity Category: Affordable Rental Housing

Project Number: S01RentHsgR1

Projected Start Date: 05/13/2013

National Objective: Low/Mod

Responsible Organization: New Jersey Housing Mortgage Finance Agency

Benefit Type: Direct Benefit (Households) HMFA MF DELIVERY COSTS R1

Activity Status: Under Way

Project Title: Rental Housing

Projected End Date: 05/12/2015

**Completed Activity Actual End Date:** 

Overall	Jan 1 thru Mar 31, 2015	To Date
Total Projected Budget from All Sources:	N/A	\$1,229,414.85
Total Budget:	(\$4,013,648.17)	\$1,229,414.85
Total Obligated:	(\$4,013,648.17)	\$1,320,751.83
Total Funds Drawdown	\$0.00	\$1,229,414.85
Program Funds Drawdown:	\$0.00	\$1,229,414.85
Program Income Drawdown:	\$0.00	\$0.00
Program Income Received:	\$0.00	\$0.00
Total Funds Expended:	\$22,593.25	\$1,229,414.85
New Jersey Housing Mortgage Finance Agency	\$22,593.25	\$1,229,414.85
Match Contributed:	\$0.00	\$0.00

**Accomplishments Performance Measures** 

	This Report Period	Cumulative Actual Total / Expected		
	Total		Total	
# of Housing Units		0	0/0	
# of Multifamily Units		0	0/0	
Beneficiaries Performance Measures				

	This Report Period			Cumulati	ve Actual T	otal / Expected	t i
	Low	Mod	Total	Low	Mod	Total Low/	Mod%
# of Households	0	0	0	0/0	0/0	0/0	0

#### **Activity Description:**

Delivery costs associated to provide multiple funding mechanisms to facilitate the creation of quality, affordable housing units to help New Jersey recover from the loss of multi-family housing. Round 1 05/13/13-05/12/15

#### **Location Description:**

Counties: Atlantic, Bergen, Cape May, Essex, Hudson, Monmouth, Ocean, and Union

#### **Activity Progress Narrative:**

HMFA has closed on 29 CDBG-DR mortgages. Payroll, legal notices and translations are all being paid as program delivery. The total project cost is funded through leveraging the CDBG-DR funds with tax credits and/or private financing.

Activity Location: Address	City	State	Zip	Status / Accept Visible on PDF?	
No Activity Locations Found					
Other Funding Sources Budge Match Sources	Sources Budgeted - Detail Amount				
No Other Match Funding Sources Found					
Other Funding Sources			Amou	int	
No Other Funding Sources Found					

#### **Activity Supporting Documents:**

Activity Supporting Documents: None

Grantee Activity Number: LMF-HMFA-LMI-R1

Activity Category: Affordable Rental Housing

Project Number: S01RentHsgR1

Projected Start Date: 05/13/2013

National Objective: Low/Mod

Responsible Organization: New Jersey Housing Mortgage Finance Agency

Benefit Type: Direct Benefit (Households) Activity Title: LARGE MULTI-FAMILY HMFA LMI R1

Activity Status: Under Way

Project Title: Rental Housing

Projected End Date: 05/12/2015

**Completed Activity Actual End Date:** 

Overall	Jan 1 thru Mar 31, 2015	To Date
Total Projected Budget from All Sources:	N/A	\$449,726.74
Total Budget:	(\$2,878,086.27)	\$449,726.74
Total Obligated:	(\$2,878,086.27)	\$605,236.67
Total Funds Drawdown	\$449,726.74	\$449,726.74
Program Funds Drawdown:	\$449,726.74	\$449,726.74
Program Income Drawdown:	\$0.00	\$0.00
Program Income Received:	\$0.00	\$0.00
Total Funds Expended:	\$449,726.74	\$449,726.74
New Jersey Housing Mortgage Finance Agency	\$449,726.74	\$449,726.74
Match Contributed:	\$0.00	\$0.00

**Accomplishments Performance Measures** 

	This Report Period C		Cumulative Actual Total / Expected
	Total		Total
# of Properties		0	0/31
	This Report Period		Cumulative Actual Total / Expected
	Total		Total
# of Housing Units		0	0/3,564
# of Multifamily Units		0	0/3,564

Beneficiaries Performance Measures

	This Re	Cumulative Actual Total / Expected					
	Low	Mod	Total	Low	Mod	Total Low/Mod%	
# of Households	0	0	0	0/3,564	0/0	0/3,564	0
# Renter Households	0	0	0	0/3,564	0/0	0/3,564	0

#### **Activity Description:**

To provide multiple funding mechanisms to facilitate the creation of quality, affordable housing units to help New Jersey recover from the loss of multi-family housing. (LMI) Round 1 05/13/13-05/12/15

#### **Location Description:**

Counties: Atlantic, Bergen, Cape May, Essex, Hudson, Middlesex, Monmouth, Ocean, and Union

#### **Activity Progress Narrative:**

HMFA has financially closed on 29 mortgages of CDBG-DR LMF LMI properties. Construction has started on all of them and will be continuing for most of 2015. This activity serves as a general activity for the funds before the individual activities are approved. Funds are to be adjusted to individual activities.

Activity Location:				
Address	City	State	Zip	Status / Accept Visible

https://drgr.hud.gov/DRGRWeb/qpr.do? url=report.do&submit=Landing& submit=View... 4/30/2015

No Activity Locations Found		on PDF?
Other Funding Sources Budgeted - Detail Match Sources	Amount	
No Other Match Funding Sources Found		
Other Funding Sources	Amount	
No Other Funding Sources Found		
Activity Supporting Documents: Activity Supporting Documents: None		

Activity Title:

NEIGHBORHOOD ENHANCEMENT PROG DCA LMI (BLIGHT) R1

\$226,500.00

\$0.00

\$424,500.00

\$0.00

Activity Category: Affordable Rental Housing	Activity Status: Under Way	
Project Number: S01RentHsgR1	Project Title: Rental Housing	
Projected Start Date: 05/13/2013	Projected End Date: 05/12/2015	
National Objective: Low/Mod	Completed Activity Actual End Date:	
Responsible Organization: New Jersey Department of Community Affairs		
Benefit Type: Direct Benefit (Households)		
Overall	Jan 1 thru Mar 31, 2015	To Date
Total Projected Budget from All Sources:	N/A	\$424,500.00
Total Budget:	\$0.00	\$424,500.00
Total Obligated:	\$0.00	\$975,000.00
Total Funds Drawdown	\$226,500.00	\$424,500.00
Program Funds Drawdown:	\$226,500.00	\$424,500.00
Program Income Drawdown:	\$0.00	\$0.00
Program Income Received:	\$0.00	\$0.00
Total Funds Expended:	\$226,500.00	\$424,500.00

#### **Ancillary Activities**

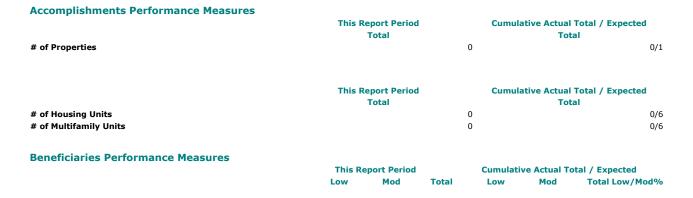
Match Contributed:

**Grantee Activity Number:** 

NEP-DCA-0012-LMI-R1-313-315 SECOND STREET

New Jersey Department of Community Affairs

Responsible Organization	Activity Type	Project#	Activity#	Activity Title	PIA Name
New Jersey Department of	Affordable Rental	S01RentHsgR2	NEP-DCA-0012-LMI-R2-313-	NEIGHBORHOOD ENHANCEMENT	General
Community Affairs	Housing		315 SECOND STREET	PROG DCA LMI (BLIGHT) R2	Account



https://drgr.hud.gov/DRGRWeb/qpr.do? url=report.do&submit=Landing& submit=View... 4/30/2015

# of Households # Renter Households	0 0	0 0	0 0	0/3 0/3	0/3 0/3	0/6 0/6	0 0
Activity Description: 6 LMI MULTI-FAMILY UNITS IN ELIZABETH, UNION COUNTY.							
Location Description: 313-315 SECOND STREET, ELIZABETH, NJ.							
Activity Progress Narrative: The project is under construction and is now 20% complete.							
Activity Location: Address City		State	e		Zip	Status / Accep	on
No Activity Locations Found							PDF?
Other Funding Sources Budgeted - Detail Match Sources					Am	ount	
No Other Match Funding Sources Found							
Other Funding Sources No Other Funding Sources Found					Amount	:	
Activity Supporting Documents: Activity Supporting Documents: None							
Grantee Activity Number: NEP-DCA-0013-LMI-R1-279 SECOND STREET		i <b>ty Title:</b> IBORHOOD EN	HANCEMEN	r prog DC/	A LMI (BLIC	GHT) R1	
Activity Category: Affordable Rental Housing	<b>Activ</b> i Under	<b>ity Status:</b> Way					
Project Number: S01RentHsgR1		<b>ct Title:</b> I Housing					
Projected Start Date: 05/13/2013		cted End Date /2015	e:				
National Objective: Low/Mod	Comp	leted Activity	Actual En	d Date:			
Responsible Organization: New Jersey Department of Community Affairs							
Benefit Type: Direct Benefit (Households)							
Overall Total Projected Budget from All Sources: Total Budget: Total Obligated: Total Funds Drawdown Program Funds Drawdown: Program Income Drawdown: Program Income Received: Total Funds Expended: New Jersey Department of Community Affairs Match Contributed:			Jan 1 thru	\$( \$( \$( \$( \$( \$( \$( \$( \$( \$() \$() \$() \$	2015 N/A 0.00 0.00 0.00 0.00 0.00 0.00 0.00 0.	\$80! \$89! \$80! \$80! \$80!	<b>To Date</b> 5,500.00 5,500.00 5,500.00 5,500.00 \$0.00 \$0.00 \$,500.00 \$,500.00 \$,500.00 \$,500.00

Ancillary Activities

Responsible Organization	Activity Type	Project#	Activity#	Activity Title	PIA Name

Community Affairs Housing SOLKEININGKZ SECOND STREET DCA LMI (BLIGHT) R2 Account	New Jersey Department of	Affordable Rental	S01RentHsaR2	NEP-DCA-0013-LMI-R2-279	NEIGHBORHOOD ENHANCEMENT PROG	General
	Community Affairs	Housing	SUIKenthsykz	SECOND STREET	DCA LMI (BLIGHT) R2	Account

#### **Accomplishments Performance Measures**

	This Report Period Total		Cumulative Actual Total / Expected Total		
# of Properties		0		1/1	
	This Report Period		Cumulative Actual Total / Expecte	ed	
	Total		Total		
# of Housing Units		0		6/6	
# of Multifamily Units		0		6/6	
Beneficiaries Performance Measures					
	This Report Period		Cumulative Actual Total / Expected		

	This Report Period				Cumulative Actual Total / Expected			
	Low	Mod	Total	Low	Mod	Total Low/Mod		
# of Households	0	0	0	6/6	0/0	6/6	100	
# Renter Households	0	0	0	6/6	0/0	6/6	100	

#### **Cumulative Race Total**

		This Report Period							Cumulative Actual Total				
		Owner		Renter	Tot	al Households		Owner		Renter		Total Households	
Direct Benefit (Households)	Total	Hispanic/Latino	Total	Hispanic/Latino	Total	Hispanic/Latino	Total	Hispanic/Latino	Total	Hispanic/Latino	Total	Hispanic/Latino	
White	0	0	0	0	0	0	0	0	1	1	1	1	
Black/African American and White	0	0	0	0	0	0	0	0	5	5	5	5	
Households Female	0		0		0		0		5		5		

#### **Activity Description:**

6 LMI MULTI-FAMILY UNITS IN ELIZABETH, UNION COUNTY.

#### **Location Description:**

279 SECOND STREET, ELIZABETH, NJ.

#### **Activity Progress Narrative:**

Project is complete and occupied by 6 low-income households, reported in a previous quarterly report. The project is in close-out phase.

Activity Location: Address	City	State	Zip	Status / Accept Visible on PDF?
No Activity Locations Found				
Other Funding Sources Bug Match Sources	dgeted - Detail		A	mount
No Other Match Funding Sources For	und			
Other Funding Sources			Αποι	int
No Other Funding Sources Found				
Activity Supporting Docum Activity Supporting Documents: None	ients:			

Grantee Activity Number: NEP-DCA-0014-LMI-R1-1175 MARY STREET

Activity Category:

Activity Title: NEIGHBORHOOD ENHANCEMENT PROG DCA LMI (BLIGHT) R1

#### Activity Status:

Affordable Rental Housing

Project Number: S01RentHsgR1

Projected Start Date: 05/13/2013

National Objective: Low/Mod

**Responsible Organization:** New Jersey Department of Community Affairs

Benefit Type: Direct Benefit (Households)

Overall	Jan 1 thru Mar 31, 2015	To Date
Total Projected Budget from All Sources:	N/A	\$1,104,300.00
Total Budget:	\$0.00	\$1,104,300.00
Total Obligated:	\$0.00	\$1,227,000.00
Total Funds Drawdown	\$0.00	\$1,104,300.00
Program Funds Drawdown:	\$0.00	\$1,104,300.00
Program Income Drawdown:	\$0.00	\$0.00
Program Income Received:	\$0.00	\$0.00
Total Funds Expended:	\$0.00	\$1,104,300.00
New Jersey Department of Community Affairs	\$0.00	\$1,104,300.00
Match Contributed:	\$0.00	\$0.00

Under Way

Project Title: Rental Housing

Projected End Date: 05/12/2015

**Completed Activity Actual End Date:** 

#### **Ancillary Activities**

Responsible Organization	Activity Type	Project#	Activity#	Activity Title	PIA Name
New Jersey Department of	Affordable Rental	S01RentHsgR2	NEP-DCA-0014-LMI-R2-	NEIGHBORHOOD ENHANCEMENT PROG	General
Community Affairs	Housing		1175 MARY STREET	DCA LMI (BLIGHT) R2	Account

Accomplishments Performance Measures				
	This Report Period		Cumulative Actual Total / Expecte	d
	Total		Total	
# of Properties		0		1/1
	This Report Period Total		Cumulative Actual Total / Expecte Total	d
# of Housing Units	- Otar	0	- Ctar	6/6
-				,
# of Multifamily Units		0		6/6

#### **Beneficiaries Performance Measures**

	This Re	port Period		Cumulative Actual Total / Expected				
	Low	Mod	Total	Low	Mod	Total Low	/Mod%	
# of Households	0	0	0	6/6	0/0	6/6	100	
# Renter Households	0	0	0	6/6	0/0	6/6	100	

#### **Cumulative Race Total**

			1	This Report Perio	d			Cumulative Actual Total				
		Owner		Renter	Tot	al Households	Owner		Renter		Total Households	
Direct Benefit (Households)		Hispanic/Latino	Total	Hispanic/Latino	Total	Hispanic/Latino	Total	Hispanic/Latino	Total	Hispanic/Latino	Total	Hispanic/Latino
Black/African American	0	0	0	0	0	0	0	0	3	0	3	0
Black/African American and White	0	0	0	0	0	0	0	0	3	3	3	3
Households Female	0		0		0		0		4		4	

#### **Activity Description:**

6 LMI Multi-family units in Elizabeth, Union County.

#### **Location Description:**

1175 MARY STREET, ELIZABETH, NJ.

#### https://drgr.hud.gov/DRGRWeb/qpr.do? url=report.do&submit=Landing& submit=View... 4/30/2015

#### **Activity Progress Narrative:**

The project is complete and occupied with 6 low income households, reported in a previous quarterly report. The project is in close-out phase.

Activity Location: Address	City	State	Zip Status / Accept Visible on PDF?
No Activity Locations Found			
Other Funding Sources Budgeted - Match Sources	Detail		Amount
No Other Match Funding Sources Found			
Other Funding Sources			Amount
No Other Funding Sources Found			
Activity Supporting Documents: Activity Supporting Documents: None			

Grantee Activity Number: NEP-DCA-0065-LMI-R1-OAKWOOD AVENUE REDEVELOPMENT

Activity Category: Affordable Rental Housing

Project Number: S01RentHsgR1

Projected Start Date: 05/13/2013

National Objective: Low/Mod

Responsible Organization: New Jersey Department of Community Affairs

Benefit Type: Direct Benefit (Households)

Activity Title: NEIGHBORHOOD ENHANCEMENT PROG DCA LMI (BLIGHT) R1
Astivity Chatway

Activity Status: Under Way

Project Title: Rental Housing

Projected End Date: 05/12/2015

**Completed Activity Actual End Date:** 

Overall	Jan 1 thru Mar 31, 2015	To Date
Total Projected Budget from All Sources:	N/A	\$593,960.00
Total Budget:	\$0.00	\$593,960.00
Total Obligated:	\$0.00	\$1,350,000.00
Total Funds Drawdown	\$311,000.00	\$593,960.00
Program Funds Drawdown:	\$311,000.00	\$593,960.00
Program Income Drawdown:	\$0.00	\$0.00
Program Income Received:	\$0.00	\$0.00
Total Funds Expended:	\$311,000.00	\$593,960.00
New Jersey Department of Community Affairs	\$311,000.00	\$593,960.00
Match Contributed:	\$0.00	\$0.00

Ancillary Activities

Responsible Organization	Activity Type	Project#	Activity#	Activity Title	PIA Name
New Jersey Department of	Affordable	S01RentHsgR2	NEP-DCA-0065-LMI-R2-OAKWOOD	NEIGHBORHOOD ENHANCEMENT	General
Community Affairs	Rental Housing		AVENUE REDEVELOPMENT	PROG DCA LMI (BLIGHT) R2	Account

#### **Accomplishments Performance Measures**

# of Properties

This Report Period Cumulative Actual Total / Expected Total Total 0

> Cumulative Actual Total / Expected Total

0/6

This Report Period

Total

# of Housing Units # of Multifamily Units					0 0			0/1 0/1
Beneficiaries Performance Measures	S							
		This Re Low	port Period Mod	Total	Cumulati Low	ve Actual T Mod	otal / Expecte Total Low	
# of Households		0	0	0	0/0	0/0	0/0	0 Mod
# Renter Households		0	0	0	0/0	0/0	0/0	0
Activity Description: 7 MULTI-FAMILY UNITS IN ORANGE, ESSEX COU	NTY.							
Location Description: OAKWOOD AVENUE, ORANGE, NJ.								
Activity Progress Narrative: Project under construction. 85% complete.								
Activity Location: Address	City		St	ate		Zip S	tatus / Accep	t Visible on PDF?
No Activity Locations Found								PDF?
Other Funding Sources Budgeted - I Match Sources	Detail					Amou	unt	
No Other Match Funding Sources Found								
Other Funding Sources						Amount		
No Other Funding Sources Found								
Activity Supporting Documents: Activity Supporting Documents: None								
Grantee Activity Number: NEP-DCA-0066-LMI-R1-BALLANTINE MANSION			vity Title: HBORHOOD	ENHANCEME	NT PROG DCA	LMI (BLIGF	IT) R1	

Activity Category: Affordable Rental Housing

Project Number: S01RentHsgR1

**Projected Start Date:** 05/13/2013

National Objective: Low/Mod

Responsible Organization: New Jersey Department of Community Affairs

Benefit Type: Direct Benefit (Households)

Activity Status: Under Way

Project Title: Rental Housing

Projected End Date: 05/12/2015

**Completed Activity Actual End Date:** 

Overall	Jan 1 thru Mar 31, 2015	To Date
Total Projected Budget from All Sources:	N/A	\$379,041.00
Total Budget:	\$0.00	\$379,041.00
Total Obligated:	\$0.00	\$1,275,000.00
Total Funds Drawdown	\$0.00	\$379,041.00
Program Funds Drawdown:	\$0.00	\$379,041.00
Program Income Drawdown:	\$0.00	\$0.00
Program Income Received:	\$0.00	\$0.00
Total Funds Expended:	\$0.00	\$379,041.00
New Jersey Department of Community Affairs	\$0.00	\$379,041.00

### Disaster Recovery Grant Reporting System (DRGR)

Match Contributed:						\$	\$0.00			\$0.00
Ancillary Activities Responsible Organization	Activity Type	Project#	Activity#		Activ	ity Title			PIA N	ame
New Jersey Department of Community Affairs	Affordable Rental Housing	S01RentHsgR2	NEP-DCA-00 BALLANTINE		NEIG	HBORHOOD DCA LMI (B		ENT	Genera	
Accomplishments Perfo # of Properties	ormance Measu	res		eport Perioc Total	1	Cumu	ulative Act	ual Total j Total	/ Expect	<b>ed</b> 0/
			This R	eport Perioc	1	Cumi	ulative Act	ual Total	/ Expect	ed
# of Housing Units # of Multifamily Units				Total		0 0		Total		0/0 0/0
Beneficiaries Performa	nce Measures		This Pe	port Period		Cumula	tive Actua	l Total / F	vnecter	
			Low	Mod	Total	Low	Mod		tal Low/	
# of Households # Renter Households			0 0	0 0	0 0	0/4 0/4	0/3 0/3		)/7 )/7	
Activity Description: 7 LMI MULTI-FAMILY UNITS IN I	NEWARK, ESSEX COU	JNTY.								
Location Description: 527-533 MT. PROSPECT STREET	Γ, NEWARK, NJ.									
Activity Progress Narra Project 100% complete. Awaitin		ject close out.								
Activity Location: Address		City		St	ate		Zip	Status /		Visibl
No Activity Locations Found										PDF?
Other Funding Sources Match Sources	Budgeted - Det	tail					Am	ount		
No Other Match Funding Sources	s Found									
Other Funding Sources							Amoun	t		
No Other Funding Sources Found	d									
Activity Supporting Doc Activity Supporting Documen None										
Grantee Activity Number: NEP-DCA-LMI-R1			<b>Acti</b> NEIG	<b>vity Title:</b> GHBORHOOD	ENHANCEMI	ENT PROG DO	CA LMI (BLI	GHT) R1		
Activity Category: Rehabilitation/reconstruction of	residential structures			<b>vity Status:</b> er Way						

Project Number: S01RentHsgR1

Projected Start Date: 05/13/2013

Project Title: Rental Housing

Projected End Date: 05/12/2015

#### National Objective:

#### Low/Mod

#### Completed Activity Actual End Date:

#### Responsible Organization: New Jersey Department of Community Affairs

#### Benefit Type: Direct Benefit (Households)

Jan 1 thru Mar 31, 2015 To Date Overall **Total Projected Budget from All Sources:** \$3,395,285.47 N/A Total Budget: (\$4,000,000.00) \$3,395,285.47 **Total Obligated:** (\$4,000,000.00) \$6,449,526.00 **Total Funds Drawdown** \$1,100,826.23 \$3,395,285.47 Program Funds Drawdown: \$1,100,826.23 \$3,395,285.47 Program Income Drawdown: \$0.00 \$0.00 Program Income Received: \$0.00 \$0.00 **Total Funds Expended:** \$1,099,893.40 \$3,395,285.47 New Jersey Department of Community Affairs \$1,099,893.40 \$3,395,285.47 Match Contributed: \$0.00 \$0.00

#### **Accomplishments Performance Measures**

	This R	eport Period	I	Cumula	ative Actual	Total / Expe	cted
		Total			Tot	al	
# of Properties				0			0/94
	This R	eport Period	I	Cumula	ative Actual	Total / Expe	ted
		Total			Tot		
# of Housing Units				0			0/100
# of Singlefamily Units				0			0/100
Beneficiaries Performance Measures							
	This Re	eport Period		Cumulati	ve Actual To	otal / Expecte	d
	Low	Mod	Total	Low	Mod	Total Low	/Mod%
# of Households	0	0	0	0/50	0/50	0/100	0

#### **Activity Description:**

The Neighborhood Enhancement Program will provide zero percent loans to eligible nonprofit and for-profit developers to purchase and rehabilitate foreclosed, vacant or abandoned properties in targeted communities. The program will support efforts to develop a mixed-income model of rebuilding to prevent concentrations of poverty and rebuild strong neighborhoods. The program will encourage development of affordable rental or homeownership housing in the nine most impacted counties as well as areas deemed priority areas throughout the State. The program is designed to alleviate the shortage of rental and forsale housing and potential blight caused by the storm. Listed in Action Plan as Blight Reduction Pilot Program. (LMI) Round 1 05/13/13-05/12/15 Est. Program Income \$550,000.00

#### **Location Description:**

Counties: Atlantic, Bergen, Cape May, Essex, Hudson, Middlesex, Monmouth, Ocean, and Union

#### **Activity Progress Narrative:**

This activity captures awards for properties of 1-5 units. For projects above 5 units, they are entered as individual activities as they are approved. Of the 24 awards in this category, 1 was canceled/withdrawn for environmental reasons, 1 is complete and awaiting occupancy, 9 are in predevelopment, and 13 are under construction. Of those under construction, 7 are 60% or more completed, 4 are 30% or more completed and 2 are 5% or more completed.

During this quarter, the NEP program submitted one application for environmental review to the Department of Environmental Protection (DEP), which is ongoing.

Activity Location: Address	City	State	Zip Status / Accept Visible on PDF?
No Activity Locations Found			
Other Funding Sources Budgeted - Match Sources	Detail		Amount
No Other Match Funding Sources Found			
Other Funding Sources			Amount

No Other Funding Sources Found

#### **Activity Supporting Documents:**

Activity Supporting Documents: None

#### Grantee Activity Number: PREDEV-NJRA-R1

Activity Category: Planning

Project Number: S01RentHsgR1

Projected Start Date: 05/13/2013

National Objective: N/A

Responsible Organization: New Jersey Redevelopment Authority

Benefit Type: Area Benefit (Survey) Activity Title: PRE-DEVELOPMENT FUND NJRA R1

Activity Status: Under Way

Project Title: Rental Housing

Projected End Date: 05/12/2015

**Completed Activity Actual End Date:** 

Overall	Jan 1 thru Mar 31, 2015	To Date
Total Projected Budget from All Sources:	N/A	\$1,997,676.98
Total Budget:	(\$4,002,305.29)	\$1,997,676.98
Total Obligated:	(\$4,002,305.29)	\$1,997,694.71
Total Funds Drawdown	\$220,830.37	\$1,997,676.98
Program Funds Drawdown:	\$220,830.37	\$1,997,676.98
Program Income Drawdown:	\$0.00	\$0.00
Program Income Received:	\$0.00	\$0.00
Total Funds Expended:	\$221,228.12	\$1,997,676.98
New Jersey Redevelopement Authority	\$221,228.12	\$1,997,676.98
Match Contributed:	\$0.00	\$0.00

#### Accomplishments Performance Measures

	This Report Period	Cumula	tive Actual	Total / Expect	ed
	Total		Tot	al	
# of Plans or Planning Products		0			0/5
Beneficiaries Performance Measures					
		Beneficiaries -	Area Bene	fit / Survey Me	thod
		Low	Mod	Total Low/I	Mod%
# of Persons		0	0	0	0

#### **Activity Description:**

The fund would provide financing to assist nonprofit developers to cover the pre-development costs of properties for housing development. (LMI) Round 1 05/13/13-05/12/15

#### **Location Description:**

Counties: Atlantic, Bergen, Cape May, Essex, Hudson, Middlesex, Monmouth, Ocean, and Union

#### **Activity Progress Narrative:**

In late December 15, 2015, the NJRA financially closed on a predevelopment loan to: 1) Ocean Senior Citizens Housing Corporation for a total of \$500,000. The proceeds will be used to cover eligible costs associated with the pre-development of the plans for the Heritage Village at Oakhurst Project, Monmouth County, NJ. The project is anticipated to provide 93 units of affordable housing for the age restricted population, when this pre-development work is complete and funding is finalized; and 2) Middletown Senior Citizens Housing Corporation for a total of \$500,000. The proceeds will be used to cover eligible predevelopments expenses for costs associated with the predevelopment of the plans for the Bayshore Village Project. The project is anticipated to provide 110 units of affordable housing for the age restricted population in Monmouth County, when this predevelopment work is complete and funding is finalized.

The expenditures included in the first quarter of 2015 were for predevelopment costs associated with the planning of the projects for New Community Corporation (Manor) and for general program delivery, in the total dollar amount of \$213,497.78, and \$7,332.59 respectively.

The first quarter 2015 project status report was received stating that the plans of the project are on track and construction has commenced for the following: 1) United Cerebral Palsy (Egg Harbor); 2) CDC Properties, Inc. (Dr. Lena Edwards) & (Fairmount Eleven); 3) Middletown Senior Citizens Corporation

(Bayshore); and 4) New Community Corporation (Manor). The Manor project is expected to move forward to construction financing with HMFA in the first quarter 2015.

The first quarter 2015 project status report was received for United Cerebral Palsy (Cape May) which states that the plans of the project is still delayed but proceeding, due to impact of ongoing community interaction.

The first quarter 2015 project status report was not received for Ocean Senior Citizens (Heritage Village) because the borrower closed on their construction financing on March 30, 2015 and has not drawn down predevelopment funds.

Activity Location: Address	City	State	Zip	Status / Accept Visible on PDF?
No Activity Locations Found				PUF
Other Funding Sources Budg Match Sources	eted - Detail		An	nount
No Other Match Funding Sources Found				
Other Funding Sources			Amour	ıt
No Other Funding Sources Found				
Activity Supporting Documer Activity Supporting Documents: None	nts:			
Grantee Activity Number: SHBA-HMFA-LMI-R1		Activity Title: SANDY HOME BUYER ASSISTANCE PRO	ogram HMFA I	_MI R1
Activity Category: Homeownership Assistance to low- and	moderate-income	Activity Status: Under Way		
Project Number: S01RentHsgR1		Project Title: Rental Housing		
Projected Start Date: 05/13/2013		Projected End Date: 05/12/2015		
National Objective: Low/Mod		Completed Activity Actual End Dat	e:	
Responsible Organization: New Jersey Housing Mortgage Finance	Agency			
Benefit Type: Direct Benefit (Households)				
Overall		Jan 1 thru Mar	31, 2015	To Date
Total Projected Budget from All Sou	irces:		N/A	\$12,499,077.48
Total Budget: Total Obligated:			\$0.00 \$0.00	\$12,499,077.48 \$12,500,000.00
Total Funds Drawdown			\$0.00 \$0.00	\$12,499,077.48
Program Funds Drawdown:			\$0.00 \$0.00	\$12,499,077.48
Program Income Drawdown:			\$0.00	\$0.00
Program Income Received:			\$0.00	\$0.00
Total Funds Expended:			\$0.00	\$12,499,077.48
New Jersey Housing Mortgage Fin	ance Agency		\$0.00	\$12,499,077.48
Match Contributed:			\$0.00	\$0.00

Accomplishments Performance Measures			
	This Report Period	Cumulat	tive Actual Total / Expected
	Total		Total
# of Housing Units		0	237/281
# of Singlefamily Units		0	237/281
<b>Beneficiaries Performance Measures</b>			

 This Report Period
 Cumulative Actual Total / Expected

 Low
 Mod
 Total
 Low
 Mod
 Total Low/Mod%

 # of Households
 0
 0
 0
 239/281
 0/0
 239/281
 100

#### # Owner Households

### 0 0 0 239/281 0/0 239/281 100

#### **Cumulative Race Total**

		This Report Period							Cur	nulative Actual T	otal	
		Owner		Renter	Tot	al Households		Owner Renter		Renter	Total Households	
Direct Benefit (Households)	Total	Hispanic/Latino	Total	Hispanic/Latino	Total	Hispanic/Latino	Total	Hispanic/Latino	Total	Hispanic/Latino	Total	Hispanic/Latino
White	0	0	0	0	0	0	198	29	0	0	198	29
Black/African American	0	0	0	0	0	0	20	0	0	0	20	0
Asian	0	0	0	0	0	0	11	0	0	0	11	0
Asian and White	0	0	0	0	0	0	0	0	0	0	0	0
Households Female	0		0		0		80		0		80	
Unknown	0	0	0	0	0	0	10	0	0	0	10	0

#### **Activity Description:**

Superstorm Sandy depleted both owner-occupied and rental housing stock, causing rents to increase. The Sandy Home Buyer Assistance program will provide low and moderate income households the opportunity to purchase a home by providing financial incentives to do so. The program will not only provide an affordable alternative to leasing, but will create a market for rebuilt and restored homes. (LMI) (SF) Round 1 05/13/13-05/12/15

#### **Location Description:**

Counties: Atlantic, Bergen, Cape May, Essex, Hudson, Middlesex, Monmouth, Ocean, and Union

#### **Activity Progress Narrative:**

Ten CDBG-DR-assisted mortgages closed in the fourth quarter of 2014 to finish up Round 1 funds. The remainder of the mortgages are in Round 2 funds. The program is nearing completion and working through the applications that can be considered with the remaining available funds.

Activity Location: Address	City	State	Zip	Status / Accept Visible on PDF?
Other Funding Sources Budgete Match Sources No Other Match Funding Sources Found	d - Detail		A	mount
Other Funding Sources			Amou	nt
No Other Funding Sources Found				
Activity Supporting Documents: Activity Supporting Documents: None				
Grantee Activity Number: SNH-HMFA-02463-LMI-R1		<b>Activity Title:</b> CAPSTAN SUPPOTIVE HOUSING R1		
Activity Category: Affordable Rental Housing		Activity Status: Under Way		
Project Number: S01RentHsgR1		Project Title: Rental Housing		
Projected Start Date: 05/13/2013		Projected End Date: 05/12/2015		

National Objective: Low/Mod

Responsible Organization: New Jersey Housing Mortgage Finance Agency

Benefit Type: Direct Benefit (Households) **Completed Activity Actual End Date:** 

Overall	Jan 1 thru Mar 31, 2015	To Date
Total Projected Budget from All Sources:	N/A	\$825,447.98
Total Budget:	(\$4,020.02)	\$825,447.98
Total Obligated:	(\$4,020.02)	\$825,447.98
Total Funds Drawdown	\$0.00	\$825,447.98
Program Funds Drawdown:	\$0.00	\$825,447.98
Program Income Drawdown:	\$0.00	\$0.00
Program Income Received:	\$0.00	\$0.00
Total Funds Expended:	\$0.00	\$825,447.98
New Jersey Housing Mortgage Finance Agency	\$0.00	\$825,447.98
Match Contributed:	\$0.00	\$0.00

Ancillary	<b>Activities</b>
Ancinar	Activities

Responsible Organization	Activity Type	Project#	Activity#	Activity Title	PIA Name
New Jersey Housing Mortgage Finance	Affordable Rental	S01RentHsgR2	SNH-HMFA-02463-	CAPSTAN SUPPOTIVE	General
Agency	Housing		LMI-R2	HOUSING R2	Account

#### **Accomplishments Performance Measures**

	This Report Period		Cumulative Actual Total / Expecte	ed
	Total		Total	
# of Properties		0		0/1
	This Report Period		Cumulative Actual Total / Expecte	ed
	Total		Total	
# of Housing Units		0		0/8
# of Multifamily Units		0		0/8

#### **Beneficiaries Performance Measures**

	This Report Period			Cumulative Actual Total / Expected			
	Low	Mod	Total	Low	Mod	Total Low/	/Mod%
# of Households	0	0	0	0/8	0/0	0/8	0
# Renter Households	0	0	0	0/8	0/0	0/8	0

#### **Activity Description:**

8 LMI UNITS AFFORDABLE RENTAL HOUSING WITHIN OCEAN COUNTY.

#### **Location Description:**

OCEAN COUNTY

#### Activity Progress Narrative:

Property will finish drawing down CDBG-DR Funds in the second quarter of 2015. Construction is over 85% complete and should be completed in 2015. The total project cost is funded through leveraging the CDBG-DR funds with tax credits and/or private financing.

Activity Location: Address	City	State	Zip	Status / Accept Visible
No Activity Locations Found				PDF?
Other Funding Sources Budg Match Sources	jeted - Detail		А	mount
No Other Match Funding Sources Found	1			
Other Funding Sources			Amou	nt
No Other Funding Sources Found				
Activity Supporting Docume Activity Supporting Documents: None	nts:			

Grantee Activity Number: SNH-HMFA-02669-LMI-R1

Activity Category: Affordable Rental Housing

Project Number: S01RentHsgR1

Projected Start Date: 05/13/2013

National Objective: Low/Mod

Responsible Organization: New Jersey Housing Mortgage Finance Agency

Benefit Type: Direct Benefit (Households) Activity Title: HIGH STREET HEIGHTS R1

Activity Status: Under Way

Project Title: Rental Housing

Projected End Date: 05/12/2015

**Completed Activity Actual End Date:** 

Overall	Jan 1 thru Mar 31, 2015	To Date
Total Projected Budget from All Sources:	N/A	\$555,801.23
Total Budget:	(\$131,439.77)	\$555,801.23
Total Obligated:	(\$131,439.77)	\$555,801.23
Total Funds Drawdown	\$196,121.61	\$555,801.23
Program Funds Drawdown:	\$196,121.61	\$555,801.23
Program Income Drawdown:	\$0.00	\$0.00
Program Income Received:	\$0.00	\$0.00
Total Funds Expended:	\$196,121.61	\$555,801.23
New Jersey Housing Mortgage Finance Agency	\$196,121.61	\$555,801.23
Match Contributed:	\$0.00	\$0.00

#### **Ancillary Activities**

Responsible Organization	Activity Type	Project#	Activity#	Activity Title	PIA Name
New Jersey Housing Mortgage Finance	Affordable Rental	S01RentHsgR2	SNH-HMFA-02669-LMI-	HIGH STREET HEIGHTS	General
Agency	Housing		R2	R2	Account

#### **Accomplishments Performance Measures**

	This Report Period Total		Cumulative Actual Total / Expected Total	
# of Properties		0		0/1
	This Report Period		Cumulative Actual Total / Expected	
	Total		Total	
# of Housing Units		0		0/6
# of Multifamily Units		0		0/6
Ponoficiarios Dorfermance Measures				

#### **Beneficiaries Performance Measures**

	This Report Period			Cumulative Actual Total / Ex			d
	Low	Mod	Total	Low	Mod	Total Low	/Mod%
# of Households	0	0	0	0/6	0/0	0/6	0
# Renter Households	0	0	0	0/6	0/0	0/6	0

#### **Activity Description:**

6 LMI UNITS OF AFFORDABLE RENTAL HOUSING WITHIN ESSEX COUNTY.

#### **Location Description:**

ESSEX COUNTY

#### **Activity Progress Narrative:**

Project started to draw down their CDBG-DR funds in the second quarter of 2014. The Property will continue to draw down the funds in 2015. Construction is over 55% completed and is expected to be completed in 2015. The total project cost is funded through leveraging the CDBG-DR funds with tax credits and/or private financing.

Activity Location:				
Address	City	State	Zip	Status / Accept Visible
				on

### https://drgr.hud.gov/DRGRWeb/qpr.do? url=report.do&submit=Landing& submit=View... 4/30/2015

PDF?

Amount

Amount

No Activity Locations Found

#### Other Funding Sources Budgeted - Detail Match Sources

No Other Match Funding Sources Found

#### **Other Funding Sources**

No Other Funding Sources Found

#### Activity Supporting Documents: Activity Supporting Documents:

Activity Supporting Documents: None

Grantee Activity	Number:
SNH-HMFA-02709	-LMI-R1

Activity Category: Affordable Rental Housing

Project Number: S01RentHsgR1

Projected Start Date: 05/13/2013

National Objective: Low/Mod

Responsible Organization: New Jersey Housing Mortgage Finance Agency

Benefit Type: Direct Benefit (Households)

Activity Title: DINA'S DWELLING LMI R1	
Activity Status:	

Project Title: Rental Housing

Projected End Date: 05/12/2015

**Completed Activity Actual End Date:** 

Overall	Jan 1 thru Mar 31, 2015	To Date
Total Projected Budget from All Sources:	N/A	\$210,651.59
Total Budget:	(\$289,348.41)	\$210,651.59
Total Obligated:	(\$289,348.41)	\$210,651.59
Total Funds Drawdown	\$210,651.59	\$210,651.59
Program Funds Drawdown:	\$210,651.59	\$210,651.59
Program Income Drawdown:	\$0.00	\$0.00
Program Income Received:	\$0.00	\$0.00
Total Funds Expended:	\$210,651.59	\$210,651.59
New Jersey Housing Mortgage Finance Agency	\$210,651.59	\$210,651.59
Match Contributed:	\$0.00	\$0.00

#### Ancillary Activities

Responsible Organization	Activity Type	Project#	Activity#	Activity Title	PIA Name
New Jersey Housing Mortgage Finance	Affordable Rental	S01RentHsgR2	SNH-HMFA-02709-LMI-	DINA'S DWELLING LMI	General
Agency	Housing		R2	R2	Account

#### **Accomplishments Performance Measures**

	This Report Period			Cumulative Actual Total / Expected			
		Total			Tot	al	
# of Properties				0			0/1
	This R	eport Period	1	Cumula	ative Actual	Total / Exped	cted
		Total			Tot	al	
# of Housing Units				0			0/10
# of Multifamily Units				0			0/10
Beneficiaries Performance Measures							
	This Report Period			Cumulative Actual Total / Expected			d
	Low	Mod	Total	Low	Mod	Total Low	/Mod%
# of Households	0	0	0	0/10	0/0	0/10	0

# Renter Households	0	0	0	0/10	0/0	0/10	0

#### **Activity Description:**

10 LMI UNITS OF AFFORDABLE RENTAL HOUSING IN MIDDLESEX COUNTY.

#### **Location Description:**

NEW BRUNSWICK, MIDDLESEX COUNTY.

#### **Activity Progress Narrative:**

Property financially closed in the end of 2014 and started to draw down their CDBG-DR Funds in the beginning of 2015. Construction is 30% completed. The total project cost is funded through leveraging the CDBG-DR funds with tax credits and/or private funding.

#### **Activity Location:**

Address	City	State	Zip	Status / Accept Visible on PDF?
No Activity Locations Found				
Other Funding Sources Budgeted Match Sources	- Detail			Amount
No Other Match Funding Sources Found				
Other Funding Sources			Amo	ount
No Other Funding Sources Found				
Activity Supporting Documents: Activity Supporting Documents: None				

#### Grantee Activity Number: SNH-HMFA-02845-LMI-R1

Activity Category: Affordable Rental Housing

Project Number: S01RentHsgR1

Projected Start Date: 05/13/2013

National Objective: Low/Mod

Responsible Organization: New Jersey Housing Mortgage Finance Agency

Benefit Type: Direct Benefit (Households)

### Activity Title: FREEDOM VILLAGE AT TOMS RIVER LMI R1

Activity Status: Under Way

Project Title: Rental Housing

### Projected End Date: 05/12/2015

**Completed Activity Actual End Date:** 

Overall	Jan 1 thru Mar 31, 2015	To Date
Total Projected Budget from All Sources:	N/A	\$1,800,000.00
Total Budget:	\$0.00	\$1,800,000.00
Total Obligated:	\$0.00	\$1,800,000.00
Total Funds Drawdown	\$0.00	\$1,800,000.00
Program Funds Drawdown:	\$0.00	\$1,800,000.00
Program Income Drawdown:	\$0.00	\$0.00
Program Income Received:	\$0.00	\$0.00
Total Funds Expended:	\$0.00	\$1,800,000.00
New Jersey Housing Mortgage Finance Agency	\$0.00	\$1,800,000.00
Match Contributed:	\$0.00	\$0.00

#### **Accomplishments Performance Measures**

This Report Period

**Cumulative Actual Total / Expected** 

	Total	Total		
# of Properties		0		0/1
	This Report Period		Cumulative Actual Total / Expected	d
	Total		Total	
# of Housing Units		0		0/18
# of Multifamily Units		0		0/18

#### **Beneficiaries Performance Measures**

	This Report Period			Cumulative Actual Total / Expected			
	Low	Mod	Total	Low	Mod	Total Low/Mod%	
# of Households	0	0	0	0/18	0/0	0/18	0
# Renter Households	0	0	0	0/18	0/0	0/18	0

#### **Activity Description:**

18 LMI UNITS OF AFFORDABLE RENTAL HOUSING IN OCEAN COUNTY.

#### **Location Description:**

TOMS RIVER TOWNSHIP, OCEAN COUNTY.

#### **Activity Progress Narrative:**

Project has completed drawing down their CDBG-DR SNH Funds. Property is still in construction and is over 35% completed. Construction is expected to be completed in 2015. The total project cost is funded through leveraging the CDBG-DR funds with tax credits and/or private funding.

Activity Location: Address	City	State	Zip	Status / Accept Visible on PDF?
No Activity Locations Found				
Other Funding Sources Budget Match Sources	ed - Detail			Amount
No Other Match Funding Sources Found				
Other Funding Sources			Amo	unt
No Other Funding Sources Found				
Activity Supporting Documents Activity Supporting Documents: None	5:			

#### Grantee Activity Number: SNH-HMFA-02850-LMI-R1

Activity Category: Affordable Rental Housing

Project Number: S01RentHsgR1

Projected Start Date: 05/13/2013

National Objective: Low/Mod

Responsible Organization: New Jersey Housing Mortgage Finance Agency

Benefit Type: Direct Benefit (Households)

Overall Total Projected Budget from All Sources: Activity Title: KILMER HOMES PHASE I R1

Activity Status: Under Way

Project Title: Rental Housing

Projected End Date: 05/12/2015

**Completed Activity Actual End Date:** 

**Jan 1 thru Mar 31, 2015** N/A **To Date** \$1,500,000.00

### Disaster Recovery Grant Reporting System (DRGR)

Total Budget:	\$0.00	\$1,500,000.00
Total Obligated:	\$0.00	\$1,500,000.00
Total Funds Drawdown	\$0.00	\$1,500,000.00
Program Funds Drawdown:	\$0.00	\$1,500,000.00
Program Income Drawdown:	\$0.00	\$0.00
Program Income Received:	\$0.00	\$0.00
Total Funds Expended:	\$0.00	\$1,500,000.00
New Jersey Housing Mortgage Finance Agency	\$0.00	\$1,500,000.00
Match Contributed:	\$0.00	\$0.00

#### **Accomplishments Performance Measures**

	This Report Period	Cumulative Actual Total / Expecte			
	Total		Total		
# of Properties		0	0/1		

	This Report Period	<b>Cumulative Actual Total</b>	/ Expected	
	Total	Total		
# of Housing Units		0	0/15	
# of Multifamily Units		0	0/15	
-		0 0	- / -	

#### **Beneficiaries Performance Measures**

beneficiaries renormance ricusares	This Report Period			Cumulative Actual Total / Expected				
	Low	Mod	Total	Low	Mod	Total Low	/Mod%	
# of Households	0	0	0	0/15	0/0	0/15	0	
# Renter Households	0	0	0	0/15	0/0	0/15	0	

#### **Activity Description:**

15 LMI MULTI-FAMILY UNITS IN MIDDLESEX COUNTY.

#### **Location Description:**

EDISON TOWNSHIP-MIDDLESEX COUNTY.

#### Activity Progress Narrative:

Property had completed drawing down their CDBG-DR Funds in 2014. The construction is over 96% complete and is expected to be completed in 2015. The total project cost is funded through leveraging the CDBG-DR funds with tax credits and/or private financing.

Activity Location: Address	City	State	Zip	Status / Accept Visible on PDF?
No Activity Locations Found				
Other Funding Sources Budgeted Match Sources	I - Detail		I	Amount
No Other Match Funding Sources Found				
Other Funding Sources			Amo	unt
No Other Funding Sources Found				
Activity Supporting Documents: Activity Supporting Documents: None				

#### Grantee Activity Number: SNH-HMFA-02851-LMI-R1

Activity Category: Affordable Rental Housing

Project Number: S01RentHsgR1 Activity Title: KILMER HOMES PHASE II R1

Activity Status: Under Way

Project Title: Rental Housing

### Projected Start Date: 05/13/2013

#### National Objective: Low/Mod

#### Responsible Organization:

New Jersey Housing Mortgage Finance Agency

Benefit Type: Direct Benefit (Households)

Overall	Jan 1 thru Mar 31, 2015	To Date
Total Projected Budget from All Sources:	N/A	\$1,500,000.00
Total Budget:	\$0.00	\$1,500,000.00
Total Obligated:	\$0.00	\$1,500,000.00
Total Funds Drawdown	\$0.00	\$1,500,000.00
Program Funds Drawdown:	\$0.00	\$1,500,000.00
Program Income Drawdown:	\$0.00	\$0.00
Program Income Received:	\$0.00	\$0.00
Total Funds Expended:	\$0.00	\$1,500,000.00
New Jersey Housing Mortgage Finance Agency	\$0.00	\$1,500,000.00
Match Contributed:	\$0.00	\$0.00

**Projected End Date:** 

**Completed Activity Actual End Date:** 

05/12/2015

**Accomplishments Performance Measures** 

	This Report Period	Cumulative Actual Total / Expected	1
	Total	Total	
# of Properties		0	0/1
	This Report Period	Cumulative Actual Total / Expected	

	i nis Report Period	Cumulative A	ictual lotal / Expected
	Total		Total
# of Housing Units		0	0/15
# of Multifamily Units		0	0/15

#### **Beneficiaries Performance Measures**

	This Report Period			Cumulative Actual Total / Expected			d
	Low	Mod	Total	Low	Mod	Total Low	/Mod%
# of Households	0	0	0	0/15	0/0	0/15	0
# Renter Households	0	0	0	0/15	0/0	0/15	0

#### **Activity Description:**

15 LMI MULTI-FAMILY UNITS IN MIDDLESEX COUNTY.

#### **Location Description:**

EDISON TOWNSHIP, MIDDLESEX COUNTY.

#### **Activity Progress Narrative:**

Property completed drawing down their CDBG-DR SNH Funds in 2014. Construction is over 75% completed and is expected to be completed in 2015. The total project cost is funded through leveraging the CDBG-DR funds with tax credits and/or private financing.

Activity Location:				
Address	City	State	Zip	Status / Accept Visible on PDF?
No Activity Locations Found				
Other Funding Sources Bu Match Sources	dgeted - Detail		Д	mount
No Other Match Funding Sources For	und			
Other Funding Sources			Amou	int
No Other Funding Sources Found				

### https://drgr.hud.gov/DRGRWeb/qpr.do? url=report.do&submit=Landing& submit=View... 4/30/2015

#### **Activity Supporting Documents:**

Activity Supporting Documents: None

Grantee Activity Number: SNH-HMFA-02858-LMI-R1

Activity Category: Affordable Rental Housing

Project Number: S01RentHsgR1

Projected Start Date: 05/13/2013

National Objective: Low/Mod

Responsible Organization: New Jersey Housing Mortgage Finance Agency

Benefit Type: Direct Benefit (Households) Activity Title: OCEAN GREEN SENIOR APARTMENTS R1

Activity Status: Under Way

Project Title: Rental Housing

Projected End Date: 05/12/2015

**Completed Activity Actual End Date:** 

Overall	Jan 1 thru Mar 31, 2015	To Date
Total Projected Budget from All Sources:	N/A	\$500,000.00
Total Budget:	\$0.00	\$500,000.00
Total Obligated:	\$0.00	\$500,000.00
Total Funds Drawdown	\$0.00	\$500,000.00
Program Funds Drawdown:	\$0.00	\$500,000.00
Program Income Drawdown:	\$0.00	\$0.00
Program Income Received:	\$0.00	\$0.00
Total Funds Expended:	\$0.00	\$500,000.00
New Jersey Housing Mortgage Finance Agency	\$0.00	\$500,000.00
Match Contributed:	\$0.00	\$0.00

**Accomplishments Performance Measures** 

	This Report Period	Cumulative A	Actual Total / Expected
	Total		Total
# of Properties		0	0/1
	This Report Period	Cumulative A	Actual Total / Expected
	Total		Total
# of Housing Units		0	0/5
# of Multifamily Units		0	0/5

**Beneficiaries Performance Measures** 

	This Report Period			Cumulative Actual Total / Expected			
	Low	Mod	Total	Low	Mod	Total Low/	/Mod%
# of Households	0	0	0	0/5	0/0	0/5	0
# Renter Households	0	0	0	0/5	0/0	0/5	0

#### **Activity Description:**

5 LMI MULTI-FAMILY UNITS IN HUDSON COUNTY.

#### **Location Description:**

JERSEY CITY - HUDSON COUNTY.

#### **Activity Progress Narrative:**

Property has completed drawing down their CDBG-DR SNH funds. The property is still in construction and is expected to be completed in 2015. The total project cost is funded through leveraging the CDBG-DR Funds with tax credits and/or private financing.

Activity Location:				
Address	City	State	Zip	Status / Accept Visible
				on

https://drgr.hud.gov/DRGRWeb/qpr.do? url=report.do&submit=Landing& submit=View... 4/30/2015

PDF?

\$718,477.95

\$718,477.95

\$0.00

No Activity Locations Found

#### **Other Funding Sources Budgeted - Detail** Match Sources

No Other Match Funding Sources Found

#### **Other Funding Sources**

No Other Funding Sources Found

### **Activity Supporting Documents:**

Activity Supporting Documents: None

Amount

Amount

## Grantee Activity Number: SNH-HMFA-02888-LMI-R1

Activity Category: Affordable Rental Housing

**Project Number:** S01RentHsgR1

**Projected Start Date:** 05/13/2013

National Objective: Low/Mod

**Responsible Organization:** New Jersey Housing Mortgage Finance Agency

Benefit Type: Direct Be

Direct Benefit (Households)		
Overall	Jan 1 thru Mar 31, 2015	To Date
Total Projected Budget from All Sources:	N/A	\$718,477.95
Total Budget:	(\$118,275.05)	\$718,477.95
Total Obligated:	(\$118,275.05)	\$718,477.95
Total Funds Drawdown	\$192,705.97	\$718,477.95
Program Funds Drawdown:	\$192,705.97	\$718,477.95
Program Income Drawdown:	\$0.00	\$0.00
Program Income Received:	\$0.00	\$0.00

Activity Title: ALPHA DRIVE SUPPORTIVE HOUSING R1

**Completed Activity Actual End Date:** 

\$192,705.97

\$192,705.97

\$0.00

Activity Status: Under Way

Project Title: Rental Housing

05/12/2015

**Projected End Date:** 

Total Funds Expended: New Jersey Housing Mortgage Finance Agency Match Contributed:

#### Ancillary Activities

Responsible Organization	Activity Type	Project#	Activity#	Activity Title	PIA Name
New Jersey Housing Mortgage	Affordable Rental	S01RentHsgR2	SNH-HMFA-02888-	ALPHA DRIVE SUPPORTIVE	General
Finance Agency	Housing		LMI-R2	HOUSING R2	Account

#### **Accomplishments Performance Measures**

	This R	eport Perioc	1	Cumula	ative Actual	Total / Expec	ted
		Total			Tot	al	
# of Properties				0			0/1
	This R	eport Perioc	1	Cumula	ative Actual	Total / Expec	ted
		Total			Tot	al	
# of Housing Units				0			0/6
# of Multifamily Units				0			0/6
Beneficiaries Performance Measures							
	This Re	port Period		Cumulati	ve Actual To	otal / Expecte	d
	Low	Mod	Total	Low	Mod	Total Low/	/Mod%
# of Households	0	0	0	0/6	0/0	0/6	0

**To Date** \$175,812.02 \$175,812.02 \$175,812.02 \$175,812.02 \$175,812.02 \$0.00 \$0.00

\$175,812.02

\$175,812.02

\$0.00

\$175,812.02

\$175,812.02

\$0.00

# Renter Households	0	0	0	0/6	0/0	0/6	0

#### **Activity Description:**

6 LMI UNITS OF AFFORDABLE RENTAL HOUSING WITHIN ESSEX COUNTY.

#### **Location Description:**

ESSEX COUNTY

#### **Activity Progress Narrative:**

Property has been drawing down CDBG-DR Funds. Construction is over 55% completed and is expected to be completed in 2015. The total project cost is funded through leveraging the CDBGDR funds with tax credits and/or private financing.

#### **Activity Location:**

Address	City	State	Zip	Status / Accept Visible on PDF?
No Activity Locations Found				
Other Funding Sources Budg Match Sources	geted - Detail		A	mount
No Other Match Funding Sources Foun	d			
Other Funding Sources			Amou	nt
No Other Funding Sources Found				
Activity Supporting Docume Activity Supporting Documents: None	nts:			

Grantee Activity Number: SNH-HMFA-02893-LMI-R1	Activity Title: LANDIS AVENUE LMI R1
Activity Category: Affordable Rental Housing	Activity Status: Under Way
Project Number: S01RentHsgR1	Project Title: Rental Housing
Projected Start Date: 05/13/2013	Projected End Date: 05/12/2015
National Objective: Low/Mod	Completed Activity Actual End Date:
Responsible Organization: New Jersey Housing Mortgage Finance Agency	
Benefit Type: Direct Benefit (Households)	
Overall	Jan 1 thru Mar 31, 2015
Total Projected Budget from All Sources:	N/A
Total Budget:	(\$222,272.98)
Total Obligated:	(\$222,272.98)
Total Funds Drawdown	\$175,812.02
Program Funds Drawdown:	\$175,812.02
Program Income Drawdown:	\$0.00
Program Income Received:	\$0.00

#### Total Funds Expended:

New Jersey Housing Mortgage Finance Agency	
Match Contributed:	

#### Ancillary Activities

Responsible Organization	Activity Type	Project#	Activity#	Activity Title	PIA Name

New Jersey Housing Mortgage Finance Agency	Affordable Rental Housing	S01RentHsgR2	SNH-HMFA-02893-LMI- R2	LANDIS AVENUE LMI R2	General Account			
Accomplishments Performance Measures This Report Period Cumulative Actual Total / Expected								
# of Decembra		Tota	d.	Total				
# of Properties			0		0/1			

	This Report Period	Cumulative Actual Total / Expected		
	Total	Total		
# of Housing Units		0	0/4	
# of Singlefamily Units		0	0/4	

**Beneficiaries Performance Measures** 

This Report Period			Cumulati	Cumulative Actual Total / Expected			
Low	Mod	Total	Low	Mod	Total Low/	/Mod%	
0	0	0	0/4	0/0	0/4	0	
0	0	0	0/4	0/0	0/4	0	
			Low Mod Total	LowModTotalLow0000/4	Low         Mod         Total         Low         Mod           0         0         0         0/4         0/0	LowModTotalLowModTotal Low/0000/40/00/4	

#### **Activity Description:**

4 LMI UNITS OF AFFORDABLE RENTAL HOUSING IN ATLANTIC COUNTY.

#### **Location Description:**

Responsible Organization:

New Jersey Housing Mortgage Finance Agency

BUENA VISTA TOWNSHIP, ATLANTIC COUNTY.

#### **Activity Progress Narrative:**

Project financially closed on their CDBG-DR Funds in 2014. Property will be drawing down funds in the first quarter of 2015. Construction is over 70% completed and will continue through 2015. The total project cost is funded through leveraging the CDBG-DR Funds with tax credits and/or private financing.

Activity Location: Address	City	State	Zip	Status / Accept Visible on PDF?
No Activity Locations Found				
Other Funding Sources Bud Match Sources	lgeted - Detail		А	mount
No Other Match Funding Sources Fou	nd			
Other Funding Sources			Amou	nt
No Other Funding Sources Found				
Activity Supporting Docum Activity Supporting Documents: None	ents:			
Grantee Activity Number: SNH-HMFA-02895-LMI-R1		Activity Title: TENAFLY SUPPORTIVE HOUSING LMI R1		
Activity Category: Affordable Rental Housing		Activity Status: Under Way		
Project Number: S01RentHsgR1		Project Title: Rental Housing		
Projected Start Date: 05/13/2013		Projected End Date: 05/12/2015		
National Objective: Low/Mod		Completed Activity Actual End Date:		

https://drgr.hud.gov/DRGRWeb/qpr.do? url=report.do&submit=Landing& submit=View... 4/30/2015

Benefit Type: Direct Benefit (Households)

Overall	Jan 1 thru Mar 31, 2015	To Date
Total Projected Budget from All Sources:	N/A	\$139,589.97
Total Budget:	(\$360,410.03)	\$139,589.97
Total Obligated:	(\$360,410.03)	\$139,589.97
Total Funds Drawdown	\$0.00	\$139,589.97
Program Funds Drawdown:	\$0.00	\$139,589.97
Program Income Drawdown:	\$0.00	\$0.00
Program Income Received:	\$0.00	\$0.00
Total Funds Expended:	\$0.00	\$139,589.97
New Jersey Housing Mortgage Finance Agency	\$0.00	\$139,589.97
Match Contributed:	\$0.00	\$0.00

#### **Ancillary Activities**

Responsible Organization	Activity Type	Project#	Activity#	Activity Title	PIA Name
New Jersey Housing Mortgage	Affordable Rental	S01RentHsgR2	SNH-HMFA-02895-	TENAFLY SUPPORTIVE HOUSING	General
Finance Agency	Housing		LMI-R2	LMI R2	Account

#### **Accomplishments Performance Measures**

	This Report Period	Cumulative Actu	al Total / Expected
	Total	т	otal
# of Properties		0	0/1
	This Report Period	Cumulative Actu	al Total / Expected
	Total	т	otal
# of Housing Units		0	0/6
# of Multifamily Units		0	0/6

#### **Beneficiaries Performance Measures**

	This Report Period Cumulative					ve Actual Total / Expected		
	Low	Mod	Total	Low	Mod	Total Low/	/Mod%	
# of Households	0	0	0	0/6	0/0	0/6	0	
# Renter Households	0	0	0	0/6	0/0	0/6	0	

#### **Activity Description:**

6 LMI UNITS OF AFFORDABLE RENTAL HOUSING IN BERGEN COUNTY.

#### **Location Description:**

TENAFLY TOWNSHIP, BERGEN COUNTY.

#### Activity Progress Narrative:

Project financially closed and started to draw down their CDBG-DR funds in 2014. Construction will be continuing in 2015. The total project cost is funded through leveraging the CDBG-DR funds with tax credits and/or private financing.

Activity Location:				
Address	City	State	Zip	Status / Accept Visible on PDF?
No Activity Locations Found				
Other Funding Sources Bu Match Sources	dgeted - Detail		Д	mount
No Other Match Funding Sources For	und			
Other Funding Sources			Αποι	int
No Other Funding Sources Found				
Activity Supporting Docum	ients:			

Activity Supporting Documents:

None

## Grantee Activity Number: SNH-HMFA-02903-LMI-R1

Activity Category: Affordable Rental Housing

Project Number: S01RentHsgR1

**Projected Start Date:** 05/13/2013

National Objective: Low/Mod

**Responsible Organization:** New Jersey Housing Mortgage Finance Agency

Benefit Type: Direct Benefit (Households) Activity Title: FRANKIE'S HOME LMI R1

Activity Status: Under Way

Project Title: Rental Housing

#### **Projected End Date:** 05/12/2015

**Completed Activity Actual End Date:** 

Overall	Jan 1 thru Mar 31, 2015	To Date
Total Projected Budget from All Sources:	N/A	\$113,780.58
Total Budget:	(\$186,219.42)	\$113,780.58
Total Obligated:	(\$186,219.42)	\$113,780.58
Total Funds Drawdown	\$113,780.58	\$113,780.58
Program Funds Drawdown:	\$113,780.58	\$113,780.58
Program Income Drawdown:	\$0.00	\$0.00
Program Income Received:	\$0.00	\$0.00
Total Funds Expended:	\$113,780.58	\$113,780.58
New Jersey Housing Mortgage Finance Agency	\$113,780.58	\$113,780.58
Match Contributed:	\$0.00	\$0.00

#### **Ancillary Activities**

Responsible Organization	Activity Type	Project#	Activity#	Activity Title	PIA Name
New Jersey Housing Mortgage Finance	Affordable Rental	S01RentHsgR2	SNH-HMFA-02903-LMI-	FRANKIE'S HOME LMI	General
Agency	Housing		R2	R2	Account

#### **Accomplishments Performance Measures**

	This Report Period Total		Cumulative Actual Total / Expecte Total	d
# of Properties		0		0/1
	This Report Period		Cumulative Actual Total / Expecte	d
	Total		Total	
# of Housing Units		0		0/4
# of Singlefamily Units		0		0/4

Beneficiaries	Performance	Measures
---------------	-------------	----------

	This Re	eport Period		Cumulati	ve Actual To	tal / Expected		
	Low	Mod	Total	Low	Mod	Total Low/	/Mod%	
# of Households	0	0	0	0/4	0/0	0/4	0	
# Renter Households	0	0	0	0/4	0/0	0/4	0	

#### **Activity Description:**

4 LMI AFFORDABLE RENTAL HOUSING UNITS IN BERGEN COUNTY.

#### **Location Description:**

MAHWAH, BERGEN COUNTY.

#### **Activity Progress Narrative:**

Property financially closed on CDBG-DR funds in 2014 and is starting to draw down the funds in 2015. Construction will continue through most of 2015. The total project cost is funded through leveraging the CDBG-DR funds with tax credits and/or private financing.

Activity Location: Address	City	State	Zip	Status	/ Accept	on
No Activity Locations Found						PDF?
Other Funding Sources Budget Match Sources	ted - Detail		An	nount		
No Other Match Funding Sources Found						
Other Funding Sources			Amour	nt		
No Other Funding Sources Found						
Activity Supporting Document Activity Supporting Documents: None	s:					
Grantee Activity Number: SNH-HMFA-02931-LMI-R1		Activity Title: CRANFORD BENJAMIN HOMES LMI R1				
Activity Category: Affordable Rental Housing		Activity Status: Under Way				
Project Number: S01RentHsgR1		Project Title: Rental Housing				
Projected Start Date: 05/13/2013		Projected End Date: 05/12/2015				
National Objective: Low/Mod		Completed Activity Actual End Date:				
Responsible Organization: New Jersey Housing Mortgage Finance Age	ency					
Benefit Type: Direct Benefit (Households)						
Overall		Jan 1 thru Mar 31,	2015		1	o Date
Total Projected Budget from All Source	es:		N/A		\$664,	433.00
Total Budget:			\$0.00		\$664,	433.00
Total Obligated:		:	\$0.00		\$664,	433.00
Total Funds Drawdown		:	\$0.00		\$664,	433.00
Program Funds Drawdown:		:	\$0.00		\$664,	433.00
Program Income Drawdown:		:	\$0.00			\$0.00
Program Income Received:		:	\$0.00			\$0.00
Total Funds Expended:			\$0.00		\$664,	433.00
New Jersey Housing Mortgage Finan	ce Agency		\$0.00		\$664,	433.00
Match Contributed:		:	\$0.00			\$0.00

### Accomplishments Performance Measures

	This Report Period Total	C	Cumulative Actual Total / Expected Total	
# of Properties		3	3/	1
	This Report Period	c	Cumulative Actual Total / Expected	
	Total		Total	
# of Housing Units		3	3/	3
# of Multifamily Units		3	3/	3
Beneficiaries Performance Measures				

	This R	eport Period	1	Cumulati	ve Actual To	otal / Expecte	tal / Expected		
	Low	Mod	Total	Low	Mod	Total Low	/Mod%		
# of Households	3	0	3	3/3	0/0	3/3	100		
# Renter Households	3	0	3	3/3	0/0	3/3	100		

#### **Cumulative Race Total**

	This Report Period						Cumulative Actual Total					
		Owner		Renter	Tot	al Households		Owner Renter Total Ho			al Households	
Direct Benefit (Households)		Hispanic/Latino	Total	Hispanic/Latino	Total	Hispanic/Latino	Total	Hispanic/Latino	Total	Hispanic/Latino	Total	Hispanic/Latino
White	0	0	1	1	1	1	0	0	1	1	1	1
Black/African American	0	0	1	0	1	0	0	0	1	0	1	0
Asian	0	0	1	1	1	1	0	0	1	1	1	1
Households Female	0		2		2		0		2		2	

#### **Activity Description:**

3 LMI UNITS OF AFFORDABLE RENTAL HOUSING IN UNION COUNTY.

#### **Location Description:**

PLAINFIELD CITY, UNION COUNTY.

#### **Activity Progress Narrative:**

Property had finished drawing down CDBG-DR funds in the third quarter of 2014. The construction was completed in the fourth quarter of 2014. The property is fully rented up to Special Needs Residents.

Activity Location: Address	City	State	Zip	Status / Accept	Visible on PDF?
116-117 Benjamin Street	Cranford	New Jersey	7016	Not Validated / N	Yes
116 Benjamin St	Cranford	New Jersey	07016	Match / N	Yes
Other Funding Sources Budg Match Sources	eted - Detail		А	mount	
No Other Match Funding Sources Found					
Other Funding Sources		Amount			
No Other Funding Sources Found					
Activity Supporting Documer Activity Supporting Documents: None	its:				

Grantee Activity Number: SNH-HMFA-02953-LMI-R1

Activity Category: Affordable Rental Housing

Project Number: S01RentHsgR1

Projected Start Date: 05/13/2013

National Objective: Low/Mod

Responsible Organization: New Jersey Housing Mortgage Finance Agency

Benefit Type: Direct Benefit (Households)

#### Overall

Total Projected Budget from All Sources: Total Budget: Total Obligated: Total Funds Drawdown Program Funds Drawdown: Activity Title: SHERMAN AVE SUPPORTIVE HOUSING LMI R1

Activity Status: Under Way

Project Title: Rental Housing

Projected End Date: 05/12/2015

**Completed Activity Actual End Date:** 

Jan 1 thru Mar 31, 2015	To Date		
N/A	\$415,071.00		
\$0.00	\$415,071.00		
\$0.00	\$415,071.00		
\$0.00	\$415,071.00		
\$0.00	\$415,071.00		

Program Income Drawdown:	\$0.00	\$0.00
Program Income Received:	\$0.00	\$0.00
Total Funds Expended:	\$0.00	\$415,071.00
New Jersey Housing Mortgage Finance Agency	\$0.00	\$415,071.00
Match Contributed:	\$0.00	\$0.00

#### **Accomplishments Performance Measures**

Accomptionnents i erformance reasures	This Report Period Total	Cumulative Actual Total / Expected Total
# of Properties		0 0/1
	This Report Period	Cumulative Actual Total / Expected
	Total	Total
# of Housing Units		0 0/1
# of Multifamily Units		0 0/1
Beneficiaries Performance Measures		
	This Report Period	Cumulative Actual Total / Expected
	Laura Maria Takal	Laure Maria Tabal Laure (Maria0)

	Low	Mod	Total	Low	Mod	Total Low	/Mod%
# of Households	0	0	0	0/1	0/0	0/1	0
# Renter Households	0	0	0	0/1	0/0	0/1	0

#### **Activity Description:**

1 LMI UNIT OF AFFORDABLE RENTAL HOUSING IN BERGEN COUNTY.

# **Location Description:**

GARFIELD, BERGEN COUNTY.

#### **Activity Progress Narrative:**

Property finished drawing down their CDBG-DR funds in the fourth quarter of 2014. The property is under construction and is approximately 99% completed. It is expected to be completed in 2015. The total project cost is funded through leveraging the CDBG-DR funds with tax credits and/or private financing.

Activity Location:				
Address	City	State	Zip	Status / Accept Visible on PDF?
No Activity Locations Found				
Other Funding Sources Bu Match Sources	ıdgeted - Detail		A	mount
No Other Match Funding Sources Fo	bund			
Other Funding Sources			Αποι	int
No Other Funding Sources Found				
Activity Supporting Docur	nents:			

Activity Supporting Documents: None

Grantee Activity Number: SNH-HMFA-02969-LMI-R1

Activity Category: Affordable Rental Housing

Project Number: S01RentHsgR1

Projected Start Date: 05/13/2013

National Objective:

Activity Title: CHURCH STREET SUPPORTIVE HOUSING LMI R1

Activity Status: Under Way

Project Title: Rental Housing

Projected End Date: 05/12/2015

Status / Accept Visible

Amount

on PDF?

#### Low/Mod

Responsible Organization: New Jersey Housing Mortgage Finance Agency

Benefit Type: Direct Benefit (Households)

Overall	Jan 1 thru Mar 31, 2015	To Date
Total Projected Budget from All Sources:	N/A	\$227,635.64
Total Budget:	(\$301,332.36)	\$227,635.64
Total Obligated:	(\$301,332.36)	\$227,635.64
Total Funds Drawdown	\$227,635.64	\$227,635.64
Program Funds Drawdown:	\$227,635.64	\$227,635.64
Program Income Drawdown:	\$0.00	\$0.00
Program Income Received:	\$0.00	\$0.00
Total Funds Expended:	\$227,635.64	\$227,635.64
New Jersey Housing Mortgage Finance Agency	\$227,635.64	\$227,635.64
Match Contributed:	\$0.00	\$0.00

# Ancillary Activities

Responsible Organization	Activity Type	Project#	Activity#	Activity Title	PIA Name
New Jersey Housing Mortgage	Affordable Rental	S01RentHsgR2	SNH-HMFA-02969-	CHURCH STREET SUPPORTIVE	General
Finance Agency	Housing		LMI-R2	HOUSING LMI R2	Account

# **Accomplishments Performance Measures**

	This Report Period C		Cumulative Actual Total / Expected	
	Total		Total	
# of Properties		0		0/1
	This Report Period		Cumulative Actual Total / Expected	d
	Total		Total	
# of Housing Units		0		0/4
# of Singlefamily Units		0		0/4

# **Beneficiaries Performance Measures**

	This Report Period			Cumulative Actual Total / Expected			
	Low	Mod	Total	Low	Mod	Total Low/Mod%	
# of Households	0	0	0	0/4	0/0	0/4	0
# Renter Households	0	0	0	0/4	0/0	0/4	0

# **Activity Description:**

4 LMI UNITS OF AFFORDABLE RENTAL HOUSING IN BERGEN COUNTY.

# **Location Description:**

MAHWAH, BERGEN COUNTY.

# **Activity Progress Narrative:**

This project financially closed on their CDBG-DR Funds in the first quarter of 2015. This property is also being funded through Department of Developmental Disabilities. Construction should be completed in 2015.

Activity Location: Address	City	State	Zip	Statu
No Activity Locations Found				
Other Funding Sources Budg Match Sources	jeted - Detail		A	mount
No Other Match Funding Sources Found	1			

#### **Other Funding Sources**

No Other Funding Sources Found

# **Activity Supporting Documents:**

Activity Supporting Documents: None

Grantee Activity Number: SNH-HMFA-02974-LMI-R1

Activity Category: Affordable Rental Housing

Project Number: S01RentHsgR1

Projected Start Date: 05/13/2013

National Objective: Low/Mod

Responsible Organization: New Jersey Housing Mortgage Finance Agency

Benefit Type: Direct Benefit (Households) Activity Title: PASCACK ROAD LMI R1

Activity Status: Under Way

Project Title: Rental Housing

Projected End Date: 05/12/2015

**Completed Activity Actual End Date:** 

Overall	Jan 1 thru Mar 31, 2015	To Date
Total Projected Budget from All Sources:	N/A	\$360,204.14
Total Budget:	(\$55,228.86)	\$360,204.14
Total Obligated:	(\$55,228.86)	\$360,204.14
Total Funds Drawdown	\$107,943.54	\$360,204.14
Program Funds Drawdown:	\$107,943.54	\$360,204.14
Program Income Drawdown:	\$0.00	\$0.00
Program Income Received:	\$0.00	\$0.00
Total Funds Expended:	\$107,943.54	\$360,204.14
New Jersey Housing Mortgage Finance Agency	\$107,943.54	\$360,204.14
Match Contributed:	\$0.00	\$0.00

#### Ancillary Activities

Responsible Organization	Activity Type	Project#	Activity#	Activity Title	PIA Name
New Jersey Housing Mortgage Finance	Affordable Rental	S01RentHsgR2	SNH-HMFA-02974-LMI-	PASCACK ROAD LMI	General
Agency	Housing		R2	R2	Account

Accomplishments Performance Measures						
	This R	eport Period		Cumu	lative Actual	Total / Expected
		Total			Tot	al
# of Properties				0		0/1
	This R	eport Period		Cumu	lative Actual	Total / Expected
		Total			Tot	al
# of Housing Units				0		0/4
# of Singlefamily Units				0		0/4
Beneficiaries Performance Measures						
	This Re	port Period		Cumula	tive Actual T	otal / Expected
	Low	Mod	Total	Low	Mod	Total Low/Mod%

	This Report Period			Cumulative Actual Total / Expected			
	Low	Mod	Total	Low	Mod	Total Low	/Mod%
# of Households	0	0	0	0/4	0/0	0/4	0
# Renter Households	0	0	0	0/4	0/0	0/4	0

# **Activity Description:**

4 LMI UNITS OF AFFORDABLE RENTAL HOUSING IN BERGEN COUNTY.

# **Location Description:**

BERGEN COUNTY

# **Activity Progress Narrative:**

Project began drawing down on their CDBG-DR Funds in the last quarter of 2014. Construction is approximately 70% completed and is expected to be completed in 2015. The total project cost is funded through leveraging the CDBG-DR funds with tax credits and/or private financing.

Activity Location: Address	City	State	Zip	Status / Accept Visible on PDF?
No Activity Locations Found				
Other Funding Sources Budgete Match Sources	d - Detail		A	Imount
No Other Match Funding Sources Found				
Other Funding Sources No Other Funding Sources Found			Amou	int
Activity Supporting Documents: Activity Supporting Documents: None				

Grantee Activity Number: SNH-HMFA-DEL-R1	Activity Title: HMFA DELIVERY COST	
Activity Category: Affordable Rental Housing	Activity Status: Under Way	
Project Number: S01RentHsgR1	Project Title: Rental Housing	
Projected Start Date: 05/13/2013	Projected End Date: 05/12/2015	
National Objective: Low/Mod	Completed Activity Actual End Date:	
Responsible Organization: New Jersey Housing Mortgage Finance Agency		
Benefit Type: Direct Benefit (Households)		
Overall	Jan 1 thru Mar 31, 2015	To Date
Total Projected Budget from All Sources:	N/A	\$447,348.89
Fotal Budget:	(\$670,918.02)	\$447,348.89
otal Obligated:	(\$670,918.02)	\$403,246.98
otal Funds Drawdown	\$44,101.91	\$447,348.89
Program Funds Drawdown:	\$44,101.91	\$447,348.89
Program Income Drawdown:	\$0.00	\$0.00
Program Income Received:	\$0.00	\$0.00
	\$46,488.42	\$447,348.89
-	\$10,10011 <u>2</u>	
Total Funds Expended: New Jersey Housing Mortgage Finance Agency Match Contributed:	\$46,488.42	\$447,348.89

	This Report Period	Cumulati	ve Actual Total / Expected	
	Total		Total	
# of Housing Units		0	0/0	
# of Multifamily Units		0	0/0	
Beneficiaries Performance Measures				
	This Depart Deried	Cumulativa	Actual Total / Expected	

This Report Period			Cumulative Actual Total / Expected			
Low	Mod	Total	Low	Mod	Total Low	/Mod%
0	0	0	0/0	0/0	0/0	0
0	0	0	0/0	0/0	0/0	0
	Low 0	Low Mod 0 0	0 0 0	Low         Mod         Total         Low           0         0         0         0/0	Low         Mod         Total         Low         Mod           0         0         0         0/0         0/0	LowModTotalLowModTotal Low,0000/00/00/0

# **Activity Description:**

delivery cost associated with the special needs housing program.

### **Location Description:**

9 counties

## **Activity Progress Narrative:**

Program Delivery for the Special Needs properties include expenses such as legal notices and translation services.

Activity Location: Address No Activity Locations Found	City	State	Zip	Status / Accept Visible on PDF?
Other Funding Sources Budgeted - De Match Sources No Other Match Funding Sources Found	atail		An	nount
Other Funding Sources No Other Funding Sources Found			Amoun	t
Activity Supporting Documents: Activity Supporting Documents: None				

#### Grantee Activity Number: SNH-HMFA-LMI-R1

Activity Category: Construction of new housing

Project Number: S01RentHsgR1

# Projected Start Date: 07/01/2013

National Objective: Low/Mod

#### Responsible Organization: New Jersey Housing Mortgage Finance Agency

Benefit Type: Direct Benefit (Households)

# Activity Title: SPECIAL NEEDS HOUSING HMFA LMI R1

Activity Status: Under Way

Project Title: Rental Housing

Projected End Date: 06/30/2015

**Completed Activity Actual End Date:** 

Overall	Jan 1 thru Mar 31, 2015	To Date
Total Projected Budget from All Sources:	N/A	\$0.00
Total Budget:	(\$6,281.09)	\$0.00
Total Obligated:	(\$6,281.09)	\$44,101.91
Total Funds Drawdown	\$0.00	\$0.00
Program Funds Drawdown:	\$0.00	\$0.00
Program Income Drawdown:	\$0.00	\$0.00
Program Income Received:	\$0.00	\$0.00
Total Funds Expended:	\$0.00	\$0.00
New Jersey Housing Mortgage Finance Agency	\$0.00	\$0.00
Match Contributed:	\$0.00	\$0.00

Accomplishments Performance Measures			
	This Report Period	Cumulative Actu	al Total / Expected
	Total	т	otal
# of Housing Units		0	0/20
# of Multifamily Units		0	0/20

**Beneficiaries Performance Measures** 

	This Report Period			Cumulative Actual Total / Expected			
	Low	Mod	Total	Low	Mod	Total Low/	/Mod%
# of Households	0	0	0	0/20	0/3	0/23	0
# Renter Households	0	0	0	0/20	0/3	0/23	0

#### **Activity Description:**

Funding will be dedicated to the construction of quality, permanent supportive housing throughout New Jersey to expand housing options for the special needs population. (LMI)

#### **Location Description:**

NJ

# **Activity Progress Narrative:**

All activity for SNH-LMI is allocated to the properties directly or is considered program delivery expenses. As project awards are signed, each project is established as an individual activity. The budget is then removed from this general category, to shift to the specific activity.

Activity Location: Address	City	State	Zip	Status / Accept Visible on PDF?
No Activity Locations Found				
Other Funding Sources Bug Match Sources	dgeted - Detail		A	Imount
No Other Match Funding Sources For	ind			
Other Funding Sources			Amou	int
No Other Funding Sources Found				
Activity Supporting Docum	ents:			

#### Activity Supporting Documents:

Activity Supporting Documents: None

Projected Start Date:	
Project Number: S01RentHsgR1	
Activity Category: Rehabilitation/reconstruction of residential structures	, I
Grantee Activity Number: SRP-DCA-LMI-R1	1

Projected Start Date: 05/13/2013

National Objective: Low/Mod

Responsible Organization: New Jersey Department of Community Affairs

Benefit Type: Direct Benefit (Households)

Activity Title:	
SMALL RENTAL PROPERTIES DCA LMI MF F	1

Activity Status: Under Way

Project Title: Rental Housing

Projected End Date: 05/12/2015

Overall	Jan 1 thru Mar 31, 2015	To Date
Total Projected Budget from All Sources:	N/A	\$25,767,242.12
Total Budget:	\$0.00	\$25,767,242.12
Total Obligated:	\$0.00	\$35,000,000.00
Total Funds Drawdown	\$2,449,895.51	\$25,767,242.12
Program Funds Drawdown:	\$2,449,895.51	\$25,767,242.12
Program Income Drawdown:	\$0.00	\$0.00
Program Income Received:	\$0.00	\$0.00
Total Funds Expended:	\$2,163,621.02	\$25,767,242.12
New Jersey Department of Community Affairs	\$2,163,621.02	\$25,767,242.12
Match Contributed:	\$0.00	\$0.00

## **Accomplishments Performance Measures**

	This Report Period	Cumulative Actual Total / Expected
	Total	Total
# of Properties	35	49/39
# of Substantially Rehabilitated Units	10	13/9
# of Elevated Structures	10	15/16

	This Report Period Total	Cumulative Actual Total / Expected Total	
# of Housing Units	4	40 59/61	
# of Singlefamily Units	2	40 59/61	

# **Beneficiaries Performance Measures**

	This Report Period         Cumulative Actual Total / Expected           Low         Mod         Total         Low         Mod         Total Low/Mod%           16         4         20         33/55         6/6         39/61         100							
	Low	Mod	Total	Low	Mod	Total Low/Mod%		
# of Households	16	4	20	33/55	6/6	39/61	100	
# Renter Households	16	4	20	33/55	6/6	39/61	100	

# **Cumulative Race Total**

			1	This Report Perio	d	Cumulative Actual Total						
		Owner	vner Renter Total Households					Owner		Renter	Tot	al Households
Direct Benefit (Households)		Hispanic/Latino	Total	Hispanic/Latino	Total	Hispanic/Latino	Total	Hispanic/Latino	Total	Hispanic/Latino	Total	Hispanic/Latino
White	0	0	8	0	8	0	0	0	18	0	18	0
Black/African American	0	0	3	0	3	0	0	0	3	0	3	0
Asian	0	0	2	2	2	2	0	0	2	2	2	2
Other multi- racial	0	0	0	0	0	0	0	0	7	0	7	0
Households Female	0		4		4		0		6		6	
Unknown	0	0	7	0	7	0	0	0	9	0	9	0

# **Activity Description:**

The fund will provide zero interest forgivable loans to existing and new owners of rental properties with 1 to 25 units requiring significant rehabilitation. This program will produce additional rental units in areas facing severe shortages. (limited to 1-4 units) (LMI) (SF) Round 1 05/13/13-05/12/15

# **Location Description:**

Counties: Atlantic, Bergen, Cape May, Essex, Hudson, Middlesex, Monmouth, Ocean, and Union

#### **Activity Progress Narrative:**

Implementation of the Landlord Rental Repair Program (LRRP) is progressing well, as indicated by the performance metrics. During the quarter, 35 applicants, consisting of 40 units, completed the construction phase. At present, 20 of the completed units are occupied. Additional notable outcomes are provided below.

Workable Applications	632 (906 Units)
DCA Grant Signing Docs Completed	366 (485 Units)

Grants Approved \$23,349,174.61

LRRP - DEP has 42 environmental reviews underway, and has cleared 78 properties in the quarter.

Activity Location: Address	City	State	Zip	Status / Accept Visible on PDF?
No Activity Locations Found				
Other Funding Sources Budge Match Sources	eted - Detail		A	mount
No Other Match Funding Sources Found				
Other Funding Sources			Amou	int
No Other Funding Sources Found				

# **Activity Supporting Documents:**

Activity Supporting Documents: None

Project # / Project Title: S01RentHsgR2 / Rental Housing

# Grantee Activity Number: INCLL-DCA-LMI-R2

Activity Category: Affordable Rental Housing

Project Number: S01RentHsgR2

Projected Start Date: 07/29/2014

National Objective: Low/Mod

Responsible Organization: New Jersey Department of Community Affairs

Benefit Type: Direct Benefit (Households)

Activity Title: INCENTIVES FOR LANDLORDS LMI R2

Activity Status: Under Way

**Project Title:** Rental Housing

Projected End Date: 07/28/2016

**Completed Activity Actual End Date:** 

Overall	Jan 1 thru Mar 31, 2015	To Date
Total Projected Budget from All Sources:	N/A	\$2,024,915.00
Total Budget:	\$2,024,915.00	\$2,024,915.00
Total Obligated:	\$2,024,915.00	\$2,024,915.00
Total Funds Drawdown	\$388,421.90	\$388,421.90
Program Funds Drawdown:	\$388,421.90	\$388,421.90
Program Income Drawdown:	\$0.00	\$0.00
Program Income Received:	\$0.00	\$0.00
Total Funds Expended:	\$414,181.66	\$414,181.66
New Jersey Department of Community Affairs	\$414,181.66	\$414,181.66
Match Contributed:	\$0.00	\$0.00

**Accomplishments Performance Measures** 

	This Report Period		Cumulative Actual Total / Expected
	Total		Total
# of Properties		22	22/220
	This Report Period		Cumulative Actual Total / Expected
	Total		Total
# of Housing Units		22	22/220
# of Singlefamily Units		22	22/220

# **Beneficiaries Performance Measures**

	This Re	port Period		Cumulati	ve Actual T	otal / Expect	ed	
	Low	Mod	Total	Low	Mod	Total Low/Mod%		
# of Households	19	3	22	19/220	3/0	22/220	100	
# Renter Households	19	3	22	19/220	3/0	22/220	100	

# **Cumulative Race Total**

			٦	his Report Perio	d	Cumulative Actual Total						
		Owner		Renter	Tot	al Households		Owner Renter Total Households				al Households
Direct Benefit (Households)		Hispanic/Latino	Total	Hispanic/Latino	Total	Hispanic/Latino	Total	Hispanic/Latino	Total	Hispanic/Latino	Total	Hispanic/Latino
White	0	0	13	5	13	5	0	0	13	5	13	5
Black/African American	0	0	8	3	8	3	0	0	8	3	8	3
American Indian/Alaskan Native	0	0	1	0	1	0	0	0	1	0	1	0
Households	0		0		0		0		0		0	

Female	1		I		I				

#### **Activity Description:**

Superstorm Sandy significantly reduced rental stock in New Jersey, placing upward pressure on rental prices and making rental housing less affordable. This program supports the needs of displaced LMI households by making rental housing more affordable. Incentive payments will be provided to qualified rental property owners to subsidize the cost of rents.

#### **Location Description:**

Counties: Atlantic, Bergen, Cape May, Essex, Hudson, Middlesex, Monmouth, Ocean, and Union.

#### **Activity Progress Narrative:**

To date, there are 91 grants totaling 576 units (approximately \$13.71 million); 438 households have been lease up and 7 applications totaling 40 additional units are under staff review (approximately \$700,000).

Activity Location:					
Address	City	State	Zip	Status / Accept	Visible on
					PDF?
368 Wainwright Street Apt# 1L	Newark	New Jersey	7112	Not Validated / N	Yes
368 Wainwright Street Apt#1 R	Newark	New Jersey	7112	Not Validated / N	Yes
1009 W. White Horse Pike	Galloway	New Jersey	8215	Not Validated / N	Yes
368 Wainwright Street Apt#2 R	Newark	New Jersey	7112	Not Validated / N	Yes
649 S 18th Street 2nd Floor	Newark	New Jersey	7103	Not Validated / N	Yes
649 S 18th Street 3rd Floor	Newark	New Jersey	7103	Not Validated / N	Yes
37 N. Massachusetts Ave Apt 3	Atlantic City	New Jersey	8401	Not Validated / N	Yes
17 Warren St. Apt. #2	Newark	New Jersey	7102	Not Validated / N	Yes
121 Dewey Steet	Newark	New Jersey	7112	Not Validated / N	Yes
348 Florence Ave. 2nd Fl.	Hillside	New Jersey	7205	Not Validated / N	Yes
37 N. Massachusetts Ave Apt 2	Atlantic City	New Jersey	8401	Not Validated / N	Yes
37 N. Massachusetts Ave Apt 1	Atlantic City	New Jersey	8401	Not Validated / N	Yes
121 Dewey Street	Newark	New Jersey	7112	Not Validated / N	Yes
17 Warren St. Apt #2	Newark	New Jersey	7102	Not Validated / N	Yes

# **Other Funding Sources Budgeted - Detail**

Match Sources

No Other Match Funding Sources Found

#### **Other Funding Sources**

No Other Funding Sources Found

#### **Activity Supporting Documents:**

Activity Supporting Documents: None

#### Grantee Activity Number: LMF-HMFA-02508-LMI-R2

Activity Category: Affordable Rental Housing

Project Number: S01RentHsgR2

Projected Start Date: 07/29/2014

National Objective: Low/Mod

Responsible Organization: New Jersey Housing Mortgage Finance Agency

Benefit Type: Direct Benefit (Households)

#### Overall

Total Projected Budget from All Sources: Total Budget: Activity Title: GREEN HERON POINT LMI R2

Activity Status: Under Way

Project Title: Rental Housing

Projected End Date: 07/28/2016

**Completed Activity Actual End Date:** 

Jan 1 thru Mar 31, 2015 N/A \$2,501,997.30

**To Date** \$2,501,997.30 \$2,501,997.30

https://drgr.hud.gov/DRGRWeb/qpr.do? url=report.do&submit=Landing& submit=View... 4/30/2015

Amount

Amount

# Disaster Recovery Grant Reporting System (DRGR)

0/56

Total Obligated:	\$2,501,997.30	\$2,501,997.30
Total Funds Drawdown	\$543,839.40	\$543,839.40
Program Funds Drawdown:	\$543,839.40	\$543,839.40
Program Income Drawdown:	\$0.00	\$0.00
Program Income Received:	\$0.00	\$0.00
Total Funds Expended:	\$543,839.40	\$543,839.40
New Jersey Housing Mortgage Finance Agency	\$543,839.40	\$543,839.40
Match Contributed:	\$0.00	\$0.00

**Accomplishments Performance Measures** 

	This Report Period Total		Cumulative Actual Total / Expected Total
# of Properties		0	0/1
	This Report Period		Cumulative Actual Total / Expected
	Total		Total
# of Housing Units		0	0/56

0

# of Multifamily Units

**Beneficiaries Performance Measures** 

	This Report Period			Cumulati	umulative Actual Total / Expected			
	Low	Mod	Total	Low	Mod	Total Low/Mod%		
# of Households	0	0	0	0/56	0/0	0/56	0	
# Renter Households	0	0	0	0/56	0/0	0/56	0	

# **Activity Description:**

80 LMI UNITS OF AFFORDABLE RENTAL HOUSING IN CAPE MAY COUNTY.

# **Location Description:**

MIDDLE TOWNSHIP, CAPE MAY COUNTY.

#### **Activity Progress Narrative:**

Project financially closed and started to draw down on their CDBG-DR Funds in the first quarter of 2015. Construction is over 23% completed, and is expected to continue through 2015. The total project cost is funded through leveraging the CDBG-DR Funds with tax credits and/or private financing.

Activity Location:				
Address	City	State	Zip	Status / Accept Visible on PDF?
No Activity Locations Found				
Other Funding Sources Bu Match Sources	udgeted - Detail		A	mount
No Other Match Funding Sources Fo	bund			
Other Funding Sources			Amou	int
No Other Funding Sources Found				
Activity Supporting Docur Activity Supporting Documents: None				

Grantee Activity Number: LMF-HMFA-02589-LMI-R2

Activity Category: Affordable Rental Housing

Project Number: S01RentHsgR2 Activity Title: GLENNVIEW TOWNHOUSES PHASE II LMI R2

Activity Status: Under Way

Project Title: Rental Housing

# Projected Start Date: 07/29/2014

#### National Objective: Low/Mod

Responsible Organization: New Jersey Housing Mortgage Finance Agency

#### Benefit Type: Direct Benefit (Households)

Overall	Jan 1 thru Mar 31, 2015	To Date
Total Projected Budget from All Sources:	N/A	\$1,500,000.00
Total Budget:	\$1,500,000.00	\$1,500,000.00
Total Obligated:	\$1,500,000.00	\$1,500,000.00
Total Funds Drawdown	\$1,042,433.21	\$1,042,433.21
Program Funds Drawdown:	\$1,042,433.21	\$1,042,433.21
Program Income Drawdown:	\$0.00	\$0.00
Program Income Received:	\$0.00	\$0.00
Total Funds Expended:	\$1,042,433.21	\$1,042,433.21
New Jersey Housing Mortgage Finance Agency	\$1,042,433.21	\$1,042,433.21
Match Contributed:	\$0.00	\$0.00

**Projected End Date:** 

**Completed Activity Actual End Date:** 

07/28/2016

**Accomplishments Performance Measures** 

	This Report Period Cu Total		Cumulative Actual Total / Expected		
			Total		
# of Properties		0		0/1	
	This Report Period		Cumulative Actual Total / Expected		
	Total		Total		
# of Housing Units		0	(	0/76	
# of Multifamily Units		0	(	0/76	
-	Total		(		

# **Beneficiaries Performance Measures**

This Report Period			Cumulative Actual Total / Expected				
· · · · · · · · · · · · · · · · · · ·				Low Mod Total Low/M			
0	0	0	0/76	0/0	0/76	0	
0	0	0	0/76	0/0	0/76	0	
			This Report PeriodLowModTotal000000	Low Mod Total Low 0 0 0 0/76	Low         Mod         Total         Low         Mod           0         0         0         0/76         0/0	Low         Mod         Total         Low         Mod         Total Low,           0         0         0         0/76         0/0         0/76	

# **Activity Description:**

76 LMI UNITS OF AFFORDABLE RENTAL HOUSING IN HUDSON COUNTY.

## **Location Description:**

JERSEY CITY, HUDSON COUNTY.

## **Activity Progress Narrative:**

Property financially closed on the CDBG-DR Mortgage at the end of 2014. Project began to draw down funds in the first quarter of 2015. Construction is over 3% completed and will continue through 2015. The total project cost is funded through leveraging the CDBG-DR funds with tax credits and/or private financing.

Activity Location:				
Address	City	State	Zip	Status / Accept Visible on PDF?
No Activity Locations Found				
Other Funding Sources Budgeted - Detail Match Sources			А	mount
No Other Match Funding Sources Fo	bund			
Other Funding Sources			Amou	int
No Other Funding Sources Found				

# **Activity Supporting Documents:**

Activity Supporting Documents: None

Grantee Activity Number: LMF-HMFA-02599-LMI-R2

Activity Category: Affordable Rental Housing

Project Number: S01RentHsgR2

Projected Start Date: 07/29/2014

National Objective: Low/Mod

Responsible Organization: New Jersey Housing Mortgage Finance Agency

Benefit Type: Direct Benefit (Households) Activity Title: WILLOWS AT WARETOWN LMI R2

Activity Status: Under Way

Project Title: Rental Housing

Projected End Date: 07/28/2016

**Completed Activity Actual End Date:** 

Overall	Jan 1 thru Mar 31, 2015	To Date
Total Projected Budget from All Sources:	N/A	\$1,500,000.00
Total Budget:	\$1,500,000.00	\$1,500,000.00
Total Obligated:	\$1,500,000.00	\$1,500,000.00
Total Funds Drawdown	\$1,131,225.69	\$1,131,225.69
Program Funds Drawdown:	\$1,131,225.69	\$1,131,225.69
Program Income Drawdown:	\$0.00	\$0.00
Program Income Received:	\$0.00	\$0.00
Total Funds Expended:	\$1,131,225.69	\$1,131,225.69
New Jersey Housing Mortgage Finance Agency	\$1,131,225.69	\$1,131,225.69
Match Contributed:	\$0.00	\$0.00

**Accomplishments Performance Measures** 

	This Report Period C Total		Cumulative Actual Total / Expected		
			Total		
# of Properties		0		0/1	
	This Report Period		Cumulative Actual Total / Expected		
	Total		Total		
# of Housing Units		0	(	0/58	
# of Multifamily Units		0	(	0/58	

**Beneficiaries Performance Measures** 

	This Report Period			Cumulative Actual Total / Expected			
	Low	Mod	Total	Low	Mod	Total Low/Mod%	
# of Households	0	0	0	0/58	0/0	0/58	0
# Renter Households	0	0	0	0/58	0/0	0/58	0

# **Activity Description:**

58 LMI UNITS OF AFFORDABLE RENTAL HOUSING IN HUDSON COUNTY.

#### **Location Description:**

OCEAN TOWNSHIP, OCEAN COUNTY.

# **Activity Progress Narrative:**

The property started to draw down their funds in the third quarter of 2014. Construction is over 51% completed and is expected to continue until the end of 2015. The total project cost is funded through leveraging the CDBG-DR Funds with tax credits and/or private financing.

Activity Location:				
Address	City	State	Zip	Status / Accept Visible
				on

https://drgr.hud.gov/DRGRWeb/qpr.do? url=report.do&submit=Landing& submit=View... 4/30/2015

No Activity Locations Found

# **Other Funding Sources Budgeted - Detail** Match Sources

No Other Match Funding Sources Found

#### **Other Funding Sources**

No Other Funding Sources Found

# **Activity Supporting Documents:**

Activity Supporting Documents: None

Grantee Activity Number: LMF-HMFA-02683-LMI-R2

Activity Category: Affordable Rental Housing

Project Number: S01RentHsgR2

**Projected Start Date:** 07/29/2014

National Objective: Low/Mod

**Responsible Organization:** New Jersey Housing Mortgage Finance Agency

Benefit Type: Direct Benefit (Households)

Overall	Jan 1 thru Mar 31, 2015	To Date
Total Projected Budget from All Sources:	N/A	\$1,883,654.38
Total Budget:	\$1,883,654.38	\$1,883,654.38
Total Obligated:	\$1,883,654.38	\$1,883,654.38
Total Funds Drawdown	\$0.00	\$0.00
Program Funds Drawdown:	\$0.00	\$0.00
Program Income Drawdown:	\$0.00	\$0.00
Program Income Received:	\$0.00	\$0.00
Total Funds Expended:	\$0.00	\$0.00
New Jersey Housing Mortgage Finance Agency	\$0.00	\$0.00
Match Contributed:	\$0.00	\$0.00

# **Accomplishments Performance Measures**

	This R	leport Period		Cumul	ative Actual	Total / Expected
		Total			Tot	al
# of Properties				0		0/1
	This P	leport Period		Cumul	ative Actual	Total / Expected
	1113 1		•	Cullur		1 1 1 1 1 1 1 1 1 1 1 1 1 1 1 1 1 1 1
		Total			Tot	ai
# of Housing Units				0		0/32
# of Multifamily Units				0		0/32
Beneficiaries Performance Measures						
	This Re	eport Period		Cumulati	ve Actual To	otal / Expected
	Low	Mod	Total	Low	Mod	Total Low/Mod%

0

0

0

0

0/32

0/32

0/0

0/0

0/32

0/32

0

0

0

0

#### # of Households # Renter Households

# **Activity Description:**

https://drgr.hud.gov/DRGRWeb/qpr.do? url=report.do&submit=Landing& submit=View... 4/30/2015

PDF?

Amount

Amount

# Activity Title: BEACHVIEW RESIDENCE LMI R2

Activity Status: Under Way

Project Title: Rental Housing

**Projected End Date:** 07/28/2016

56 LMI UNITS OF AFFORDABLE RENTAL HOUSING IN HUDSON COUNTY.

# **Location Description:**

ATLANTIC CITY, ATLANTIC COUNTY.

# **Activity Progress Narrative:**

Project completed financial closing on the CDBG-DR funds in the fourth quarter of 2014 and submitted draw down requests that are in processing. Construction is over 45% completed, and should be completed by the end of 2015. The total project cost is funded through leveraging the CDBG-DR Funds with tax credits and/or private financing.

Activity Location: Address	City	State	Zip	Status / Accept Visible on PDF?
No Activity Locations Found				
Other Funding Sources Bud Match Sources	geted - Detail		I	Imount
No Other Match Funding Sources Four	nd			
Other Funding Sources			Amo	int
No Other Funding Sources Found				
Activity Supporting Docume Activity Supporting Documents: None	ents:			

Grantee Activity Number: LMF-HMFA-02772-LMI-R2

Activity Category: Affordable Rental Housing

Project Number: S01RentHsgR2

Projected Start Date: 07/29/2014

National Objective: Low/Mod

Responsible Organization: New Jersey Housing Mortgage Finance Agency

Benefit Type: Direct Benefit (Households)

Activity Title:	
THE MEADOWS (ATLANTIC CITY HOPE VI) LMI R	.2

Activity Status: Under Way

Project Title: Rental Housing

Projected End Date: 07/28/2016

Overall	Jan 1 thru Mar 31, 2015	To Date
Total Projected Budget from All Sources:	N/A	\$1,500,000.00
Total Budget:	\$1,500,000.00	\$1,500,000.00
Total Obligated:	\$1,500,000.00	\$1,500,000.00
Total Funds Drawdown	\$727,337.16	\$727,337.16
Program Funds Drawdown:	\$727,337.16	\$727,337.16
Program Income Drawdown:	\$0.00	\$0.00
Program Income Received:	\$0.00	\$0.00
Total Funds Expended:	\$727,337.16	\$727,337.16
New Jersey Housing Mortgage Finance Agency	\$727,337.16	\$727,337.16
Match Contributed:	\$0.00	\$0.00

Accomplishments Performance Measures				
	This Report Period		Cumulative Actual Total / Expecte	d
	Total		Total	
# of Properties		0		0/1

	This Report Period	Cumulative Ac	tual Total / Expected
	Total		Total
# of Housing Units		0	0/82
# of Multifamily Units		0	0/82
Beneficiaries Performance Measures			

	This Report Period			Cumulative Actual Total / Expected			i i
	Low	Mod	Total	Low	Mod	Total Low/	Mod%
# of Households	0	0	0	0/82	0/0	0/82	0
# Renter Households	0	0	0	0/82	0/0	0/82	0

#### **Activity Description:**

90 LMI UNTIS OF AFFORDABLE RENTAL HOUSING IN ATLANTIC COUNTY.

# **Location Description:**

ATLANTIC CITY, ATLANTIC COUNTY.

#### **Activity Progress Narrative:**

Project financially closed on CDBG-DR Funds in the fourth quarter of 2014. Developer started to draw down CDBG-DR Funds in the first quarter of 2015. Construction is over 7% completed and will continue through 2015. The total project cost is funded through leveraging the CDBG-DR Funds with tax credits and/or private financing.

Activity Location: Address	City	State	Zip	Status / Accept Visible
				on PDF?
No Activity Locations Found				
Other Funding Sources B Match Sources	udgeted - Detail		A	mount
No Other Match Funding Sources F	ound			
Other Funding Sources			Amou	int
No Other Funding Sources Found				
Activity Supporting Docu	ments:			

#### Activity Supporting Documents: None

Grantee Activity Number: LMF-HMFA-02836-LMI-R2

Activity Category: Affordable Rental Housing

Project Number: S01RentHsgR2

Projected Start Date: 07/29/2014

National Objective: Low/Mod

Responsible Organization: New Jersey Housing Mortgage Finance Agency

Benefit Type: Direct Benefit (Households)

## Overall

Total Projected Budget from All Sources: Total Budget: Total Obligated: Total Funds Drawdown Program Funds Drawdown: Activity Title: AKABE VILLAGE APARTMENTS LMI R2

Activity Status: Under Way

Project Title: Rental Housing

Projected End Date: 07/28/2016

Jan 1	thru Mar 31, 2015	To Date
	N/A	\$2,133,079.40
	\$2,133,079.40	\$2,133,079.40
	\$2,133,079.40	\$2,133,079.40
	\$0.00	\$0.00
	\$0.00	\$0.00

Program Income Drawdown:	\$0.00	\$0.00
Program Income Received:	\$0.00	\$0.00
Total Funds Expended:	\$0.00	\$0.00
New Jersey Housing Mortgage Finance Agency	\$0.00	\$0.00
Match Contributed:	\$0.00	\$0.00

#### **Accomplishments Performance Measures**

	This R	eport Period Total		Cumul	ative Actual Tot	Total / Expected
# of Properties				0		0/1
	This R	eport Period		Cumul	ative Actual	Total / Expected
		Total			Tot	al
# of Housing Units				0		0/54
# of Multifamily Units				0		0/54
Beneficiaries Performance Measures						
	This Re	eport Period		Cumulati	ve Actual To	otal / Expected
	Low	Mod	Total	Low	Mod	Total Low/Mod%

	Low	Mod	Total	Low	Mod	Total Low	/Mod%
# of Households	0	0	0	0/54	0/0	0/54	0
# Renter Households	0	0	0	0/54	0/0	0/54	0

#### **Activity Description:**

56 LMI UNITS OF AFFORDABLE RENTAL HOUSING IN HUDSON COUNTY.

# **Location Description:**

HOWELL TOWNSHIP, MONMOUTH COUNTY.

#### **Activity Progress Narrative:**

Property financially closed on CDBG-DR Funds in the third quarter of 2014 and started to draw down funds in the fourth quarter of 2014. Construction is over 62% completed and is expected to finish in 2015. The total project cost is funded through leveraging the CDBG-DR funds with the tax credits and/or private financing.

Activity Location: Address	City	State	Zip	Status / Accept Visible on PDF?
No Activity Locations Found				
Other Funding Sources B Match Sources	udgeted - Detail		А	mount
No Other Match Funding Sources F	ound			
Other Funding Sources			Amou	nt
No Other Funding Sources Found				
Activity Supporting Docu	monto			

#### Activity Supporting Documents: Activity Supporting Documents: None

Grantee Activity Number: LMF-HMFA-02844-LMI-R2

Activity Category: Affordable Rental Housing

Project Number: S01RentHsgR2

Projected Start Date: 07/29/2014

Activity Title: HERITAGE VILLAGE AT BLOOMFIELD LMI R2

Activity Status: Under Way

Project Title: Rental Housing

Projected End Date: 07/28/2016

\$0.00

\$0.00

\$0.00

# National Objective:

## Low/Mod

# **Completed Activity Actual End Date:**

**Responsible Organization:** New Jersey Housing Mortgage Finance Agency

#### Benefit Type: Direct Benefit (Households)

Overall Jan 1 thru Mar 31, 2015 To Date **Total Projected Budget from All Sources:** N/A \$1,776,497.30 **Total Budget:** \$1,776,497.30 \$1,776,497.30 **Total Obligated:** \$1,776,497.30 \$1,776,497.30 **Total Funds Drawdown** \$1,635,651.69 \$1,635,651.69 Program Funds Drawdown: \$1,635,651.69 \$1,635,651.69 Program Income Drawdown: \$0.00 Program Income Received: \$0.00 \$1,635,651.69 \$1,635,651.69 **Total Funds Expended:** New Jersey Housing Mortgage Finance Agency \$1,635,651.69 \$1,635,651.69 Match Contributed: \$0.00

#### **Accomplishments Performance Measures**

	This Report Period		Cumulative Actual Total / Expected
	Total		Total
# of Properties		0	0/1
	This Report Period		Cumulative Actual Total / Expected
	Total		Total
# of Housing Units		0	0/68
# of Multifamily Units		0	0/68

# **Beneficiaries Performance Measures**

	This Report Period		Cumulative Actual Total / Expected				
	Low	Mod	Total	Low	Mod	Total Low/	Mod%
# of Households	0	0	0	0/68	0/0	0/68	0
# Renter Households	0	0	0	0/68	0/0	0/68	0

#### **Activity Description:**

68 LMI UNITS OF AFFORDABLE RENTAL HOUSING IN HUDSON COUNTY.

# **Location Description:**

BLOOMFIELD, ESSEX COUNTY.

### **Activity Progress Narrative:**

Project financially closed in third quarter of 2014 and is continuing to draw down their CDBG-DR funds. Construction is over 29% completed and is expected to be completed in 2015. The total project cost is funded through leveraging the CDBG-DR funds with tax credits and/or private financing.

Activity Location:				
Address	City	State	Zip Sta	atus / Accept Visible on PDF?
No Activity Locations Found				
Other Funding Sources Bu Match Sources	ıdgeted - Detail		Amour	nt
No Other Match Funding Sources Fo	bund			
Other Funding Sources			Amount	
No Other Funding Sources Found				
Activity Supporting Docur	ments:			

Activity Supporting Documents: None

Grantee Activity Number: LMF-HMFA-02845-LMI-R2	Activity Title: FREEDOM VILLAGE AT TOMS RIVER LMI R2	
Activity Category: Affordable Rental Housing	Activity Status: Under Way	
Project Number: S01RentHsgR2	Project Title: Rental Housing	
Projected Start Date: 07/29/2014	Projected End Date: 07/28/2016	
National Objective: Low/Mod	Completed Activity Actual End Date:	
Responsible Organization: New Jersey Housing Mortgage Finance Agency		
<b>Benefit Type:</b> Direct Benefit (Households)		
Overall	Jan 1 thru Mar 31, 2015	To Date
Total Projected Budget from All Sources:	N/A	\$657,203.32
Total Budget:	\$657,203.32	\$657,203.32
Total Obligated: Total Funds Drawdown	\$657,203.32	\$657,203.32
Program Funds Drawdown:	\$657,203.32 \$657,203.32	\$657,203.32 \$657,203.32
Program Income Drawdown:	\$0.00	\$037,203.32
Program Income Received:	\$0.00	\$0.00
Total Funds Expended:	\$657,203.32	\$657,203.32
New Jersey Housing Mortgage Finance Agency	\$657,203.32	\$657,203.32
Match Contributed:	\$0.00	\$0.00

**Accomplishments Performance Measures** 

	This Report Period Total	Cumulative Actual Total / Total	Expected
# of Properties		0	0/1
	This Report Period	Cumulative Actual Total /	Expected
	Total	Total	
# of Housing Units		0	0/39
# of Multifamily Units		0	0/39
Beneficiaries Performance Measures			
	This Report Period	Cumulative Actual Total / E	xpected

	This Report Ferrou			cumulati	culturative Actual Total / Expected		
	Low	Mod	Total	Low	Mod	Total Low,	/Mod%
# of Households	0	0	0	0/39	0/0	0/39	0
# Renter Households	0	0	0	0/39	0/0	0/39	0

# **Activity Description:**

54 LMI UNITS OF AFFORDABLE RENTAL HOUSING IN OCEAN COUNTY.

## **Location Description:**

TOMS RIVER TOWNSHIP, OCEAN COUNTY.

# **Activity Progress Narrative:**

Property financially closed in third quarter of 2014 and started to draw down CDBG-DR Funds. Property completed the drawdown of their CDBG-DR Funds in the first quarter. Property is over35% completed and is scheduled to finish by the end of 2015. The total project cost is funded through leveraging the CDBG-DR funds with tax credits and/or private funding.

Activity Location:				
Address	City	State	Zip	Status / Accept Visible
				on PDF?
No Activity Locations Found				

Amount

Amount

#### Other Funding Sources Budgeted - Detail Match Sources

No Other Match Funding Sources Found

#### **Other Funding Sources**

No Other Funding Sources Found

### **Activity Supporting Documents:**

Activity Supporting Documents: None

Grantee	Activity	Number:
LMF-HMF	A-02853-	LMI-R2

Activity Category: Affordable Rental Housing

Project Number: S01RentHsgR2

Projected Start Date: 07/29/2014

National Objective: Low/Mod

Responsible Organization: New Jersey Housing Mortgage Finance Agency

Benefit Type: Direct Benefit (Households) Activity Title: CATHERINE TODD SENIOR LIVING CENTER LMI R2 Activity Status: Under Way

Project Title: Rental Housing

Projected End Date: 07/28/2016

**Completed Activity Actual End Date:** 

Overall	Jan 1 thru Mar 31, 2015	To Date
Total Projected Budget from All Sources:	N/A	\$959,134.89
Total Budget:	\$959,134.89	\$959,134.89
Total Obligated:	\$959,134.89	\$959,134.89
Total Funds Drawdown	\$888,136.80	\$888,136.80
Program Funds Drawdown:	\$888,136.80	\$888,136.80
Program Income Drawdown:	\$0.00	\$0.00
Program Income Received:	\$0.00	\$0.00
Total Funds Expended:	\$888,136.80	\$888,136.80
New Jersey Housing Mortgage Finance Agency	\$888,136.80	\$888,136.80
Match Contributed:	\$0.00	\$0.00

# **Accomplishments Performance Measures**

	This R	eport Period	1	Cumula	ative Actual	tual Total / Expected	
		Total			Tot	al	
# of Properties				0			0/1
	This R	eport Period	1	Cumula	ative Actual	Total / Expec	ted
		Total			Tot	al	
# of Housing Units				0			0/75
# of Multifamily Units				0			0/75
Beneficiaries Performance Measures							
	This Re	eport Period		Cumulati	ve Actual To	otal / Expecte	d
	Low	Mod	Total	Low	Mod	Total Low/	/Mod%
# of Households	0	0	0	0/75	0/0	0/75	0
# Renter Households	0	0	0	0/75	0/0	0/75	0

### **Activity Description:**

75 LMI Units of affordable rental housing in Hudson County.

# **Location Description:**

https://drgr.hud.gov/DRGRWeb/qpr.do? url=report.do&submit=Landing& submit=View... 4/30/2015

JERSEY CITY, HUDSON COUNTY.

#### **Activity Progress Narrative:**

Project financially closed in the fourth quarter of 2014. Construction has started and will continue through most of 2015. The total project cost is funded through leveraging the CDBG-DR funds with tax credits and/or private financing.

Activity Location: Address	City	State	Zip	Status / Accept Visible on PDF?
No Activity Locations Found				1011
Other Funding Sources Bud Match Sources	lgeted - Detail		A	mount
No Other Match Funding Sources Fou	nd			
Other Funding Sources No Other Funding Sources Found			Amou	nt
No other running Sources round				
Activity Supporting Docum	ents:			

**Activity Supporting Documents:** None

# Grantee Activity Number: LMF-HMFA-02858-LMI-R2

Activity Category: Affordable Rental Housing

Project Number: S01RentHsgR2

Projected Start Date: 07/29/2014

National Objective: Low/Mod

Responsible Organization: New Jersey Housing Mortgage Finance Agency

Benefit Type: Direct Benefit (Households)

Activity Title:	
OCEAN GREEN S	ENIOR APARTMENTS R2

Activity Status: Under Way

Project Title: Rental Housing

**Projected End Date:** 07/28/2016

**Completed Activity Actual End Date:** 

Overall	Jan 1 thru Mar 31, 2015	To Date
Total Projected Budget from All Sources:	N/A	\$1,053.91
Total Budget:	\$1,053.91	\$1,053.91
Total Obligated:	\$1,053.91	\$1,053.91
Total Funds Drawdown	\$0.00	\$0.00
Program Funds Drawdown:	\$0.00	\$0.00
Program Income Drawdown:	\$0.00	\$0.00
Program Income Received:	\$0.00	\$0.00
Total Funds Expended:	\$0.00	\$0.00
New Jersey Housing Mortgage Finance Agency	\$0.00	\$0.00
Match Contributed:	\$0.00	\$0.00

# **Accomplishments Performance Measures**

	This Report Period Total		Cumulative Actual Total / Expected Total		
# of Properties		0	0/1		
	This Report Period		Cumulative Actual Total / Expected		
	Total		Total		
# of Housing Units		0	0/53		
# of Multifamily Units		0	0/53		

Beneficiaries	<b>Performance</b>	Measures
---------------	--------------------	----------

	This Report Period			Cumulati	e Actual Total / Expected		
	Low	Mod	Total	Low	Mod	Total Low/Mod%	
# of Households	0	0	0	0/53	0/0	0/53	0
# Renter Households	0	0	0	0/53	0/0	0/53	0

# **Activity Description:**

53 LMI MULTI FAMILY UNITS IN HUDSON COUNTY.

## **Location Description:**

JERSEY CITY, HUDSON COUNTY.

# **Activity Progress Narrative:**

Property has been drawing down their CDBG-DR LMF Funding. Construction has started and is over 62% completed. HMFA plans to finish drawing down the CDBG-DR funds in the first quarter of 2015. Construction should be completed in 2015. The total project cost is funded through leveraging the CDBG-DR funds with tax credits and/or private financing.

Activity Location: Address	City	State	Zip	Status / Accept Visible on PDF?
No Activity Locations Found				
Other Funding Sources Budget Match Sources	ted - Detail			Amount
No Other Match Funding Sources Found				
Other Funding Sources			Amo	unt
No Other Funding Sources Found				
Activity Supporting Document Activity Supporting Documents: None	s:			

Activity Title: CAROLINA & CONNECTICUT CRESCENT LMI R2

**Completed Activity Actual End Date:** 

Activity Status: Under Way

**Project Title:** 

Rental Housing

07/28/2016

**Projected End Date:** 

Grantee	Activity	Number:
LMF-HMF	A-02859-	LMI-R2

Activity Category: Affordable Rental Housing

Project Number: S01RentHsgR2

Projected Start Date: 07/29/2014

National Objective: Low/Mod

Responsible Organization: New Jersey Housing Mortgage Finance Agency

Benefit Type: Direct Benefit (Households)

Overall	Jan 1 thru Mar 31, 2015	To Date
Total Projected Budget from All Sources:	N/A	\$52,918.00
Total Budget:	\$52,918.00	\$52,918.00
Total Obligated:	\$52,918.00	\$52,918.00
Total Funds Drawdown	\$52,918.00	\$52,918.00
Program Funds Drawdown:	\$52,918.00	\$52,918.00
Program Income Drawdown:	\$0.00	\$0.00
Program Income Received:	\$0.00	\$0.00
Total Funds Expended:	\$52,918.00	\$52,918.00
New Jersey Housing Mortgage Finance Agency	\$52,918.00	\$52,918.00
Match Contributed:	\$0.00	\$0.00

# **Accomplishments Performance Measures**

	This Report Period	Cumulative Actual Total / Expected	
	Total		Total
# of Properties		0	0/1
	This Report Period		Cumulative Actual Total / Expected
	Total		Total
# of Housing Units		0	0/50
# of Multifamily Units		0	0/50

# **Beneficiaries Performance Measures**

	This Report Period			Cumulati	ve Actual To	Total / Expected			
	Low	Mod	Total	Low	Mod	Total Low/Mod%			
# of Households	0	0	0	0/50	0/0	0/50	0		
# Renter Households	0	0	0	0/50	0/0	0/50	0		

#### **Activity Description:**

91 LMI UNITS OF AFFORDABLE HOUSING WITHIN ATLANTIC CITY, ATLANTIC COUNTY.

# **Location Description:**

ATLANTIC CITY, ATLANTIC COUNTY.

#### **Activity Progress Narrative:**

This property started to draw down their CDBG-DR Funds in the third quarter of 2014. Construction is over 63% completed and is expected to be completed in 2015. The total project cost is funded through leveraging the CDBG-DR funds with tax credits and/or private financing.

Activity Location: Address	City	State	Zip	Status / Accept Visible on PDF?
No Activity Locations Found				PUF
Other Funding Sources Budgete Match Sources	d - Detail		A	Amount
No Other Match Funding Sources Found				
Other Funding Sources			Amou	unt
No Other Funding Sources Found				
Activity Supporting Documents: Activity Supporting Documents: None				

#### Grantee Activity Number: LMF-HMFA-02878-LMI-R2

Activity Category: Affordable Rental Housing

Project Number: S01RentHsgR2

Projected Start Date: 07/29/2014

National Objective: Low/Mod

Responsible Organization: New Jersey Housing Mortgage Finance Agency

Benefit Type:

Activity Title: THE RESIDENCES AT WILLOW POND VILLAGE LMI R2

Activity Status: Under Way

Project Title: Rental Housing

Projected End Date: 07/28/2016

Direct Benefit (Households)

Overall	Jan 1 thru Mar 31, 2015	To Date
Total Projected Budget from All Sources:	N/A	\$1,500,000.00
Total Budget:	\$1,500,000.00	\$1,500,000.00
Total Obligated:	\$1,500,000.00	\$1,500,000.00
Total Funds Drawdown	\$131,801.32	\$131,801.32
Program Funds Drawdown:	\$131,801.32	\$131,801.32
Program Income Drawdown:	\$0.00	\$0.00
Program Income Received:	\$0.00	\$0.00
Total Funds Expended:	\$131,801.32	\$131,801.32
New Jersey Housing Mortgage Finance Agency	\$131,801.32	\$131,801.32
Match Contributed:	\$0.00	\$0.00

**Accomplishments Performance Measures** 

	This Report Period	Cumulative Actual Total /	Expected
	Total	Total	
# of Properties		0	0/1

	This Report Period	Cumulative	Actual Total / Expected
	Total		Total
# of Housing Units		0	0/70
# of Multifamily Units		0	0/70

**Beneficiaries Performance Measures** 

beneficialités i enformance méasures	This Re	eport Period	I	Cumulati	ve Actual To	otal / Expecte	d
	Low	Mod	Total	Low	Mod	Total Low	/Mod%
# of Households	0	0	0	0/70	0/0	0/70	0
# Renter Households	0	0	0	0/70	0/0	0/70	0

# **Activity Description:**

70 LMI UNITS OF AFFORDABLE RENTAL HOUSING IN MIDDLESEX COUNTY.

# **Location Description:**

PERTH AMBOY, MIDDLESEX COUNTY.

# **Activity Progress Narrative:**

The project financially closed on CDBG-DR Funds in the last quarter of 2014, and started to draw down on CDBG-DR Funds in the first quarter of 2015. Construction is over 6% completed, and will be continuing through 2016. The total project cost is funded through leveraging the CDBG-DR funds with private financing.

Activity Location: Address	City	State	Zip Status / Accept Visibl on PDF?	а
No Activity Locations Found				
Other Funding Sources Bud Match Sources	lgeted - Detail		Amount	
No Other Match Funding Sources Fou	nd			
Other Funding Sources			Amount	
No Other Funding Sources Found				
Activity Supporting Docum Activity Supporting Documents: None	ents:			

Grantee	Activity	Number:
LMF-HMF	A-02879-	LMI-R2

Activity Category: Affordable Rental Housing

Project Number: S01RentHsgR2

Projected Start Date: 07/29/2014

National Objective: Low/Mod

Responsible Organization: New Jersey Housing Mortgage Finance Agency

Benefit Type: Direct Benefit (Households) Activity Title: BROAD PHASE II LMI R2

Activity Status: Under Way

Project Title: Rental Housing

Projected End Date: 07/28/2016

**Completed Activity Actual End Date:** 

Overall	Jan 1 thru Mar 31, 2015	To Date
Total Projected Budget from All Sources:	N/A	\$579,682.54
Total Budget:	\$579,682.54	\$579,682.54
Total Obligated:	\$579,682.54	\$579,682.54
Total Funds Drawdown	\$257,077.72	\$257,077.72
Program Funds Drawdown:	\$257,077.72	\$257,077.72
Program Income Drawdown:	\$0.00	\$0.00
Program Income Received:	\$0.00	\$0.00
Total Funds Expended:	\$257,077.72	\$257,077.72
New Jersey Housing Mortgage Finance Agency	\$257,077.72	\$257,077.72
Match Contributed:	\$0.00	\$0.00

**Accomplishments Performance Measures** 

	This Report Period	Cumulative A	ctual Total / Expected
	Total		Total
# of Properties		0	0/1

	This Report Period	Cumulative Actual Total / Expected		
	Total	т	otal	
# of Housing Units		0	0/91	
# of Multifamily Units		0	0/91	

**Beneficiaries Performance Measures** 

	This Report Period			Cumulative Actual Total / Expected			d
	Low	Mod	Total	Low	Mod	Total Low,	/Mod%
# of Households	0	0	0	0/91	0/0	0/91	0
# Renter Households	0	0	0	0/91	0/0	0/91	0

**Activity Description:** 

91 LMI UNITS OF AFFORDABLE RENTAL HOUSING IN ESSEX COUNTY.

#### **Location Description:**

ESSEX COUNTY.

# **Activity Progress Narrative:**

The project started to draw down funds in the fourth quarter of 2014. Construction is more than 90% completed and is expected to be completed in 2015. The total project cost is funded through leveraging the CDBG-DR funds with tax credits and/or private financing.

Activity Location: Address	City	State	Zip	Status / Accept Visible on PDF?
No Activity Locations Found Other Funding Sources Budg	atad - Datail			
Match Sources No Other Match Funding Sources Found			Α	Amount

0/84

# **Other Funding Sources**

No Other Funding Sources Found

# **Activity Supporting Documents:**

Activity Supporting Documents: None

Grantee Activity Number: LMF-HMFA-02883-LMI-R2

Activity Category: Affordable Rental Housing

Project Number: S01RentHsgR2

Projected Start Date: 07/29/2014

National Objective: Low/Mod

Responsible Organization: New Jersey Housing Mortgage Finance Agency

Benefit Type: Direct Benefit (Households)

Overall	Jan 1 thru Mar 31, 2015	To Date
Total Projected Budget from All Sources:	N/A	\$1,170,085.35
Total Budget:	\$1,170,085.35	\$1,170,085.35
Total Obligated:	\$1,170,085.35	\$1,170,085.35
Total Funds Drawdown	\$0.00	\$0.00
Program Funds Drawdown:	\$0.00	\$0.00
Program Income Drawdown:	\$0.00	\$0.00
Program Income Received:	\$0.00	\$0.00
Total Funds Expended:	\$0.00	\$0.00
New Jersey Housing Mortgage Finance Agency	\$0.00	\$0.00
Match Contributed:	\$0.00	\$0.00

**Accomplishments Performance Measures** 

	This Report Period		Cumulative Actual Total / Expected
	Total		Total
# of Properties		0	0/1
	This Report Period		Cumulative Actual Total / Expected
	Total		Total
# of Housing Units		0	0/84

# of Multifamily Units

**Beneficiaries Performance Measures** 

This Report Period			Cumulative Actual Total / Expected			
Low	Mod	Total	Low	Mod	Total Low/	Mod%
0	0	0	0/84	0/0	0/84	0
0	0	0	0/84	0/0	0/84	0
				Low         Mod         Total         Low           0         0         0         0/84	Low         Mod         Total         Low         Mod           0         0         0         0/84         0/0	Low         Mod         Total         Low         Mod         Total Low/           0         0         0         0/84         0/0         0/84

# **Activity Description:**

84 LMI UNITS OF AFFORDABLE RENTAL HOUSING IN ATLANTIC COUNTY.

#### **Location Description:**

PLEASANTVILLE, ATLANTIC COUNTY.

# **Activity Progress Narrative:**

https://drgr.hud.gov/DRGRWeb/qpr.do? url=report.do&submit=Landing& submit=View... 4/30/2015

Amount

Activity Title: PLEASANTVILLE-MIXED INCOME LMI R2

Activity Status: Under Way

Project Title: Rental Housing

Projected End Date: 07/28/2016

Completed Activity Actual End Date:

0

This property started to draw down their CDBG-DR Funds in the fourth quarter of 2014. The construction is over 79% completed and is expected to be completed in 2015. The total project cost is funded through leveraging the CDBG-DR funds with tax credits and/or private financing.

completed in 2015. The total project cos	st is funded through leveragi	ig the CDBG-DR funds with tax credits and/or private financir	.g.
Activity Location: Address	City	State Zip	Status / Accept Visible on PDF?
No Activity Locations Found			
Other Funding Sources Budge Match Sources	eted - Detail		Amount
No Other Match Funding Sources Found			
Other Funding Sources		Amo	ount
No Other Funding Sources Found			
Activity Supporting Documen Activity Supporting Documents: None	ts:		
Grantee Activity Number: LMF-HMFA-02884-LMI-R2		<b>Activity Title:</b> PLEASANTVILLE-MIXED USE LMI R2	
Activity Category: Affordable Rental Housing		Activity Status: Under Way	
Project Number: S01RentHsgR2		Project Title: Rental Housing	
Projected Start Date: 07/29/2014		Projected End Date: 07/28/2016	
National Objective: Low/Mod		Completed Activity Actual End Date:	
Responsible Organization: New Jersey Housing Mortgage Finance A	gency		
Benefit Type: Direct Benefit (Households)			
Overall		Jan 1 thru Mar 31, 2015	To Date
Total Projected Budget from All Sour	rces:	N/A	\$980,026.97
Total Budget: Total Obligated:		\$980,026.97 \$980,026.97	\$980,026.97 \$980,026.97
Total Funds Drawdown		\$980,026.97 \$0.00	\$980,028.97 \$0.00
Program Funds Drawdown:		\$0.00	\$0.00
Program Income Drawdown:		\$0.00	\$0.00
Program Income Received:		\$0.00	\$0.00
Total Funds Expended:		\$0.00	\$0.00
New Jersey Housing Mortgage Fina	nce Agency	\$0.00	\$0.00
Match Contributed:		\$0.00	\$0.00
Accomplishments Performan	ce Measures		
-		This Depart Devied	Actual Total / Expected

		oort Period otal		Cumula	ative Actual Tot	Total / Expected
# of Properties				0		0/1
		port Period		Cumul	ativo Actual	Total / Expected
				Cullul		
	1	otal			Tot	al
# of Housing Units				0		0/104
# of Multifamily Units				0		0/104
Beneficiaries Performance Measures						
	This Rep	ort Period		Cumulati	ve Actual To	otal / Expected
	Low	Mod	Total	Low	Mod	Total Low/Mod%

https://drgr.hud.gov/DRGRWeb/qpr.do? url=report.do&submit=Landing& submit=View... 4/30/2015

# of Households	0	0	0	0/104	0/0	0/104	0
# Renter Households	0	0	0	0/104	0/0	0/104	0

# **Activity Description:**

104 LMI UNITS OF AFFORDABLE RENTAL HOUSING IN ATLANTIC COUNTY.

#### **Location Description:**

PLEASANTVILLE, ATLANTIC COUNTY.

# **Activity Progress Narrative:**

This property started to draw down CDBG-DR funds in the fourth quarter of 2014. The construction is over 64% completed and is planning on being finished in 2015. The total project cost is funded through leveraging the CDBG-DR funds with tax credits and/or private financing.

Activity Location: Address	City	State	Zip	Status / Accept Visible on PDF?
No Activity Locations Found				
Other Funding Sources Budg Match Sources	geted - Detail		A	mount
No Other Match Funding Sources Foun	d			
Other Funding Sources			Amou	int
No Other Funding Sources Found				
Activity Supporting Docume Activity Supporting Documents:	ints:			

None

Grantee Activity Number:	Activity Title:
LMF-HMFA-02885-LMI-R2	FRANKLIN MANOR LMI R2
Activity Category:	Activity Status:
Affordable Rental Housing	Under Way
Project Number:	Project Title:
S01RentHsgR2	Rental Housing

07/28/2016

**Projected End Date:** 

**Completed Activity Actual End Date:** 

**Projected Start Date:** 07/29/2014

National Objective: Low/Mod

**Responsible Organization:** New Jersey Housing Mortgage Finance Agency

Benefit Type: Direct Benefit (Households)

Overall	Jan 1 thru Mar 31, 2015	To Date
Total Projected Budget from All Sources:	N/A	\$1,500,000.00
Total Budget:	\$1,500,000.00	\$1,500,000.00
Total Obligated:	\$1,500,000.00	\$1,500,000.00
Total Funds Drawdown	\$211,122.87	\$211,122.87
Program Funds Drawdown:	\$211,122.87	\$211,122.87
Program Income Drawdown:	\$0.00	\$0.00
Program Income Received:	\$0.00	\$0.00
Total Funds Expended:	\$211,122.87	\$211,122.87
New Jersey Housing Mortgage Finance Agency	\$211,122.87	\$211,122.87
Match Contributed:	\$0.00	\$0.00

# **Accomplishments Performance Measures**

	This Report Period Total		Cumulative Actual Total / Expecte Total	ed
# of Properties		0		0/1
	This Report Period		Cumulative Actual Total / Expected	ed
	Total		Total	
# of Housing Units		0		0/91
# of Multifamily Units		0		0/91

**Beneficiaries Performance Measures** 

	This Report Period			Cumulative Actual Total / Expected			
	Low	Mod	Total	Low	Mod	Total Low/	/Mod%
# of Households	0	0	0	0/91	0/0	0/91	0
# Renter Households	0	0	0	0/91	0/0	0/91	0

# **Activity Description:**

91 LMI Units of affordable rental housing in Essex County.

## **Location Description:**

Bellevile Tonship, Essex County.

#### **Activity Progress Narrative:**

This property financially closed in the fourth quarter of 2014. Construction is over 8% completed and is expected to continue through the end of 2015. The total project cost is funded through leveraging the CDBG-DR funds with tax credits and/or private financing.

Activity Location: Address	City	State	Zip	Status / Accept Visible on PDF?
No Activity Locations Found				- DI :
Other Funding Sources Bud Match Sources	geted - Detail		I	Amount
No Other Match Funding Sources Foun	d			
Other Funding Sources			Amo	unt
No Other Funding Sources Found				
Activity Supporting Docume Activity Supporting Documents: None	ents:			

Grantee	Activity	Number:
LMF-HMF	A-02915-	LMI-R2

Activity Category: Affordable Rental Housing

Project Number: S01RentHsgR2

Projected Start Date: 07/29/2014

National Objective: Low/Mod

Responsible Organization: New Jersey Housing Mortgage Finance Agency

Benefit Type: Direct Benefit (Households)

Overall

Activity Title: A.HARRY MOORE PHASE IV LMI R2

Activity Status: Under Way

Project Title: Rental Housing

Projected End Date: 07/28/2016

**Completed Activity Actual End Date:** 

Jan 1 thru Mar 31, 2015

**To Date** 

Total Projected Budget from All Sources:	N/A	\$3,904,428.00
Total Budget:	\$3,904,428.00	\$3,904,428.00
Total Obligated:	\$3,904,428.00	\$3,904,428.00
Total Funds Drawdown	\$321,994.00	\$321,994.00
Program Funds Drawdown:	\$321,994.00	\$321,994.00
Program Income Drawdown:	\$0.00	\$0.00
Program Income Received:	\$0.00	\$0.00
Total Funds Expended:	\$321,994.00	\$321,994.00
New Jersey Housing Mortgage Finance Agency	\$321,994.00	\$321,994.00
Match Contributed:	\$0.00	\$0.00

#### **Accomplishments Performance Measures**

	This Report Period	Cumula	tive Actual Total / Expected
	Total		Total
# of Properties		0	0/1
	This Report Period	Cumula	tive Actual Total / Expected
	Total		Total

	Total	Total
# of Housing Units	0	0/84
# of Multifamily Units	0	0/84

# **Beneficiaries Performance Measures**

	This Report Period			Cumulative Actual Total / Expected			d
	Low Mod Total			Low	Mod	Total Low/	/Mod%
# of Households	0	0	0	0/84	0/0	0/84	0
# Renter Households	0	0	0	0/84	0/0	0/84	0

## **Activity Description:**

84 LMI UNITS OF AFFORDABLE RENTAL HOUSING IN HUDSON COUNTY.

# **Location Description:**

JERSEY CITY, HUDSON COUNTY.

#### **Activity Progress Narrative:**

Property financially closed on CDBG-DR Funds in the last quarter of 2014. Started to draw down funds in the first quarter of 2015. Construction has started and is over 14% completed. Construction will continue through 2015. The total development cost is funded through leveraging the CDBG-DR Funds with tax credits and/or private funding.

Activity Location: Address	City	State	Zip Status / Accept Visible on PDF?
No Activity Locations Found			
Other Funding Sources Bu Match Sources	dgeted - Detail		Amount
No Other Match Funding Sources Fo	und		
Other Funding Sources			Amount
No Other Funding Sources Found			
Activity Supporting Docun Activity Supporting Documents: None			

Grantee Activity Number: LMF-HMFA-DEL-R2

Activity Category: Affordable Rental Housing Activity Title: HMFA MF DELIVERY COSTS R2

Activity Status: Under Way

0/104

Project Number: S01RentHsgR2

Projected Start Date: 07/29/2014

National Objective: Low/Mod

Responsible Organization: New Jersey Housing Mortgage Finance Agency

#### Benefit Type: Direct Benefit (Households)

Overall	Jan 1 thru Mar 31, 2015	To Date
Total Projected Budget from All Sources:	N/A	\$415,283.07
Total Budget:	\$290,283.07	\$415,283.07
Total Obligated:	\$290,283.07	\$290,283.07
Total Funds Drawdown	\$298,669.36	\$298,669.36
Program Funds Drawdown:	\$298,669.36	\$298,669.36
Program Income Drawdown:	\$0.00	\$0.00
Program Income Received:	\$0.00	\$0.00
Total Funds Expended:	\$293,168.92	\$293,168.92
New Jersey Housing Mortgage Finance Agency	\$293,168.92	\$293,168.92
Match Contributed:	\$0.00	\$0.00

**Project Title:** 

Rental Housing

07/28/2016

Projected End Date:

**Completed Activity Actual End Date:** 

0

**Accomplishments Performance Measures** 

	This Report Period		Cumulative Actual Total / Expected
	Total		Total
# of Properties		0	0/1
	This Report Period		Cumulative Actual Total / Expected
	Total		Total
# of Housing Units		0	0/104

# of Housing Units # of Multifamily Units

#### **Beneficiaries Performance Measures**

	This Report Period			Cumulative Actual Total / Expected			d
	Low	Mod	Total	Low	Mod	Total Low/Mod	
# of Households	0	0	0	0/104	0/0	0/104	0
# Renter Households	0	0	0	0/104	0/0	0/104	0

#### **Activity Description:**

Delivery costs associated to provide multiple funding mechanisms to facilitate the creation of quality, affordable housing units to help New Jersey recover from the loss of multi-family housing.

## **Location Description:**

9 COUNTIES.

#### **Activity Progress Narrative:**

HMFA has closed on 29 CDBG-DR mortgages. Payroll, legal notices and translations are all being paid as program delivery. The total project cost is funded through leveraging the CDBG-DR funds with tax credits and/or private financing.

Activity Location: Address	City	State	Zip	Status / Accept Visible on PDF?
No Activity Locations Found				PUP?
Other Funding Sources Budgeted Match Sources	l - Detail		1	Amount
No Other Match Funding Sources Found				
Other Funding Sources			Amo	unt
No Other Funding Sources Found				

# **Activity Supporting Documents:**

Activity Supporting Documents: None

#### Grantee Activity Number: LMF-HMFA-LMI-R2

Activity Category: Affordable Rental Housing

Project Number: S01RentHsgR2

Projected Start Date: 07/29/2014

National Objective: Low/Mod

Responsible Organization: New Jersey Housing Mortgage Finance Agency

Benefit Type: Direct Benefit (Households) Activity Title: LMF MULTI FAMILY LMI R2

Activity Status: Under Way

Project Title: Rental Housing

Projected End Date: 07/28/2016

**Completed Activity Actual End Date:** 

Overall	Jan 1 thru Mar 31, 2015	To Date
Total Projected Budget from All Sources:	N/A	\$3,539,363.57
Total Budget:	\$2,293,363.57	\$3,539,363.57
Total Obligated:	\$2,293,363.57	\$2,293,363.57
Total Funds Drawdown	\$0.00	\$0.00
Program Funds Drawdown:	\$0.00	\$0.00
Program Income Drawdown:	\$0.00	\$0.00
Program Income Received:	\$0.00	\$0.00
Total Funds Expended:	\$0.00	\$0.00
New Jersey Housing Mortgage Finance Agency	\$0.00	\$0.00
Match Contributed:	\$0.00	\$0.00

#### **Accomplishments Performance Measures**

	This Report Period	Cumulative Actual Total / Expect		
	Total	Total		
# of Properties		0	0/1	

	This Report Period Total	Cumulative Actual 1 Tota	
# of Housing Units		0	0/2
# of Multifamily Units		0	0/2

#### **Beneficiaries Performance Measures**

	This Report Period			Cumulative Actual Total / Expected			
	Low	Mod	Total	Low	Mod	Total Low/Mod%	
# of Households	0	0	0	0/1	0/1	0/2	0
# Renter Households	0	0	0	0/1	0/1	0/2	0

#### **Activity Description:**

To provide multiple funding mechanisms to facilitate the creation of quality, affordable housing units to help New Jersey recover from the loss of multi-family housing. (LMI) Round 2

# **Location Description:**

NINE SANDY-IMPACTED COUNTIES.

#### **Activity Progress Narrative:**

HMFA has closed on 29 mortgages of CDBG-DR LMF LMI properties. Construction has started on all of them and will be continuing for most of 2015. This activity serves as a general activity for the funds before the individual activities are approved.

Activity Location:			
Address	City	State	Zip Status / Accept Visible on PDF?
No Activity Locations Found			
Other Funding Sources E Match Sources	Budgeted - Detail		Amount
No Other Match Funding Sources	Found		
Other Funding Sources			Amount
No Other Funding Sources Found			
Activity Supporting Docu Activity Supporting Document None			

Grantee Activity Number: LMF-HMFA-UN-R2

Activity Category: Affordable Rental Housing

Project Number: S01RentHsgR2

Projected Start Date: 07/29/2014

National Objective: Urgent Need

Responsible Organization: New Jersey Housing Mortgage Finance Agency

Benefit Type: Direct Benefit (Households) Activity Title: LMF MULTI FAMILY UN R2

Activity Status: Under Way

Project Title: Rental Housing

Projected End Date: 07/28/2016

**Completed Activity Actual End Date:** 

Overall	Jan 1 thru Mar 31, 2015	To Date
Total Projected Budget from All Sources:	N/A	\$2,500,000.00
Total Budget:	\$1,500,000.00	\$2,500,000.00
Total Obligated:	\$1,500,000.00	\$1,500,000.00
Total Funds Drawdown	\$0.00	\$0.00
Program Funds Drawdown:	\$0.00	\$0.00
Program Income Drawdown:	\$0.00	\$0.00
Program Income Received:	\$0.00	\$0.00
Total Funds Expended:	\$0.00	\$0.00
New Jersey Housing Mortgage Finance Agency	\$0.00	\$0.00
Match Contributed:	\$0.00	\$0.00

# **Accomplishments Performance Measures**

	This Report Period		Cumulative Actual Total / Expected		
	Total		Total		
# of Properties		0		0/1	
	This Report Period	Cui	mulative Actual Total / Expected	d	
	Total		Total		
# of Housing Units		0		0/2	
# of Multifamily Units		0		0/2	
Beneficiaries Performance Measures					
	This Report Period	Cumu	lative Actual Total / Expected		

	Low	Mod	Total	Low	Mod	Total Low/	/Mod%
# of Households	0	0	0	0/1	0/1	0/2	0
# Renter Households	0	0	0	0/1	0/1	0/2	0

# **Activity Description:**

To provide multiple funding mechanisms to facilitate the creation of quality, affordable housing units to help New Jersey recover from the loss of multi-family housing. (UN) Round 2

# **Location Description:**

NINE SANDY-IMPACTED COUNTIES

# **Activity Progress Narrative:**

HMFA has closed on 29 mortgages of CDBG-DR LMF LMI properties. Construction has started on all of them and will be continuing for most of 2015. No funds will be expensed against this activity line item. This activity serves as general fund for projects in the pipeline. When the project/activity is approved, a separate activity and budget will be established and the funds will be transferred from this general account to that activity.

Activity Location: Address	City	State	Zip	Status /	' Accept	Visible on PDF?
No Activity Locations Found						
Other Funding Sources Budgeted - De Match Sources	etail		A	mount		
No Other Match Funding Sources Found						
Other Funding Sources No Other Funding Sources Found			Amou	nt		
Activity Supporting Documents: Activity Supporting Documents: None						

Grantee Activity Number: NEP-DCA-0012-LMI-R2-313-315 SECOND STREET

Activity Category: Affordable Rental Housing

Project Number: S01RentHsgR2

Projected Start Date: 07/29/2014

National Objective: Low/Mod

Responsible Organization: New Jersey Department of Community Affairs

Benefit Type: Direct Benefit (Households)

# of Properties

Activity Title: NEIGHBORHOOD ENHANCEMENT PROG DCA LMI (BLIGHT) R2

Activity Status: Under Way

Project Title: Rental Housing

Projected End Date: 07/28/2016

**Completed Activity Actual End Date:** 

Overall	Jan 1 thru Mar 31, 2015	To Date
Total Projected Budget from All Sources:	N/A	\$550,500.00
Total Budget:	\$550,500.00	\$550,500.00
Total Obligated:	\$550,500.00	\$550,500.00
Total Funds Drawdown	\$0.00	\$0.00
Program Funds Drawdown:	\$0.00	\$0.00
Program Income Drawdown:	\$0.00	\$0.00
Program Income Received:	\$0.00	\$0.00
Total Funds Expended:	\$0.00	\$0.00
New Jersey Department of Community Affairs	\$0.00	\$0.00
Match Contributed:	\$0.00	\$0.00

# Accomplishments Performance Measures

This Report Period Total Cumulative Actual Total / Expected Total 0 0/1

https://drgr.hud.gov/DRGRWeb/qpr.do? url=report.do&submit=Landing& submit=View... 4/30/2015

		This R	This Report Period Cun Total			Actual Total , Total	/ Expected
# of Housing Units # of Multifamily Units				0 0			0/6 0/6
Beneficiaries Performance Me	easures						
			port Period		umulative Ac		
# of Households		Low 0	Mod 0	Total 0			al Low/Mod% /6
# Renter Households		0	0	0			/6 (
Activity Description:							
6 LMI MULTI-FAMILY UNITS IN ELIZABE	TH, UNION COUNTY.						
Location Description:							
313-315 SECOND STREET, ELIZABETH,	NJ.						
Activity Progress Narrative: Project under construction. 20% comple	te.						
Activity Location:							
Address	City		St	ate	Zip	Status /	Accept Visible on PDF?
No Activity Locations Found							PDF
Other Funding Sources Budge Match Sources	eted - Detail					Amount	
No Other Match Funding Sources Found							
Other Funding Sources					Amo	ount	
No Other Funding Sources Found							
Activity Supporting Documen Activity Supporting Documents: None	ts:						
<b>Grantee Activity Number:</b> NEP-DCA-0013-LMI-R2-279 SECOND STI	REET		vity Title: GHBORHOOD	ENHANCEMENT P	ROG DCA LMI (	BLIGHT) R2	
Activity Category: Affordable Rental Housing			<b>vity Status:</b> er Way				
Project Number: S01RentHsgR2			ect Title: al Housing				
Projected Start Date: 07/29/2014			<b>ected End D</b> 8/2016	ate:			
National Objective: Low/Mod		Con	pleted Activ	vity Actual End I	)ate:		
Responsible Organization: New Jersey Department of Community A	ffairs						
Benefit Type: Direct Benefit (Households)							
Overall				Jan 1 thru M	ar 31, 2015		To Date
Total Projected Budget from All Sour	rces:				N/A		\$89,500.00
Total Budget: Total Obligated:					\$89,500.00 \$89,500.00		\$89,500.00 \$89,500.00

\$89,500.00

\$0.00

\$89,500.00

\$0.00

Total Obligated:

Total Funds Drawdown

Program Funds Drawdown:	\$0.00	\$0.00
Program Income Drawdown:	\$0.00	\$0.00
Program Income Received:	\$0.00	\$0.00
Total Funds Expended:	\$0.00	\$0.00
New Jersey Department of Community Affairs	\$0.00	\$0.00
Match Contributed:	\$0.00	\$0.00

# **Accomplishments Performance Measures**

	This Report Period Cun		<b>Cumulative Actual Total / Expected</b>	1	
	Total		Total		
# of Properties		0		0/1	
	This Report Period		Cumulative Actual Total / Expected	I	
	Total		Total		
# of Housing Units		0		0/6	
# of Multifamily Units		0		0/6	

# **Beneficiaries Performance Measures**

This Report Period			Cumulative Actual Total / Expected			
Low	Mod	Total	Low	Mod	Total Low/Mod%	
0	0	0	0/6	0/0	0/6	0
0	0	0	0/6	0/0	0/6	0
				Low         Mod         Total         Low           0         0         0         0/6	Low         Mod         Total         Low         Mod           0         0         0         0/6         0/0	LowModTotalLowModTotal Low/0000/60/00/6

# **Activity Description:**

6 LMI MULTI-FAMILY UNITS IN ELIZABETH, UNION COUNTY.

#### **Location Description:**

279 SECOND STREET, ELIZABETH, NJ.

# **Activity Progress Narrative:**

Project complete and occupied, with occupany reported in the foruth quarter of 2014. The project is in close-out phase.

Activity Location: Address	City	State	Zip	Status / Accept Visible on PDF?
No Activity Locations Found				
Other Funding Sources Budger Match Sources	ted - Detail		,	Amount
No Other Match Funding Sources Found				
Other Funding Sources			Amo	unt
No Other Funding Sources Found				
Activity Supporting Document	s:			

Activity Supporting Documents: None

#### Grantee Activity Number: NEP-DCA-0014-LMI-R2-1175 MARY STREET

Activity Category: Affordable Rental Housing

Project Number: S01RentHsgR2

Projected Start Date: 07/29/2014

National Objective:

Activity Title: NEIGHBORHOOD ENHANCEMENT PROG DCA LMI (BLIGHT) R2

Activity Status: Under Way

Project Title: Rental Housing

Projected End Date: 07/28/2016

#### Low/Mod

# Responsible Organization: New Jersey Department of Community Affairs

# Benefit Type: Direct Benefit (Households)

Overall	Jan 1 thru Mar 31, 2015	To Date
Total Projected Budget from All Sources:	N/A	\$122,700.00
Total Budget:	\$122,700.00	\$122,700.00
Total Obligated:	\$122,700.00	\$122,700.00
Total Funds Drawdown	\$0.00	\$0.00
Program Funds Drawdown:	\$0.00	\$0.00
Program Income Drawdown:	\$0.00	\$0.00
Program Income Received:	\$0.00	\$0.00
Total Funds Expended:	\$0.00	\$0.00
New Jersey Department of Community Affairs	\$0.00	\$0.00
Match Contributed:	\$0.00	\$0.00

# **Accomplishments Performance Measures**

	This Report Period Total		Cumulative Actual Total / Expected Total		
# of Properties	. cour	0		0/1	
	This Report Period Total	Cumulative Actual Total / Expected Total	· · · ·		
# of Housing Units		0		0/6	
# of Multifamily Units		0	C	0/6	

# **Beneficiaries Performance Measures**

	This Report Period			Cumulative Actual Total / Expected			
	Low	Mod	Total	Low	Mod	Total Low	/Mod%
# of Households	0	0	0	0/6	0/0	0/6	0
# Renter Households	0	0	0	0/6	0/0	0/6	0

# **Activity Description:**

6 LMI Multi-family units in Elizabeth, Union County.

# **Location Description:**

1175 MARY STREET, ELIZABETH, NJ.

# **Activity Progress Narrative:**

The project is complete and occupied with occupancy reported in the fourth quarter of 2014. The project is in close-out phase.

Activity Location: Address	City	State	Zip	Status / Accept Visible on PDF?
No Activity Locations Found				
Other Funding Sources Budge Match Sources	ted - Detail		,	Amount
No Other Match Funding Sources Found				
Other Funding Sources			Amo	unt
No Other Funding Sources Found				
Activity Supporting Document Activity Supporting Documents: None	:5:			

NEP-DCA-0065-LMI-R2-OAKWOOD AVENUE REDEVELOPMENT	NEIGHBORHOOD ENHANCEMENT PROG DCA LMI (BLIGHT) R2						
Activity Category: Affordable Rental Housing		i <b>vity Status:</b> er Way					
Project Number: S01RentHsgR2	Project Title: Rental Housing						
Projected Start Date: 07/29/2014	Projected End Date: 07/28/2016						
National Objective: Low/Mod	Con	npleted Activ	ity Actual E	nd Date:			
Responsible Organization: New Jersey Department of Community Affairs							
<b>Benefit Type:</b> Direct Benefit (Households)							
Overall			Jan 1 thr	u Mar 31, 20	15		To Date
Total Projected Budget from All Sources:				N/	'A	\$75	6,040.00
Total Budget:				\$756,040.0	00	\$75	6,040.00
Total Obligated:				\$756,040.0	00	\$75	6,040.00
Total Funds Drawdown				\$311,000.0	00	\$31	1,000.00
Program Funds Drawdown:				\$311,000.0	00	\$31	1,000.00
Program Income Drawdown:				\$0.0	00		\$0.00
Program Income Received:				\$0.0	00		\$0.00
Total Funds Expended:				\$311,000.0	00		1,000.00
New Jersey Department of Community Affairs				\$311,000.0		\$31	1,000.00
Match Contributed:				\$0.0	00		\$0.00
Accomplishments Performance Measures	This R	eport Period		Cumulat	tive Actual	Total / Expe	cted
		Total			Tota	al	
# of Properties				0			0/1
	This R	eport Period		Cumulat		Total / Expe	ected
		Total		-	Tota	al	
# of Housing Units				0			0/7
# of Multifamily Units				0			0/7
Beneficiaries Performance Measures	This D	ment Devie d		Cumulatio	a Ashual T-	tal / Eva-st	
	Low	eport Period Mod	Total	Low	e Actual To Mod	tal / Expect	
# of Households	Low	<b>моа</b> 0	l otal 0	0/7	0/0	Total Lov 0/7	<b>v/моа%</b> 0
# Of Households # Renter Households	0	0	0	0/7	0/0	0/7	0
# Kenter Householus	U	U	U	0/7	0/0	0/ /	U

Activity Title:

# **Activity Description:**

Grantee Activity Number:

7 MULTI-FAMILY UNITS IN ORANGE, ESSEX COUNTY.

# **Location Description:**

OAKWOOD AVENUE, ORANGE, NJ.

# **Activity Progress Narrative:**

Project under construction. 85% complete.

Activity Location: Address	City	State	Zip	Status / Accept Visible on PDF?
No Activity Locations Found				
Other Funding Sources Budge Match Sources	eted - Detail		A	Amount

https://drgr.hud.gov/DRGRWeb/qpr.do? url=report.do&submit=Landing& submit=View... 4/30/2015

No Other Match Funding Sources Found

# **Other Funding Sources**

No Other Funding Sources Found

# Activity Supporting Documents: Activity Supporting Documents:

None

Grantee Activity Number: NEP-DCA-0066-LMI-R2-BALLANTINE MANSION

Activity Category: Affordable Rental Housing

Project Number: S01RentHsgR2

Projected Start Date: 07/29/2014

National Objective: Low/Mod

Responsible Organization: New Jersey Department of Community Affairs

Benefit Type: Direct Benefit (Households) Activity Title: NEIGHBORHOOD ENHANCEMENT PROG DCA LMI (BLIGHT) R2

Amount

Activity Status: Under Way

Project Title: Rental Housing

Projected End Date: 07/28/2016

**Completed Activity Actual End Date:** 

Overall	Jan 1 thru Mar 31, 2015	To Date
Total Projected Budget from All Sources:	N/A	\$895,959.00
Total Budget:	\$895,959.00	\$895,959.00
Total Obligated:	\$895,959.00	\$895,959.00
Total Funds Drawdown	\$768,459.00	\$768,459.00
Program Funds Drawdown:	\$768,459.00	\$768,459.00
Program Income Drawdown:	\$0.00	\$0.00
Program Income Received:	\$0.00	\$0.00
Total Funds Expended:	\$768,459.00	\$768,459.00
New Jersey Department of Community Affairs	\$768,459.00	\$768,459.00
Match Contributed:	\$0.00	\$0.00

**Accomplishments Performance Measures** 

	This Report Period	Cumulative Actual Total / Expecte	d	
	Total		Total	
# of Properties		0		0/1
	This Report Period Cumul		Cumulative Actual Total / Expecte	d
	Total		Total	
# of Housing Units		0		0/7
# of Multifamily Units		0		0/7

# **Beneficiaries Performance Measures**

	This Report Period				Cumulative Actual Total / Expected			
	Low	Mod	Total	Low	Mod	Total Low/	/Mod%	
# of Households	0	0	0	0/7	0/0	0/7	0	
# Renter Households	0	0	0	0/7	0/0	0/7	0	

# **Activity Description:**

7 LMI MULTI-FAMILY UNITS IN NEWARK, ESSEX COUNTY.

# **Location Description:**

527-533 MT. PROSPECT STREET, NEWARK, NJ.

# Activity Progress Narrative:

The project is 100% complete, and is in process finalizing occupancy.

The project is 100% complete, and is i	n process finalizing occupancy								
Activity Location: Address	City	State	Zip Sta	itus / Accept Visible					
No Activity Locations Found				PDF?					
Other Funding Sources Budg Match Sources	jeted - Detail		Amoun	t					
No Other Match Funding Sources Found	1								
Other Funding Sources			Amount						
No Other Funding Sources Found									
Activity Supporting Docume Activity Supporting Documents: None	nts:								
Grantee Activity Number: NEP-DCA-0078-LMI-R2-82 FIRST STRE	ET	Activity Title: NEIGHBORHOOD ENHANCEME	ENT PROG DCA LMI (BLIGHT	) R2					
Activity Category: Affordable Rental Housing		Activity Status: Under Way							
Project Number: S01RentHsgR2		Project Title: Rental Housing							
Projected Start Date: 07/29/2014		Projected End Date: 07/28/2016							
National Objective: Low/Mod		Completed Activity Actual I	End Date:						
Responsible Organization: New Jersey Department of Community	Affairs								
Benefit Type: Direct Benefit (Households)									
Querrell		Jan 4 Ab		To Date					
Overall Total Projected Budget from All So	urces:	Jan 1 th	ru Mar 31, 2015 N/A	<b>To Date</b> \$865,320.00					
Total Budget:			\$865,320.00	\$865,320.00					
Total Obligated:			\$865,320.00	\$865,320.00					
Total Funds Drawdown			\$0.00	\$0.00					
Program Funds Drawdown:			\$0.00	\$0.00					
Program Income Drawdown:			\$0.00 \$0.00	\$0.00 ¢0.00					
Program Income Received: Total Funds Expended:			\$0.00 \$0.00	\$0.00 \$0.00					
New Jersey Department of Comm	unity Affairs		\$0.00	\$0.00					
Match Contributed:			\$0.00	\$0.00					
Accomplishments Performan	ice Measures	This Report Period	Cumulative Actual	Total / Expected					
		Total	Cumulative Actual Tota						
# of Properties			0	0/1					
		This Report Period	Cumulative Actual	Total / Expected					
# of Housing Units		Total	Tota						
			0	0/6					

# of Housing Units

# of Multifamily Units

**Beneficiaries Performance Measures** 

This Report Period Low Mod Total 0

0

Cumulative Actual Total / Expected Low Mod Total Low/Mod%

0/6

0/6

# of Households # Renter Households		0 0	0 0	0 0	0/6 0/6	0/0 0/0	0/6 0/6	0 0
Activity Description: 6 LMI MULTI-FAMILY UNITS IN ELIZABETH, UNION COUNTY.								
Location Description: 82 FIRST STREET, ELIZABETH, NJ.								
Activity Progress Narrative: The project is under construction and is currently 5% complete	ete.							
Activity Location: Address City			State		Zi	p Statu		Visible on PDF?
No Activity Locations Found								PDFf
Other Funding Sources Budgeted - Detail Match Sources						Amount		
No Other Match Funding Sources Found								
Other Funding Sources					A	mount		
No Other Funding Sources Found								
Activity Supporting Documents: Activity Supporting Documents: None								
Grantee Activity Number: NEP-DCA-0086-LMI-R2-ALPINE APARTMENTS Activity Category: Affordable Rental Housing		Activity 1 NEIGHBO Activity 5 Under Wa	RHOOD ENHA Status:	NCEMENT	PROG DCA LN	1I (BLIGHT) R	2	

Project Number: S01RentHsgR2

Projected Start Date: 07/29/2014

National Objective: Low/Mod

Responsible Organization: New Jersey Department of Community Affairs

Benefit Type: Direct Benefit (Households)

Overall	Jan 1 thru Mar 31, 2015	To Date
Total Projected Budget from All Sources:	N/A	\$453,952.00
Total Budget:	\$453,952.00	\$453,952.00
Total Obligated:	\$453,952.00	\$453,952.00
Total Funds Drawdown	\$0.00	\$0.00
Program Funds Drawdown:	\$0.00	\$0.00
Program Income Drawdown:	\$0.00	\$0.00
Program Income Received:	\$0.00	\$0.00
Total Funds Expended:	\$0.00	\$0.00
New Jersey Department of Community Affairs	\$0.00	\$0.00
Match Contributed:	\$0.00	\$0.00

**Accomplishments Performance Measures** 

This Report Period

Project Title:

Rental Housing

Projected End Date: 07/28/2016

**Completed Activity Actual End Date:** 

**Cumulative Actual Total / Expected** 

# of Properties	<b>Total</b> 0			)	Tota	1	0/1
# of Housing Units # of Multifamily Units		This Report Period Cum Total 0 0			ative Actual <sup>-</sup> Tota		<b>ected</b> 0/6 0/6
Beneficiaries Performance Measures							
	This Repo Low	Mod	Total	Low	ve Actual To Mod	Total Lo	w/Mod%
# of Households # Renter Households	0 0	0 0	0 0	0/6 0/6	0/0 0/0	0/6 0/6	0 0
Activity Description: 6 LMI MULTI-FAMILY UNITS IN NEWARK, ESSEX COUNTY.							
Location Description: ALPINE STREET, NEWARK, NJ.							
Activity Progress Narrative: Project in Predevelopment.							
Activity Location: Address City	State				Zip Sta	atus / Acce	on
No Activity Locations Found							PDF?
Other Funding Sources Budgeted - Detail Match Sources					Amoun	ıt	
No Other Match Funding Sources Found							
Other Funding Sources					Amount		
No Other Funding Sources Found							
Activity Supporting Documents: Activity Supporting Documents: None							
Grantee Activity Number: NEP-DCA-0229-LMI-R2-MAIN STREET AFFORDABLE		<b>y Title:</b> BORHOOD E	NHANCEMEI	NT PROG DCA	LMI (BLIGHT	) R2	
Activity Category: Affordable Rental Housing		y Status:				,	
Project Number: S01RentHsgR2	Projec	<b>t Title:</b> Housing					
Projected Start Date: 07/29/2014	<b>Projec</b> 07/28/	ted End Da 2016	ate:				
National Objective: Low/Mod	Compl	eted Activi	ty Actual E	nd Date:			
Responsible Organization: New Jersey Department of Community Affairs							
Benefit Type: Direct Benefit (Households)							

Overall

Total Projected Budget from All Sources: Total Budget:

 Jan 1 thru Mar 31, 2015
 To Date

 N/A
 \$946,498.00

 \$946,498.00
 \$946,498.00

To Date

Total Obligated:	\$946,498.00	\$946,498.00
Total Funds Drawdown	\$0.00	\$0.00
Program Funds Drawdown:	\$0.00	\$0.00
Program Income Drawdown:	\$0.00	\$0.00
Program Income Received:	\$0.00	\$0.00
Total Funds Expended:	\$0.00	\$0.00
New Jersey Department of Community Affairs	\$0.00	\$0.00
Match Contributed:	\$0.00	\$0.00

**Accomplishments Performance Measures** 

	This Report Period Total	-		
# of Properties		0	Total 0/1	
	This Report Period		Cumulative Actual Total / Expected	
	Total		Total	
# of Housing Units		0	0/7	
# of Multifamily Units		0	0/7	

**Beneficiaries Performance Measures** 

	This Report Period			Cumulative Actual Total / Expected				
	Low Mod Total		Low		Low	Mod	Total Low/Mod%	
# of Households	0	0	0	0/7	0/0	0/7	0	
# Renter Households	0	0	0	0/7	0/0	0/7	0	

## **Activity Description:**

7 LMI MULTI-FAMILY UNITS IN SOUTH AMBOY, MIDDLESEX COUNTY.

# **Location Description:**

268 MAIN STREET, SOUTH AMBOY, NJ.

# **Activity Progress Narrative:**

The project is under construction, and is 5% complete.

Activity	Location:
A shake a second	

Address No Activity Locations Found	City	State	Zip	Status / Accept Visible on PDF?
Other Funding Sources Bundatch Sources	dgeted - Detail		А	mount
No Other Match Funding Sources For	Ind			

**Other Funding Sources** 

No Other Funding Sources Found

# **Activity Supporting Documents:**

Activity Supporting Documents: None

Grantee	Activity	Number:
NEP-DCA	-0234-LM	II-R2-RENAISSANCE PLAZA

Activity Category: Affordable Rental Housing

Project Number: S01RentHsqR2

**Projected Start Date:** 

Activity Title: NEIGHBORHOOD ENHANCEMENT PROG DCA LMI (BLIGHT) R2

Amount

Activity Status: Under Way

**Project Title:** Rental Housing

**Projected End Date:** 

# 07/29/2014

#### National Objective: Low/Mod

07/28/2016

**Completed Activity Actual End Date:** 

#### Responsible Organization: New Jersey Department of Community Affairs

Benefit Type: Direct Benefit (Households)

Overall	Jan 1 thru Mar 31, 2015	To Date
Total Projected Budget from All Sources:	N/A	\$570,000.00
Total Budget:	\$570,000.00	\$570,000.00
Total Obligated:	\$570,000.00	\$570,000.00
Total Funds Drawdown	\$0.00	\$0.00
Program Funds Drawdown:	\$0.00	\$0.00
Program Income Drawdown:	\$0.00	\$0.00
Program Income Received:	\$0.00	\$0.00
Total Funds Expended:	\$0.00	\$0.00
New Jersey Department of Community Affairs	\$0.00	\$0.00
Match Contributed:	\$0.00	\$0.00

**Accomplishments Performance Measures** 

	This Report Period		Cumulative Actual Total / Expecte	d
	Total		Total	
# of Properties		0		0/1
	This Report Period		Cumulative Actual Total / Expecte	d
	Total		Total	
# of Housing Units		0		0/6
# of Multifamily Units		0		0/6

# **Beneficiaries Performance Measures**

	This Report Period			Cumulative Actual Total / Expected			d
	Low	Mod	Total	Low	Mod	Total Low/Mod%	
# of Households	0	0	0	0/6	0/0	0/6	0
# Renter Households	0	0	0	0/6	0/0	0/6	0

# **Activity Description:**

6 LMI MULTI-FAMILY UNITS IN EGG HARBOR CITY, ATLANTIC COUNTY.

## **Location Description:**

145-147 PHILADELPHIA AVE., EGG HARBOR CITY, NJ.

# **Activity Progress Narrative:**

Project in Predevelopment.

# **Activity Location:**

Address	City	State	Zip	Status / Accept Visible on PDF?
No Activity Locations Found				
Other Funding Sources Bud Match Sources	geted - Detail		A	mount
No Other Match Funding Sources Four	ıd			
Other Funding Sources			Amou	nt
No Other Funding Sources Found				

# Activity Supporting Documents: Activity Supporting Documents:

https://drgr.hud.gov/DRGRWeb/qpr.do? url=report.do&submit=Landing& submit=View... 4/30/2015

\$241.560.87

\$241,560.87

\$0.00

None

Grantee Activity Number: NEP-DCA-LMI-R2	Activity Title: Neighborhood Enhancement Program LMI R2	
Activity Category: Affordable Rental Housing	Activity Status: Under Way	
Project Number: S01RentHsgR2	Project Title: Rental Housing	
Projected Start Date: 07/29/2014	Projected End Date: 07/28/2016	
National Objective: Low/Mod	Completed Activity Actual End Date:	
Responsible Organization: New Jersey Department of Community Affairs		
Benefit Type: Direct Benefit (Households)		
Overall	Jan 1 thru Mar 31, 2015	To Date
Total Projected Budget from All Sources:	N/A	\$3,249,531.00
Total Budget:	\$3,249,531.00	\$3,249,531.00
Total Obligated:	\$3,249,531.00	\$3,249,531.00
Total Funds Drawdown	\$216,945.55	\$216,945.55
Program Funds Drawdown:	\$216,945.55	\$216,945.55
Program Income Drawdown:	\$0.00	\$0.00
Program Income Received:	\$0.00	\$0.00

\$241.560.87

\$241,560.87

\$0.00

# Accomplishments Performance Measures

New Jersey Department of Community Affairs

	This R	eport Perio Total	d	Cumula	ative Actual Tot	Total / Expe al	cted
# of Properties				0			0/11
	This R	eport Perio	d	Cumula	ative Actual	Total / Expe	cted
		Total			Tot	al	
# of Housing Units				0			0/24
# of Singlefamily Units				0			0/24
Beneficiaries Performance Measures							
	This Re	eport Period		Cumulati	ve Actual T	otal / Expecte	d
	Low	Mod	Total	Low	Mod	Total Low	/Mod%
# of Households	0	0	0	0/12	0/12	0/24	0
# Renter Households	0	0	0	0/12	0/12	0/24	0

# **Activity Description:**

Total Funds Expended:

Match Contributed:

The Neighborhood Enhancement Program will provide zero percent loans to eligible nonprofit and for-profit developers to purchase and rehabilitate foreclosed, vacant or abandoned properties in targeted communities. The program will support efforts to develop a mixed-income model of rebuilding to prevent concentrations of poverty and rebuild strong neighborhoods. The program will encourage development of affordable rental or homeownership housing in the nine most impacted counties as well as areas deemed priority areas throughout the State. The program is designed to alleviate the shortage of rental and for-sale housing and potential blight caused by the storm. Listed in Action Plan as Blight Reduction Pilot Program.

#### **Location Description:**

NINE SANDY-IMPACTED COUNTIES.

# **Activity Progress Narrative:**

Of the 24 awards in this category, 1 was canceled/withdrawn for environmental reasons, 1 is complete and awaiting occupancy, 9 are in predevelopment, 13 are under construction, 7 are 60% or more completed, 4 are 30 % or more completed and 2 are 5% or more completed. During this quarter, the NEP program submitted one application for environmental review to the Department of Environmental Protection (DEP).

The activity is a general category. As projects are approved, an individual activity is created for the project.

Activity Location:				
Address	City	State	Zip Status / Accep	t Visible on PDF?
No Activity Locations Found				
Other Funding Sources Bu Match Sources	ıdgeted - Detail		Amount	
No Other Match Funding Sources Fo	bund			
Other Funding Sources			Amount	
No Other Funding Sources Found				
Activity Supporting Docur	nents:			
Activity Supporting Documents: None				

Grantee Activity Number: PREDEV-NJRA-R2

Activity Category: Planning

Project Number: S01RentHsgR2

Projected Start Date: 07/29/2014

National Objective: N/A

Responsible Organization: New Jersey Redevelopment Authority

Benefit Type: Area Benefit (Census) Activity Title: PREDEVELOPMENT FUND R2

Activity Status: Under Way

Project Title: Rental Housing

Projected End Date: 07/28/2016

Completed Activity Actual End Date:

Overall	Jan 1 thru Mar 31, 2015	To Date
Total Projected Budget from All Sources:	N/A	\$1,492,500.00
Total Budget:	\$1,500,000.00	\$1,492,500.00
Total Obligated:	\$1,500,000.00	\$1,500,000.00
Total Funds Drawdown	\$81,549.30	\$81,549.30
Program Funds Drawdown:	\$81,549.30	\$81,549.30
Program Income Drawdown:	\$0.00	\$0.00
Program Income Received:	\$0.00	\$0.00
Total Funds Expended:	\$4,931.19	\$4,931.19
New Jersey Redevelopement Authority	\$4,931.19	\$4,931.19
Match Contributed:	\$0.00	\$0.00

Accomplishments Performance Measures				
	This Report Period	c	Cumulative Actual Total / Expecte	d
	Total		Total	
# of Plans or Planning Products		0		0/1

# LMI%:

# **Activity Description:**

The fund would provide financing to assist nonprofit developers to cover the pre-development costs of properties for housing development.

# **Location Description:**

Counties: Atlantic, Bergen, Cape May, Essex, Hudson, Middlesex, Monmouth, Ocean, and Union.

# **Activity Progress Narrative:**

On December 15, 2015, the NJRA financially closed on a loan to Ocean Senior Citizens Housing Corporation for a total of \$500,000. The proceeds will be used to cover eligible costs associated with the pre-development of the plans for the Heritage Village at Oakhurst Project, Monmouth County, NJ. The project is

anticipated to provide 93 units of affordable housing for the age restricted population.

**Beneficiaries Performance Measures** 

These expenditures in R2 are a continuation of the same R1 program. The expenses included in the first quarter of 2015 in were for predevelopment costs associated with the plans of the projects for Ocean Senior Citizens Housing Corporation (Heritage Village) and program delivery in the amount of \$76,525.59, and \$2,721.04, respectively.

On January 29, 2015, the NJRA submitted a funds request for a predevelopment project in the amount of \$102,712.67; which was then subsequently reduced to \$76,525.59 due to invoice revisions. On March 17, 2015 the Borrower advised NJRA that they will not be drawing the funds from the predevelopment loan fund because they were scheduled for financial closing on their construction financing on March 30, 2015. The funded amount of \$76,525.59 was received back on March 19, 2015 and returned via overnight mail to DCA Budget and Finance.

Ne Activity Locations Found	Activity Location: Address	City	State	Zip	Status / Accept Visible on PDF?
Natch Sources     Amount       No Other Funding Sources Found     Amount       Other Funding Sources Found     Amount       Activity Supporting Documents: Activity Supporting Documents: Activity Supporting Documents:     Activity Title: Smark Marka LML-R2       Activity Funding Sources Found     Activity Supporting Documents:       Smarke Activity Number: Smark Marka LML-R2     Activity Supporting Documents:       Activity Supporting Documents:     Activity Status: Under Way       Project Marka LML-R2     Activity Status: Under Way       Project Marka     Project Completed End Date: 07/28/2016       Supporting Documents:     Project Completed Activity Actual End Date: 07/28/2016       National Objective: Low/Mod     N/A       National Objective: Low/Mod     Spars, 2000       Deter End Housing     N/A       Sparse Housing Mortgage Finance Agency     Spars, 2000       Benefit Ype: Direct Budget from All Sources: Total Projected Budget from All Sources: New Jensey Housing Mortgage Finance Agency     Spars, 2000       Project Marka     Spars, 2000     Spars, 2000       Program Funds Drawdown: Total Pudget: Sources     Sources     Sources       Program Income Drawdown: Program Income Received: Total Pudget From All Sources: New Jensey Housing Mortgage Finance Agency     Spars, 2000     Spars, 2000       Program Income Drawdown: Program Income Received: Total Pudge Spreded: New Jensey Housing Mortgage Finance Agency     <	No Activity Locations Found				PUT?
Other Funding Sources     Amount       No Other Funding Sources Found     Activity Supporting Documents: Activity Supporting Documents: None       Status Mark Mark Mark Supporting Documents: None     Activity Title: SMAPUMFA.LM.R2       Status Mark Mark Mark Supporting Documents: None     Activity Title: SMAPUMFA.LM.R2       Status Mark Mark Mark Supporting Documents: None     Activity Title: SMAPUMFA.LM.R2       Project Mark Mark Mark Supporting Documents: SMAPUMFA.LM.R2     Activity Status: Under Way       Project Mark Mark Mark Mark Mark Mark Mark Mark		eted - Detail		А	Mount
No Other Funding Sources Found Activity Supporting Documents: Nore	No Other Match Funding Sources Found	I			
Activity Supporting Documents: Activity Supporting Documents: Nore Grantee Activity Number: SRBA-HHFA-HKI-RUH.R2 Activity Category: Homeomenship Assistance to low- and moderate-income Project Number: SURentHsgR2 Project Start Date: Under Way Project Activity Status: Under Way Project Category: Project Activity Status: Under Way Project Category: Project Category: Project Activity Status: Under Way Project Itile: Rental Housing Project Bonet: Organi Income Drawdown: Program Income Brawdown: Program Income Brawdown: Program Income Received: Status Status Stat	Other Funding Sources			Ато	int
Activity Supporting Documents: None  Grantes Activity Number: SHBA-HMFA-LMI-R2  Activity Title: SANDY HOME BUYER ASSISTANCE PROGRAM HMFA LMI R2 Activity Status: Under Way  Project Number: Project Number: Projected End Date: 07/28/2016 Projected End Date: 07/28/2016 Completed Activity Actual End Date: 07/28/2016 Responsible Organization: New Jersey Housing Mortgage Finance Agency Benefit Type: Direct Benefit (Households) Overall Status Sta	No Other Funding Sources Found				
SHBA-HMFA-LMI-R2 SANDV HOME BUYER ASSISTANCE PROGRAM HMFA LMI R2 Activity Category: Homeownership Assistance to low- and moderate-income Project Number: SolRentHsgR2 Projected Start Date: O7/28/2016 National Objective: Low/Mod Responsible Organization: New Jersey Housing Mortgage Finance Agency Benefit Type: Direct Benefit (Households) Overall Total Projected Budget from All Sources: N/A \$\$,965,000.00 Stat Induget: SolRentS Projected Budget from All Sources: Program Income Drawdown: Program Income Drawdown: Program Income Received: New Jersey Housing Mortgage Finance Agency Responsible Organization: Program Income Drawdown: Program Income Received: New Jersey Housing Mortgage Finance Agency State Completed Activity Actual End Date: SolRentS Performance Measures Coverall Coveration Coverall Coveration Co	Activity Supporting Documents:	nts:			
Homeownership Assistance to low- and moderate-income     Under Way       Project Number: S01RentHsgR2     Project Title: Rental Housing       Projected Start Date: 07/29/2014     Projected End Date: 07/28/2015       National Objective: Low/Mod     Completed Activity Actual End Date: 07/28/2016       National Objective: Low/Mod     Completed Activity Actual End Date: 07/28/2016       National Objective: Low/Mod     Completed Activity Actual End Date: 07/28/2016       New Jersey Housing Mortgage Finance Agency     Jan 1 thru Mar 31, 2015       Benefit Type: Direct Benefit (Households)     To Date       Overall     Jan 1 thru Mar 31, 2015     To Date       Total Projected Budget from All Sources: Total Budget: Total Budget: 90.000     Ky/A     \$5,965,000.00       Total Budget: Program Income Drawdown: Program Income Received: 10 A00     \$872,790.76     \$2,281,997.51       Program Income Received: 10 A00     \$0.00     \$0.00       Program Income Received: 10 A00     \$0.00     \$0.00       New Jersey Housing Mortgage Finance Agency     \$873,553.84     \$2,281,766.21       Match Contributed:     \$0.00     \$0.00       Accomplishments Performance Measures     \$0.00     \$0.00				SISTANCE PROGRAM HMFA	A LMI R2
S01RentHsgR2 Rental Housing Projected Start Date: 07/29/2014 Projected End Date: 07/28/2016 National Objective: Completed Activity Actual End Date: 07/28/2016 National Objective: Completed Activity Actual End Date: Completed End Date: Completed Activity Actual End Date: Completed End Date: Complete End Date: Complete End Date: Completed End Date: Complete End		moderate-income			
07/29/2014 07/28/2016          National Objective: Low/Mod       Completed Activity Actual End Date:         Responsible Organization: New Jersey Housing Mortgage Finance Agency       Semefit Type: Direct Benefit (Households)         Overall       Jan 1 thru Mar 31, 2015       To Date         Overall       Jan 1 thru Mar 31, 2015       To Date         Overall       Jan 1 thru Mar 31, 2015       To Date         Overall       Jan 1 thru Mar 31, 2015       To Date         Overall       N/A       \$5,965,000.00         Total Projected Budget from All Sources:       N/A       \$5,965,000.00         Total Projected Budget addet from All Sources:       N/A       \$5,965,000.00         Total Projected Budget from All Sources:       N/A       \$5,965,000.00         Total Projected Budget from All Sources:       Status       \$2,281,997.51         Program Indos Drawdown:       \$872,790.76       \$2,281,997.51         Program Income Received:       \$80.00       \$40.00       \$40.00         Program Income Received:       \$873,553.84       \$2,281,766.21         New Jersey Housing Mortgage Finance Agency       \$873,553.84       \$2,281,766.21         Match Contributed:       \$0.00       \$0.00       \$0.00         Accomplishments Performance Measures       Total       Cumulative Actual Total / Expected <th></th> <th></th> <th></th> <th></th> <th></th>					
Low/Mod Responsible Organization: New Jersey Housing Mortgage Finance Agency Benefit Type: Direct Benefit (Households) Overal Total Projected Budget from All Sources: Total Projected Budget from All Sources: (\$1,000,000.00) \$5,965,000.00 Total Budget: (\$1,000,000.00) \$5,965,000.00 Total Obligated: (\$1,000,000.00) \$5,965,000.00 Total Obligated: \$872,790.76 \$2,281,997.51 Program Funds Drawdown: \$872,790.76 \$2,281,997.51 Program Income Drawdown: \$872,790.76 \$2,281,997.51 Program Income Drawdown: \$873,553.84 \$2,281,976.521 New Jersey Housing Mortgage Finance Agency \$873,553.84 \$2,281,766.21 Match Contributed: \$100 \$ Cumulative Actual Total / Expected Total Total					
New Jersey Housing Mortgage Finance Agency Benefit Type: Direct Benefit (Households) Overall Jan 1 thru Mar 31, 2015 To Date Total Projected Budget from All Sources: N/A \$5,965,000.00 Total Budget: (\$1,000,000.00) \$5,965,000.00 Total Judgs CONTRACTION (\$1,000,000.00) \$5,965,000.00 Total Funds Drawdown: \$872,790.76 \$2,281,997.51 Program Funds Drawdown: \$872,790.76 \$2,281,997.51 Program Funds Drawdown: \$80.00 \$0.00 Program Income Received: \$0.00 \$0.00 Total Funds Expended: \$80.00 \$0.00 Total Funds Expended: \$873,553.84 \$2,281,766.21 New Jersey Housing Mortgage Finance Agency \$873,553.84 \$2,281,766.21 Match Contributed: \$0.00 \$0.00 Store Housing Mortgage Finance Measures			Completed Activity Act	tual End Date:	
Direct Benefit (Households)       Overall     Jan 1 thru Mar 31, 2015     To Date       Total Projected Budget from All Sources:     N/A     \$5,965,000.00       Total Budget:     (\$1,000,000.00)     \$5,965,000.00       Total Obligated:     (\$1,000,000.00)     \$5,965,000.00       Total Funds Drawdown     \$872,790.76     \$2,281,997.51       Program Funds Drawdown:     \$0.00     \$0.00       Program Income Drawdown:     \$0.00     \$0.00       Program Income Received:     \$0.00     \$0.00       Total Funds Expended:     \$873,553.84     \$2,281,766.21       New Jersey Housing Mortgage Finance Agency     \$873,553.84     \$2,281,766.21       Match Contributed:     \$0.00     \$0.00		Agency			
Total Projected Budget from All Sources:       N/A       \$5,965,000.00         Total Budget:       (\$1,000,000.00)       \$5,965,000.00         Total Obligated:       (\$1,000,000.00)       \$5,965,000.00         Total Funds Drawdown       \$872,790.76       \$2,281,997.51         Program Funds Drawdown:       \$0.00       \$0.00         Program Income Drawdown:       \$0.00       \$0.00         Program Income Received:       \$0.00       \$0.00         Total Funds Expended:       \$873,553.84       \$2,281,976.21         New Jersey Housing Mortgage Finance Agency       \$873,553.84       \$2,281,766.21         Match Contributed:       \$0.00       \$0.00         Accomplishments Performance Measures       \$0.00       \$0.00         This Report Period       Cumulative Actual Total / Expected         Total       Total       Total					
Total Budget:       (\$1,000,000.00)       \$5,965,000.00         Total Obligated:       (\$1,000,000.00)       \$5,965,000.00         Total Funds Drawdown       \$872,790.76       \$2,281,997.51         Program Funds Drawdown:       \$0.00       \$0.00         Program Income Drawdown:       \$0.00       \$0.00         Program Income Received:       \$0.00       \$0.00         Total Funds Expended:       \$873,553.84       \$2,281,976.21         New Jersey Housing Mortgage Finance Agency       \$873,553.84       \$2,281,766.21         Match Contributed:       \$0.00       \$0.00         Accomplishments Performance Measures       This Report Period       Cumulative Actual Total / Expected         Total       Total       Total       Total	Overall		Jan	1 thru Mar 31, 2015	To Date
Total Obligated:       (\$1,000,000.00)       \$5,965,000.00         Total Funds Drawdown       \$872,790.76       \$2,281,997.51         Program Funds Drawdown:       \$872,790.76       \$2,281,997.51         Program Income Drawdown:       \$0.00       \$0.00         Program Income Received:       \$0.00       \$0.00         Total Funds Expended:       \$873,553.84       \$2,281,766.21         New Jersey Housing Mortgage Finance Agency       \$873,553.84       \$2,281,766.21         Match Contributed:       \$0.00       \$0.00         Accomplishments Performance Measures       This Report Period       Cumulative Actual Total / Expected		irces:		N/A	
Total Funds Drawdown\$\$872,790.76\$\$2,281,997.51Program Funds Drawdown:\$\$872,790.76\$\$2,281,997.51Program Income Drawdown:\$0.00\$0.00Program Income Received:\$0.00\$0.00Total Funds Expended:\$\$873,553.84\$\$2,281,766.21New Jersey Housing Mortgage Finance Agency\$\$873,553.84\$\$2,281,766.21Match Contributed:\$0.00\$0.00\$\$0.00\$\$0.00\$\$0.00\$\$0.00\$\$\$0.00\$\$\$\$\$\$\$\$\$\$0.00\$	-				
Program Funds Drawdown:\$872,790.76\$2,281,997.51Program Income Drawdown:\$0.00\$0.00Program Income Received:\$0.00\$0.00Total Funds Expended:\$873,553.84\$2,281,766.21New Jersey Housing Mortgage Finance Agency\$873,553.84\$2,281,766.21Match Contributed:\$0.00\$0.00***********************************	-				
Program Income Received:       \$0.00       \$0.00         Total Funds Expended:       \$873,553.84       \$2,281,766.21         New Jersey Housing Mortgage Finance Agency       \$873,553.84       \$2,281,766.21         Match Contributed:       \$0.00       \$0.00         Accomplishments Performance Measures       This Report Period       Cumulative Actual Total / Expected         Total       Total       Total       Total					
Total Funds Expended:       \$873,553.84       \$2,281,766.21         New Jersey Housing Mortgage Finance Agency       \$873,553.84       \$2,281,766.21         Match Contributed:       \$0.00       \$0.00         Accomplishments Performance Measures       This Report Period       Cumulative Actual Total / Expected         Total       Total       Total       Total	Program Income Drawdown:			\$0.00	\$0.00
New Jersey Housing Mortgage Finance Agency     \$873,553.84     \$2,281,766.21       Match Contributed:     \$0.00     \$0.00       Accomplishments Performance Measures     This Report Period     Cumulative Actual Total / Expected       Total     Total     Total	-				
Match Contributed: Accomplishments Performance Measures This Report Period Cumulative Actual Total / Expected Total Total		anco Agonov			
This Report Period Cumulative Actual Total / Expected Total Total Total		unce rigency			
	Accomplishments Performan	ice Measures		Cumulative A	
# 01 FOUSING UNITS 18 42/110	# of Housing Unit-		Total	10	
# of Singlefamily Units 18 42/110	-				

**This Report Period** 

**Cumulative Actual Total / Expected** 

	Low	Mod	Total	Low	Mod	Total Low/Mod%	
# of Households	18	0	18	42/55	0/55	42/110	100
# Owner Households	18	0	18	42/55	0/55	42/110	100

# **Cumulative Race Total**

		This Report Period						Cumulative Actual Total				
		Owner		Renter	Tot	al Households		Owner Renter			Total Households	
Direct Benefit (Households)		Hispanic/Latino	Total	Hispanic/Latino	Total	Hispanic/Latino	Total	Hispanic/Latino	Total	Hispanic/Latino	Total	Hispanic/Latino
White	15	3	0	0	15	3	32	4	0	0	32	4
Black/African American	1	0	0	0	1	0	3	0	0	0	3	0
Asian	2	0	0	0	2	0	5	0	0	0	5	0
Households Female	9		0		9		17		0		17	
Unknown	0	0	0	0	0	0	2	0	0	0	2	0

# **Activity Description:**

Superstorm Sandy depleted both owner-occupied and rental housing stock, causing rents to increase. The Sandy Home Buyer Assistance program will provide low and moderate income households the opportunity to purchase a home by providing financial incentives to do so. The program will not only provide an affordable alternative to leasing, but will create a market for rebuilt and restored homes. (LMI) (SF) Round 1 - Activation 2 07/29/14-07/28/16.

# **Location Description:**

Counties: Atlantic, Bergen, Cape May, Essex, Hudson, Middlesex, Monmouth, Ocean, and Union.

# **Activity Progress Narrative:**

This is the same program and continuation of funds from SHBA-HMFA-LMI-R1. In the first quarter of 2015, 18 families received mortgages. For this program DEP environmentally cleared 33 applications from HMFA.

Activity Location: Address	City	State	Zip	Status / Accept Visible on PDF?
No Activity Locations Found				
Other Funding Sources Budge Match Sources	eted - Detail		A	Amount
No Other Match Funding Sources Found				
Other Funding Sources			Amou	unt
No Other Funding Sources Found				
Activity Supporting Documen Activity Supporting Documents: None	its:			
Grantee Activity Number: SNH-HMFA-02463-LMI-R2		Activity Title: CAPSTAN SUPPOTIVE HOUSING R2		
Activity Category: Affordable Rental Housing		Activity Status: Under Way		
Project Number: S01RentHsgR2		Project Title: Rental Housing		
Projected Start Date: 07/29/2014		Projected End Date: 07/28/2016		

Completed Activity Actual End Date:

Responsible Organization:
New Jersey Housing Mortgage Finance Agency

Benefit Type: Direct Benefit (Households)

National Objective:

Low/Mod

Overall	Jan 1 thru Mar 31, 2015	To Date
Total Projected Budget from All Sources:	N/A	\$4,020.02
Total Budget:	\$4,020.02	\$4,020.02
Total Obligated:	\$4,020.02	\$4,020.02
Total Funds Drawdown	\$0.00	\$0.00
Program Funds Drawdown:	\$0.00	\$0.00
Program Income Drawdown:	\$0.00	\$0.00
Program Income Received:	\$0.00	\$0.00
Total Funds Expended:	\$0.00	\$0.00
New Jersey Housing Mortgage Finance Agency	\$0.00	\$0.00
Match Contributed:	\$0.00	\$0.00

**Accomplishments Performance Measures** 

	This Report Period	Cumula	tive Actual Total / Expected
	Total		Total
# of Properties		0	0/1
	This Report Period	Cumula	tive Actual Total / Expected
	Total		Total

	Total	Total
# of Housing Units	0	0/8
# of Multifamily Units	0	0/8

# **Beneficiaries Performance Measures**

	This Report Period			Cumulative Actual Total / Expected			
	Low	Mod	Total	Low	Mod	Total Low/Mod%	
# of Households	0	0	0	0/8	0/0	0/8	0
# Renter Households	0	0	0	0/8	0/0	0/8	0

# **Activity Description:**

8 LMI UNITS AFFORDABLE RENTAL HOUSING WITHIN OCEAN COUNTY.

# **Location Description:**

OCEAN COUNTY.

# **Activity Progress Narrative:**

Property will finish drawing down CDBG-DR Funds in the second quarter of 2015. Construction is over 85% complete and should be completed in 2015. The total project cost is funded through leveraging the CDBG-DR funds with tax credits and/or private financing.

Activity Location: Address	City	State	Zip	Status / Accept Visible on PDF?
No Activity Locations Found				
Other Funding Sources Budg Match Sources	geted - Detail		,	Amount
No Other Match Funding Sources Foun	d			
Other Funding Sources			Amo	unt
No Other Funding Sources Found				
Activity Supporting Docume Activity Supporting Documents: None	ents:			

Grantee Activity Number: SNH-HMFA-02669-LMI-R2

Activity Category: Affordable Rental Housing Activity Title: HIGH STREET HEIGHTS R2

Activity Status: Under Way

0/6

Project Number: S01RentHsgR2

Projected Start Date: 07/29/2014

National Objective: Low/Mod

Responsible Organization: New Jersey Housing Mortgage Finance Agency

# Benefit Type: Direct Benefit (Households)

Overall	Jan 1 thru Mar 31, 2015	To Date
Total Projected Budget from All Sources:	N/A	\$131,439.77
Total Budget:	\$131,439.77	\$131,439.77
Total Obligated:	\$131,439.77	\$131,439.77
Total Funds Drawdown	\$4,779.63	\$4,779.63
Program Funds Drawdown:	\$4,779.63	\$4,779.63
Program Income Drawdown:	\$0.00	\$0.00
Program Income Received:	\$0.00	\$0.00
Total Funds Expended:	\$4,779.63	\$4,779.63
New Jersey Housing Mortgage Finance Agency	\$4,779.63	\$4,779.63
Match Contributed:	\$0.00	\$0.00

Project Title:

Rental Housing

07/28/2016

Projected End Date:

**Completed Activity Actual End Date:** 

0

**Accomplishments Performance Measures** 

	This Report Period		Cumulative Actual Total / Expect	ted
	Total		Total	
# of Properties		0		0/1
	This Report Period		Cumulative Actual Total / Exped	ted
	Total		Total	
# of Housing Units		0		0/6

# of Multifamily Units

# **Beneficiaries Performance Measures**

	This Report Period			Cumulative Actual Total / Expected			
	Low	Mod	Total	Low	Mod	Total Low,	/Mod%
# of Households	0	0	0	0/6	0/0	0/6	0
# Renter Households	0	0	0	0/6	0/0	0/6	0

# **Activity Description:**

6 LMI UNITS OF AFFORDABLE RENTAL HOUSING WITHIN ESSEX COUNTY.

# **Location Description:**

ESSEX COUNTY.

#### **Activity Progress Narrative:**

Project started to draw down their CDBG-DR funds in the second quarter of 2014. The Property will continue to draw down the funds in 2015. Construction is over 55% completed and is expected to be completed in 2015. The total project cost is funded through leveraging the CDBG-DR funds with tax credits and/or private financing.

Activity Location: Address	City	State	Zip Status / Accept Visible
No Activity Locations Found			PDF?
Other Funding Sources Budg Match Sources	geted - Detail		Amount
No Other Match Funding Sources Foun	t		
Other Funding Sources			Amount
No Other Funding Sources Found			

# https://drgr.hud.gov/DRGRWeb/qpr.do? url=report.do&submit=Landing& submit=View... 4/30/2015

# Activity Supporting Documents:

Activity Supporting Documents: None

#### Grantee Activity Number: SNH-HMFA-02687-LMI-R2

Activity Category: Affordable Rental Housing

Project Number: S01RentHsgR2

Projected Start Date: 07/29/2014

National Objective: Low/Mod

Responsible Organization: New Jersey Housing Mortgage Finance Agency

Benefit Type: Direct Benefit (Households) Activity Title: MARY'S HOUSE LMI R2

Activity Status: Under Way

Project Title: Rental Housing

Projected End Date: 07/28/2016

**Completed Activity Actual End Date:** 

Overall	Jan 1 thru Mar 31, 2015	To Date
Total Projected Budget from All Sources:	N/A	\$1,876,000.00
Total Budget:	\$1,876,000.00	\$1,876,000.00
Total Obligated:	\$1,876,000.00	\$1,876,000.00
Total Funds Drawdown	\$0.00	\$0.00
Program Funds Drawdown:	\$0.00	\$0.00
Program Income Drawdown:	\$0.00	\$0.00
Program Income Received:	\$0.00	\$0.00
Total Funds Expended:	\$0.00	\$0.00
New Jersey Housing Mortgage Finance Agency	\$0.00	\$0.00
Match Contributed:	\$0.00	\$0.00

# **Accomplishments Performance Measures**

	This Report Period	Cumul	ative Actual Total / Expected
	Total		Total
# of Properties		0	0/1

	This Report Period Total	Cumulative Actual Total / E Total	xpected
# of Housing Units		0	0/24
# of Multifamily Units		0	0/24

#### **Beneficiaries Performance Measures**

	This Report Period			Cumulative Actual Total / Expected			
	Low	Mod	Total	Low	Mod	Total Low/	Mod%
# of Households	0	0	0	0/24	0/0	0/24	0
# Renter Households	0	0	0	0/24	0/0	0/24	0

#### **Activity Description:**

24 LMI UNITS OF AFFORDABLE RENTAL HOUSING IN ESSEX COUNTY.

# **Location Description:**

NEWARK, ESSEX COUNTY.

# **Activity Progress Narrative:**

Project will be going for financial closing on the CDBG-DR Funds in the second quarter of 2015. The total project cost is funded through leveraging the CDBG-DR Funds with tax credits and/or private funding.

# **Activity Location:**

Address	City	State	Zip	Status / Acce	ept Visible on PDF?
No Activity Locations Found					
Other Funding Sources Budgeted - Det Match Sources	tail		An	nount	
No Other Match Funding Sources Found					
Other Funding Sources			Amour	ıt	
No Other Funding Sources Found					
Activity Supporting Documents: Activity Supporting Documents: None					

Grantee Activity Number: SNH-HMFA-02709-LMI-R2
Activity Category:

Affordable Rental Housing

Project Number: S01RentHsgR2

Projected Start Date: 07/29/2014

National Objective: Low/Mod

Responsible Organization: New Jersey Housing Mortgage Finance Agency

Benefit Type: Direct Benefit (Households)

Activity Title:		
DINA'S DWELLING	LMI	R2

Activity Status: Under Way

Project Title: Rental Housing

Projected End Date: 07/28/2016

**Completed Activity Actual End Date:** 

Overall	Jan 1 thru Mar 31, 2015	To Date
Total Projected Budget from All Sources:	N/A	\$545,348.41
Total Budget:	\$416,348.41	\$545,348.41
Total Obligated:	\$416,348.41	\$416,348.41
Total Funds Drawdown	\$222,345.00	\$222,345.00
Program Funds Drawdown:	\$222,345.00	\$222,345.00
Program Income Drawdown:	\$0.00	\$0.00
Program Income Received:	\$0.00	\$0.00
Total Funds Expended:	\$222,345.00	\$222,345.00
New Jersey Housing Mortgage Finance Agency	\$222,345.00	\$222,345.00
Match Contributed:	\$0.00	\$0.00

# **Accomplishments Performance Measures**

	This R	eport Period	1	Cumula	ative Actual	Total / Expec	ted
		Total			Tot	al	
# of Properties				0			0/1
	This R	eport Perioc	ł	Cumula	ative Actual	Total / Expec	ted
		Total			Tot	al	
# of Housing Units				0			0/10
# of Multifamily Units				0			0/10
Beneficiaries Performance Measures							
	This Report Period Cumulative Actua			ve Actual To	tual Total / Expected		
	Low	Mod	Total	Low	Mod	Total Low,	/Mod%
# of Households	0	0	0	0/10	0/0	0/10	0
# Renter Households	0	0	0	0/10	0/0	0/10	0

# **Activity Description:**

10 LMI UNITS OF AFFORDABLE RENTAL HOUSING IN MIDDLESEX COUNTY.

# **Location Description:**

NEW BRUNSWICK, MIDDLESEX COUNTY.

# **Activity Progress Narrative:**

Property financially closed in the end of 2014 and started to draw down their CDBG-DR Funds in the beginning of 2015. Construction is 30% completed. The total project cost is funded through leveraging the CDBG-DR funds with tax credits and/or private funding.

Activity Location: Address	City	State	Zip	Status / Accept Visible on PDF?
No Activity Locations Found				
Other Funding Sources Bu Match Sources	udgeted - Detail		A	mount
No Other Match Funding Sources Fo	bund			
Other Funding Sources			Αποι	int
No Other Funding Sources Found				

# Activity Supporting Documents: Activity Supporting Documents:

None

Grantee Activity Number:	
SNH-HMFA-02722-LMI-R2	

Activity Category: Affordable Rental Housing

Project Number: S01RentHsgR2

Projected Start Date: 07/29/2014

National Objective: Low/Mod

Responsible Organization: New Jersey Housing Mortgage Finance Agency

Benefit Type: Direct Benefit (Households)

Activity Title: DANFORTH SUPPORTIVE HOUSING II LMI R2
Activity Status:

Under Way

Project Title: Rental Housing

Projected End Date: 07/28/2016

**Completed Activity Actual End Date:** 

Overall	Jan 1 thru Mar 31, 2015	To Date
Total Projected Budget from All Sources:	N/A	\$140,326.30
Total Budget:	\$172,388.00	\$140,326.30
Total Obligated:	\$172,388.00	\$172,388.00
Total Funds Drawdown	\$0.00	\$0.00
Program Funds Drawdown:	\$0.00	\$0.00
Program Income Drawdown:	\$0.00	\$0.00
Program Income Received:	\$0.00	\$0.00
Total Funds Expended:	\$0.00	\$0.00
New Jersey Housing Mortgage Finance Agency	\$0.00	\$0.00
Match Contributed:	\$0.00	\$0.00

Accomplishments Performance Measures				
	This Report Period		Cumulative Actual Total / Expected	d
	Total		Total	
# of Properties		0		0/1

	This Report Period	Cumulative Actual To	tal / Expected
	Total	Total	
# of Housing Units		0	0/4
# of Singlefamily Units		0	0/4
Beneficiaries Performance Measures			

	This Report Period			Cumulati	ve Actual To	otal / Expecte	d
	Low	Mod	Total	Low	Mod	Total Low,	/Mod%
# of Households	0	0	0	0/4	0/0	0/4	0
# Renter Households	0	0	0	0/4	0/0	0/4	0

# **Activity Description:**

4 LMI UNITS OF AFFORDABLE RENTAL HOUSING IN HUDSON COUNTY.

# **Location Description:**

JERSEY CITY, HUDSON COUNTY.

# **Activity Progress Narrative:**

The project financially closed on CDBG-DR Funds in the second quarter of 2015. The total project cost is funded through leveraging the CDBG-DR Funds with tax credits and/or private funding.

Activity Location: Address	City	State	Zip	Status / Accept Visible on PDF?
No Activity Locations Found				
Other Funding Sources Bu Match Sources	dgeted - Detail		А	mount
No Other Match Funding Sources Fo	und			
Other Funding Sources			Amou	nt
No Other Funding Sources Found				
Anti-ite Commenting Deserv				

# **Activity Supporting Documents: Activity Supporting Documents:**

None

# Grantee Activity Number: SNH-HMFA-02724-LMI-R2

Activity Category: Affordable Rental Housing

Project Number: S01RentHsgR2

#### **Projected Start Date:** 07/29/2014

National Objective: Low/Mod

Responsible Organization: New Jersey Housing Mortgage Finance Agency

Benefit Type: Direct Benefit (Households)

Activity Title: DANFORTH SUPPORTIVE HOUSING 1 LMI R2

Activity Status: Under Way

**Project Title:** Rental Housing

**Projected End Date:** 07/28/2016

**Completed Activity Actual End Date:** 

Overall	Jan 1 thru Mar 31, 2015	To Date
Total Projected Budget from All Sources:	N/A	\$328,890.00
Total Budget:	\$328,890.00	\$328,890.00
Total Obligated:	\$328,890.00	\$328,890.00
Total Funds Drawdown	\$0.00	\$0.00
Program Funds Drawdown:	\$0.00	\$0.00
Program Income Drawdown:	\$0.00	\$0.00

00 \$0.00
\$0.00
\$0.00
90 \$0.00
0

Accomplishments Performance Measures				
	This Report Period		<b>Cumulative Actual Total / Expecte</b>	d
	Total		Total	
# of Properties		0		0/1
# of Housing Units # of Singlefamily Units	This Report Period Total	0 0	Cumulative Actual Total / Expecte Total	o/4 0/4 0/4

# **Beneficiaries Performance Measures**

	This Report Period			Cumulative Actual Total / Expected			d
	Low	Mod	Total	Low	Mod	Total Low/	/Mod%
# of Households	0	0	0	0/4	0/0	0/4	0
# Renter Households	0	0	0	0/4	0/0	0/4	0

# **Activity Description:**

4 LMI UNITS OF AFFORDABLE RENTAL HOUSING IN HUDSON COUNTY.

## **Location Description:**

JERSEY CITY, HUDSON COUNTY.

# **Activity Progress Narrative:**

The project financially closed on CDBG-DR Funds in the second quarter of 2015. The total project cost is funded through leveraging the CDBG-DR Funds with tax credits and/or private funding.

# **Activity Location:**

Address	City	State	Zip	Status / Accept Visible on PDF?
No Activity Locations Found				
Other Funding Sources Bud Match Sources	geted - Detail		А	mount
No Other Match Funding Sources Fou	nd			
Other Funding Sources			Amou	int
No Other Funding Sources Found				

# **Activity Supporting Documents:**

Activity Supporting Documents: None

National Objective:

Low/Mod

 Grantee Activity Number:
 Activity Title:

 SNH-HMFA-02888-LMI-R2
 ALPHA DRIVE SUPPORTIVE HOUSING R2

 Activity Category:
 Activity Status:

 Affordable Rental Housing
 Under Way

 Project Number:
 Project Title:

 S01RentHsgR2
 Rental Housing

 Projected Start Date:
 07/28/2016

 07/29/2014
 07/28/2016

Completed Activity Actual End Date:

https://drgr.hud.gov/DRGRWeb/qpr.do? url=report.do&submit=Landing& submit=View... 4/30/2015

# **Responsible Organization:**

New Jersey Housing Mortgage Finance Agency

Benefit Type: Direct Benefit (Households)

Overall	Jan 1 thru Mar 31, 2015	To Date
Total Projected Budget from All Sources:	N/A	\$118,275.05
Total Budget:	\$118,275.05	\$118,275.05
Total Obligated:	\$118,275.05	\$118,275.05
Total Funds Drawdown	\$5,120.63	\$5,120.63
Program Funds Drawdown:	\$5,120.63	\$5,120.63
Program Income Drawdown:	\$0.00	\$0.00
Program Income Received:	\$0.00	\$0.00
Total Funds Expended:	\$5,120.63	\$5,120.63
New Jersey Housing Mortgage Finance Agency	\$5,120.63	\$5,120.63
Match Contributed:	\$0.00	\$0.00

# **Accomplishments Performance Measures**

	This Report Period Total	Cumulative Actual Total / Expected Total		
# of Properties		0/1		
	This Report Period		Cumulative Actual Total / Expecte	d
	Total		Total	
# of Housing Units		0		0/6
# of Multifamily Units		0		0/6

# **Beneficiaries Performance Measures**

	This Report Period			Cumulative Actual Total / Expected			
	Low	Mod	Total	Low	Mod	Total Low/Mod%	
# of Households	0	0	0	0/6	0/0	0/6	0
# Renter Households	0	0	0	0/6	0/0	0/6	0

# **Activity Description:**

6 LMI UNITS OF AFFORDABLE RENTAL HOUSING WITHIN ESSEX COUNTY.

# **Location Description:**

ESSEX COUNTY.

# **Activity Progress Narrative:**

Property has begun drawing down CDBG-DR Funds. Construction is over 55% completed and is expected to be completed in 2015. The total project cost is funded through leveraging the CDBGDR funds with tax credits and/or private financing.

Activity Location:				
Address	City	State	Zip	Status / Accept Visible on PDF?
No Activity Locations Found				
Other Funding Sources B Match Sources	udgeted - Detail		Aı	nount
No Other Match Funding Sources F	Found			
Other Funding Sources			Amou	nt
No Other Funding Sources Found				
Activity Supporting Docu				

None

Grantee Activity Number: SNH-HMFA-02893-LMI-R2	Activity Title: LANDIS AVENUE LMI R2	
Activity Category: Affordable Rental Housing	Activity Status: Under Way	
Project Number: S01RentHsgR2	Project Title: Rental Housing	
Projected Start Date: 07/29/2014	Projected End Date: 07/28/2016	
National Objective: Low/Mod	Completed Activity Actual End Date:	
Responsible Organization: New Jersey Housing Mortgage Finance Agency		
Benefit Type: Direct Benefit (Households)		
Overall	Jan 1 thru Mar 31, 2015	To Date
Total Projected Budget from All Sources:	N/A	\$222,272.98
Total Budget:	\$222,272.98	\$222,272.98
Total Obligated:	\$222,272.98	\$222,272.98
Total Funds Drawdown	\$95,251.40	\$95,251.40
Program Funds Drawdown:	\$95,251.40	\$95,251.40
Program Income Drawdown:	\$0.00	\$0.00
Program Income Received:	\$0.00	\$0.00
Total Funds Expended:	\$95,251.40	\$95,251.40
New Jersey Housing Mortgage Finance Agency	\$95,251.40	\$95,251.40
Match Contributed:	\$0.00	\$0.00

	This Report Period Total	Cumulative Actual Total / Expected Total		
# of Properties		0		0/1
	This Devest Deviad			
	This Report Period		Cumulative Actual Total / Expecte	a
	Total		Total	
# of Housing Units		0		0/4
# of Singlefamily Units		0		0/4

# **Beneficiaries Performance Measures**

	This Report Period			Cumulative Actual Total / Expected			
	Low	Mod	Total	Low	Mod	Total Low/Mod%	
# of Households	0	0	0	0/4	0/0	0/4	0
# Renter Households	0	0	0	0/4	0/0	0/4	0

# **Activity Description:**

4 LMI UNITS OF AFFORDABLE RENTAL HOUSING IN ATLANTIC COUNTY.

# **Location Description:**

BUENA VISTA TOWNSHIP, ATLANTIC COUNTY.

# **Activity Progress Narrative:**

Project financially closed on their CDBG-DR Funds in 2014. Program is reviewing draw downs in the first quarter of 2015. Construction is over 70% completed and will continue through 2015. The total project cost is funded through leveraging the CDBG-DR Funds with tax credits and/or private financing.

Activity Location: Address	City	State	Zip	on
No Activity Locations Found				PDF?

**Other Funding Sources Budgeted - Detail** 

Amount

Amount

Match Sources

No Other Match Funding Sources Found

# **Other Funding Sources**

No Other Funding Sources Found

# **Activity Supporting Documents:**

Activity Supporting Documents:

None

Grantee Activity Number: SNH-HMFA-02895-LMI-R2

Activity Category: Affordable Rental Housing

Project Number: S01RentHsgR2

Projected Start Date: 07/29/2014

National Objective: Low/Mod

Responsible Organization: New Jersey Housing Mortgage Finance Agency

Benefit Type: Direct Benefit (Households) Activity Title: TENAFLY SUPPORTIVE HOUSING LMI R2

Activity Status: Under Way

Project Title: Rental Housing

Projected End Date: 07/28/2016

**Completed Activity Actual End Date:** 

Total Projected Budget from All Sources:         N/A         \$360,410.03           Total Budget:         \$360,410.03         \$360,410.03           Total Obligated:         \$360,410.03         \$360,410.03           Total Obligated:         \$360,410.03         \$360,410.03           Total Funds Drawdown         \$0.00         \$0.00           Program Funds Drawdown:         \$0.00         \$0.00           Program Income Drawdown:         \$0.00         \$0.00           Program Income Received:         \$0.00         \$0.00           Total Funds Expended:         \$0.00         \$0.00           New Jersey Housing Mortgage Finance Agency         \$0.00         \$0.00           Match Contributed:         \$0.00         \$0.00	Overall	Jan 1 thru Mar 31, 2015	To Date
Total Obligated:         \$360,410.03         \$360,410.03           Total Funds Drawdown         \$0.00         \$0.00           Program Funds Drawdown:         \$0.00         \$0.00           Program Income Drawdown:         \$0.00         \$0.00           Program Income Received:         \$0.00         \$0.00           Total Funds Expended:         \$0.00         \$0.00           New Jersey Housing Mortgage Finance Agency         \$0.00         \$0.00	Total Projected Budget from All Sources:	N/A	\$360,410.03
Total Funds Drawdown\$0.00\$0.00Program Funds Drawdown:\$0.00\$0.00Program Income Drawdown:\$0.00\$0.00Program Income Received:\$0.00\$0.00Total Funds Expended:\$0.00\$0.00New Jersey Housing Mortgage Finance Agency\$0.00\$0.00	Total Budget:	\$360,410.03	\$360,410.03
Program Funds Drawdown:\$0.00\$0.00Program Income Drawdown:\$0.00\$0.00Program Income Received:\$0.00\$0.00Total Funds Expended:\$0.00\$0.00New Jersey Housing Mortgage Finance Agency\$0.00\$0.00	Total Obligated:	\$360,410.03	\$360,410.03
Program Income Drawdown:\$0.00\$0.00Program Income Received:\$0.00\$0.00Total Funds Expended:\$0.00\$0.00New Jersey Housing Mortgage Finance Agency\$0.00\$0.00	Total Funds Drawdown	\$0.00	\$0.00
Program Income Received:\$0.00\$0.00Total Funds Expended:\$0.00\$0.00New Jersey Housing Mortgage Finance Agency\$0.00\$0.00	Program Funds Drawdown:	\$0.00	\$0.00
Total Funds Expended:\$0.00\$0.00New Jersey Housing Mortgage Finance Agency\$0.00\$0.00\$0.00\$0.00\$0.00	Program Income Drawdown:	\$0.00	\$0.00
New Jersey Housing Mortgage Finance Agency\$0.00\$0.00	Program Income Received:	\$0.00	\$0.00
, , , , , , , , , , , , , , , , , , , ,	Total Funds Expended:	\$0.00	\$0.00
Match Contributed:         \$0.00         \$0.00	New Jersey Housing Mortgage Finance Agency	\$0.00	\$0.00
	Match Contributed:	\$0.00	\$0.00

# **Accomplishments Performance Measures**

	This Report Period Total	Cumulative Actual Total / Expected Total		
# of Properties		0		0/1
	This Report Period		Cumulative Actual Total / Expected	
	Total		Total	
# of Housing Units		0		0/6
# of Multifamily Units		0		0/6
Beneficiaries Performance Measures				
	This Depart Deried	<u>c</u> .	imulative Actual Total / Expected	

	This Report Period			Cumulative Actual Total / Expected			
	Low		Total	Low	Mod	Total Low/Mod%	
# of Households	0	0	0	0/6	0/0	0/6	0
# Renter Households	0	0	0	0/6	0/0	0/6	0

# **Activity Description:**

6 LMI UNITS OF AFFORDABLE RENTAL HOUSING IN BERGEN COUNTY.

# **Location Description:**

TENAFLY TOWNSHIP, BERGEN COUNTY.

# **Activity Progress Narrative:**

Project financially closed and program drawdowns of their CDBG-DR funds were submitted for processing in 2014. Construction will be continuing in 2015. The total project cost is funded through leveraging the CDBG-DR funds with tax credits and/or private financing.

Activity Location: Address	City	State	Zip	Status / Acce	pt Visible on PDF?
No Activity Locations Found					
Other Funding Sources Budgeted - D Match Sources	etail		An	nount	
No Other Match Funding Sources Found					
Other Funding Sources			Amoun	it	
No Other Funding Sources Found					

# **Activity Supporting Documents:** Activity Supporting Documents:

None

Grantee Activity Number: SNH-HMFA-02901-LMI-R2	Activity Title: ASHWOOD DRIVE SUPPORT		
Activity Category: Affordable Rental Housing	Activity Status: Under Way		
-			
Project Number: S01RentHsgR2	Project Title: Rental Housing		
SUTREITINGKZ	Rental Housing		
Projected Start Date:	Projected End Date:		
07/29/2014	07/28/2016		
National Objective: Low/Mod	Completed Activity Actua	al End Date:	
Responsible Organization: New Jersey Housing Mortgage Finance Agency			
Benefit Type: Direct Benefit (Households)			
Overall	Jan 1	thru Mar 31, 2015	To Date
Total Projected Budget from All Sources: Total Budget:		N/A \$224,000.00	\$390,333.33 \$390,333.33
Total Obligated:		\$224,000.00	\$390,333.33
Total Funds Drawdown		\$224,000.00	\$224,000.00
Program Funds Drawdown:		\$0.00	\$0.00
Program Income Drawdown:		\$0.00	\$0.00
Program Income Received:		\$0.00	\$0.00
Total Funds Expended:		\$0.00	\$0.00
New Jersey Housing Mortgage Finance Agency		\$0.00	\$0.00
Match Contributed:		\$0.00	\$0.00
Accomplishments Performance Measures			
-	This Report Period	Cumulative Actual	Total / Expected
	Total	Tota	al
# of Properties		0	0/1

	This Report Period Total		tual Total / Expected Total
# of Housing Units		0	0/4
# of Singlefamily Units		0	0/4

**Beneficiaries Performance Measures** 

	This Report Period		Cumulative Actual Total / Exp			d	
	Low	Mod	Total	Low	Mod	Total Low/	/Mod%
# of Households	0	0	0	0/4	0/0	0/4	0
# Renter Households	0	0	0	0/4	0/0	0/4	0

# **Activity Description:**

4 LMI UNITS OF AFFORDABLE RENTAL HOUSING IN OCEAN COUNTY.

# **Location Description:**

BRICK TOWNSHIP, OCEAN COUNTY.

# **Activity Progress Narrative:**

This project financially closed on their CDBG-DR Funds in the first quarter of 2015. The total project cost is funded through leveraging the CDBG-DR Funds with tax credits and/or private funding.

Activity Location: Address	City	State	Zip	Status / Accept Visible on PDF?
No Activity Locations Found				
Other Funding Sources Bu Match Sources	dgeted - Detail		,	Amount
No Other Match Funding Sources Fo	und			
Other Funding Sources			Amo	unt
No Other Funding Sources Found				

#### **Activity Supporting Documents:**

Activity Supporting Documents: None

Grantee Activity Number: SNH-HMFA-02902-LMI-R2	Activity Title: TEXAS ROAD SUPPORTIVE HOUSING R2	
Activity Category: Affordable Rental Housing	<b>Activity Status:</b> Under Way	
Project Number: S01RentHsgR2	Project Title: Rental Housing	
Projected Start Date: 07/29/2014	Projected End Date: 07/28/2016	
National Objective: Low/Mod	Completed Activity Actual End Date:	
Responsible Organization: New Jersey Housing Mortgage Finance Agency		
Benefit Type: Direct Benefit (Households)		
Overall	Jan 1 thru Mar 31, 2015	To Date
Total Projected Budget from All Sources:	N/A	\$384,000.00
Total Budget:	\$184,000.00	\$384,000.00
Total Obligated:	\$184,000.00	\$184,000.00
Total Funds Drawdown	\$0.00	\$0.00
Program Funds Drawdown:	\$0.00	\$0.00

Program Income Drawdown: Program Income Received: Total Funds Expended: New Jersey Housing Mortgage Finance Agency Match Contributed:

https://drgr.hud.gov/DRGRWeb/qpr.do? url=report.do&submit=Landing& submit=View... 4/30/2015

\$0.00

\$0.00

\$0.00

\$0.00

\$0.00

\$0.00

\$0.00

\$0.00

\$0.00

\$0.00

# Accomplishments Performance Measures

	This Report Period		Cumulative Actual Total / Expected	l
	Total		Total	
# of Properties		0		0/1
	This Report Period		Cumulative Actual Total / Expected	I
	Total		Total	
# of Housing Units		0		0/4
# of Singlefamily Units		0		0/4

# **Beneficiaries Performance Measures**

	This Report Period			Cumulative Actual Total /			d
	Low	Mod	Total	Low	Mod	Total Low/	Mod%
# of Households	0	0	0	0/4	0/0	0/4	0
# Renter Households	0	0	0	0/4	0/0	0/4	0

# **Activity Description:**

4 LMI UNITS OF AFFORDABLE RENTAL HOUSING IN MIDDLESEX COUNTY.

# **Location Description:**

OLD BRIDGE, MIDDLESEX COUNTY.

# **Activity Progress Narrative:**

This project financially closed on their CDBG-DR Funds in the first quarter of 2015. The total project cost is funded through leveraging the CDBG-DR Funds with tax credits and/or private funding.

# **Activity Location:**

Address	City	State	Zip	Status / Accept Visible
				on PDF?
No Activity Locations Found				
Other Funding Sources Bu	dgeted - Detail			
Match Sources			A	mount
No Other Match Funding Sources Fo	und			
No other Match Funding Sources Fo				
Other Funding Sources			Αποι	int
No Other Funding Sources Found				
Activity Supporting Docum	nents:			
Activity Supporting Documents: None				
None				

#### Grantee Activity Number: SNH-HMFA-02903-LMI-R2

Activity Category: Affordable Rental Housing

Project Number: S01RentHsgR2

Projected Start Date: 07/29/2014

National Objective: Low/Mod

Responsible Organization: New Jersey Housing Mortgage Finance Agency

Benefit Type: Direct Benefit (Households) Activity Title: FRANKIE'S HOME LMI R2

Activity Status: Under Way

Project Title: Rental Housing

**Projected End Date:** 07/28/2016

**Completed Activity Actual End Date:** 

Overall	Jan 1 thru Mar 31, 2015	To Date
Total Projected Budget from All Sources:	N/A	\$186,219.42
Total Budget:	\$186,219.42	\$186,219.42
Total Obligated:	\$186,219.42	\$186,219.42
Total Funds Drawdown	\$0.00	\$0.00
Program Funds Drawdown:	\$0.00	\$0.00
Program Income Drawdown:	\$0.00	\$0.00
Program Income Received:	\$0.00	\$0.00
Total Funds Expended:	\$0.00	\$0.00
New Jersey Housing Mortgage Finance Agency	\$0.00	\$0.00
Match Contributed:	\$0.00	\$0.00

**Accomplishments Performance Measures** 

	This Report Period	Cumulative Actual Total / Expected
	Total	Total
# of Properties		0 0/1
	This Report Period	Cumulative Actual Total / Expected

	Total	Total
# of Housing Units	0	0/4
# of Singlefamily Units	0	0/4

# **Beneficiaries Performance Measures**

	This Report Period		Cumulative Actual Total /		otal / Expecte	d	
	Low	Mod	Total	Low	Mod	Total Low,	/Mod%
# of Households	0	0	0	0/4	0/0	0/4	0
# Renter Households	0	0	0	0/4	0/0	0/4	0

# **Activity Description:**

4 LMI AFFORDABLE RENTAL HOUSING UNITS IN BERGEN COUNTY.

# **Location Description:**

MAHWAH, BERGEN COUNTY.

# **Activity Progress Narrative:**

Property financially closed on CDBG-DR funds in 2014 and is starting to submit draw down requests for processing for funds in 2015. Construction will be starting and will continue through most of 2015. The total project cost is funded through leveraging the CDBG-DR funds with tax credits and/or private financing.

Activity Location: Address	City	State	Zip	Status / Accept Visible on PDF?
No Activity Locations Found				
Other Funding Sources Bud Match Sources	lgeted - Detail		A	Amount
No Other Match Funding Sources Fou	nd			
Other Funding Sources			Amou	unt
No Other Funding Sources Found				
Activity Supporting Docum Activity Supporting Documents: None	ents:			

Grantee Activity Number: SNH-HMFA-02956-LMI-R2

Activity Category: Affordable Rental Housing Activity Title: UNION STREET SUPPORTIVE HOUSING LMI R2

Activity Status: Under Way Project Number: S01RentHsgR2

Projected Start Date: 07/29/2014

National Objective: Low/Mod

Responsible Organization: New Jersey Housing Mortgage Finance Agency

Benefit Type: Direct Benefit (Households)

Overall	Jan 1 thru Mar 31, 2015	To Date
Total Projected Budget from All Sources:	N/A	\$439,314.00
Total Budget:	\$439,314.00	\$439,314.00
Total Obligated:	\$439,314.00	\$439,314.00
Total Funds Drawdown	\$0.00	\$0.00
Program Funds Drawdown:	\$0.00	\$0.00
Program Income Drawdown:	\$0.00	\$0.00
Program Income Received:	\$0.00	\$0.00
Total Funds Expended:	\$0.00	\$0.00
New Jersey Housing Mortgage Finance Agency	\$0.00	\$0.00
Match Contributed:	\$0.00	\$0.00

Project Title: Rental Housing

07/28/2016

**Projected End Date:** 

**Completed Activity Actual End Date:** 

Accomplishments Performance Measures
This Report Period
Total
Total
Total
Total
0
0
0/1

	This Report Period Total	Cumulative Actual <sup>*</sup> Tota	· · ·
# of Housing Units		0	0/2
# of Singlefamily Units		0	0/2

# **Beneficiaries Performance Measures**

	This Report Period		Cumulative Actual Total / Expe		otal / Expected	d	
	Low	Mod	Total	Low	Mod	Total Low/	/Mod%
# of Households	0	0	0	0/2	0/0	0/2	0
# Renter Households	0	0	0	0/2	0/0	0/2	0

# **Activity Description:**

2 LMI UNITS OF AFFORDABLE RENTAL HOUSING IN HUDSON COUNTY.

# **Location Description:**

JERSEY CITY, HUDSON COUNTY.

## **Activity Progress Narrative:**

This project will financially close on their CDBG-DR Funds in the second quarter of 2015. The total project cost is funded through leveraging the CDBG-DR Funds with tax credits and/or private funding.

Activity Location: Address	City	State	Zip S	Status / Accept Visible on PDF?
No Activity Locations Found				
Other Funding Sources Budg Match Sources	ther Funding Sources Budgeted - Detail atch Sources Amount			
No Other Match Funding Sources Found				
Other Funding Sources			Amount	
No Other Funding Sources Found				

# **Activity Supporting Documents:**

Activity Supporting Documents: None

Grantee Activity Number: SNH-HMFA-02968-LMI-R2

Activity Category: Affordable Rental Housing

Project Number: S01RentHsgR2

Projected Start Date: 07/29/2014

National Objective: Low/Mod

Responsible Organization: New Jersey Housing Mortgage Finance Agency

Benefit Type: Direct Benefit (Households) Activity Title: MOUNTAIN AVE SUPPORTIVE HOUSING LMI R2

Activity Status: Under Way

Project Title: Rental Housing

Projected End Date: 07/28/2016

**Completed Activity Actual End Date:** 

Overall	Jan 1 thru Mar 31, 2015	To Date
Total Projected Budget from All Sources:	N/A	\$513,395.00
Total Budget:	\$513,395.00	\$513,395.00
Total Obligated:	\$513,395.00	\$513,395.00
Total Funds Drawdown	\$0.00	\$0.00
Program Funds Drawdown:	\$0.00	\$0.00
Program Income Drawdown:	\$0.00	\$0.00
Program Income Received:	\$0.00	\$0.00
Total Funds Expended:	\$0.00	\$0.00
New Jersey Housing Mortgage Finance Agency	\$0.00	\$0.00
Match Contributed:	\$0.00	\$0.00

# **Accomplishments Performance Measures**

	This Report Period	Cumulative A	ctual Total / Expected
	Total		Total
# of Properties		0	0/1

	This Report Period Total	Cumulative Actual Tota Total	al / Expected
# of Housing Units		0	0/4
# of Singlefamily Units		0	0/4

#### **Beneficiaries Performance Measures**

	This Report Period		Cumulative Actual Total / Expected			d	
	Low	Mod	Total	Low	Mod	Total Low/	Mod%
# of Households	0	0	0	0/4	0/0	0/4	0
# Renter Households	0	0	0	0/4	0/0	0/4	0

#### **Activity Description:**

4 LMI UNITS OF AFFORDABLE RENTAL HOUSING IN BERGAN COUNTY.

# **Location Description:**

MAHWAH, BERGEN COUNTY.

# **Activity Progress Narrative:**

Project financially closed on CDBG-DR Funds in first quarter of 2015. Total development cost is funded through leveraging the CDBG-DR Funds with tax credits and/or private funding.

# **Activity Location:**

To Date

Address	City	State	Zip	Status / Accept Visible on PDF?
No Activity Locations Found				
Other Funding Sources Budge Match Sources	eted - Detail		A	mount
No Other Match Funding Sources Found				
Other Funding Sources			Amou	nt
No Other Funding Sources Found				
Activity Supporting Documen Activity Supporting Documents: None	ts:			

Grantee Activity Number: SNH-HMFA-02969-LMI-R2 Activity Title: CHURCH STREET SUPPORTIVE HOUSING LMI R2 Activity Category: Affordable Rental Housing Activity Status: Under Way **Project Number: Project Title:** S01RentHsgR2 Rental Housing **Projected Start Date: Projected End Date:** 07/29/2014 07/28/2016 National Objective: **Completed Activity Actual End Date:** Low/Mod **Responsible Organization:** New Jersey Housing Mortgage Finance Agency Benefit Type: Direct Benefit (Households) Overall Jan 1 thru Mar 31, 2015

Total Projected Budget from All Sources:	N/A	\$301,332.36
Total Budget:	\$301,332.36	\$301,332.36
Total Obligated:	\$301,332.36	\$301,332.36
Total Funds Drawdown	\$0.00	\$0.00
Program Funds Drawdown:	\$0.00	\$0.00
Program Income Drawdown:	\$0.00	\$0.00
Program Income Received:	\$0.00	\$0.00
Total Funds Expended:	\$0.00	\$0.00
New Jersey Housing Mortgage Finance Agency	\$0.00	\$0.00
Match Contributed:	\$0.00	\$0.00

# **Accomplishments Performance Measures**

	This R	eport Period	d	Cumula	tive Actual	Total / Expec	ted
		Total			Tot	al	
# of Properties				0			0/1
	This R	eport Period	d l	Cumula	tive Actual	Total / Expec	ted
		Total			Tot	al	
# of Housing Units				0			0/4
# of Singlefamily Units				0			0/4
Beneficiaries Performance Measures							
	This Re	eport Period		Cumulati	ve Actual To	otal / Expected	d
	Low	Mod	Total	Low	Mod	Total Low/	Mod%
# of Households	0	0	0	0/4	0/0	0/4	0
# Renter Households	0	0	0	0/4	0/0	0/4	0

# **Activity Description:**

4 LMI UNITS OF AFFORDABLE RENTAL HOUSING IN BERGEN COUNTY.

# **Location Description:**

MAHWAH, BERGEN COUNTY.

# **Activity Progress Narrative:**

This project financially closed on their CDBG-DR Funds in the first quarter of 2015. This property is also being funded through Department of Developmental Disabilities. Construction should be completed in 2015.

Activity Location: Address	City	State	Zip	Status / Accept Visible on PDF?
No Activity Locations Found				
Other Funding Sources Bu Match Sources	dgeted - Detail		A	mount
No Other Match Funding Sources For	und			
Other Funding Sources			Αποι	int
No Other Funding Sources Found				
Activity Supporting Docum	ients:			

# Activity Supporting Documents:

None

Grantee Activity Number: SNH-HMFA-02974-LMI-R2	Activity Title: PASCACK ROAD LMI R2	
Activity Category: Affordable Rental Housing	Activity Status: Under Way	
Project Number: S01RentHsgR2	Project Title: Rental Housing	
Projected Start Date: 07/29/2014	Projected End Date: 07/28/2016	
National Objective: Low/Mod	Completed Activity Actual End Date:	
Responsible Organization: New Jersey Housing Mortgage Finance Agency		
<b>Benefit Type:</b> Direct Benefit (Households)		
Overall	Jan 1 thru Mar 31, 2015	To Date
Total Projected Budget from All Sources:	N/A	\$55,228.86
Total Budget:	\$55,228.86	\$55,228.86
Total Obligated:	\$55,228.86	\$55,228.86
Total Funds Drawdown	\$55,228.86	\$55,228.86
Program Funds Drawdown:	\$55,228.86	\$55,228.86
Program Income Drawdown:	\$0.00	\$0.00
Program Income Received:	\$0.00	\$0.00
Total Funds Expended:	\$55,228.86	\$55,228.86
New Jersey Housing Mortgage Finance Agency	\$55,228.86	\$55,228.86
Match Contributed:	\$0.00	\$0.00

Accomplishments Performance Measures				
	This Report Period		Cumulative Actual Total / Expected	ed
	Total		Total	
# of Properties		0		0/1

	This Report Period	Cumulative Actual Tota	al / Expected
	Total	Total	
# of Housing Units		0	0/4
# of Singlefamily Units		0	0/4
Beneficiaries Performance Measures			

	This Report Period			Cumulative Actual Total / Expected			
	Low	Mod	Total	Low	Mod	Total Low/	Mod%
# of Households	0	0	0	0/4	0/0	0/4	0
# Renter Households	0	0	0	0/4	0/0	0/4	0

# **Activity Description:**

4 LMI UNITS OF AFFORDABLE RENTAL HOUSING IN BERGEN COUNTY.

# **Location Description:**

BERGEN COUNTY.

# **Activity Progress Narrative:**

Project began drawing down on their CDBG-DR Funds in the last quarter of 2014. Construction is approximately 70% completed and is expected to be completed in 2015. The total project cost is funded through leveraging the CDBG-DR funds with tax credits and/or private financing.

Activity Location:				
Address	City	State	Zip Sta	tus / Accept Visible on PDF?
No Activity Locations Found				
Other Funding Sources Bu Match Sources	ıdgeted - Detail		Amount	:
No Other Match Funding Sources Fo	bund			
Other Funding Sources			Amount	
No Other Funding Sources Found				

Activity Supporting Documents: Activity Supporting Documents: None

#### Grantee Activity Number: SNH-HMFA-DEL-R2

Activity Category: Affordable Rental Housing

Project Number: S01RentHsgR2

Projected Start Date: 07/29/2014

National Objective: Urgent Need

Responsible Organization: New Jersey Housing Mortgage Finance Agency

Benefit Type: Direct Benefit (Households)

#### Activity Title: HMFA DELIVERY COST

Activity Status: Under Way

Project Title: Rental Housing

Projected End Date: 07/28/2016

**Completed Activity Actual End Date:** 

Overall	Jan 1 thru Mar 31, 2015	To Date
Total Projected Budget from All Sources:	N/A	\$157,523.02
Total Budget:	\$157,523.02	\$157,523.02
Total Obligated:	\$157,523.02	\$157,523.02
Total Funds Drawdown	\$30,142.24	\$30,142.24
Program Funds Drawdown:	\$30,142.24	\$30,142.24
Program Income Drawdown:	\$0.00	\$0.00

Program Income Received:	\$0.00	\$0.00
Total Funds Expended:	\$29,587.13	\$29,587.13
New Jersey Housing Mortgage Finance Agency	\$29,587.13	\$29,587.13
Match Contributed:	\$0.00	\$0.00

# **Accomplishments Performance Measures**

This Report Period	Cumulative Actual	Total / Expected
Total	Tota	al
	0	0/0
	0	0/0
		· · · · · · · · · · · · · · · · · · ·

# **Beneficiaries Performance Measures**

	This Report Period			Cumulative Actual Total / Expected			
	Low	Mod	Total	Low	Mod	Total Low/	/Mod%
# of Households	0	0	0	0/0	0/0	0/0	0
# Renter Households	0	0	0	0/0	0/0	0/0	0

# **Activity Description:**

Delivery cost associated with the special needs housing program.

# **Location Description:**

9 COUNTIES.

# **Activity Progress Narrative:**

Program Delivery for the Special Needs properties include expenses such as legal notices and translation services.

Activity Location: Address	City	State	Zip Status /	Accept Visible on PDF?
No Activity Locations Found				
Other Funding Sources Bu Match Sources	dgeted - Detail		Amount	
No Other Match Funding Sources For	und			
Other Funding Sources			Amount	
No Other Funding Sources Found				
Activity Supporting Docum Activity Supporting Documents:	nents:			

Activity Supporting Documents: None

Responsible Organization:

Benefit Type: Direct Benefit (Households)

New Jersey Housing Mortgage Finance Agency

Grantee Activity Number:	Activity Title:
SNH-HMFA-LMI-R2	SANDY SPECIAL NEEDS HOUSING LMI R2
Activity Category:	Activity Status:
Affordable Rental Housing	Under Way
Project Number:	Project Title:
S01RentHsgR2	Rental Housing
Projected Start Date:	Projected End Date:
07/29/2014	07/28/2016
National Objective: Low/Mod	Completed Activity Actual End Date:

https://drgr.hud.gov/DRGRWeb/qpr.do? url=report.do&submit=Landing& submit=View... 4/30/2015

Overall	Jan 1 thru Mar 31, 2015	To Date
Total Projected Budget from All Sources:	N/A	\$891,263.45
Total Budget:	\$125,535.08	\$891,263.45
Total Obligated:	\$125,535.08	\$125,535.08
Total Funds Drawdown	\$0.00	\$0.00
Program Funds Drawdown:	\$0.00	\$0.00
Program Income Drawdown:	\$0.00	\$0.00
Program Income Received:	\$0.00	\$0.00
Total Funds Expended:	\$0.00	\$0.00
New Jersey Housing Mortgage Finance Agency	\$0.00	\$0.00
Match Contributed:	\$0.00	\$0.00

**Accomplishments Performance Measures** 

	This Report Period	Cumulative	Actual Total / Expected
	Total		Total
# of Properties		0	0/2
	This Report Period	Cumulativo	Actual Total / Expected
	Total	Cumulative	Total

	- otal	Total
# of Housing Units	0	0/2
# of Singlefamily Units	0	0/2

# **Beneficiaries Performance Measures**

	This Report Period			Cumulati	otal / Expecte	d	
	Low	Mod	Total	Low	Mod	Total Low/Mod%	
# of Households	0	0	0	0/1	0/1	0/2	0
# Renter Households	0	0	0	0/1	0/1	0/2	0

# **Activity Description:**

Funding will be dedicated to the construction of quality, permanent supportive housing throughout New Jersey to expand housing options for the special needs population. (LMI)

### **Location Description:**

NINE SANDY-IMPACTED COUNTIES.

# **Activity Progress Narrative:**

A total of 24 Special Needs properties have closed on CDBG-DR Funds. This is the general program category. Once a project is awarded an individual activity is created for the project.

Activity Location: Address	City	State	Zip	Status / Accept Visible on PDF?
No Activity Locations Found				
Other Funding Sources Budgeted Match Sources	- Detail		A	mount
No Other Match Funding Sources Found				
Other Funding Sources			Amou	nt
No Other Funding Sources Found				
Activity Supporting Documents: Activity Supporting Documents: None				

Grantee Activity Number: SRP-DCA-LMI-R2

Activity Category:

Activity Title: SMALL RENTAL PROPERTIES LMI R2 Activity Status: Rehabilitation/reconstruction of residential structures

#### Project Number: S01RentHsqR2

Projected Start Date: 07/29/2014

National Objective: Low/Mod

#### Responsible Organization: New Jersey Department of Community Affairs

Benefit Type: Direct Benefit (Households)

Overall	Jan 1 thru Mar 31, 2015	To Date
Total Projected Budget from All Sources:	N/A	\$9,500,000.00
Total Budget:	\$9,500,000.00	\$9,500,000.00
Total Obligated:	\$9,500,000.00	\$9,500,000.00
Total Funds Drawdown	\$253,236.21	\$253,236.21
Program Funds Drawdown:	\$253,236.21	\$253,236.21
Program Income Drawdown:	\$0.00	\$0.00
Program Income Received:	\$0.00	\$0.00
Total Funds Expended:	\$315,154.69	\$315,154.69
New Jersey Department of Community Affairs	\$315,154.69	\$315,154.69
Match Contributed:	\$0.00	\$0.00

**Accomplishments Performance Measures** 

	This Report Period	Cumulative Actual Total / Expected		
	Total	Total		
# of Properties		0	0/8	
# of Substantially Rehabilitated Units		0	0/3	
# of Elevated Structures		0	0/3	

	This Report Period Total	Cumulative Actual Total / Expected Total
# of Housing Units		0 0/8
# of Singlefamily Units		0 0/8

#### **Beneficiaries Performance Measures**

	This Report Period			Cumulati	otal / Expecte	d	
	Low	Mod	Total	Low	Mod	Total Low	/Mod%
# of Households	0	0	0	0/4	0/4	0/8	0
# Renter Households	0	0	0	0/4	0/4	0/8	0

# **Activity Description:**

The fund will provide zero interest forgivable loans to existing and new owners of rental properties with 1 to 25 units requiring significant rehabilitation. This program will produce additional rental units in areas facing severe shortages. (limited to 1-4 units) (LMI) (SF) Round 2.

#### **Location Description:**

NINE SANDY-IMPACTED COUNTIES.

# **Activity Progress Narrative:**

This summary reflects a continuation of LRRP's ongoing programmatic activities during this reporting period. The performance outputs include, but were not limited to the ongoing completion of Initial Site Inspections (ISI), the delivery of construction closeout preparation packages to program participants and administration of various other construction closeout related activities.

In the future, the distribution of construction closeout packages and completion of final construction closeout inspections should continue to increase which would ultimately lead to affordable housing units becoming available for area families. Detailed information on these outcomes will be presented in the next quarterly report.

Activity Location:				
Address	City	State	Zip	Status / Accept Visible on PDF?
No Activity Locations Found				

# https://drgr.hud.gov/DRGRWeb/qpr.do? url=report.do&submit=Landing& submit=View... 4/30/2015

Under Way

Project Title: Rental Housing

Projected End Date: 07/28/2016

# **Completed Activity Actual End Date:**

# Other Funding Sources Budgeted - Detail Amount No Other Match Funding Sources Found Amount Other Funding Sources Amount No Other Funding Sources Found Amount Activity Supporting Documents: Activity Supporting Documents: None None

Project # / Project Title: S01SupSrvsR1 / Supportive Services

Grantee Activity Number: HCS-DCA-LMI-R1

Activity Category: Public services

Project Number: S01SupSrvsR1

Projected Start Date: 05/13/2013

National Objective: Low/Mod

Responsible Organization: New Jersey Department of Community Affairs

Benefit Type: Area Benefit (Census) Activity Title: HOUSING COUNSELING SERVICES DCA LMI R1 Activity Status: Under Way

Project Title: Supportive Services

Projected End Date: 05/12/2015

**Completed Activity Actual End Date:** 

Overall	Jan 1 thru Mar 31, 2015	To Date
Total Projected Budget from All Sources:	N/A	\$5,836.39
Total Budget:	(\$2,794,150.22)	\$5,836.39
Total Obligated:	(\$2,794,150.22)	\$5,849.78
Total Funds Drawdown	\$5,536.09	\$5,836.39
Program Funds Drawdown:	\$5,536.09	\$5,836.39
Program Income Drawdown:	\$0.00	\$0.00
Program Income Received:	\$0.00	\$0.00
Total Funds Expended:	\$5,836.39	\$5,836.39
New Jersey Department of Community Affairs	\$5,836.39	\$5,836.39
Match Contributed:	\$0.00	\$0.00

Accomplishments Performance Measures							
	This R	eport Period	1	Cumu	lative Actu	al Total / Expe	cted
		Total			т	otal	
# of Non-business Organizations benefitting				0			0/5
Beneficiaries Performance Measures							
	This Re	eport Period		Cumula	tive Actual	Total / Expected	ed
	Low	Mod	Total	Low	Mod	Total Low	/Mod%
# of Cases opened	0	233	233	0/900	233/900	233/1,800	100
# of Cases closed	0	0	0	0/297	0/297	0/594	100

LMI%:

# **Activity Description:**

DCA will provide housing counseling services through its' existing network of HUD-certified housing counseling agencies. These housing counseling agencies will provide comprehensive counseling services for both homeowners and renters in order to identify all available homeowner and renter programs and other available resources and to assist with application processing and housing counseling, all in one stop locations in all nine of the most impacted counties. The counseling shall include financial literacy training, fair housing counseling including mobility counseling and fair housing rights, and any assistance needed to resident of public and assisted housing that are required to be relocated.

# **Location Description:**

9 COUNTIES

# **Activity Progress Narrative:**

The Sandy Housing Counseling program has provided housing counseling services to 233 low-tomoderate income, Sandy-impacted households. Housing counseling will continue to focus on the delivery of HUD-certified housing counseling services.

Within the quarter, the program was also able to provide application intake assistance for the LMI homeowner rebuilding program (LMI) and the Tenant Based Rental Assistance Program (TBRA), which resulted in and estimated one thousand applications.

Activity Location: Address City	Sta	ite Zi	on	
No Activity Locations Found			PDF?	
Other Funding Sources Budgeted - Detail Match Sources			Amount	
No Other Match Funding Sources Found				
Other Funding Sources		A	mount	
No Other Funding Sources Found				
Activity Supporting Documents: Activity Supporting Documents: None				
Grantee Activity Number: SSP-DCA-LMI-R1	Activity Title: DCA HOMELESS H	OUSING LMI R1		
Activity Category: Rental Assistance (waiver only)	Activity Status: Under Way			
Project Number: S01SupSrvsR1	Project Title: Supportive Service	25		
Projected Start Date: 05/13/2013	Projected End Da 05/12/2015	ate:		
National Objective: Low/Mod	Completed Activ	ity Actual End Date:		
Responsible Organization: New Jersey Department of Community Affairs				
Benefit Type: Direct Benefit (Households)				
Overall Total Projected Budget from All Sources: Total Budget: Total Obligated: Total Funds Drawdown Program Funds Drawdown: Program Income Drawdown: Program Income Received: Total Funds Expended: New Jersey Department of Community Affairs Match Contributed:		Jan 1 thru Mar 31, 2019 N/A (\$303,738.80) (\$303,738.80) \$9,501.99 \$9,501.99 \$0,00 \$0,00 \$9,501.99 \$9,501.99 \$9,501.99 \$9,501.99 \$0,00	\$4,747,864.20         \$4,747,864.20         \$4,747,864.20         \$4,747,864.20         \$4,747,864.20         \$4,747,864.20         \$4,747,864.20         \$4,747,864.20         \$0       \$4,747,864.20         \$0       \$0.00         \$0       \$0.00         \$0       \$4,747,864.20         \$0       \$4,747,864.20         \$0       \$4,747,864.20	
Beneficiaries Performance Measures	This Report Period Low Mod	Cumulative Total Low	Actual Total / Expected Mod Total Low/Mod%	
# of Households	0 0	0 850/850	0/0 850/850 100	
Cumulative Race Total This Report Period		Cumula	ative Actual Total	

R1

		Owner		Renter	Tot	al Households		Owner		Renter	Tot	tal Households
Direct Benefit (Households)		Hispanic/Latino	Total	Hispanic/Latino								
White	0	0	0	0	0	0	0	0	0	0	499	100
Black/African American	0	0	0	0	0	0	0	0	0	0	323	14
Asian	0	0	0	0	0	0	0	0	0	0	4	0
Native Hawaiian/Other Pacific Islander	0	0	0	0	0	0	0	0	0	0	4	1
Asian and White	0	0	0	0	0	0	0	0	0	0	1	0
Black/African American and White	0	0	0	0	0	0	0	0	0	0	3	0
Households Female	0		0		0		0		0		622	
Unknown	0	0	0	0	0	0	0	0	0	0	16	14

# **Activity Description:**

Sandy Housing Choice Vouchers program provides rental assistance to households without housing as a result of Superstorm Sandy. This assistance is a public service activity. Use of funds in this manner prevents homelessness amoung low income residents in storm-impacted counties.

# **Location Description:**

Atlantic County, Bergen County, Burlington County, Camden County, Cape May County, Cumberland County, Essex County, Gloucester County, Hudson County, Mercer County, Middlesex County, Monmouth County, Ocean County, Passaic County, Somerset County, Sussex County and Union County.

# **Activity Progress Narrative:**

The program policies and procedures, to roll out the next phase, were completed during the fourth quarter of 2014. The program launched its intake process after extensive outreach to ensure maximum coverage of those most impacted and in the nine counties, with the most damage. The program will begin reviewing eligibility of applicants.

City	State	Zip	Status / Accept Visible
			PDF?
lgeted - Detail		Д	mount
nd			
		Amou	int
ents:			
	City Igeted - Detail nd ents:	lgeted - Detail	lgeted - Detail

Activity Title: SUPPORTIVE SERVICES DEP MOSQUITO CONTROL UN I
Activity Status: Under Way
Project Title: Supportive Services
Projected End Date: 05/12/2015
Completed Activity Actual End Date:

Responsible Organization: NEW JERSEY DEPARTMENT OF ENVIRONMENTAL PROTECTION

Benefit Type: Area Benefit (Census)

Overall	Jan 1 thru Mar 31, 2015	To Date
Total Projected Budget from All Sources:	N/A	\$77,187.00
Total Budget:	(\$1,472,813.00)	\$77,187.00
Total Obligated:	(\$1,472,813.00)	\$77,187.00
Total Funds Drawdown	\$77,187.00	\$77,187.00
Program Funds Drawdown:	\$77,187.00	\$77,187.00
Program Income Drawdown:	\$0.00	\$0.00
Program Income Received:	\$0.00	\$0.00
Total Funds Expended:	\$21,359.16	\$77,187.00
NEW JERSEY DEPARTMENT OF ENVIRONMENTAL PROTECTION	\$21,359.16	\$77,187.00
Match Contributed:	\$0.00	\$0.00

Accomplishments Performance Measures					
	This Report Period	Cumu	lative Actu	ial Total / Expe	cted
	Total		1	Total	
# of Non-business Organizations benefitting		0			0/7
Beneficiaries Performance Measures					
		Beneficiaries	s - Area Be	nefit / Census I	Method
		Low	Mod	Total Low	/Mod%
# of Persons		1,218,496	691,575	4,941,262	38.66

LMI%: 38.66

# **Activity Description:**

TO PROVIDE FUNDING FOR THE CONTROL OF THE MOSQUITO POPULATION WITHIN THE NINE SANDY-IMPACTED COUNTIES.

# **Location Description:**

9 SANDY-IMPACTED COUNTIES.

# **Activity Progress Narrative:**

Each of the seven Counties, participating through their Mosquito Control Boards, have completed the required Addendum and Amendment documents. DEP will finalize the signatures within the upcoming months so that the program can proceed.

Activity Location:				
Address	City	State	Zip	Status / Accept Visible on PDF?
No Activity Locations Found				
Other Funding Sources Bud Match Sources	lgeted - Detail		А	mount
No Other Match Funding Sources Fou	nd			
Other Funding Sources			Amou	int
No Other Funding Sources Found				
Activity Supporting Docum	ents:			

Activity Supporting Documents: None

Grantee Activity Number: SSP-DOH-UN-R1-MOSQUITO SURVEILLANCE

Activity Category: Public services

Project Number: S01SupSrvsR1

Projected Start Date: 05/13/2013

National Objective:

Activity Title: SUPPORTIVE SERVICES DOH MOSQUITO SURVEILLANCE UNR1

Activity Status: Under Way

Project Title: Supportive Services

Projected End Date: 05/12/2015

Completed Activity Actual End Date:

# Urgent Need

# Responsible Organization:

New Jersey Department of Health and Senior Services

#### Benefit Type: Area Benefit (Census)

Overall	Jan 1 thru Mar 31, 2015	To Date
Total Projected Budget from All Sources:	N/A	\$221,879.77
Total Budget:	(\$50,000.00)	\$221,879.77
Total Obligated:	(\$50,000.00)	\$548,397.00
Total Funds Drawdown	\$5,309.12	\$212,815.75
Program Funds Drawdown:	\$5,309.12	\$212,815.75
Program Income Drawdown:	\$0.00	\$0.00
Program Income Received:	\$0.00	\$0.00
Total Funds Expended:	\$9,064.02	\$221,879.77
New Jersey Department of Health and Senior Services	\$9,064.02	\$221,879.77
Match Contributed:	\$0.00	\$0.00

# **Accomplishments Performance Measures**

	This Report Period	Cumu	Iative Actu	al Total / Expe	cted
	Total		T	otal	
# of Non-business Organizations benefitting		0			0/7
Beneficiaries Performance Measures					
		Beneficiaries	s - Area Be	nefit / Census	Method
		Low	Mod	Total Lov	/Mod%
# of Persons		1,218,496	691,575	4,941,262	38.66

LMI%: 38.66

# **Activity Description:**

TO PROVIDE FUNDING FOR THE OUTREACH, EDUCATION AND TESTING OF MOSQUITO-BORNE VIRUSES.

# **Location Description:**

NINE SANDY-IMPACTED COUNTIES

# **Activity Progress Narrative:**

The Department of Health has two parts to the Mosquito Surveillance Program. They are the educational outreach and the laboratory testing of the mosquitos. In February 2015, The CDBG Health Educator, Krista Reale, participated in a multi-agency Vectorborne Disease Workshop Group (VBDWG) meeting to participate in mosquito-borne disease outreach and planning efforts for the 2015 arboviral disease season. Other agencies in attendance include representatives from the NJ Dept of Environmental Protection, the Rutgers University Center for Vector Biology, the NJDOH Public Health and Environmental Labs, the NJ Dept of Agriculture, several local mosquito control agencies and local health departments. In March 2015, the CDBG Health Educator, Krista Reale, participated in the statewide annual conference of the NJ Mosquito Control Association (NJMCA) to discuss mosquito-borne disease surveillance and education efforts conducted throughout NJ and other northern states. This program was set up to serve the citizens living in the nine Sandy impacted counties, and therefore has an area benefit. The population of those nine counties is 4,941,262.

Activity Location: Address	City	State	Zip	Status / Accept Visible on
No Activity Locations Found				PDF?
Other Funding Sources B Match Sources	udgeted - Detail		А	mount
No Other Match Funding Sources F	ound			
Other Funding Sources			Amou	int
No Other Funding Sources Found				
Activity Supporting Docu	ments:			

Activity Supporting Documents:

# Project # / Project Title: S01SupSrvsR2 / Supportive Services

Grantee Activity Number: HCS-DCA-LMI-R2

Activity Category: Public services

Project Number: S01SupSrvsR2

Projected Start Date: 07/29/2014

National Objective: Low/Mod

Responsible Organization: New Jersey Department of Community Affairs

Benefit Type: Direct Benefit (Persons)

Overall	Jan 1 thru Mar 31, 2015	To Date
Total Projected Budget from All Sources:	N/A	\$1,000,000.00
Total Budget:	\$1,000,000.00	\$1,000,000.00
Total Obligated:	\$1,000,000.00	\$1,000,000.00
Total Funds Drawdown	\$3,792.89	\$3,792.89
Program Funds Drawdown:	\$3,792.89	\$3,792.89
Program Income Drawdown:	\$0.00	\$0.00
Program Income Received:	\$0.00	\$0.00
Total Funds Expended:	\$3,723.04	\$3,723.04
New Jersey Department of Community Affairs	\$3,723.04	\$3,723.04
Match Contributed:	\$0.00	\$0.00

Activity Title:

HCS DCA LMI R2

Activity Status:

Supportive Services

**Projected End Date:** 

**Completed Activity Actual End Date:** 

Under Way
Project Title:

07/28/2016

# **Accomplishments Performance Measures**

	This Report Period			Cumulative Actual Total / Expected				
		Total			Tot	al		
# of Non-business Organizations benefitting				0			0/2	
Beneficiaries Performance Measures								
	This Re	port Period		Cumulati	ve Actual To	otal / Expected	1	
	Low	Mod	Total	Low	Mod	Total Low/	Mod%	
# of Cases opened	0	0	0	0/1	0/1	0/2	0	
# of Cases closed	0	0	0	0/1	0/1	0/2	0	
	This Report Period				ative Actual Total / Expected			
	Low	Mod	Total	Low	Mod	Total Low/	Mod%	
# of Persons	0	0	0	0/1	0/1	0/2	0	

# **Activity Description:**

DCA WILL PROVIDE HOUSING COUNSELING SERVICES THROUGH ITS EXISTING NETWORK OF HUD-CERTIFIED HOUSING COUNSELING AGENCIES. THESE HOUSING COUNSELING AGENCIES WILL PROVIDE COMPREHENSIVE COUNSELING SERVICES FOR BOTH HOMEOWNERS AND RENTERS IN ORDER TO IDENTIFY ALL AVAILABLE HOMEOWNER AND RENTER PROGRAMS AND OTHER AVAILABLE RESOURCES AND TO ASSIST WITH APPLICATION PROCESSING AND HOUSING COUNSELING, ALL IN ONE STOP LOCATIONS IN ALL NINE OF THE MOST IMPACTED COUNTIES. THE COUNSELING SHALL INCLUDE FINANCIAL LITERACY TRAINING, FAIR HOUSING COUNSELING INCLUDING MOBILITY COUNSELING AND FAIR HOUSING RIGHTS, AND ANY ASSISTANCE NEEDED TO RESIDENTS OF PUBLIC AND ASSISTED HOUSING THAT ARE REQUIRED TO BE RELOCATED.

# **Location Description:**

9 COUNTIES.

#### **Activity Progress Narrative:**

The Sandy Housing Counseling program provided housing counseling services to 233 low-tomoderate income, Sandy-impacted households. (See results in R1) This R2 activity is a continuation of the R1 activity. Housing counseling will continue to focus on the delivery of HUDcertified housing counseling services.

Activity Location:				
Address	City	State	Zip	Status / Accept Visible on PDF?
No Activity Locations Found				
Other Funding Sources Budg Match Sources	geted - Detail		A	mount
No Other Match Funding Sources Found	d			
Other Funding Sources			Amou	nt
No Other Funding Sources Found				
Activity Supporting Docume Activity Supporting Documents: None	nts:			
Grantee Activity Number: LHR-DCA-LMI-BOH-R2		Activity Title: LEAD HAZARD REDUCTION BOROU	GH OF HIGHLAN	DS LMI R2
Activity Category: Rehabilitation/reconstruction of resider	ntial structures	Activity Status: Under Way		

**Project Number:** S01SupSrvsR2

Projected Start Date: 07/29/2014

National Objective: Low/Mod

Responsible Organization: HIGHLANDS BOROUGH

Benefit Type: Direct Benefit (Households)

Under Way

Project Title: Supportive Services

**Projected End Date:** 07/28/2016

**Completed Activity Actual End Date:** 

Overall	Jan 1 thru Mar 31, 2015	To Date
Total Projected Budget from All Sources:	N/A	\$230,000.00
Total Budget:	\$0.00	\$230,000.00
Total Obligated:	\$0.00	\$0.00
Total Funds Drawdown	\$0.00	\$0.00
Program Funds Drawdown:	\$0.00	\$0.00
Program Income Drawdown:	\$0.00	\$0.00
Program Income Received:	\$0.00	\$0.00
Total Funds Expended:	\$0.00	\$0.00
HIGHLANDS BOROUGH	\$0.00	\$0.00
Match Contributed:	\$0.00	\$0.00

# **Accomplishments Performance Measures**

	This Report Period	Cumulative Actual Total / Expected			
	Total	То	tal		
# of Properties		0	0/22		
# of Substantially Rehabilitated Units		0	0/0		
# of Elevated Structures		0	0/0		

	This Report Period	Cumulati	ve Actual Total / Expected
	Total		Total
# of Housing Units		0	0/22
# of Multifamily Units		0	0/6
# of Singlefamily Units		0	0/16
Beneficiaries Performance Measures			

	This Report Period			Cumulati	ve Actual To	Total / Expected		
	Low	Mod	Total	Low	Mod	Total Low/Mod%		
# of Households	0	0	0	0/11	0/11	0/22	0	

# Owner Households	0	0	0	0/8	0/8	0/16	0
# Renter Households	0	0	0	0/3	0/3	0/6	0

# **Activity Description:**

THIS ACTIVITY PROVIDES FUNDING FOR LEAD ACCESSMENT, LEAD HAZARD REDUCTION AND CLEARANCE. HOMES TARGETED FOR HAZARD REDUCTION WILL BE HOMES IMPACTED BY SUPER STORM SANDY.

# **Location Description:**

HIGHLANDS BOROUGH, MONMOUTH COUNTY.

# **Activity Progress Narrative:**

All of the LHRP Sub-Recipients are currently working on their outreach efforts. Some of those outreach efforts include:

- Handing out flyers door to door in areas affected by SANDY as well as at SANDY Informational Events
  Reaching out and establishing strong partnerships with local school districts
  Collaborating with local and county health departments

- Presenting the Lead Hazard Reduction Program at Long Term Recovery Group Meetings

• Discussing program with SANDY Case Managers The LHRP Sub-Recipients have not submitted any program invoices thus far.

Activity Location: Address	City	State	Zip	Status / Accept Visible on PDF?
No Activity Locations Found				
Other Funding Sources Budg Match Sources	jeted - Detail		А	mount
No Other Match Funding Sources Found	1			
Other Funding Sources			Amou	nt
No Other Funding Sources Found				

# **Activity Supporting Documents:**

**Activity Supporting Documents:** None

Grantee Activity Number: LHR-DCA-LMI-R2

Activity Category: Rehabilitation/reconstruction of residential structures

**Project Number:** S01SupSrvsR2

Projected Start Date: 07/29/2014

National Objective: Low/Mod

Responsible Organization: New Jersey Department of Community Affairs

Benefit Type: Direct Benefit (Households)

Overall	Jan 1 thru Mar 31, 2015	To Date
Total Projected Budget from All Sources:	N/A	\$2,770,000.00
Total Budget:	\$900,000.00	\$2,770,000.00
Total Obligated:	\$900,000.00	\$3,000,000.00
Total Funds Drawdown	\$34,644.43	\$58,440.69
Program Funds Drawdown:	\$34,644.43	\$58,440.69
Program Income Drawdown:	\$0.00	\$0.00
Program Income Received:	\$0.00	\$0.00
Total Funds Expended:	\$43,965.30	\$67,562.68
New Jersey Department of Community Affairs	\$43,965.30	\$67,562.68
Match Contributed:	\$0.00	\$0.00

Activity Title: LEAD HAZARD REDUCTION LMI R2

Activity Status: Under Way

Project Title: Supportive Services

**Projected End Date:** 07/28/2016

**Completed Activity Actual End Date:** 

# **Accomplishments Performance Measures**

	This Report Period	Cumulative Actual To	ual Total / Expected	
	Total	Total		
# of Properties		0	0/78	
# of Substantially Rehabilitated Units		0	0/0	
# of Elevated Structures		0	0/0	

	This Report Period	Cumulative Actual Total / Expected			
	Total	Tota	l		
# of Housing Units		0	0/78		
# of Multifamily Units		0	0/20		
# of Singlefamily Units		0	0/58		

# **Beneficiaries Performance Measures**

	This Report Period			Cumulati	ve Actual To	Actual Total / Expected			
	Low	Mod	Total	Low	Mod	Total Low/Mod%			
# of Households	0	0	0	0/39	0/39	0/78	0		
# Owner Households	0	0	0	0/29	0/29	0/58	0		
# Renter Households	0	0	0	0/10	0/10	0/20	0		

# **Activity Description:**

This activty provided funding for lead accessment, lead hazard reduction and clearance. Homes targeted for hazard reduction will be homes impacted by Superstorm Sandy. Round 1 - Activation 2 07/29/2014 - 07/28/2016.

#### **Location Description:**

Counties: Atlantic, Bergen, Cape May, Essex, Hudson, Middlesex, Monmouth, Ocean, and Union.

# **Activity Progress Narrative:**

All of the LHRP Sub-Recipients are currently working on their outreach efforts. Some of those outreach efforts include: • Handing out flyers door to door in areas affected by SANDY as well as at SANDY Informational Events • Reaching out and establishing strong partnerships with local school districts • Collaborating with local and county health departments

- Presenting the Lead Hazard Reduction Program at Long Term Recovery Group Meetings

Discussing program with SANDY Case Managers
The LHRP Sub-Recipients have not spent any program funds thus far.

Activity Location: Address	City	State	Zip	Status / Accept Visible on PDF?
No Activity Locations Found				
Other Funding Sources Bud Match Sources	geted - Detail		A	mount
No Other Match Funding Sources Found	nd			
Other Funding Sources			Αποι	int
No Other Funding Sources Found				
Activity Supporting Docume Activity Supporting Documents: None	ents:			

Grantee Activity Number: SSP-DCA-LMI-R2

Activity Category: Public services

Project Number: S01SupSrvsR2

Activity Title: DCA HOMELESS HOUSING R2

Activity Status: Under Way

**Project Title:** Supportive Services

# Projected Start Date: 07/29/2014

#### National Objective: Low/Mod

# Responsible Organization:

New Jersey Department of Community Affairs

Benefit Type: Direct Benefit (Households)

Overall	Jan 1 thru Mar 31, 2015	To Date
Total Projected Budget from All Sources:	N/A	\$3,490,339.75
Total Budget:	(\$1,509,660.25)	\$3,490,339.75
Total Obligated:	(\$1,509,660.25)	\$3,490,339.75
Total Funds Drawdown	\$45,782.02	\$47,255.75
Program Funds Drawdown:	\$45,782.02	\$47,255.75
Program Income Drawdown:	\$0.00	\$0.00
Program Income Received:	\$0.00	\$0.00
Total Funds Expended:	\$46,912.95	\$46,912.95
New Jersey Department of Community Affairs	\$46,912.95	\$46,912.95
Match Contributed:	\$0.00	\$0.00

**Projected End Date:** 

**Completed Activity Actual End Date:** 

07/28/2016

# **Beneficiaries Performance Measures**

	This Report Period			Cumulati	ve Actual To	otal / Expected	1
	Low	Mod	Total	Low	Mod	Total Low/	Mod%
# of Households	0	0	0	0/620	0/0	0/620	0

# **Activity Description:**

SANDY HOUSING CHOICE VOUCHERS PROGRAM PROVIDED RENTAL ASSISTANCE TO HOUSEHOLDS WITHOUT HOUSING AS A RESULT OF SUPERSTORM SANDY. THIS ASSISTANCE IS A PUBLIC SERVICE ACTIVITY. USE OF FUNDS IN THIS MANNER PREVENTS HOMELESSNESS AMOUNG LOW INCOME RESIDENTS IN STORM-IMPACTED COUNTIES.

# **Location Description:**

COUNTIES: ATLANTIC, BERGEN, BURLINGTON, CAMDEN, CAPE MAY, CUMBERLAND, ESSEX, GLOUCESTER, HUDSON, MERCER, MIDDLESEX, MONMOUTH, OCEAN, PASSAIC, SOMERSET, SUSSEX AND UNION.

# **Activity Progress Narrative:**

The program policies and procedures, to roll out the next phase, were completed during the fourth quarter of 2014. The program launched its intake process after extensive outreach to ensure maximum coverage of those most impacted and in the nine counties, with the most damage. The program will begin reviewing eligibility of applicants.

Activity Location:				
Address	City	State	Zip	Status / Accept Visible on PDF?
No Activity Locations Found				
Other Funding Sources Budgete Match Sources	ed - Detail		A	mount
No Other Match Funding Sources Found				
Other Funding Sources			Amou	int
No Other Funding Sources Found				
Activity Supporting Documents Activity Supporting Documents: None	:			

Grantee Activity Number: SSP-DEP-UN-R2-MOSQUITO CONTROL Activity Title: Supportive Services DEP Activity Category: Public services

Project Number: S01SupSrvsR2

Projected Start Date: 07/29/2014

National Objective: Urgent Need

#### Responsible Organization: NEW JERSEY DEPARTMENT OF ENVIRONMENTAL PROTECTION

Benefit Type:

Benefit Type: Area Benefit (Census)

Overall	Jan 1 thru Mar 31, 2015	To Date
Total Projected Budget from All Sources:	N/A	\$1,465,448.93
Total Budget:	\$1,472,813.00	\$1,465,448.93
Total Obligated:	\$1,472,813.00	\$1,472,813.00
Total Funds Drawdown	\$0.00	\$0.00
Program Funds Drawdown:	\$0.00	\$0.00
Program Income Drawdown:	\$0.00	\$0.00
Program Income Received:	\$0.00	\$0.00
Total Funds Expended:	\$0.00	\$0.00
NEW JERSEY DEPARTMENT OF ENVIRONMENTAL PROTECTION	\$0.00	\$0.00
Match Contributed:	\$0.00	\$0.00

Activity Status:

Project Title:

Supportive Services

**Projected End Date:** 

**Completed Activity Actual End Date:** 

Under Way

07/28/2016

#### **Ancillary Activities**

Responsible Organization	Activity Type	Project#	Activity#	Activity Title	PIA Name
NEW JERSEY DEPARTMENT OF	Public	S01SupSrvsR1	SSP-DEP-UN-R1-	SUPPORTIVE SERVICES DEP	General
ENVIRONMENTAL PROTECTION	services		MOSQUITO CONTROL	MOSQUITO CONTROL UN R1	Account

# **Accomplishments Performance Measures**

	This Report Period	Cumulative Ac	tual Total / Expected
	Total		Total
# of Non-business Organizations benefitting		0	0/7

## LMI%:

# **Activity Description:**

TO PROVIDE FUNDING FOR THE CONTROL OF THE MOSQUITO POPULATION WITHIN THE NINE SANDY-IMPACTED COUNTIES.

# **Location Description:**

NINE SANDY-IMPACTED COUNTIES.

# **Activity Progress Narrative:**

Each of the six Counties, participating through their Mosquito Control programs, have completed the required Addendum and Amendment documents. DEP finalized the signatures on 3/27/15 and each of the Counties will receive their copy of the fully executed grant agreement package so that their projects can proceed throughout this mosquito season. Three Counties have completed aerial surveillances for post-Sandy newly created potential mosquito habitat. The program staff are in the process of confirming future pesticide purchases with Counties.

Activity Location: Address	City	State	Zip	Status / Accept Visible on PDF?
No Activity Locations Found				PUF
Other Funding Sources Bud Match Sources	dgeted - Detail		A	mount
No Other Match Funding Sources Fou	Ind			
Other Funding Sources			Αποι	int
No Other Funding Sources Found				

### **Activity Supporting Documents:**

Activity Supporting Documents: None

Grantee Activity Number: SSP-DOH-UN-R2-MOSQUITO SURVEILLANCE	Activity Title: Supportive Services DOH	
Activity Category: Public services	Activity Status: Under Way	
Project Number: S01SupSrvsR2	Project Title: Supportive Services	
Projected Start Date: 07/29/2014	Projected End Date: 07/28/2016	
National Objective: Urgent Need	Completed Activity Actual End Date:	
Responsible Organization: New Jersey Department of Human Services		
<b>Benefit Type:</b> Area Benefit (Census)		
Overall	Jan 1 thru Mar 31, 2015	To Date
Total Projected Budget from All Sources:	N/A	\$374,589.32

Total Projected Budget from All Sources:	N/A	\$374,589.32
Total Budget:	\$385,581.25	\$374,589.32
Total Obligated:	\$385,581.25	\$385,581.25
Total Funds Drawdown	\$0.00	\$0.00
Program Funds Drawdown:	\$0.00	\$0.00
Program Income Drawdown:	\$0.00	\$0.00
Program Income Received:	\$0.00	\$0.00
Total Funds Expended:	\$0.00	\$0.00
New Jersey Department of Human Services	\$0.00	\$0.00
Match Contributed:	\$0.00	\$0.00

Accomplishments Performance Measures				
	This Report Period		Cumulative Actual Total / Expecte	d
	Total		Total	
# of Non-business Organizations benefitting		0		0/7

# LMI%:

# **Activity Description:**

TO PROVIDE FUNDING FOR THE OUTREACH, EDUCATION AND TESTING OF MOSQUITO-BORNE VIRUSES.

#### **Location Description:**

NINE SANDY-IMPACTED COUNTIES.

# **Activity Progress Narrative:**

The Department of Health has two parts to the Mosquito Surveillance Program. They are the educational outreach and the laboratory testing of the mosquitos. In February 2015, The CDBG Health Educator, Krista Reale, participated in the multi-agency Vectorborne Disease Workshop Group (VBDWG) to discuss mosquito-borne disease outreach and planning efforts for the 2015 arboviral disease season. Other agencies in attendance include representatives from the NJ Dept of Environmental Protection, the Rutgers University Center for Vector Biology, the NJDOH Public Health and Environmental Labs, the NJ Dept of Agriculture, several local mosquito control agencies and local health departments. In March 2015, the CDBG Health Educator, Krista Reale, participated in the statewide annual conference of the NJ Mosquito Control Association (NJMCA) to discuss mosquito-borne disease surveillance and education efforts conducted throughout NJ and other northern states. This program was set up to serve the citizens living in the nine Sandy impacted counties, and is therefore an area benefit. The population of those nine counties is 4,941,262.

Activity Location: Address	City	State	Zip	Status / Accept Visible
No Activity Locations Found				on PDF?
Other Funding Sources Budge Match Sources	ted - Detail		A	mount

No Other Match Funding Sources Found

Amount

# **Other Funding Sources**

No Other Funding Sources Found

Activity Supporting Documents:

Activity Supporting Documents: None

# Monitoring, Audits, and Technical Assistance

	This Report Period	To Date
Monitoring, Audits, and Technical Assistance	0	43
Monitoring Visits	0	7
Audit Visits	0	0
Technical Assistance Visits	0	25
Monitoring/Technical Assistance Visits	0	11
Report/Letter Issued	0	8

# **Review Checklist History**

Status	Date	Action
Status	Date	Action