Grantee: New Jersey

Grant: B-13-DS-34-0001

July 1, 2020 thru September 30, 2020 Performance

Grant Number: B-13-DS-34-0001

Grantee Name: New Jersey

Grant Award Amount: \$4,174,429,000.00

LOCCS Authorized Amount: \$4,174,429,000.00

Total Budget: \$4,206,289,844.55

Disasters:

Declaration Number FEMA-4086-NJ

Narratives

Disaster Damage:

Recovery Needs:

Total Projected Budget from All Sources

Most Impacted and Distressed Expended

Overall

Total Budget Total Obligated

Total Funds Drawdown

Program Income Received

Total Funds Expended

Match Contributed

Program Funds Drawdown Program Income Drawdown

Obligation Date:

Contract End Date:

Grant Status: Active

Estimated PI/RL Funds: \$31,860,844.55

Award Date:

Review by HUD: Original - In Progress

QPR Contact: No QPR Contact Found

This Report Period	To Date
N/A	\$4,238,150,685.12
\$388,500.30	\$4,206,289,844.55
\$0.00	\$4,181,221,707.77
\$60,212,686.76	\$3,376,953,749.86
\$60,212,686.76	\$3,362,427,080.60
\$0.00	\$14,526,669.26
\$427,121.00	\$15,871,028.91
\$60,488,201.40	\$3,379,925,207.61
\$52,814,731.89	\$3,304,398,007.02
\$0.00	\$848,009.00



Progress Toward Required Numeric Targets

Requirement	Target	Actual
Overall Benefit Percentage (Projected)		52.60%
Overall Benefit Percentage (Actual)		54.44%
Minimum Non-Federal Match	\$0.00	\$848,009.00
Limit on Public Services	\$626,164,350.00	\$167,148,826.78
Limit on Admin/Planning	\$834,885,800.00	\$195,525,638.79
Limit on Admin	\$208,721,450.00	\$174,852,294.03
Most Impacted and Distressed Threshold (Projected)	\$3,172,566,040.00	\$4,095,369,209.86



Overall Progress Narrative:

The State of New Jersey (State), Department of Community Affairs (DCA), as the grantee of Community Development Block Grant–Disaster Recovery (CDBG-DR) funding allocated to New Jersey by the U.S. Department of Housing and Urban Development (HUD) for Superstorm Sandy (Sandy) recovery, has prepared this Quarterly Performance Report (QPR) addressing CDBG-DR funding and expenditures through the third quarter of 2020 (July-September).

This QPR shows that, through September 30, 2020, the State expended more than \$3.36B in CDBG-DR funds, and approximately \$14.53M in Program Income. As of the third quarter of 2020, the total CDBG-DR expenditures for low-to-moderate (LMI) populations in New Jersey account for approximately 56 percent of the State's total CDBG-DR expenditures.

The report that follows highlights the State's continued progress in executing CDBG-DR recovery programs.

HOUSING RECOVERY ACTIVITIES:

The RREM Program, which is the State's largest CDBG-DR program, provides grants of up to \$150,000 to eligible homeowners to reconstruct, repair, elevate or undertake mitigation measures for their storm-damaged primary homes. As of September 30, 2020, of the approximately 7,141 homeowners participating in RREM, 6,582 had completed construction. Also, more than \$946M of RREM funding was disbursed to eligible participants.

The Low-to-Moderate Income (LMI) Homeowner Rebuilding Program provides reconstruction, rehabilitation, elevation and mitigation assistance of up to \$150,000 to LMI homeowners whose primary residences were damaged by Superstorm Sandy but who did not apply to the RREM Program. The LMI Program includes a reserve of funding for owners of manufactured housing units/mobile homes to ensure that this unique population receives needed assistance. As September 30, 2020, 225 projects had completed construction and more than \$37M in program funding had been disbursed to eligible participants.

The State began accepting applications in the second quarter of 2019 for the Supplemental Fund, which is exclusively for homeowners in the RREM Program and the LMI Program who have a program-calculated unmet need and who have yet to complete construction. During the application period, which closed in the third quarter of 2019, 529 applications were submitted. Application review started in the third quarter of 2019 and continues. As of September 30, 2020, 167 Supplemental Fund awards had been processed and 362 homeowners had been notified that they were not eligible for additional funding.

Storm-impacted households are served through the Sandy Recovery Housing Counseling Program, which provides free HUD-certified housing guidance through community-based non-profit housing counseling agencies on a wide array of issues, including foreclosure and homelessness prevention, budgeting, rental guidance, and utility help. As of September 30, 2020, 11,894 Sandy-impacted households of low-to-moderate income received housing counseling services through the program and approximately \$9.1M was expended.

To assist Sandy-impacted homeowners who face frequent flooding, the State is administering the Sandy Blue Acres Buyout Program in part with CDBG-DR funds. Blue Acres helps New Jersey families in flood zones move out of harm's way and enhance community flood resiliency. With respect to CDBG-DR funds, buyouts are underway in 12 municipalities (Keansburg, Linden, Manville, New Milford, Ocean Township, Old Bridge, Pemberton, Pleasantville, Rahway, Southampton, South River, and Woodbridge). Within these municipalities, 167 properties have been purchased, 1 property donated, and 155 homes demolished as of September 30, 2020.

The State also continues to create affordable rental units and serve renters' recovery needs. The State's largest affordable rental housing recovery initiative is the Fund for Restoration of Multifamily Housing (FRM) Program. During the first 90 days of lease-up for any FRM-funded project, developers must prioritize Sandy-impacted households who apply. As of September 30, 2020, 75 FRM-funded projects were complete, creating approximately 5,500 units. Another three projects were under construction and will create approximately 150 units. The State has awarded \$30M in FRM funding to nine public housing authority projects, three of which have completed construction.

The Sandy Special Needs Housing Fund (SSNHF) provides funding for permanent supportive rental housing units for special needs populations. Funds have been awarded to 52 projects that are expected to create approximately 440 beds for individuals with special needs. As of the third quarter of 2020, 389 special needs beds were completed and about 24 special needs beds were under construction.

The Neighborhood Enhancement Program (NEP) returns abandoned or blighted housing to viability. To achieve this, NEP provides no-interest loans to eligible developers to purchase and rehabilitate properties in counties most impacted by Sandy. DCA has awarded NEP loans to 42 projects (189





housing units). Twenty-eight of the projects are completed and occupied, providing 106 rental units and 32 homeowner units. An additional eight projects are completed and awaiting occupancy. The remaining six projects are under construction.

ECONOMIC RECOVERY AND REVITALIZATION ACTIVITIES:

Since inception, the Stronger NJ Business Programs have created or retained 6,468 jobs.

The Stronger NJ Business Loan Program, which provides loans of up to \$5M to storm-impacted businesses, approved more than \$85.6M in loans for 121 businesses as of the third quarter of 2020. Of these businesses, 116 are fully disbursed. To date, more than \$81.9M has been disbursed to businesses.

The Stronger NJ Business Grant Program provides grants of up to \$50,000 to storm-affected businesses. As of September 30, 2020, 1,150 small businesses have been approved for and received grants totaling \$55.9M.

The State also administers the Stronger NJ Neighborhood and Community Revitalization (NCR) Program, which invests in municipal projects through two initiatives: The Streetscape Revitalization Program and the Development & Public Improvement Program (D&I).

The Streetscape Program consists of 19 unique construction related projects. At the end of the third quarter of 2020, all projects have received authorization from HUD to proceed and have executed their subrecipient agreements. Seventeen projects are complete, and two projects are currently underway. To date, more than \$13.5M has been disbursed.

The D&I Program consists of 19 construction-related projects, all of which have executed their subrecipient agreements. Two projects are currently underway, and 17 projects are complete. Thus far, \$45.5M has been disbursed for D&I projects.

INFRASTRUCTURE AND RESILIENCY ACTIVITIES

The extensive damage and power outages caused by Superstorm Sandy prompted the State to create the Energy Resilience Bank (ERB) to assist critical facilities such as hospitals, water treatment plants and wastewater facilities with securing resilient energy technologies that will make them – and by extension, the communities they serve – less vulnerable to future severe weather events and other emergencies. Through the third quarter of 2020, two projects are in construction (South Monmouth Regional Sewage Authority in Wall Township, and Ocean County Utilities Authority in Stafford Township). The project at Cooper Health System in Camden is complete and in the commissioning phase. Also, the project at St. Peter's University Hospital in New Brunswick is complete and in close out.

The Flood Hazard Risk Reduction and Resiliency Grant Program consists of an infrastructure component to support communities with flood hazard risk reduction projects and an easement acquisition component to support Army Corps of Engineers flood protection projects on the shore. Eight infrastructure projects have received awards and completed their environmental review. Of these, projects in Little Ferry, Bergen County and Spring Lake, Monmouth County are complete, and the others are in various stages of the development and construction process. For the easement acquisition component, the State continued in the third quarter of 2020 to finalize compensation to condemned property owners through legal actions with counsel. All real estate rights needed to construct the current projects have been obtained and projects have been constructed or are being constructed.

The State is also administering two projects developed through HUD's Rebuild By Design (RBD) competition: the Meadowlands Flood Protection Project and the Hudson River Project: "Resist, Delay, Store and Discharge."

During the third quarter of 2020, the RBD Meadowlands Project Team continued the design phase of the Selected Alternative (Alternative 3 Build Plan), which will be constructed with the allocated CDBG-DR funds by September 30, 2022.

The design of the RBD Hudson River Project, which includes Hoboken and parts of Jersey City and Weehawken, continued during the third quarter of 2020. Design of the Resist Alignment continues and is at 100 percent completion on most of the technical components with landscape architecture and park design at approximately 65 percent complete. The Sewer System Modification (SSM) contract is currently out for bid with anticipated award during the fourth quarter of 2020. Work continues to secure property easements (temporary construction and permanent), from private and public entities for the project area.



Project Summary

Project #, Project Title

9999, Restricted Balance
DELETED-ACTIVITIES, DELETED-ACTIVITIES (Temporary)
S01AdmnR1, Admin
S01AdmnR2, Admin
S01AdmnR3, Admin
S01AdmnR3E, Admin
S01AdmnR4, Admin
S01AdmnR5, Admin
S01AdmnR5E, Admin
S01AdmnRBDR3, RBD Administration
S01AdmnRBDR5, RBD Administration
S01EconRevR1, Economic Revitalization
S01EconRevR2, Economic Revitalization
S01EconRevR3, Economic Revitalization
S01EconRevR3E, Economic Revitalization
S01EconRevR4, Economic Revitalization
S01EconRevR5, Economic Revitalization
S01EconRevR5E, Economic Revitalization
S01GovEntR1, Support For Governmental Entities S01GovEntR2, Support For Governmental Entities
S01GovEntR3, Support For Governmental Entities
S01GovEntR4, Support For Governmental Entities
S01GovEntR5, Support For Governmental Entities
S01HmHsgR1, Homeowner Housing
S01HmHsgR2, Homeowner Housing
S01HmHsgR3, Homeowner Housing
S01HmHsgR3E, Homeowner Housing
S01HmHsgR4, Homeowner Housing
S01HmHsgR5, Homeowner Housing
S01HmHsgR5E, Homeowner Housing
S01InfrastructureR1, Infrastructure
S01InfrastructureR2, Infrastructure
S01InfrastructureR3, Infrastructure
S01InfrastructureR3E, Infrastructure
S01InfrastructureR4, Infrastructure
S01InfrastructureR5, Infrastructure
S01InfrastructureR5E, Infrastructure
S01PlanningR1, Planning
S01PlanningR2, Planning
S01PlanningR3, Planning
S01PlanningR4, Planning
S01PlanningR5, Planning
S01PlanningR5E, Planning
S01RebByDesR3, Rebuild By Design
S01RebByDesR4, Rebuild By Design
S01RebByDesR5, Rebuild By Design
S01RentHsgR1, Rental Housing

This Report	To Date	
Program Funds Drawdown	Project Fund Budgete	
\$0.00	\$0.00	\$0.00
\$0.00	\$0.00	\$0.00
\$0.00	\$58,686,258.42	\$58,686,258.42
\$0.00	\$20,661,994.58	\$20,661,994.58
\$0.00	\$40,735,816.67	\$40,735,816.67
\$13,532.85	\$13,981,481.12	\$13,488,792.35
\$0.00	\$11,900,807.67	\$11,900,807.67
\$0.00	\$3,975,064.39	\$3,975,064.39
\$2,843,862.90	\$41,233,077.17	\$24,515,324.57
\$0.00	\$800,721.25	\$800,721.25
\$0.00	\$87,514.13	\$87,514.13
\$0.00	\$110,412,672.55	\$110,412,672.55
\$0.00	\$29,148,478.27	\$29,148,478.27
\$0.00	\$70,802,812.32	\$70,802,812.32
\$368,126.97	\$17,222,711.51	\$16,180,527.26
\$0.00	\$25,114,108.58	\$25,114,108.58
\$0.00	\$0.57	\$0.57
\$385,560.62	\$30,364,166.31	\$11,387,198.13
\$0.00	\$55,909,439.27	\$55,909,439.27
\$0.00	\$36,394,201.91	\$36,394,201.91
\$0.00	\$50,798,162.21	\$50,798,162.21
\$0.00	\$371,547.05	\$371,547.05
\$0.00	\$0.00	\$0.00
\$0.00	\$601,087,395.87	\$601,087,395.87
\$0.00	\$354,978,230.86	\$354,978,230.86
\$0.00	\$453,653,647.84	\$453,653,647.84
\$3,376,995.40	\$161,238,187.42	\$120,331,202.02
\$0.00	\$1,044,934.61	\$1,044,934.61
\$0.00	\$2,337,408.84	\$2,158,043.75
\$3,388,102.04	\$175,597,459.54	\$57,918,230.52
\$0.00	\$23,686,070.54	\$23,686,070.54
\$0.00	\$3,307,440.71	\$3,307,440.71
\$0.00	\$70,739,985.27	\$70,739,985.27
\$13,178,665.13	\$158,355,479.53	\$71,352,707.41
\$0.00	\$52,269,194.08	\$52,269,194.08
\$0.00	\$4,327,999.75	\$4,327,999.75
\$4,351,862.78	\$210,320,903.20	\$34,421,573.47
\$0.00	\$4,101,349.26	\$4,101,349.26
\$0.00	\$1,223,571.51	\$1,223,571.51
\$0.00	\$3,813,572.45	\$3,813,572.45
\$0.00	\$3,388,664.74	\$3,388,664.74
\$0.00	\$4,988,156.82	\$4,988,156.82
\$29,385.41	\$596,107.77	\$273,077.12
\$1,946,901.80	\$45,899,278.75	\$42,729,514.19
\$7,605,983.13	\$47,307,985.71	\$27,081,498.91
\$2,608,436.89	\$285,904,500.16	\$2,820,485.27
\$0.00	\$147,300,046.73	\$147,300,046.73



S01RentHsgR2, Rental Housing	\$0.00	\$53,585,978.39	\$53,585,978.39
S01RentHsgR3, Rental Housing	\$0.00	\$176,777,197.64	\$173,088,653.37
S01RentHsgR3E, Rental Housing	\$499,251.64	\$128,143,317.44	\$125,926,322.53
S01RentHsgR4, Rental Housing	\$0.00	\$15,667,938.38	\$15,667,938.38
S01RentHsgR5, Rental Housing	\$0.00	\$9,547,824.64	\$9,547,824.64
S01RentHsgR5E, Rental Housing	\$19,351,892.12	\$345,141,257.85	\$275,013,928.45
S01SupSrvsR1, Supportive Services	\$0.00	\$5,052,767.36	\$5,052,767.36
S01SupSrvsR2, Supportive Services	\$0.00	\$700,103.77	\$700,103.77
S01SupSrvsR3, Supportive Services	\$0.00	\$10,176,596.96	\$10,176,596.96
S01SupSrvsR4, Supportive Services	\$0.00	\$12,805,139.18	\$12,805,139.18
S01SupSrvsR5, Supportive Services	\$0.00	\$8,685,741.71	\$8,685,741.71
S01SupSrvsR5E, Supportive Services	\$264,127.08	\$3,687,386.17	\$1,808,050.01



Activities

Project # / S01AdmnR1 / Admin

Grantee Activity Number:ADMIN-DCA-R1Activity Title:DCA ADMINISTRATION R1

Activitiy Category:	Activity Status:
Administration	Completed
Project Number:	Project Title:
S01AdmnR1	Admin
Projected Start Date:	Projected End Date:
05/13/2013	05/12/2015
Benefit Type: N/A	Completed Activity Actual End Date:
National Objective:	Responsible Organization:
N/A	New Jersey Department of Community Affairs

Overall	Jul 1 thru Sep 30, 2020	To Date
Total Projected Budget from All Sources	N/A	\$57,698,631.40
Total Budget	\$0.00	\$57,698,631.40
Total Obligated	\$0.00	\$57,698,631.40
Total Funds Drawdown	\$0.00	\$57,698,631.40
Program Funds Drawdown	\$0.00	\$57,698,631.40
Program Income Drawdown	\$0.00	\$0.00
Program Income Received	\$0.00	\$0.00
Total Funds Expended	\$0.00	\$57,698,631.40
New Jersey Department of Community Affairs	\$0.00	\$57,698,631.40
Most Impacted and Distressed Expended	(\$106,611.07)	\$56,422,652.27
Match Contributed	\$0.00	\$0.00

Activity Description:

Funding for the operating costs associated with day-to-day management of CDBG-DR programs.

Location Description:

101 S. Broad Street, Trenton, Mercer County, New Jersey, 08625

Activity Progress Narrative:





Accomplishments Performance Measures

No Accomplishments Performance Measures

Beneficiaries Performance Measures No Beneficiaries Performance Measures found.

Activity Locations

No Activity Locations found.

Other Funding Sources Budgeted - Detail No Other Match Funding Sources Found

Other Funding Sources No Other Funding Sources Found Total Other Funding Sources



ADMIN-EDA-R1 EDA ADMINISTRATION R1

Activitiy Category: Administration Project Number: S01AdmnR1 Projected Start Date: 05/13/2013 Benefit Type: N/A National Objective: N/A

Activity Status: Completed Project Title: Admin Projected End Date: 05/12/2015 Completed Activity Actual End Date:

Responsible Organization:

New Jersey Economic Development Authority

Overall	Jul 1 thru Sep 30, 2020	To Date
Total Projected Budget from All Sources	N/A	\$477,723.20
Total Budget	\$0.00	\$477,723.20
Total Obligated	\$0.00	\$477,723.20
Total Funds Drawdown	\$0.00	\$477,723.20
Program Funds Drawdown	\$0.00	\$477,723.20
Program Income Drawdown	\$0.00	\$0.00
Program Income Received	\$0.00	\$0.00
Total Funds Expended	\$0.00	\$477,723.20
New Jersey Economic Development Authority	\$0.00	\$477,723.20
Most Impacted and Distressed Expended	(\$882.70)	\$467,158.57
Match Contributed	\$0.00	\$0.00

Activity Description:

Adminstrative costs associated with Economic Development Authority (EDA) programs.

Location Description:

36 W State St, Trenton, Mercer County, New Jersey, 08608

Activity Progress Narrative:

Accomplishments Performance Measures





No Beneficiaries Performance Measures found.

Activity Locations

No Activity Locations found.

Other Funding Sources Budgeted - Detail

No Other Match Funding Sources Found

Other Funding Sources No Other Funding Sources Found Total Other Funding Sources



ADMIN-HMFA-R1 HMFA ADMINISTRATION R1

Activitiy Category: Administration Project Number: S01AdmnR1 Projected Start Date: 05/13/2013 Benefit Type: N/A National Objective: N/A

Activity Status: Completed Project Title: Admin Projected End Date: 05/12/2015 Completed Activity Actual End Date:

Responsible Organization:

New Jersey Housing Mortgage Finance Agency

Overall	Jul 1 thru Sep 30, 2020	To Date
Total Projected Budget from All Sources	N/A	\$509,903.82
Total Budget	\$0.00	\$509,903.82
Total Obligated	\$0.00	\$509,903.82
Total Funds Drawdown	\$0.00	\$509,903.82
Program Funds Drawdown	\$0.00	\$509,903.82
Program Income Drawdown	\$0.00	\$0.00
Program Income Received	\$0.00	\$0.00
Total Funds Expended	\$0.00	\$509,903.82
New Jersey Housing Mortgage Finance Agency	\$0.00	\$509,903.82
Most Impacted and Distressed Expended	(\$942.16)	\$498,627.53
Match Contributed	\$0.00	\$0.00

Activity Description:

Administrative costs associated with implementing Housing Mortgage Finance Agency (HMFA) programs.

Location Description:

637 S Clinton Ave, Trenton, Mercer County, New Jersey, 08611

Activity Progress Narrative:

Accomplishments Performance Measures





No Beneficiaries Performance Measures found.

Activity Locations

No Activity Locations found.

Other Funding Sources Budgeted - Detail

No Other Match Funding Sources Found

Other Funding Sources No Other Funding Sources Found Total Other Funding Sources Amount

Project # / S01AdmnR2 / Admin

Grantee Activity Number:ADMIN-DCA-R2Activity Title:DCA ADMINISTRATION R2

Activitiy Category:	Activity Status:
Administration	Completed
Project Number:	Project Title:
S01AdmnR2	Admin
Projected Start Date:	Projected End Date:
07/29/2014	07/28/2016
Benefit Type: N/A	Completed Activity Actual End Date:
National Objective:	Responsible Organization:
N/A	New Jersey Department of Community Affairs

Overall	Jul 1 thru Sep 30, 2020	To Date
Total Projected Budget from All Sources	N/A	\$20,481,854.38
Total Budget	\$0.00	\$20,481,854.38
Total Obligated	\$0.00	\$20,481,854.38
Total Funds Drawdown	\$0.00	\$20,481,854.38
Program Funds Drawdown	\$0.00	\$20,481,854.38
Program Income Drawdown	\$0.00	\$0.00
Program Income Received	\$0.00	\$0.00
Total Funds Expended	\$0.00	\$20,481,854.38
New Jersey Department of Community Affairs	\$0.00	\$20,481,854.38
Most Impacted and Distressed Expended	(\$37,844.78)	\$20,028,907.44
Match Contributed	\$0.00	\$0.00



Activity Description:

Funding for the operating costs associated with day-to-day management of CDBG-DR programs.

Location Description: 101 S. Broad Street, Trenton, Mercer County, New Jersey, 08625

Activity Progress Narrative:

Accomplishments Performance Measures No Accomplishments Performance Measures

Beneficiaries Performance Measures No Beneficiaries Performance Measures found.

Activity Locations

No Activity Locations found.

Other Funding Sources Budgeted - Detail No Other Match Funding Sources Found

Other Funding Sources No Other Funding Sources Found Total Other Funding Sources



ADMIN-EDA-R2 EDA ADMINISTRATION R2

Activitiy Category: Administration Project Number: S01AdmnR2 Projected Start Date: 07/29/2014 Benefit Type: N/A National Objective: N/A

Activity Status: Completed Project Title: Admin Projected End Date: 07/28/2016 Completed Activity Actual End Date:

Responsible Organization:

New Jersey Economic Development Authority

Overall	Jul 1 thru Sep 30, 2020	To Date
Total Projected Budget from All Sources	N/A	\$70,140.20
Total Budget	\$0.00	\$70,140.20
Total Obligated	\$0.00	\$70,140.20
Total Funds Drawdown	\$0.00	\$70,140.20
Program Funds Drawdown	\$0.00	\$70,140.20
Program Income Drawdown	\$0.00	\$0.00
Program Income Received	\$0.00	\$0.00
Total Funds Expended	\$0.00	\$70,140.20
New Jersey Economic Development Authority	\$0.00	\$70,140.20
Most Impacted and Distressed Expended	(\$129.60)	\$68,589.08
Match Contributed	\$0.00	\$0.00

Activity Description:

Adminstrative costs associated with Economic Development Authority (EDA) programs.

Location Description:

36 W State St, Trenton, Mercer County, New Jersey, 08608

Activity Progress Narrative:

Accomplishments Performance Measures





No Beneficiaries Performance Measures found.

Activity Locations

No Activity Locations found.

Other Funding Sources Budgeted - Detail

No Other Match Funding Sources Found

Other Funding Sources No Other Funding Sources Found Total Other Funding Sources



ADMIN-HMFA-R2 HMFA ADMINISTRATION R2

Activitiy Category: Administration Project Number: S01AdmnR2 Projected Start Date: 07/29/2014 Benefit Type: N/A National Objective: N/A

Activity Status: Completed Project Title: Admin Projected End Date: 07/28/2016 Completed Activity Actual End Date:

Responsible Organization:

New Jersey Housing Mortgage Finance Agency

Overall	Jul 1 thru Sep 30, 2020	To Date
Total Projected Budget from All Sources	N/A	\$110,000.00
Total Budget	\$0.00	\$110,000.00
Total Obligated	\$0.00	\$110,000.00
Total Funds Drawdown	\$0.00	\$110,000.00
Program Funds Drawdown	\$0.00	\$110,000.00
Program Income Drawdown	\$0.00	\$0.00
Program Income Received	\$0.00	\$0.00
Total Funds Expended	\$0.00	\$110,000.00
New Jersey Housing Mortgage Finance Agency	\$0.00	\$110,000.00
Most Impacted and Distressed Expended	(\$203.25)	\$107,567.40
Match Contributed	\$0.00	\$0.00

Activity Description:

Administrative costs associated with implementing Housing Mortgage Finance Agency (HMFA) programs.

Location Description:

637 S Clinton Ave, Trenton, Mercer County, New Jersey, 08611

Activity Progress Narrative:

Accomplishments Performance Measures





No Beneficiaries Performance Measures found.

Activity Locations

No Activity Locations found.

Other Funding Sources Budgeted - Detail

No Other Match Funding Sources Found

Other Funding Sources No Other Funding Sources Found Total Other Funding Sources Amount

Project # / S01AdmnR3 / Admin

Grantee Activity Number:ADMIN-DCA-R3Activity Title:DCA ADMINISTRATION R3

Activitiy Category:	Activity Status:
Administration	Completed
Project Number:	Project Title:
S01AdmnR3	Admin
Projected Start Date:	Projected End Date:
06/01/2015	06/01/2017
Benefit Type: N/A	Completed Activity Actual End Date:
National Objective:	Responsible Organization:
N/A	New Jersey Department of Community Affairs

Overall Jul 1 thru Sep 30, 2020 **To Date** N/A **Total Projected Budget from All Sources** \$38,704,267.37 **Total Budget** \$0.00 \$38,704,267.37 **Total Obligated** \$0.00 \$38,704,267.37 **Total Funds Drawdown** \$0.00 \$38,704,267.37 **Program Funds Drawdown** \$0.00 \$38,704,267.37 **Program Income Drawdown** \$0.00 \$0.00 \$0.00 \$0.00 **Program Income Received Total Funds Expended** \$0.00 \$38,704,267.37 \$38,704,267.37 New Jersey Department of Community Affairs \$0.00 Most Impacted and Distressed Expended \$37,848,340.01 (\$71,514.75) **Match Contributed** \$0.00 \$0.00



Activity Description:

Funding for the operating costs associated with day-to-day management of CDBG-DR programs.

Location Description: 101 S. Broad Street, Trenton, Mercer County, New Jersey, 08625

Activity Progress Narrative:

Accomplishments Performance Measures No Accomplishments Performance Measures

Beneficiaries Performance Measures No Beneficiaries Performance Measures found.

Activity Locations

No Activity Locations found.

Other Funding Sources Budgeted - Detail No Other Match Funding Sources Found

Other Funding Sources No Other Funding Sources Found Total Other Funding Sources



ADMIN-DEP-ENV REV-R3 ADMIN DEP ENVIRONMENTAL REVIEW R3

Activitiy Category:
Administration
Project Number:
S01AdmnR3
Projected Start Date:
06/01/2015
Benefit Type: N/A
National Objective:
N/A

Activity Status: Completed Project Title: Admin Projected End Date: 06/01/2017 Completed Activity Actual End Date:

Responsible Organization: NEW JERSEY DEPARTMENT OF ENVIRONMENTAL

Overall	Jul 1 thru Sep 30, 2020	To Date
Total Projected Budget from All Sources	N/A	\$926,747.84
Total Budget	\$0.00	\$926,747.84
Total Obligated	\$0.00	\$926,747.84
Total Funds Drawdown	\$0.00	\$926,747.84
Program Funds Drawdown	\$0.00	\$926,747.84
Program Income Drawdown	\$0.00	\$0.00
Program Income Received	\$0.00	\$0.00
Total Funds Expended	\$0.00	\$926,747.84
NEW JERSEY DEPARTMENT OF ENVIRONMENTAL	\$0.00	\$926,747.84
Most Impacted and Distressed Expended	(\$1,712.37)	\$906,253.23
Match Contributed	\$0.00	\$0.00

Activity Description:

Administrative costs associated with the Environmental Review process performed by the Department of Environmental Protection activities.

Location Description:

440 E State St, Trenton, Mercer County, New Jersey, 08608

Activity Progress Narrative:

Accomplishments Performance Measures





No Beneficiaries Performance Measures found.

Activity Locations

No Activity Locations found.

Other Funding Sources Budgeted - Detail

No Other Match Funding Sources Found

Other Funding Sources No Other Funding Sources Found Total Other Funding Sources



ADMIN-DEP-WATER-R3 DEP ADMINISTRATION WATER R3

Activitiy Category:	Activity Status:
Administration	Completed
Project Number:	Project Title:
S01AdmnR3	Admin
Projected Start Date:	Projected End Date:
06/01/2015	06/01/2017
Benefit Type: N/A	Completed Activity Actual End Date:
National Objective:	Responsible Organization:
N/A	NEW JERSEY DEPARTMENT OF ENVIRONMENTAL

Overall	Jul 1 thru Sep 30, 2020	To Date
Total Projected Budget from All Sources	N/A	\$58,764.27
Total Budget	\$0.00	\$58,764.27
Total Obligated	\$0.00	\$58,764.27
Total Funds Drawdown	\$0.00	\$58,764.27
Program Funds Drawdown	\$0.00	\$58,764.27
Program Income Drawdown	\$0.00	\$0.00
Program Income Received	\$0.00	\$0.00
Total Funds Expended	\$0.00	\$58,764.27
NEW JERSEY DEPARTMENT OF ENVIRONMENTAL	\$0.00	\$58,764.27
Most Impacted and Distressed Expended	(\$108.58)	\$57,464.72
Match Contributed	\$0.00	\$0.00

Ancillary Activities

Responsible Organization	Activity Type	Project #	Grantee Activity #	Activity Title	Program Income Account
NEW JERSEY DEPARTMENT OF ENVIRONMENTAL PROTECTION	Administration	S01AdmnR4	ADMIN-DEP-WATER- R4	DEP ADMINISTRATION WATER R4	General Account

Activity Description:

Administrative costs associated with the Environmental Protection Agency (EPA) Waste/Drinking Water Programs executed by the New Jersey Department of Environmental Protection.

Location Description:

440 E State St, Trenton, Mercer County, New Jersey, 08608

Activity Progress Narrative:



Accomplishments Performance Measures

No Accomplishments Performance Measures

Beneficiaries Performance Measures No Beneficiaries Performance Measures found.

Activity Locations

No Activity Locations found.

Other Funding Sources Budgeted - Detail No Other Match Funding Sources Found

Other Funding Sources No Other Funding Sources Found Total Other Funding Sources



ADMIN-EDA-R3 EDA ADMINISTRATION R3

Activitiy Category: Administration Project Number: S01AdmnR3 Projected Start Date: 06/01/2015 Benefit Type: N/A National Objective: N/A

Activity Status: Completed Project Title: Admin Projected End Date: 06/01/2017 Completed Activity Actual End Date:

Responsible Organization:

New Jersey Economic Development Authority

Overall	Jul 1 thru Sep 30, 2020	To Date
Total Projected Budget from All Sources	N/A	\$264,314.31
Total Budget	\$0.00	\$264,314.31
Total Obligated	\$0.00	\$264,314.31
Total Funds Drawdown	\$0.00	\$264,314.31
Program Funds Drawdown	\$0.00	\$264,314.31
Program Income Drawdown	\$0.00	\$0.00
Program Income Received	\$0.00	\$0.00
Total Funds Expended	\$0.00	\$264,314.31
New Jersey Economic Development Authority	\$0.00	\$264,314.31
Most Impacted and Distressed Expended	(\$488.38)	\$258,469.12
Match Contributed	\$0.00	\$0.00

Activity Description:

Adminstrative costs associated with Economic Development Authority (EDA) programs.

Location Description:

36 W State St, Trenton, Mercer County, New Jersey, 08608

Activity Progress Narrative:

Accomplishments Performance Measures



No Beneficiaries Performance Measures found.

Activity Locations

No Activity Locations found.

Other Funding Sources Budgeted - Detail

No Other Match Funding Sources Found

Other Funding Sources No Other Funding Sources Found Total Other Funding Sources



ADMIN-HMFA-R3 HMFA ADMINISTRATION R3

Activitiy Category: Administration Project Number: S01AdmnR3 Projected Start Date: 06/01/2015 Benefit Type: N/A National Objective: N/A

Activity Status: Completed Project Title: Admin Projected End Date: 06/01/2017 Completed Activity Actual End Date:

Responsible Organization:

New Jersey Housing Mortgage Finance Agency

Overall	Jul 1 thru Sep 30, 2020	To Date
Total Projected Budget from All Sources	N/A	\$781,722.88
Total Budget	\$0.00	\$781,722.88
Total Obligated	\$0.00	\$781,722.88
Total Funds Drawdown	\$0.00	\$781,722.88
Program Funds Drawdown	\$0.00	\$781,722.88
Program Income Drawdown	\$0.00	\$0.00
Program Income Received	\$0.00	\$0.00
Total Funds Expended	\$0.00	\$781,722.88
New Jersey Housing Mortgage Finance Agency	\$0.00	\$781,722.88
Most Impacted and Distressed Expended	(\$1,444.41)	\$764,435.43
Match Contributed	\$0.00	\$0.00

Activity Description:

Administrative costs associated with implementing Housing Mortgage Finance Agency (HMFA) programs.

Location Description:

637 S Clinton Ave, Trenton, Mercer County, New Jersey, 08611

Activity Progress Narrative:

Accomplishments Performance Measures





No Beneficiaries Performance Measures found.

Activity Locations

No Activity Locations found.

Other Funding Sources Budgeted - Detail

No Other Match Funding Sources Found

Other Funding Sources No Other Funding Sources Found **Total Other Funding Sources**

Amount

Project # / S01AdmnR3E / Admin

Grantee Activity Number: ADMIN-DCA-R3E DCA ADMINISTRATION R3E Activity Title:

Activitiy Category:	Activity Status:
Administration	Completed
Project Number:	Project Title:
S01AdmnR3E	Admin
Projected Start Date:	Projected End Date:
06/02/2017	09/30/2022
Benefit Type: N/A	Completed Activity Actual End Date:
National Objective:	Responsible Organization:

N/A

New Jersey Department of Community Affairs

Overall	Jul 1 thru Sep 30, 2020	To Date
Total Projected Budget from All Sources	N/A	\$11,873,145.36
Total Budget	\$0.00	\$11,873,145.36
Total Obligated	\$0.00	\$11,873,145.36
Total Funds Drawdown	\$0.00	\$11,873,145.36
Program Funds Drawdown	\$0.00	\$11,873,145.36
Program Income Drawdown	\$0.00	\$0.00
Program Income Received	\$0.00	\$0.00
Total Funds Expended	\$0.00	\$11,873,145.36
New Jersey Department of Community Affairs	\$0.00	\$11,873,145.36
Most Impacted and Distressed Expended	(\$21,938.28)	\$11,610,576.12
Match Contributed	\$0.00	\$0.00



Activity Description:

Funding for the operating costs associated with day-to-day management of CDBG-DR programs.

Location Description: 101 S. Broad Street, Trenton, Mercer County, New Jersey, 08625

Activity Progress Narrative:

Accomplishments Performance Measures No Accomplishments Performance Measures

Beneficiaries Performance Measures No Beneficiaries Performance Measures found.

Activity Locations

No Activity Locations found.

Other Funding Sources Budgeted - Detail No Other Match Funding Sources Found

Other Funding Sources No Other Funding Sources Found Total Other Funding Sources



ADMIN-DEP-ENV REV-R3E ADMIN DEP ENVIRONMENTAL REVIEW R3E

Activitiy Category:	Activity Status:
Administration	Under Way
Project Number:	Project Title:
S01AdmnR3E	Admin
Projected Start Date:	Projected End Date:
06/02/2017	09/30/2022
Benefit Type: N/A	Completed Activity Actual End Date:
National Objective:	Responsible Organization:
N/A	NEW JERSEY DEPARTMENT OF ENVIRONMENTAL

Overall	Jul 1 thru Sep 30, 2020	To Date
Total Projected Budget from All Sources	N/A	\$1,297,118.95
Total Budget	\$0.00	\$1,297,118.95
Total Obligated	\$0.00	\$1,297,118.95
Total Funds Drawdown	\$13,532.85	\$804,430.18
Program Funds Drawdown	\$13,532.85	\$804,430.18
Program Income Drawdown	\$0.00	\$0.00
Program Income Received	\$0.00	\$0.00
Total Funds Expended	\$10,690.55	\$804,429.82
NEW JERSEY DEPARTMENT OF ENVIRONMENTAL	\$10,690.55	\$804,429.82
Most Impacted and Distressed Expended	\$2,097.24	\$786,640.22
Match Contributed	\$0.00	\$0.00

Ancillary Activities

Responsible Organization	Activity Type	Project #	Grantee Activity #	Activity Title	Program Income Account
NEW JERSEY DEPARTMENT OF ENVIRONMENTAL PROTECTION	Administration	S01AdmnR3	ADMIN-DEP-ENV REV- R3	ADMIN DEP ENVIRONMENTAL REVIEW R3	General Account

Activity Description:

Administrative costs associated with the Environmental Review process performed by the Department of Environmental Protection activities.

Location Description:

440 E State St, Trenton, Mercer County, New Jersey, 08608

Activity Progress Narrative:

Expenses in this activity include costs for specific functions performed by DEP as contracted for historic and environmental reviews.



Accomplishments Performance Measures

No Accomplishments Performance Measures

Beneficiaries Performance Measures No Beneficiaries Performance Measures found.

Activity Locations

No Activity Locations found.

Other Funding Sources Budgeted - Detail No Other Match Funding Sources Found

Other Funding Sources No Other Funding Sources Found Total Other Funding Sources



ADMIN-EDA-R3E EDA ADMINISTRATION R3E

Activitiy Category: Administration Project Number: S01AdmnR3E Projected Start Date: 06/02/2017 Benefit Type: N/A National Objective: N/A

Activity Status: Completed Project Title: Admin Projected End Date: 09/30/2022 Completed Activity Actual End Date:

Responsible Organization:

New Jersey Economic Development Authority

Overall	Jul 1 thru Sep 30, 2020	To Date
Total Projected Budget from All Sources	N/A	\$299,818.69
Total Budget	\$0.00	\$299,818.69
Total Obligated	\$0.00	\$299,818.69
Total Funds Drawdown	\$0.00	\$299,818.69
Program Funds Drawdown	\$0.00	\$299,818.69
Program Income Drawdown	\$0.00	\$0.00
Program Income Received	\$0.00	\$0.00
Total Funds Expended	\$0.00	\$299,818.69
New Jersey Economic Development Authority	\$0.00	\$299,818.69
Most Impacted and Distressed Expended	(\$553.98)	\$293,188.34
Match Contributed	\$0.00	\$0.00

Activity Description:

Adminstrative costs associated with Economic Development Authority (EDA) programs.

Location Description:

36 W State St, Trenton, Mercer County, New Jersey, 08608

Activity Progress Narrative:

Accomplishments Performance Measures





No Beneficiaries Performance Measures found.

Activity Locations

No Activity Locations found.

Other Funding Sources Budgeted - Detail

No Other Match Funding Sources Found

Other Funding Sources No Other Funding Sources Found Total Other Funding Sources



ADMIN-HMFA-R3E HMFA ADMINISTRATION R3E

Activitiy Category: Administration Project Number: S01AdmnR3E Projected Start Date: 06/02/2017 Benefit Type: N/A National Objective: N/A

Activity Status: Completed Project Title: Admin Projected End Date: 09/30/2022 Completed Activity Actual End Date:

Responsible Organization:

New Jersey Housing Mortgage Finance Agency

Overall	Jul 1 thru Sep 30, 2020	To Date
Total Projected Budget from All Sources	N/A	\$511,398.12
Total Budget	\$0.00	\$511,398.12
Total Obligated	\$0.00	\$511,398.12
Total Funds Drawdown	\$0.00	\$511,398.12
Program Funds Drawdown	\$0.00	\$511,398.12
Program Income Drawdown	\$0.00	\$0.00
Program Income Received	\$0.00	\$0.00
Total Funds Expended	\$0.00	\$511,398.12
New Jersey Housing Mortgage Finance Agency	\$0.00	\$511,398.12
Most Impacted and Distressed Expended	(\$944.92)	\$500,088.78
Match Contributed	\$0.00	\$0.00

Activity Description:

Administrative costs associated with implementing Housing Mortgage Finance Agency (HMFA) programs.

Location Description:

637 S Clinton Ave, Trenton, Mercer County, New Jersey, 08611

Activity Progress Narrative:

Accomplishments Performance Measures



No Beneficiaries Performance Measures found.

Activity Locations

No Activity Locations found.

Other Funding Sources Budgeted - Detail

No Other Match Funding Sources Found

Other Funding Sources No Other Funding Sources Found Total Other Funding Sources Amount

Project # / S01AdmnR4 / Admin

Grantee Activity Number:ADMIN-DCA-R4Activity Title:DCA ADMINISTRATION R4

Activitiy Category:	Activity Status:
Administration	Completed
Project Number:	Project Title:
S01AdmnR4	Admin
Projected Start Date:	Projected End Date:
12/29/2016	12/30/2018
Benefit Type: N/A	Completed Activity Actual End Date:
National Objective:	Responsible Organization:
N/A	New Jersey Department of Community Affairs

Overall Jul 1 thru Sep 30, 2020 **To Date** N/A \$11,550,807.67 **Total Projected Budget from All Sources Total Budget** \$0.00 \$11,550,807.67 **Total Obligated** \$0.00 \$11,550,807.67 **Total Funds Drawdown** \$0.00 \$11,550,807.67 \$11,550,807.67 **Program Funds Drawdown** \$0.00 **Program Income Drawdown** \$0.00 \$0.00 \$0.00 \$0.00 **Program Income Received Total Funds Expended** \$0.00 \$11,550,807.67 \$11,550,807.67 New Jersey Department of Community Affairs \$0.00 Most Impacted and Distressed Expended \$11,295,366.78 (\$21,342.69) **Match Contributed** \$0.00 \$0.00



Activity Description:

Funding for the operating costs associated with day-to-day management of CDBG-DR programs.

Location Description: 101 S. Broad Street, Trenton, Mercer County, New Jersey, 08625

Activity Progress Narrative:

Accomplishments Performance Measures No Accomplishments Performance Measures

Beneficiaries Performance Measures No Beneficiaries Performance Measures found.

Activity Locations

No Activity Locations found.

Other Funding Sources Budgeted - Detail No Other Match Funding Sources Found

Other Funding Sources No Other Funding Sources Found Total Other Funding Sources



ADMIN-HMFA-R4 HMFA ADMINISTRATION R4

Activitiy Category:
Administration
Project Number:
S01AdmnR4
Projected Start Date:
12/29/2016
Benefit Type: N/A
National Objective:
N/A

Activity Status: Completed Project Title: Admin Projected End Date: 09/30/2022 Completed Activity Actual End Date:

Responsible Organization:

New Jersey Housing Mortgage Finance Agency

Overall	Jul 1 thru Sep 30, 2020	To Date
Total Projected Budget from All Sources	N/A	\$350,000.00
Total Budget	\$0.00	\$350,000.00
Total Obligated	\$0.00	\$350,000.00
Total Funds Drawdown	\$0.00	\$350,000.00
Program Funds Drawdown	\$0.00	\$350,000.00
Program Income Drawdown	\$0.00	\$0.00
Program Income Received	\$0.00	\$0.00
Total Funds Expended	\$0.00	\$350,000.00
New Jersey Housing Mortgage Finance Agency	\$0.00	\$350,000.00
Most Impacted and Distressed Expended	(\$646.70)	\$342,259.91
Match Contributed	\$0.00	\$0.00

Ancillary Activities

Responsible Organization	Activity Type	Project #	Grantee Activity #	Activity Title	Program Income Account
New Jersey Housing Mortgage Finance Agency	Administration	S01AdmnR1	ADMIN-HMFA-R1	HMFA ADMINISTRATION R1	General Account
New Jersey Housing Mortgage Finance Agency	Administration	S01AdmnR2	ADMIN-HMFA-R2	HMFA ADMINISTRATION R2	General Account
New Jersey Housing Mortgage Finance Agency	Administration	S01AdmnR3	ADMIN-HMFA-R3	HMFA ADMINISTRATION R3	General Account
New Jersey Housing Mortgage Finance Agency	Administration	S01AdmnR3E	ADMIN-HMFA-R3E	HMFA ADMINISTRATION R3E	General Account
New Jersey Housing Mortgage Finance Agency	Administration	S01AdmnR5E	ADMIN-HMFA-R5E	HMFA ADMINISTRATION R5E	General Account

Activity Description:

Administrative costs associated with implementing Housing Mortgage Finance Agency (HMFA) programs.

Location Description:



637 S Clinton Ave, Trenton, Mercer County, New Jersey, 08611

Activity Progress Narrative:

Accomplishments Performance Measures

No Accomplishments Performance Measures

Beneficiaries Performance Measures

No Beneficiaries Performance Measures found.

Activity Locations

No Activity Locations found.

Other Funding Sources Budgeted - Detail

No Other Match Funding Sources Found

Other Funding Sources No Other Funding Sources Found **Total Other Funding Sources**

Amount

Project # / S01AdmnR5 / Admin

Grantee Activity Number:	ADMIN-DCA-R5
Activity Title:	DCA ADMINISTRATION R5

Activitiy Category:	Activity Status:
Administration	Completed
Project Number:	Project Title:
S01AdmnR5	Admin
Projected Start Date:	Projected End Date:
06/26/2017	06/26/2019
Benefit Type: N/A	Completed Activity Actual End Date:
National Objective:	Responsible Organization:

N/A

New Jersey Department of Community Affairs

Overall	Jul 1 thru Sep 30, 2020	To Date
Total Projected Budget from All Sources	N/A	\$3,975,064.39
Total Budget	\$0.00	\$3,975,064.39
Total Obligated	\$0.00	\$3,975,064.39
Total Funds Drawdown	\$0.00	\$3,975,064.39
Program Funds Drawdown	\$0.00	\$3,975,064.39



Program Income Drawdown	\$0.00	\$0.00
Program Income Received	\$0.00	\$0.00
Total Funds Expended	\$0.00	\$3,975,064.39
New Jersey Department of Community Affairs	\$0.00	\$3,975,064.39
Most Impacted and Distressed Expended	(\$7,344.82)	\$3,887,157.64
Match Contributed	\$0.00	\$0.00

Activity Description:

Funding for the operating costs associated with day-to-day management of CDBG-DR programs.

Location Description:

101 S. Broad Street, Trenton, Mercer County, New Jersey, 08625

Activity Progress Narrative:

Accomplishments Performance Measures

No Accomplishments Performance Measures

Beneficiaries Performance Measures

No Beneficiaries Performance Measures found.

Activity Locations

No Activity Locations found.

Other Funding Sources Budgeted - Detail

No Other Match Funding Sources Found

Other Funding Sources No Other Funding Sources Found Total Other Funding Sources

Project # / S01AdmnR5E / Admin

Grantee Activity Number:ADMIN-DCA-R5EActivity Title:DCA ADMINISTRATION R5E

Activitiy Category: Administration Project Number: S01AdmnR5E Projected Start Date: 06/25/2017 Benefit Type: N/A National Objective: N/A

Activity Status: Under Way Project Title: Admin Projected End Date: 09/29/2022

Completed Activity Actual End Date:

Responsible Organization: New Jersey Department of Community Affairs



Overall	Jul 1 thru Sep 30, 2020	To Date
Total Projected Budget from All Sources	N/A	\$40,505,726.40
Total Budget	\$0.00	\$40,505,726.40
Total Obligated	\$0.00	\$40,505,726.40
Total Funds Drawdown	\$2,843,862.90	\$23,787,973.80
Program Funds Drawdown	\$2,843,862.90	\$23,787,973.80
Program Income Drawdown	\$0.00	\$0.00
Program Income Received	\$0.00	\$0.00
Total Funds Expended	\$2,113,514.71	\$23,591,315.40
New Jersey Department of Community Affairs	\$2,113,514.71	\$23,591,315.40
Most Impacted and Distressed Expended	\$1,840,645.84	\$23,069,604.13
Match Contributed	\$0.00	\$0.00

Ancillary Activities

Responsible Organization	Activity Type	Project #	Grantee Activity #	Activity Title	Program Income Account
New Jersey Department of Community Affairs	Administration	S01AdmnR1	ADMIN-DCA-R1	DCA ADMINISTRATION R1	General Account
New Jersey Department of Community Affairs	Administration	S01AdmnR2	ADMIN-DCA-R2	DCA ADMINISTRATION R2	General Account
New Jersey Department of Community Affairs	Administration	S01AdmnR3	ADMIN-DCA-R3	DCA ADMINISTRATION R3	General Account
New Jersey Department of Community Affairs	Administration	S01AdmnR3E	ADMIN-DCA-R3E	DCA ADMINISTRATION R3E	General Account
New Jersey Department of Community Affairs	Administration	S01AdmnR4	ADMIN-DCA-R4	DCA ADMINISTRATION R4	General Account
New Jersey Department of Community Affairs	Administration	S01AdmnR5	ADMIN-DCA-R5	DCA ADMINISTRATION R5	General Account

Activity Description:

Funding for the operating costs associated with day-to-day management of CDBG-DR programs.

Location Description:

101 S. Broad Street, Trenton, Mercer County, New Jersey, 08625

Activity Progress Narrative:

Administrative expenditures during this quarter represent costs associated with Round 5E funding. Similar to most quarters, the Administrative expenditures include spending for 1) Finance and administrative personnel, 2) professional services, 3) personnel supporting policy and program implementation, 4) IT expenditures for grant and financial management, and 5) audit work performed by various firms.

Accomplishments Performance Measures

No Accomplishments Performance Measures

Beneficiaries Performance Measures

No Beneficiaries Performance Measures found.



Other Funding Sources Budgeted - Detail

No Other Match Funding Sources Found

Other Funding Sources

No Other Funding Sources Found Total Other Funding Sources



ADMIN-EDA-R5E EDA ADMINISTRATION R5E

Activitiy Category: Administration Project Number: S01AdmnR5E Projected Start Date: 06/26/2017 Benefit Type: N/A National Objective: N/A

Activity Status: Completed Project Title: Admin Projected End Date: 09/30/2022 Completed Activity Actual End Date:

Responsible Organization:

New Jersey Economic Development Authority

Overall	Jul 1 thru Sep 30, 2020	To Date
Total Projected Budget from All Sources	N/A	\$120,281.51
Total Budget	\$0.00	\$120,281.51
Total Obligated	\$0.00	\$120,281.51
Total Funds Drawdown	\$0.00	\$120,281.51
Program Funds Drawdown	\$0.00	\$120,281.51
Program Income Drawdown	\$0.00	\$0.00
Program Income Received	\$0.00	\$0.00
Total Funds Expended	\$0.00	\$120,281.51
New Jersey Economic Development Authority	\$0.00	\$120,281.51
Most Impacted and Distressed Expended	(\$222.25)	\$117,621.54
Match Contributed	\$0.00	\$0.00

Ancillary Activities

Responsible Organization	Activity Type	Project #	Grantee Activity #	Activity Title	Program Income Account
New Jersey Economic Development Authority	Administration	S01AdmnR1	ADMIN-EDA-R1	EDA ADMINISTRATION R1	General Account
New Jersey Economic Development Authority	Administration	S01AdmnR2	ADMIN-EDA-R2	EDA ADMINISTRATION R2	General Account
New Jersey Economic Development Authority	Administration	S01AdmnR3	ADMIN-EDA-R3	EDA ADMINISTRATION R3	General Account
New Jersey Economic Development Authority	Administration	S01AdmnR3E	ADMIN-EDA-R3E	EDA ADMINISTRATION R3E	General Account

Activity Description:

Adminstrative costs associated with Economic Development Authority (EDA) programs.

Location Description:

36 W State St, Trenton, Mercer County, New Jersey, 08608



Accomplishments Performance Measures

No Accomplishments Performance Measures

Beneficiaries Performance Measures No Beneficiaries Performance Measures found.

Activity Locations No Activity Locations found.

Other Funding Sources Budgeted - Detail No Other Match Funding Sources Found

Other Funding Sources No Other Funding Sources Found

Total Other Funding Sources



Grantee Activity Number: Activity Title:

ADMIN-HMFA-R5E HMFA ADMINISTRATION R5E

Activitiy Category: Administration Project Number: S01AdmnR5E Projected Start Date: 06/26/2017 Benefit Type: N/A National Objective: N/A

Activity Status: Completed Project Title: Admin Projected End Date: 09/30/2022 Completed Activity Actual End Date:

Responsible Organization:

New Jersey Housing Mortgage Finance Agency

Overall	Jul 1 thru Sep 30, 2020	To Date
Total Projected Budget from All Sources	N/A	\$607,069.26
Total Budget	\$0.00	\$607,069.26
Total Obligated	\$0.00	\$607,069.26
Total Funds Drawdown	\$0.00	\$607,069.26
Program Funds Drawdown	\$0.00	\$607,069.26
Program Income Drawdown	\$0.00	\$0.00
Program Income Received	\$0.00	\$0.00
Total Funds Expended	\$0.00	\$607,069.26
New Jersey Housing Mortgage Finance Agency	\$0.00	\$607,069.26
Most Impacted and Distressed Expended	(\$1,121.69)	\$593,644.20
Match Contributed	\$0.00	\$0.00

Activity Description:

Administrative costs associated with implementing Housing Mortgage Finance Agency (HMFA) programs.

Location Description:

637 S Clinton Ave, Trenton, Mercer County, New Jersey, 08611

Activity Progress Narrative:

Accomplishments Performance Measures

No Accomplishments Performance Measures



No Beneficiaries Performance Measures found.

Activity Locations

No Activity Locations found.

Other Funding Sources Budgeted - Detail

No Other Match Funding Sources Found

Other Funding Sources No Other Funding Sources Found Total Other Funding Sources Amount

Project # / S01AdmnRBDR3 / RBD Administration

Grantee Activity Number:ADMIN-RBD-R3Activity Title:RBD ADMINISTRATION R3

Activitiy Category:	Activity Status:
Administration	Completed
Project Number:	Project Title:
S01AdmnRBDR3	RBD Administration
Projected Start Date:	Projected End Date:
06/01/2015	09/30/2022
Benefit Type: N/A	Completed Activity Actual End Date:
National Objective:	Responsible Organization:
N/A	NEW JERSEY DEPARTMENT OF ENVIRONMENTAL

Overall	Jul 1 thru Sep 30, 2020	To Date
Total Projected Budget from All Sources	N/A	\$800,721.25
Total Budget	\$0.00	\$800,721.25
Total Obligated	\$0.00	\$800,721.25
Total Funds Drawdown	\$0.00	\$800,721.25
Program Funds Drawdown	\$0.00	\$800,721.25
Program Income Drawdown	\$0.00	\$0.00
Program Income Received	\$0.00	\$0.00
Total Funds Expended	\$7,595.00	\$809,494.25
NEW JERSEY DEPARTMENT OF ENVIRONMENTAL	\$7,595.00	\$809,494.25
Most Impacted and Distressed Expended	\$5,945.35	\$791,592.65
Match Contributed	\$0.00	\$0.00



Activity Description:

Administrative costs associated with implementing the Rebuild By Design activities.

Location Description:

440 E State St, Trenton, Mercer County, New Jersey, 08608

Activity Progress Narrative:

Administrative expenses in the amount of \$7,595.00 were expended this quarter.

Accomplishments Performance Measures

No Accomplishments Performance Measures

Beneficiaries Performance Measures

No Beneficiaries Performance Measures found.

Activity Locations

No Activity Locations found.

Other Funding Sources Budgeted - Detail

No Other Match Funding Sources Found

Other Funding Sources

No Other Funding Sources Found Total Other Funding Sources Amount

Project # / S01AdmnRBDR5 / RBD Administration

Grantee Activity Number:ADMIN-RBD-R5Activity Title:RBD ADMINISTRATION R5

Activitiy Category:	Activity Status:
Administration	Completed
Project Number:	Project Title:
S01AdmnRBDR5	RBD Administration
Projected Start Date:	Projected End Date:
06/26/2017	09/30/2022
Benefit Type: N/A	Completed Activity Actual End Date:
National Objective:	Responsible Organization:
N/A	NEW JERSEY DEPARTMENT OF ENVIRONMENTAL

Overall	
Total Projected Budget from All Sources	
Total Budget	

Jul 1 thru Sep 30, 2020	To Date
N/A	\$87,514.13
\$0.00	\$87,514.13



Total Obligated	\$0.00	\$87,514.13
Total Funds Drawdown	\$0.00	\$87,514.13
Program Funds Drawdown	\$0.00	\$87,514.13
Program Income Drawdown	\$0.00	\$0.00
Program Income Received	\$0.00	\$0.00
Total Funds Expended	\$0.00	\$87,514.13
NEW JERSEY DEPARTMENT OF ENVIRONMENTAL	\$0.00	\$87,514.13
Most Impacted and Distressed Expended	(\$161.71)	\$85,578.79
Match Contributed	\$0.00	\$0.00

Ancillary Activities

Responsible Organization	Activity Type	Project #	Grantee Activity #	Activity Title	Program Income Account
NEW JERSEY DEPARTMENT OF ENVIRONMENTAL PROTECTION	Administration	S01AdmnRBDR3	ADMIN-RBD-R3	RBD ADMINISTRATION R3	General Account

Activity Description:

Administrative costs associated with implementing the Rebuild By Design activities.

Location Description:

440 E State St, Trenton, Mercer County, New Jersey, 08608

Activity Progress Narrative:

Accomplishments Performance Measures No Accomplishments Performance Measures

Beneficiaries Performance Measures

No Beneficiaries Performance Measures found.

Activity Locations

No Activity Locations found.

Other Funding Sources Budgeted - Detail No Other Match Funding Sources Found

Other Funding Sources

No Other Funding Sources Found Total Other Funding Sources Amount

Project # / S01EconRevR1 / Economic Revitalization

Grantee Activity Number:	SBL-EDA-LMI-R1
Activity Title:	DIRECT LOANS FOR SMALL BUSINESSES EDA
	LMI R1

Activitiy Category:

Activity Status:



Econ. development or recovery activity that creates/retains	Completed
Project Number:	Project Title:
S01EconRevR1	Economic Revitalization
Projected Start Date:	Projected End Date:
05/13/2013	05/12/2015
Benefit Type: Direct Benefit (Persons)	Completed Activity Actual End Date:
National Objective:	Responsible Organization:
Low/Mod	New Jersey Economic Development Authority

Overall	Jul 1 thru Sep 30, 2020	To Date
Total Projected Budget from All Sources	N/A	\$7,097,222.47
Total Budget	\$0.00	\$7,097,222.47
Total Obligated	\$0.00	\$7,097,222.47
Total Funds Drawdown	\$0.00	\$7,097,222.47
Program Funds Drawdown	\$0.00	\$7,097,222.47
Program Income Drawdown	\$0.00	\$0.00
Program Income Received	\$0.00	\$0.00
Total Funds Expended	\$0.00	\$7,097,222.47
New Jersey Economic Development Authority	\$0.00	\$7,097,222.47
Most Impacted and Distressed Expended	\$1,956.16	\$6,466,652.36
Match Contributed	\$0.00	\$0.00

Activity Description:

To assist impacted small businesses in New Jersey in the short term, NJEDA will offer access to capital through low-cost loans to credit-worthy businesses. The products offered will be in the form of direct loans to businesses through NJEDA. The loans are intended to assist businesses that suffered physical damage as a result of Superstorm Sandy as well as spur economic revitalization by providing funding for expansion and business relocation into storm-impacted areas.

Location Description:

Counties: Atlantic, Bergen, Cape May, Essex, Hudson, Middlesex, Monmouth, Ocean, and Union.

Activity Progress Narrative:

Accomplishments Performance Measures

	This Report Period	Cumulative Actual Total / Expected
	Total	Total
# of Businesses	0	0/0



	Th	This Report Period		Cumulative Actual Total / Expected			
	Low	Mod	Total	Low	Mod	Total	Low/Mod%
# of Permanent Jobs Created	0	0	0	0/0	0/0	0/0	0
# of Permanent Jobs	0	0	0	0/0	0/0	0/0	0

	This Report Period			Cumulative Actual Total / Expected				
	Low	Mod	Total	Low	Mod	Total	Low/Mod	
# of Persons	0	0	0	0/0	0/0	0/0	0	

Activity Locations

No Activity Locations found.

Other Funding Sources Budgeted - Detail No Other Match Funding Sources Found

Other Funding Sources

No Other Funding Sources Found Total Other Funding Sources



Grantee Activity Number: Activity Title:

SBL-EDA-UN-R1 DIRECT LOANS FOR SMALL BUSINESSES EDA UN R1

Activitiy Category:

Econ. development or recovery activity that creates/retains

Project Number:

S01EconRevR1

Projected Start Date:

05/13/2013

Benefit Type: Direct Benefit (Persons)

National Objective:

Urgent Need

Activity Status: Completed Project Title:

Economic Revitalization Projected End Date: 05/12/2015 Completed Activity Actual End Date:

Responsible Organization:

New Jersey Economic Development Authority

Overall	lul 1 thru Son 20, 2020	To Date
Overall	Jul 1 thru Sep 30, 2020	To Date
Total Projected Budget from All Sources	N/A	\$16,816,042.47
Total Budget	\$0.00	\$16,816,042.47
Total Obligated	\$0.00	\$16,816,042.47
Total Funds Drawdown	\$0.00	\$16,816,042.47
Program Funds Drawdown	\$0.00	\$16,816,042.47
Program Income Drawdown	\$0.00	\$0.00
Program Income Received	\$0.00	\$0.00
Total Funds Expended	\$0.00	\$16,816,042.47
New Jersey Economic Development Authority	\$0.00	\$16,816,042.47
Most Impacted and Distressed Expended	\$4,634.91	\$15,321,980.01
Match Contributed	\$0.00	\$0.00

Activity Description:

To assist impacted small businesses in New Jersey in the short term, NJEDA will offer access to capital through low-cost loans to credit-worthy businesses. The products offered will be in the form of direct loans to businesses through NJEDA. The loans are intended to assist businesses that suffered physical damage as a result of Superstorm Sandy as well as spur economic revitalization by providing funding for expansion and business relocation into storm-impacted areas.

Location Description:

Counties: Atlantic, Bergen, Cape May, Essex, Hudson, Middlesex, Monmouth, Ocean, and Union.

Activity Progress Narrative:

Accomplishments Performance Measures

	This Report Period	Cumulative Actual Total / Expected
	Total	Total
# of Businesses	0	0/0



	Th	This Report Period		Cumulative Actual Total / Expected			
	Low	Mod	Total	Low	Mod	Total	Low/Mod%
# of Permanent Jobs Created	0	0	0	0/0	0/0	0/0	0
# of Permanent Jobs	0	0	0	0/0	0/0	0/0	0

	This Report Period			Cumulative Actual Total / Expected				
	Low	Mod	Total	Low	Mod	Total	Low/Mod	
# of Persons	0	0	0	0/0	0/0	0/0	0	

Activity Locations

No Activity Locations found.

Other Funding Sources Budgeted - Detail No Other Match Funding Sources Found

Other Funding Sources

No Other Funding Sources Found Total Other Funding Sources Amount

Project # / S01EconRevR2 / Economic Revitalization

Grantee Activity Number:	NCR-EDA-STREETSCAPE/D&I INFRA-UN-R2
Activity Title:	NCR EDA STREETSCAPE/D&I INFRA UN R2

Activitiy Category:	Activity Status:
Rehabilitation/reconstruction of public facilities	Completed
Project Number:	Project Title:
S01EconRevR2	Economic Revitalization
Projected Start Date:	Projected End Date:
07/29/2014	07/28/2016
Benefit Type: Area Benefit (Census)	Completed Activity Actual End Date:
National Objective:	Responsible Organization:
Urgent Need	New Jersey Department of Community Affairs

Overall Total Projected Budget from All Sources Total Budget Total Obligated Total Funds Drawdown	Jul 1 thru Sep 30, 2020 N/A \$0.00 \$0.00 \$0.00	To Date \$334,566.32 \$334,566.32 \$334,566.32 \$334,566.32
Program Funds Drawdown	\$0.00	\$334,566.32

49



Program Income Drawdown	\$0.00	\$0.00
Program Income Received	\$0.00	\$0.00
Total Funds Expended	\$0.00	\$334,566.32
New Jersey Department of Community Affairs	\$0.00	\$334,566.32
Most Impacted and Distressed Expended	\$0.00	\$334,566.32
Match Contributed	\$0.00	\$0.00

Activity Description:

The Neighborhood and Community Revitalization program provides funding to enhance recovery involving demolition, streetscape improvements, development and public improvement projects, and economic recovery.

Location Description:

Counties: Atlantic, Bergen, Cape May, Hudson, Monmouth, and Ocean.

Activity Progress Narrative:

Accomplishments Performance Measures

No Accomplishments Performance Measures

Beneficiaries Performance Measures

	Benefic	Beneficiaries - Area Benefit Census			
	Low	Mod	Total	Low/Mod	
# of Persons	0	0	0	0	
LMI%:				34.63	

Activity Locations

No Activity Locations found.

Other Funding Sources Budgeted - Detail No Other Match Funding Sources Found

Other Funding Sources No Other Funding Sources Found Total Other Funding Sources



Grantee Activity Number: Activity Title:

SBL-EDA-LMI-R2 DIRECT LOANS FOR SMALL BUSINESSES EDA LMI R2

Activitiy Category:

Econ. development or recovery activity that creates/retains

Project Number:

S01EconRevR2

Projected Start Date:

07/29/2014

Benefit Type: Direct Benefit (Persons)

National Objective:

Low/Mod

Activity Status: Completed Project Title: Economic Revitalization Projected End Date: 07/28/2016 Completed Activity Actual End Date:

Responsible Organization:

New Jersey Economic Development Authority

Oregan		To Data
Overall	Jul 1 thru Sep 30, 2020	To Date
Total Projected Budget from All Sources	N/A	\$6,029,349.92
Total Budget	\$0.00	\$6,029,349.92
Total Obligated	\$0.00	\$6,029,349.92
Total Funds Drawdown	\$0.00	\$6,029,349.92
Program Funds Drawdown	\$0.00	\$6,029,349.92
Program Income Drawdown	\$0.00	\$0.00
Program Income Received	\$0.00	\$0.00
Total Funds Expended	\$0.00	\$6,029,349.92
New Jersey Economic Development Authority	\$0.00	\$6,029,349.92
Most Impacted and Distressed Expended	\$1,661.83	\$5,493,657.56
Match Contributed	\$0.00	\$0.00

Activity Description:

To assist impacted small businesses in New Jersey in the short term, NJEDA will offer access to capital through low-cost loans to credit-worthy businesses. The products offered will be in the form of direct loans to businesses through NJEDA. The loans are intended to assist businesses that suffered physical damage as a result of Superstorm Sandy as well as spur economic revitalization by providing funding for expansion and business relocation into storm-impacted areas.

Location Description:

Counties: Atlantic, Bergen, Cape May, Essex, Hudson, Middlesex, Monmouth, Ocean, and Union.

Activity Progress Narrative:

Accomplishments Performance Measures

	This Report Period	Cumulative Actual Total / Expected
	Total	Total
# of Businesses	0	0/0



	Th	This Report Period		Cumulative	Cumulative Actual Total / Expected		
	Low	Mod	Total	Low	Mod	Total	Low/Mod%
# of Permanent Jobs Created	0	0	0	0/0	0/0	0/0	0
# of Permanent Jobs	0	0	0	0/0	0/0	0/0	0

	This Report Period		Cumulative Actual Total / Expected					
	Low	Mod	Total	Low	Mod	Total	Low/Mod	
# of Persons	0	0	0	0/0	0/0	0/0	0	

Activity Locations

No Activity Locations found.

Other Funding Sources Budgeted - Detail No Other Match Funding Sources Found

Other Funding Sources

No Other Funding Sources Found Total Other Funding Sources



Grantee Activity Number: Activity Title:

SBL-EDA-UN-R2 DIRECT LOANS FOR SMALL BUSINESSES EDA UN R2

Activitiy Category:

Econ. development or recovery activity that creates/retains

Project Number:

S01EconRevR2

Projected Start Date:

07/29/2014

Benefit Type: Direct Benefit (Persons)

National Objective:

Urgent Need

2 Activity Status:

Completed **Project Title:** Economic Revitalization **Projected End Date:** 07/28/2016 **Completed Activity Actual End Date:**

Responsible Organization:

New Jersey Economic Development Authority

Overall	lul 1 thru Son 20, 2020	To Date
Overall	Jul 1 thru Sep 30, 2020	To Date
Total Projected Budget from All Sources	N/A	\$14,618,378.44
Total Budget	\$0.00	\$14,618,378.44
Total Obligated	\$0.00	\$14,618,378.44
Total Funds Drawdown	\$0.00	\$14,618,378.44
Program Funds Drawdown	\$0.00	\$14,618,378.44
Program Income Drawdown	\$0.00	\$0.00
Program Income Received	\$0.00	\$0.00
Total Funds Expended	\$0.00	\$14,618,378.44
New Jersey Economic Development Authority	\$0.00	\$14,618,378.44
Most Impacted and Distressed Expended	\$4,029.18	\$13,319,572.82
Match Contributed	\$0.00	\$0.00

Activity Description:

To assist impacted small businesses in New Jersey in the short term, NJEDA will offer access to capital through low-cost loans to credit-worthy businesses. The products offered will be in the form of direct loans to businesses through NJEDA. The loans are intended to assist businesses that suffered physical damage as a result of Superstorm Sandy as well as spur economic revitalization by providing funding for expansion and business relocation into storm-impacted areas.

Location Description:

Counties: Atlantic, Bergen, Cape May, Essex, Hudson, Middlesex, Monmouth, Ocean, and Union.

Activity Progress Narrative:

Accomplishments Performance Measures

	This Report Period	Cumulative Actual Total / Expected
	Total	Total
# of Businesses	0	0/0



	This Report Period		Cumulative	Cumulative Actual Total / Expected			
	Low	Mod	Total	Low	Mod	Total	Low/Mod%
# of Permanent Jobs Created	0	0	0	0/0	0/0	0/0	0
# of Permanent Jobs	0	0	0	0/0	0/0	0/0	0

	This Report Period		Cumulative Actual Total / Expected					
	Low	Mod	Total	Low	Mod	Total	Low/Mod	
# of Persons	0	0	0	0/0	0/0	0/0	0	

Activity Locations

No Activity Locations found.

Other Funding Sources Budgeted - Detail No Other Match Funding Sources Found

Other Funding Sources

No Other Funding Sources Found Total Other Funding Sources



TMKT-EDA-UN-R2 TMKT EDA UN R2

Activitiy Category:

Tourism (Waiver Only) **Project Number:** S01EconRevR2 **Projected Start Date:** 07/29/2014 **Benefit Type:** Area Benefit (Census)

National Objective: Urgent Need

Activity Status:

Under Way **Project Title:** Economic Revitalization **Projected End Date:** 07/28/2016 **Completed Activity Actual End Date:**

Responsible Organization:

New Jersey Economic Development Authority

Overall	Jul 1 thru Sep 30, 2020	To Date
Total Projected Budget from All Sources	N/A	\$44,691.53
Total Budget	\$0.00	\$44,691.53
Total Obligated	\$0.00	\$44,691.53
Total Funds Drawdown	\$0.00	\$44,691.53
Program Funds Drawdown	\$0.00	\$44,691.53
Program Income Drawdown	\$0.00	\$0.00
Program Income Received	\$0.00	\$0.00
Total Funds Expended	\$0.00	\$44,691.53
New Jersey Economic Development Authority	\$0.00	\$44,691.53
Most Impacted and Distressed Expended	\$0.00	\$44,691.53
Match Contributed	\$0.00	\$0.00

Ancillary Activities

Responsible Organization	Activity Type	Project #	Grantee Activity #	Activity Title	Program Income Account
New Jersey Economic Development Authority	Tourism (Waiver Only)	S01EconRevR1	TMKT-EDA-LMI-R1	TMKT EDA LMI R1	General Account
New Jersey Economic Development Authority	Tourism (Waiver Only)	S01EconRevR1	TMKT-EDA-UN-R1	TMKT EDA UN R1	General Account
Activity Description					•

Activity Description:

Funding used to revitalize New Jersey's tourism and encourage consumer confidence in the impacted regions. The State will develop a comprehensive marketing effort to promote within and outside the State that the impacted areas of New Jersey, including the Jersey Shore, is recovering or open for business.

Location Description:

Counties: Atlantic, Bergen, Cape May, Essex, Hudson, Middlesex, Monmouth, Ocean, and Union.

Activity Progress Narrative:



Accomplishments Performance Measures

	This Report Period	Cumulative Actual Total / Expected
	Total	Total
# of Non-business	0	562828/56282
# of Posted Advertisements for	0	204799407/20
# of Distributed Materials	0	36952/36952
# of events held	0	44/44

Beneficiaries Performance Measures

	Benefic	Beneficiaries - Area Benefit Census				
	Low	Mod	Total	Low/Mod		
# of Persons	0	0	0	0		
LMI%:				36.3		

Activity Locations

No Activity Locations found.

Other Funding Sources Budgeted - Detail

No Other Match Funding Sources Found

Other Funding Sources

No Other Funding Sources Found Total Other Funding Sources Amount

Project # / S01EconRevR3 / Economic Revitalization

Grantee Activity Number:	SBL-EDA-LMI-R3
Activity Title:	DIRECT LOANS FOR SMALL BUSINESSES EDA LMI R3

Activitiy Category: Econ. development or recovery activity that creates/retains Project Number: S01EconRevR3 Projected Start Date:

06/01/2015

Benefit Type: Direct Benefit (Persons)

National Objective: Low/Mod

Activity Status: Completed

Project Title: Economic Revitalization Projected End Date: 06/01/2017 Completed Activity Actual End Date:

Responsible Organization: New Jersey Economic Development Authority

Overall

Total Projected Budget from All Sources Total Budget

Jul 1 thru Sep 30, 2020To DateN/A\$13,211,005.59\$0.00\$13,211,005.59



Total Obligated	\$0.00	\$13,211,005.59
Total Funds Drawdown	\$0.00	\$13,211,005.59
Program Funds Drawdown	\$0.00	\$13,211,005.59
Program Income Drawdown	\$0.00	\$0.00
Program Income Received	\$0.00	\$509,151.47
Total Funds Expended	\$0.00	\$13,211,005.59
New Jersey Economic Development Authority	\$0.00	\$13,211,005.59
Most Impacted and Distressed Expended	\$3,641.27	\$12,037,241.45
Match Contributed	\$0.00	\$0.00

Activity Description:

To assist impacted small businesses in New Jersey in the short term, NJEDA will offer access to capital through low-cost loans to credit-worthy businesses. The products offered will be in the form of direct loans to businesses through NJEDA. The loans are intended to assist businesses that suffered physical damage as a result of Superstorm Sandy as well as spur economic revitalization by providing funding for expansion and business relocation into storm-impacted areas. (LMI)

Location Description:

Counties: Atlantic, Bergen, Cape May, Essex, Hudson, Middlesex, Monmouth, Ocean, and Union.

Activity Progress Narrative:

Accomplishments Performance Measures

	This Report Period	Cumulative Actual Total / Expected
	Total	Total
# of buildings (non-residential)	0	0/0
# of Businesses	0	0/0

Beneficiaries Performance Measures

	Th	This Report Period		Cumulative	Cumulative Actual Total / Expected		
	Low	Mod	Total	Low	Mod	Total	Low/Mod%
# of Permanent Jobs Created	0	0	0	0/0	0/0	0/0	0
# of Permanent Jobs	0	0	0	0/0	0/0	0/0	0

	This Report Period			Cumulative	Actual Total / Ex	kpected	
	Low	Mod	Total	Low	Mod	Total	Low/Mod
# of Persons	0	0	0	0/0	0/0	0/0	0

Activity Locations

No Activity Locations found.

Other Funding Sources Budgeted - Detail No Other Match Funding Sources Found

Other Funding Sources

Total Other Funding Sources

Amount

\$0.00



Total Other Funding Sources



Grantee Activity Number: Activity Title:

SBL-EDA-UN-R3 DIRECT LOANS FOR SMALL BUSINESSES EDA **UN R3**

Activitiy Category:

Econ. development or recovery activity that creates/retains

Project Number:

S01EconRevR3

Projected Start Date:

06/01/2015

Benefit Type: Direct Benefit (Persons)

National Objective:

Urgent Need

Activity Status: Completed **Project Title: Economic Revitalization Projected End Date:** 06/01/2017 **Completed Activity Actual End Date:**

Responsible Organization:

New Jersey Economic Development Authority

Overall	Jul 1 thru Sep 30, 2020	To Date
Total Projected Budget from All Sources	N/A	\$22,182,829.06
Total Budget	\$0.00	\$22,182,829.06
Total Obligated	\$0.00	\$22,182,829.06
Total Funds Drawdown	\$0.00	\$22,182,829.06
Program Funds Drawdown	\$0.00	\$22,182,829.06
Program Income Drawdown	\$0.00	\$0.00
Program Income Received	\$0.00	\$1,659,289.66
Total Funds Expended	\$0.00	\$22,182,829.06
New Jersey Economic Development Authority	\$0.00	\$22,182,829.06
Most Impacted and Distressed Expended	\$6,114.12	\$20,211,941.30
Match Contributed	\$0.00	\$0.00

Activity Description:

To assist impacted small businesses in New Jersey in the short term. NJEDA will offer access to capital through low-cost loans to credit-worthy businesses. The products offered will be in the form of direct loans to businesses through NJEDA. The loans are intended to assist businesses that suffered physical damage as a result of Superstorm Sandy as well as spur economic revitalization by providing funding for expansion and business relocation into storm-impacted areas.

Location Description:

Counties: Atlantic, Bergen, Cape May, Essex, Hudson, Middlesex, Monmouth, Ocean, and Union.

Activity Progress Narrative:

Accomplishments Performance Measures

	This Report Period	Cumulative Actual Total / Expected
	Total	Total
# of Businesses	0	0/0



	This Report Period		Cumulative				
	Low	Mod	Total	Low	Mod	Total	Low/Mod%
# of Permanent Jobs Created	0	0	0	0/0	0/0	0/0	0
# of Permanent Jobs	0	0	0	0/0	0/0	0/0	0

	This	This Report Period		Cumulative Actual Total / Expected			
	Low	Mod	Total	Low	Mod	Total	Low/Mod
# of Persons	0	0	0	0/0	0/0	0/0	0

Activity Locations

No Activity Locations found.

Other Funding Sources Budgeted - Detail No Other Match Funding Sources Found

Other Funding Sources	Amount
Anticipated Program Income	\$0.00
Total Other Funding Sources	\$0.00

Project # / S01EconRevR3E / Economic Revitalization

Grantee Activity Number:	SBL-EDA-LMI-R3E
Activity Title:	DIRECT LOANS FOR SMALL BUSINESSES EDA
	LMI R3E

Activitiy Category:

Econ. development or recovery activity that creates/retains

Project Number:

S01EconRevR3E

Projected Start Date: 06/02/2017

Benefit Type: Direct Benefit (Persons)

National Objective: Low/Mod

Activity Status:

Under Way **Project Title:** Economic Revitalization **Projected End Date:** 09/30/2022 **Completed Activity Actual End Date:**

Responsible Organization:

New Jersey Economic Development Authority

Overall Jul 1	thru Sep 30, 2020 To Da	te
Total Projected Budget from All Sources N/A	\$3,518	,876.50
Total Budget \$0.00) \$3,518	,876.50
Total Obligated \$0.00) \$3,518	,876.50
Total Funds Drawdown \$34,3	353.11 \$3,324	,646.13
Program Funds Drawdown \$34,3	353.11 \$3,324	,646.13



Program Income Drawdown	\$0.00	\$0.00
Program Income Received	\$0.00	\$2,101,773.00
Total Funds Expended	\$41,024.88	\$3,331,317.90
New Jersey Economic Development Authority	\$41,024.88	\$3,331,317.90
Most Impacted and Distressed Expended	\$38,286.80	\$3,035,338.80
Match Contributed	\$0.00	\$0.00

Ancillary Activities

Responsible Organization	Activity Type	Project #	Grantee Activity #	Activity Title	Program Income Account
New Jersey Economic Development Authority	Econ. development or recovery activity that creates/retains jobs	S01EconRevR1	SBL-EDA-LMI-R1	DIRECT LOANS FOR SMALL BUSINESSES EDA LMI R1	General Account
New Jersey Economic Development Authority	Econ. development or recovery activity that creates/retains jobs	S01EconRevR2	SBL-EDA-LMI-R2	DIRECT LOANS FOR SMALL BUSINESSES EDA LMI R2	General Account
New Jersey Economic Development Authority	Econ. development or recovery activity that creates/retains jobs	S01EconRevR3	SBL-EDA-LMI-R3	DIRECT LOANS FOR SMALL BUSINESSES EDA LMI R3	General Account
New Jersey Economic Development Authority	Econ. development or recovery activity that creates/retains jobs	S01EconRevR5E	SBL-EDA-LMI-R5E	DIRECT LOANS FOR SMALL BUSINESSES EDA LMI R5E	General Account

Activity Description:

To assist impacted small businesses in New Jersey in the short term, NJEDA will offer access to capital through low-cost loans to credit-worthy businesses. The products offered will be in the form of direct loans to businesses through NJEDA. The loans are intended to assist businesses that suffered physical damage as a result of Superstorm Sandy as well as spur economic revitalization by providing funding for expansion and business relocation into storm-impacted areas.

Location Description:

Counties: Atlantic, Bergen, Cape May, Essex, Hudson, Middlesex, Monmouth, Ocean, and Union.

Activity Progress Narrative:

The Stronger NJ Business Loan Program has approved 121 applications cumulatively totaling \$85,653,936.27 in assistance to businesses throughout the State. Overall, the approved applicants have received award disbursements totaling \$81,977,357.10. This quarter, \$770,925.64 was disbursed. Of the approved applications, 116 are considered fully disbursed. The EDA is continuing to work with the NJ Department of Community Affairs to make additional changes within the system to identify and record the LMI benefit in subsequent QPRs. Voucher Revisions and Expense Modifications were made to address the UN versus LMI percentage split.

Accomplishments Performance Measures

	This Report Period	Cumulative Actual Total / Expected
	Total	Total
# of Businesses	0	43/50

Beneficiaries Performance Measures

	Th	This Report Period		Cumulative	Cumulative Actual Total / Expected		
	Low	Mod	Total	Low	Mod	Total	Low/Mod%
# of Permanent Jobs Created	0	0	0	100/101	0/0	101/101	99.01
# of Permanent Jobs	0	0	0	213/225	0/25	214/250	99.53

Thi	s Report Period		Cumulative /	Actual Total / E	xpected	
Low	Mod	Total	Low	Mod	Total	Low/Mod





Activity Locations

No Activity Locations found.

Other Funding Sources Budgeted - Detail

No Other Match Funding Sources Found

Other Funding Sources No Other Funding Sources Found Total Other Funding Sources



Activitiy Category:

Econ. development or recovery activity that creates/retains

Project Number:

S01EconRevR3E

Projected Start Date:

06/02/2017

Benefit Type: Direct Benefit (Persons)

National Objective:

Urgent Need

Activity Status:

Under Way **Project Title:** Economic Revitalization **Projected End Date:** 09/30/2022 **Completed Activity Actual End Date:**

Responsible Organization:

New Jersey Economic Development Authority

Overall	Jul 1 thru Sep 30, 2020	To Date
Total Projected Budget from All Sources	N/A	\$12,611,363.11
Total Budget	\$0.00	\$12,611,363.11
Total Obligated	\$0.00	\$12,611,363.11
Total Funds Drawdown	\$333,773.86	\$12,038,830.43
Program Funds Drawdown	\$333,773.86	\$12,038,830.43
Program Income Drawdown	\$0.00	\$0.00
Program Income Received	\$0.00	\$6,727,409.50
Total Funds Expended	\$349,353.09	\$12,054,409.66
New Jersey Economic Development Authority	\$349,353.09	\$12,054,409.66
Most Impacted and Distressed Expended	\$321,540.15	\$10,983,406.12
Match Contributed	\$0.00	\$0.00

Ancillary Activities

Responsible Organization	Activity Type	Project #	Grantee Activity #	Activity Title	Program Income Account
New Jersey Economic Development Authority	Econ. development or recovery activity that creates/retains jobs	S01EconRevR1	SBL-EDA-UN-R1	DIRECT LOANS FOR SMALL BUSINESSES EDA UN R1	General Account
New Jersey Economic Development Authority	Econ. development or recovery activity that creates/retains jobs	S01EconRevR2	SBL-EDA-UN-R2	DIRECT LOANS FOR SMALL BUSINESSES EDA UN R2	General Account
New Jersey Economic Development Authority	Econ. development or recovery activity that creates/retains jobs	S01EconRevR3	SBL-EDA-UN-R3	DIRECT LOANS FOR SMALL BUSINESSES EDA UN R3	General Account
New Jersey Economic Development Authority	Econ. development or recovery activity that creates/retains jobs	S01EconRevR5E	SBL-EDA-UN-R5E	DIRECT LOANS FOR SMALL BUSINESSES EDA UN R5E	General Account

Activity Description:

To assist impacted small businesses in New Jersey in the short term, NJEDA will offer access to capital through low-cost loans to credit-worthy businesses. The products offered will be in the form of direct loans to



businesses through NJEDA. The loans are intended to assist businesses that suffered physical damage as a result of Superstorm Sandy as well as spur economic revitalization by providing funding for expansion and business relocation into storm-impacted areas.

Location Description:

Counties: Atlantic, Bergen, Cape May, Essex, Hudson, Middlesex, Monmouth, Ocean, and Union.

Activity Progress Narrative:

The Stronger NJ Business Loan Program has approved 121 applications cumulatively totaling \$85,653,936.27 in assistance to businesses throughout the State. Overall, the approved applicants have received award disbursements totaling \$81,977,357.10. This quarter, \$770,925.64 was disbursed. Of the approved applications, 116 are considered fully disbursed. The EDA is continuing to work with the NJ Department of Community Affairs to make additional changes within the system to identify and record the LMI benefit in subsequent QPRs. Voucher Revisions and Expense Modifications were made to address the UN versus LMI percentage split.

Accomplishments Performance Measures

	This Report Period	Cumulative Actual Total / Expected
	Total	Total
# of Businesses	0	73/100

Beneficiaries Performance Measures

	This Report Period			Cumulative Actual Total / Expected			
	Low	Mod	Total	Low	Mod	Total	Low/Mod%
# of Permanent Jobs Created	0	0	0	2/2	0/0	249/274	0.80
# of Permanent Jobs	0	0	0	7/7	0/0	753/842	0.93

	This	Report Period		Cumulative Actual Total / Expected			
	Low	Mod	Total	Low	Mod	Total	Low/Mod
# of Persons	0	0	0	0/0	0/0	0/0	0

Activity Locations

No Activity Locations found.

Other Funding Sources Budgeted - Detail

No Other Match Funding Sources Found

Other Funding Sources No Other Funding Sources Found

Total Other Funding Sources

Amount

Project # / S01EconRevR5E / Economic Revitalization

Grantee Activity Number:	NCR-EDA-D&I-LMI-ELIZABETH-R5E
Activity Title:	NCR EDA D&I LMI ELIZABETH R5E

Activitiy Category: Rehabilitation/reconstruction of public facilities Project Number: S01EconRevR5E Projected Start Date: 06/25/2017 Benefit Type: Activity Status: Under Way Project Title: Economic Revitalization Projected End Date: 04/30/2021 Completed Activity Actual End Date:



Area Benefit (Census)

National Objective:

Low/Mod

Responsible Organization:

Elizabeth City

Overall Total Projected Budget from All Sources	Jul 1 thru Sep 30, 2020 N/A	To Date \$2,101,270.96
Total Budget	\$127,501.70	\$2,101,270.96
Total Obligated	\$127,501.70	\$2,101,270.96
Total Funds Drawdown	\$0.00	\$0.00
Program Funds Drawdown	\$0.00	\$0.00
Program Income Drawdown	\$0.00	\$0.00
Program Income Received	\$0.00	\$0.00
Total Funds Expended	\$0.00	\$0.00
Elizabeth City	\$0.00	\$0.00
Most Impacted and Distressed Expended	\$0.00	\$0.00
Match Contributed	\$0.00	\$0.00

Ancillary Activities

Responsible Organization	Activity Type	Project #	Grantee Activity #	Activity Title	Program Income Account
Elizabeth City	Rehabilitation/reconstru ction of public facilities	S01EconRevR3	NCR-EDA-D&I-LMI- ELIZABETH-R3	NCR EDA D&I LMI ELIZABETH R3	General Account
Elizabeth City	Rehabilitation/reconstru ction of public facilities	S01EconRevR4	NCR-EDA-D&I-LMI- ELIZABETH-R4	NCR EDA D&I LMI ELIZABETH R4	General Account

Activity Description:

The Neighborhood and Community Revitalization (NCR) Development and Public Improvement Program provided funding to Elizabeth to improve safe travel of bicyclists through the creation of a paved trail that will also provide an alternate and potentially faster transportation avenue to navigate the City. The proposed project fills a unique need within the community as it provides a designated bike trail, accessible from major roadways. It will connect to main corridors and areas of interest, which provide direct access to other modes of transportation.

Location Description:

Elizabeth River Trail, 100-10 South Pearl Street, 145-64 South Pearl Street, Elizabeth, Union County, New Jersey, 07201

Activity Progress Narrative:

Accomplishments Performance Measures

	This Report Period	Cumulative Actual Total / Expected
	Total	Total
# of public facilities	0	0/1
# of Non-business	0	0/1



	Benefici	Beneficiaries - Area Benefit Census		
	Low	Mod	Total	Low/Mod
# of Persons	0	0	0	0
LMI%:				59.84

Activity Locations

No Activity Locations found.

Other Funding Sources Budgeted - Detail

No Other Match Funding Sources Found

Other Funding Sources

No Other Funding Sources Found Total Other Funding Sources



Grantee Activity Number:

Activity Title:

NCR-EDA-STREETSCAPE-LMI-EAST ORANGE-R5E NCR EDA STREETSCAPE LMI EAST ORANGE R5E

Activitiy Category:	Activity Status:
Rehabilitation/reconstruction of public facilities	Under Way
Project Number:	Project Title:
S01EconRevR5E	Economic Revitalizati
Projected Start Date:	Projected End Dat
06/25/2017	12/31/2021
Benefit Type: N/A	Completed Activit
National Objective:	Responsible Orga
Low/Mod	East Orange City

ation ite: ity Actual End Date:

anization: East Orange City

Overall	Jul 1 thru Sep 30, 2020	To Date
Total Projected Budget from All Sources	N/A	\$1,105,012.50
Total Budget	\$23,691.50	\$1,105,012.50
Total Obligated	\$23,691.50	\$1,105,012.50
Total Funds Drawdown	\$23,692.50	\$91,667.50
Program Funds Drawdown	\$23,692.50	\$91,667.50
Program Income Drawdown	\$0.00	\$0.00
Program Income Received	\$0.00	\$0.00
Total Funds Expended	\$23,692.50	\$91,667.50
East Orange City	\$23,692.50	\$91,667.50
Most Impacted and Distressed Expended	\$23,692.50	\$91,667.50
Match Contributed	\$0.00	\$0.00

Ancillary Activities

Responsible Organization	Activity Type	Project #	Grantee Activity #	Activity Title	Program Income Account
Irvington Township	Rehabilitation/reconstru ction of public facilities		NCR-EDA-D&I-LMI- IRVINGTON-R5E- 09242020135154	NCR EDA D&I LMI IRVINGTON R5E	General Account
New Jersey Economic Development Authority	Rehabilitation/reconstru ction of public facilities	S01EconRevR5E	NCR-EDA-LMI-R5E	NCR EDA LMI R5E	General Account
New Jersey Economic Development Authority	Rehabilitation/reconstru ction of public facilities	S01EconRevR5E	$N(R_{-}E)A_{-}$	RECONSTRUCTION/ REHABILITATION OF PUBLIC FACILI R5E	

Activity Description:

This Streetscape Revitalization project will include: new street design work, tree wells to accommodate new trees that will be provided by the City, new trash receptacles, decorative benches, stamped asphalt pavers, concrete landscape curbing, pay stations and new lighting. The project location will be Main Street from N. Arlington Ave. to N. Burnett Street.

Location Description:



Main Street from N. Arlington Ave. to N. Burnett Street, East Orange, Essex County, New Jersey. 07019

Activity Progress Narrative:

This project is a Streetscape project within the Neighborhood and Community Revitalization Program (NCR) located on Main Street East from City Hall Plaza to North Burnett St in East Orange, NJ 07017. The subrecipient agreement was executed on May 9, 2018. The project is currently preparing for the construction phase and the city has awarded their professional services contract. The award amount is \$1,081,320 with \$23,692.50 disbursed this quarter.

Accomplishments Performance Measures

	This Report Period	Cumulative Actual Total / Expected
	Total	Total
# of public facilities	0	0/1
# of Non-business	0	0/1
# of Elevated Structures	0	0/0

Beneficiaries Performance Measures

No Beneficiaries Performance Measures found.

Activity Locations

No Activity Locations found.

Other Funding Sources Budgeted - Detail

No Other Match Funding Sources Found

Other Funding Sources

No Other Funding Sources Found Total Other Funding Sources



NCR-EDA-STREETSCAPE-UN-BELLEVILLE-R5E

Activity Title:

NCR EDA STREETSCAPE UN BELLEVILLE R5E

Activitiy Category:	Activity Status:
Rehabilitation/reconstruction of public facilities	Under Way
Project Number:	Project Title:
S01EconRevR5E	Economic Revitalization
Projected Start Date:	Projected End Date:
06/25/2017	12/31/2021
Benefit Type: Area Benefit (Census)	Completed Activity Actual End Date:
National Objective:	Responsible Organization:
Urgent Need	Belleville Township

Overall	Jul 1 thru Sep 30, 2020	To Date
Total Projected Budget from All Sources	N/A	\$1,119,874.45
Total Budget	\$220,465.80	\$1,119,874.45
Total Obligated	\$220,465.80	\$1,119,874.45
Total Funds Drawdown	\$0.00	\$0.00
Program Funds Drawdown	\$0.00	\$0.00
Program Income Drawdown	\$0.00	\$0.00
Program Income Received	\$0.00	\$0.00
Total Funds Expended	\$0.00	\$0.00
Belleville Township	\$0.00	\$0.00
Most Impacted and Distressed Expended	\$0.00	\$0.00
Match Contributed	\$0.00	\$0.00

Activity Description:

Streetscape Enhancements and Flood Mitigation to two Central Business Districts located on Washington Ave & Main Street.

Location Description:

Washington Ave-Overlook Ave to Carmer Ave & Main Street-Newark Boundary to Nutley Boundary.

Activity Progress Narrative:

Accomplishments Performance Measures

	This Report Period	Cumulative Actual Total / Expected		
	Total	Total		
# of public facilities	0	0/1		
# of Non-business	0	0/1		



	Benefic	Beneficiaries - Area Benefit Census		
	Low	Mod	Total	Low/Mod
of Persons	0	0	0	
LMI%:				40.08

Activity Locations

No Activity Locations found.

Other Funding Sources Budgeted - Detail

No Other Match Funding Sources Found

Other Funding Sources

No Other Funding Sources Found Total Other Funding Sources



Grantee Activity Number:

Activity Title:

Activitiy Category:

Rehabilitation/reconstruction of public facilities

Project Number: S01EconRevR5E

Projected Start Date:

06/26/2017 Benefit Type:

Area Benefit (Census)

National Objective: Urgent Need

NCR-EDA-STREETSCAPE-UN-CAPE MAY CONV HALL-R5E NCR EDA STREETSCAPE UN CAPE MAY CONV HALL R5E

Activity Status: Under Way Project Title: Economic Revitalization Projected End Date: 09/01/2020 Completed Activity Actual End Date:

Responsible Organization: CITY OF CAPE MAY

Overall	Jul 1 thru Sep 30, 2020	To Date
Total Projected Budget from All Sources	N/A	\$253,000.00
Total Budget	\$0.00	\$253,000.00
Total Obligated	\$0.00	\$253,000.00
Total Funds Drawdown	\$68,824.71	\$253,000.00
Program Funds Drawdown	\$68,824.71	\$253,000.00
Program Income Drawdown	\$0.00	\$0.00
Program Income Received	\$0.00	\$0.00
Total Funds Expended	\$68,824.71	\$253,000.00
CITY OF CAPE MAY	\$68,824.71	\$253,000.00
Most Impacted and Distressed Expended	\$68,824.71	\$253,000.00
Match Contributed	\$0.00	\$0.00

Activity Description:

This project includes the addition of an ADA compliant beach ramp, wayfinding signage, benches, and landscaping and will take place at 708-710 Beach Avenue adjacent to the Cape May Convention Hall in the hub of the commercial district on the promenade and beachfront.

Location Description:

Convention Hall, 708-710 Beach Avenue, Cape May, Cape May County, New Jersey, 08204

Activity Progress Narrative:

This project is a Streetscape project within the Neighborhood and Community Revitalization Program (NCR) located at 708 thru 710 Beach Avenue, Cape May, NJ. The subrecipient agreement was executed on March 26, 2018. The project is complete and the award amount is \$253,000 is fully disbursed as of August 25, 2020. The amount disbursed this quarter is \$68,824.71. Close-out Pending.

Accomplishments Performance Measures

This Report Period Total Cumulative Actual Total / Expected Total





# of public facilities	1	1/1
# of Non-business	1	1/1

	Benefici	Beneficiaries - Area Benefit Census		
	Low	Mod	Total	Low/Mod
# of Persons	0	0	0	0
LMI%:				39.11

Activity Locations

No Activity Locations found.

Other Funding Sources Budgeted - Detail

No Other Match Funding Sources Found

Other Funding Sources

No Other Funding Sources Found Total Other Funding Sources





Grantee Activity Number: Activity Title:

NCR-EDA-STREETSCAPE-UN-VENTNOR-R5E NCR EDA STREETSCAPE UN VENTNOR R5E

Activitiy Category:

Rehabilitation/reconstruction of public facilities

Project Number:

S01EconRevR5E

Projected Start Date:

06/25/2017 **Benefit Type:**

Area Benefit (Census)

National Objective:

Urgent Need

Activity Status: Completed **Project Title: Economic Revitalization Projected End Date:** 04/30/2020 **Completed Activity Actual End Date:** 08/10/2020 **Responsible Organization:**

VENTNOR CITY

Overall	Jul 1 thru Sep 30, 2020	To Date
Total Projected Budget from All Sources	N/A	\$800,000.00
Total Budget	\$0.00	\$800,000.00
Total Obligated	\$0.00	\$800,000.00
Total Funds Drawdown	\$0.00	\$800,000.00
Program Funds Drawdown	\$0.00	\$800,000.00
Program Income Drawdown	\$0.00	\$0.00
Program Income Received	\$0.00	\$0.00
Total Funds Expended	\$0.00	\$800,000.00
VENTNOR CITY	\$0.00	\$800,000.00
Most Impacted and Distressed Expended	\$0.00	\$800,000.00
Match Contributed	\$0.00	\$0.00

Ancillary Activities

Responsible Organization	Activity Type	Project #	Grantee Activity #	Activity Title	Program Income Account
Belleville Township	Rehabilitation/reconstru ction of public facilities	S01EconRevR5E	NCR-EDA- STREETSCAPE-UN- BELLEVILLE-R5E	NCR EDA STREETSCAPE UN BELLEVILLE R5E	General Account
CITY OF CAPE MAY	Rehabilitation/reconstru ction of public facilities	S01EconRevR5E	NCR-EDA- STREETSCAPE-UN- CAPE MAY CONV HALL-R5E	NCR EDA STREETSCAPE UN CAPE MAY CONV HALL R5E	General Account
New Jersey Economic Development Authority	Rehabilitation/reconstru ction of public facilities	S01EconRevR5E	NCR-EDA- STREETSCAPE/D&I INFRA-UN-R5E	RECONSTRUCTION/ REHABILITATION OF PUBLIC FACILI R5E	General Account
New Jersey Economic Development Authority	Rehabilitation/reconstru ction of public facilities	S01EconRevR5E	NCR-EDA-UN-R5E	NCR EDA UN R5E	General Account

Activity Description:

The City of Ventnor, located in Atlantic County, New Jersey, is seeking funding from the New Jersey Economic Development Authority (NJEDA) Neighborhood and Community Revitalization (NCR) Program - Streetscape Revitalization Program to make streetscape improvements to three (3) blocks along Atlantic Avenue in the City's North Beach business area. The proposed project area is located along Atlantic Avenue from Weymouth Avenue to Surrey Avenue.



Location Description:

From Weymouth Avenue to Surrey Avenue on Atlantic Avenue, Ventnor, Atlantic County, New Jersey, 08406

Activity Progress Narrative:

none

Accomplishments Performance Measures

	This Report Period	Cumulative Actual Total / Expected
	Total	Total
# of public facilities	0	1/1
# of Non-business	0	1/1

Beneficiaries Performance Measures

	Beneficiaries - Area Benefit Census			
	Low	Mod	Total	Low/Mod
# of Persons	0	0	0	0
LMI%:				41.63

Activity Locations

No Activity Locations found.

Other Funding Sources Budgeted - Detail

No Other Match Funding Sources Found

Other Funding Sources No Other Funding Sources Found Total Other Funding Sources



NCR-EDA-STREETSCAPE/D&I INFRA-LMI-R5E

Activity Title:

RECONSTRUCTION/REHABILITATION OF PUBLIC FACILI R5E

Date:

Authority

Activitiy Category:	Activity Status:
Rehabilitation/reconstruction of public facilities	Under Way
Project Number:	Project Title:
S01EconRevR5E	Economic Revitalization
Projected Start Date:	Projected End Date:
06/25/2017	09/29/2022
Benefit Type: Area Benefit (Census)	Completed Activity Actual End
National Objective:	Responsible Organization:
Low/Mod	New Jersey Economic Development

Overall	Jul 1 thru Sep 30, 2020	To Date
Total Projected Budget from All Sources	N/A	\$115,541.20
Total Budget	(\$100,000.00)	\$115,541.20
Total Obligated	(\$100,000.00)	\$115,541.20
Total Funds Drawdown	\$2,776.79	\$43,212.27
Program Funds Drawdown	\$2,776.79	\$43,212.27
Program Income Drawdown	\$0.00	\$0.00
Program Income Received	\$0.00	\$0.00
Total Funds Expended	\$3,751.05	\$44,186.53
New Jersey Economic Development Authority	\$3,751.05	\$44,186.53
Most Impacted and Distressed Expended	\$3,751.05	\$44,186.53
Match Contributed	\$0.00	\$0.00

Activity Description:

The EDA will utilize CDBG-DR funds to support main street revitalization projects in order to advance the recovery of economic activity in the commercial corridors of storm-impacted communities. The program will offer financial assistance to support improvements such as streetscapes, lighting sidewalks, facade, code-related and other physical upgrades to commercial areas with an urgent need of such assistance.

Location Description:

Counties: Atlantic, Essex, Hudson, Middlesex, Monmouth, Ocean, and Union.

Activity Progress Narrative:

The Neighborhood and Community Revitalization Program (NCR) currently consists of two subprograms- The Streetscape Program and the Development and Public Improvement Program (D and I). The Streetscape Program consists of 19 unique construction related projects. Expenditures were for program support.

Accomplishments Performance Measures

This Report Period	
Total	

Cumulative Actual Total / Expected Total





Beneficiaries Performance Measures

	Benefic	Beneficiaries - Area Benefit Census		
	Low	Mod	Total	Low/Mod
# of Persons	0	0	0	0
LMI%:				58.49

Activity Locations

No Activity Locations found.

Other Funding Sources Budgeted - Detail

No Other Match Funding Sources Found

Other Funding Sources No Other Funding Sources Found Total Other Funding Sources



NCR-EDA-STREETSCAPE/D&I INFRA-UN-R5E RECONSTRUCTION/REHABILITATION OF PUBLIC FACILI R5E

Activitiy Category:

Rehabilitation/reconstruction of public facilities

Project Number: S01EconRevR5E

Projected Start Date:

06/25/2017

Benefit Type: Area Benefit (Census)

National Objective:

Urgent Need

Activity Status: Under Way Project Title: Economic Revitalization Projected End Date: 09/29/2022 Completed Activity Actual End Date:

Responsible Organization:

New Jersey Economic Development Authority

Overall	Jul 1 thru Sep 30, 2020	To Date
Total Projected Budget from All Sources	N/A	\$2,465,888.58
Total Budget	\$100,000.00	\$2,465,888.58
Total Obligated	\$100,000.00	\$2,465,888.58
Total Funds Drawdown	\$290,266.62	\$2,371,018.98
Program Funds Drawdown	\$290,266.62	\$2,371,018.98
Program Income Drawdown	\$0.00	\$0.00
Program Income Received	\$0.00	\$0.00
Total Funds Expended	\$306,855.00	\$2,387,607.36
New Jersey Economic Development Authority	\$306,855.00	\$2,387,607.36
Most Impacted and Distressed Expended	\$306,855.00	\$2,387,607.36
Match Contributed	\$0.00	\$0.00

Activity Description:

The EDA will utilize CDBG-DR funds to support main street revitalization projects in order to advance the recovery of economic activity in the commercial corridors of storm-impacted communities. The program will offer financial assistance to support improvements such as streetscapes, lighting sidewalks, facade, code-related and other physical upgrades to commercial areas with an urgent need of such assistance.

Location Description:

Counties: Atlantic, Bergen, Cape May, Hudson, Monmouth, and Ocean.

Activity Progress Narrative:

The Neighborhood and Community Revitalization Program (NCR) currently consists of two subprograms- The Streetscape Program and the Development and Public Improvement Program (D and I). The Streetscape Program consists of 19 unique construction related projects. Expenditures this quarter were for program support.

Accomplishments Performance Measures

This Report Period Total Cumulative Actual Total / Expected Total





Beneficiaries Performance Measures

	Benefic	Beneficiaries - Area Benefit Census		
	Low	Mod	Total	Low/Mod
# of Persons	0	0	0	0
LMI%:				34.65

Activity Locations

No Activity Locations found.

Other Funding Sources Budgeted - Detail

No Other Match Funding Sources Found

Other Funding Sources No Other Funding Sources Found Total Other Funding Sources



SBL-EDA-LMI-R5E DIRECT LOANS FOR SMALL BUSINESSES EDA LMI R5E

Activitiy Category:

Econ. development or recovery activity that creates/retains

Project Number:

S01EconRevR5E

Projected Start Date:

06/26/2017

Benefit Type: Direct Benefit (Persons)

National Objective:

Low/Mod

Activity Status:

Under Way **Project Title: Economic Revitalization Projected End Date:** 09/30/2022 **Completed Activity Actual End Date:**

Responsible Organization:

New Jersey Economic Development Authority

Jul 1 thru Sep 30, 2020	To Date
N/A	\$3,005,365.92
\$0.00	\$3,005,365.92
\$0.00	\$3,005,365.92
\$0.00	\$49,501.83
\$0.00	\$49,501.83
\$0.00	\$0.00
\$0.00	\$0.00
\$0.00	\$49,501.83
\$0.00	\$49,501.83
\$13.65	\$45,103.72
\$0.00	\$0.00
	N/A \$0.00 \$0.00 \$0.00 \$0.00 \$0.00 \$0.00 \$0.00 \$0.00 \$0.00 \$13.65

Activity Description:

To assist impacted small businesses in New Jersey in the short term. NJEDA will offer access to capital through low-cost loans to credit-worthy businesses. The products offered will be in the form of direct loans to businesses through NJEDA. The loans are intended to assist businesses that suffered physical damage as a result of Superstorm Sandy as well as spur economic revitalization by providing funding for expansion and business relocation into storm-impacted areas.

Location Description:

Counties: Atlantic, Bergen, Cape May, Essex, Hudson, Middlesex, Monmouth, Ocean, and Union.

Activity Progress Narrative:

Accomplishments Performance Measures

	This Report Period	Cumulative Actual Total / Expected
	Total	Total
# of Businesses	0	0/0



Beneficiaries Performance Measures

	This Report Period		I	Cumulative Actual Total / Expected			
	Low	Mod	Total	Low	Mod	Total	Low/Mod%
# of Permanent Jobs Created	0	0	0	0/0	0/0	0/0	0
# of Permanent Jobs	0	0	0	0/0	0/0	0/0	0

	This Report Period		Cumulative Actual Total / Expected					
	Low	Mod	Total	Low	Mod	Total	Low/Mod	
# of Persons	0	0	0	0/0	0/0	0/0	0	

Activity Locations

No Activity Locations found.

Other Funding Sources Budgeted - Detail No Other Match Funding Sources Found

Other Funding Sources

No Other Funding Sources Found Total Other Funding Sources



SBL-EDA-RLF-PI-R5E **SBL EDA RLF PI R5E**

Activitiy Category:	Activity Status:		
Planning	Under Way		
Project Number:	Project Title:		
S01EconRevR5E	Economic Revitalization		
Projected Start Date:	Projected End Date:		
06/26/2017	09/30/2022		
Benefit Type: Direct Benefit (Households)	Completed Activity Actual	End Date:	
National Objective:	Responsible Organization:	:	
N/A	New Jersey Economic Development Authority		
Program Income Account: Special Revolving Loan Fund			
Overall	Jul 1 thru Sep 30, 2020	To Date	
Total Projected Budget from All Sources	N/A	\$9,885,680.	
Total Budget	\$0.00	\$9,885,680.	
Total Obligated	\$0.00	\$0.00	
Total Funds Drawdown	\$0.00	\$0.00	
Program Funds Drawdown	\$0.00	\$0.00	
Program Income Drawdown	\$0.00	\$0.00	

Overall	Jul 1 thru Sep 30, 2020	To Date
Total Projected Budget from All Sources	N/A	\$9,885,680.78
Total Budget	\$0.00	\$9,885,680.78
Total Obligated	\$0.00	\$0.00
Total Funds Drawdown	\$0.00	\$0.00
Program Funds Drawdown	\$0.00	\$0.00
Program Income Drawdown	\$0.00	\$0.00
Program Income Received	\$375,128.80	\$1,276,425.45
Total Funds Expended	\$0.00	\$0.00
New Jersey Economic Development Authority	\$0.00	\$0.00
Most Impacted and Distressed Expended	\$0.00	\$0.00
Match Contributed	\$0.00	\$0.00

Ancillary Activities

Responsible Organization	Activity Type	Project #	Grantee Activity #	Activity Title	Program Income Account
New Jersey Economic Development Authority	Planning	S01InfrastructureR5 E	ERB-EDA-RLF-PI-R5E	ERB EDA RLF PI R5E	Special Revolving Loan Fund
New Jersey Housing Mortgage Finance Agency	Planning	S01RentHsgR5E	LMF-HMFA-RLF-PI- R5E	LMF HMFA RLF PI R5E	Special Revolving Loan Fund
New Jersey Redevelopement Authority	Planning	S01RentHsgR5E	PREDEV-NJRA-RLF- PI-R5E	PREDEV NJRA RLF PI R5E	Special Revolving Loan Fund
New Jersey Housing Mortgage Finance Agency	Planning	S01RentHsgR5E	SHBA-HMFA-RLF-PI- R5E	SHBA HMFA RLF PI R5E	Special Revolving Loan Fund
New Jersey Housing Mortgage Finance Agency	Planning	S01RentHsgR5E	SNH-HMFA-RLF-PI- R5E	SNH HMFA RLF PI R5E	Special Revolving Loan Fund

Activity Description:

To assist impacted small businesses in New Jersey in the short term, NJEDA will offer access to capital through low-cost loans to credit-worthy businesses. The products offered will be in the form of direct loans to businesses through NJEDA. The loans are intended to assist businesses that suffered physical damage as a result of Superstorm Sandy as well as spur economic revitalization by providing funding for expansion and business relocation into storm-impacted areas.



Location Description:

Counties: Atlantic, Bergen, Cape May, Essex, Hudson, Monmouth, Ocean, and Union.

Activity Progress Narrative:

The Stronger NJ Business Loan Program receives Program Income through Ioan principal and interest payments and Ioan recoveries. Program Income is reverted to the New Jersey Department of Community Affairs. A Revolving Loan Fund (RLF) was created for the Loan Program which will wall off program income for future use. The RLF receipted \$375,128.80 of Program Income this quarter.

Accomplishments Performance Measures

No Accomplishments Performance Measures

Beneficiaries Performance Measures

	This Report Period		Cumulative Actual Total / Expected				
	Low	Mod	Total	Low	Mod	Total	Low/Mod
# of Households	0	0	0	0/0	0/0	0/0	0

Activity Locations

No Activity Locations found.

Other Funding Sources Budgeted - Detail

No Other Match Funding Sources Found

Other Funding Sources	Amount
Anticipated Program Income	\$9,885,680.78
Total Other Funding Sources	\$9,885,680.78

Project # / S01HmHsgR1 / Homeowner Housing

Grantee Activity Number:	HRP-DCA-LMI-R1
Activity Title:	HOUSING RESETTLEMENT PROGRAM DCA LMI R1

Activitiy Category:	Activity Status:
Residential Location Incentive Grants - (Waiver only)	Completed
Project Number:	Project Title:
S01HmHsgR1	Homeowner Housing
Projected Start Date:	Projected End Date:
05/12/2013	05/11/2015
Benefit Type: Direct Benefit (Households)	Completed Activity Actual End Date:
National Objective:	Responsible Organization:
Low/Mod	New Jersey Department of Community Affairs

Overall Total Projected Budget from All Sources Total Budget Jul 1 thru Sep 30, 2020To DateN/A\$79,316,030.18(\$11,083.93)\$79,316,030.18



Total Obligated	(\$11,083.93)	\$79,316,030.18
Total Funds Drawdown	(\$11,083.93)	\$79,316,030.18
Program Funds Drawdown	(\$11,083.93)	\$79,316,030.18
Program Income Drawdown	\$0.00	\$0.00
Program Income Received	\$0.00	\$0.00
Total Funds Expended	(\$11,083.93)	\$79,316,030.18
New Jersey Department of Community Affairs	(\$11,083.93)	\$79,316,030.18
Most Impacted and Distressed Expended	(\$11,083.93)	\$79,316,030.18
Match Contributed	\$0.00	\$0.00

Activity Description:

Many Sandy-impacted homeowner had significant property damage to their residences and have suffered diminished property values. Moreover, some homeowners whose residences were substantially damaged by the storm will be required to elevate their residences. Additionally, with the passage of the Biggert-Waters Flood Insurance Act, flood insurance premiums for many are likely to rise, particularly for residences not above FEMA's base flood elevation. All of these costs threaten to force homeowners, and particularly LMI households, to leave their communities. The Homeowner Resettlement program is targeted to alleviate some of the pressures facing homeowners impacted by Superstorm Sandy.

Location Description:

Counties: Atlantic, Bergen, Cape May, Essex, Hudson, Middlesex, Monmouth, Ocean, and Union.

Activity Progress Narrative:

Voucher Revisions and Expense Modifications were made for Resettlement credits in RREM-DCA-LMI-R1 in order to put credits correctly into HRP from RREM.

Accomplishments Performance Measures

No Accomplishments Performance Measures

Beneficiaries Performance Measures

		This Report Period		Cumula	Cumulative Actual Total / Expected		
	Low	Mod	Total	Low	Mod	Total	Low/Mod
# of Households	0	0	0	0/0	0/0	0/0	0
# Owner Households	0	0	0	0/0	0/0	0/0	0

Activity Locations

No Activity Locations found.

Other Funding Sources Budgeted - Detail

No Other Match Funding Sources Found

Other Funding Sources

No Other Funding Sources Found Total Other Funding Sources



Activitiy Category:

Residential Location Incentive Grants - (Waiver only)

Project Number:

S01HmHsgR1 Projected Start Date:

05/12/2013

Benefit Type: Direct Benefit (Households)

National Objective:

Urgent Need

Activity Status: Completed Project Title: Homeowner Housing Projected End Date: 05/11/2015 Completed Activity Actual End Date:

Responsible Organization:

New Jersey Department of Community Affairs

Overall	Jul 1 thru Sep 30, 2020	To Date
Total Projected Budget from All Sources	N/A	\$117,154,761.65
Total Budget	(\$20,590.00)	\$117,154,761.65
Total Obligated	(\$20,590.00)	\$117,154,761.65
Total Funds Drawdown	(\$20,590.00)	\$117,154,761.65
Program Funds Drawdown	(\$20,590.00)	\$117,154,761.65
Program Income Drawdown	\$0.00	\$0.00
Program Income Received	\$0.00	\$0.00
Total Funds Expended	(\$20,590.00)	\$117,154,761.65
New Jersey Department of Community Affairs	(\$20,590.00)	\$117,154,761.65
Most Impacted and Distressed Expended	(\$20,590.00)	\$117,154,761.65
Match Contributed	\$0.00	\$0.00

Activity Description:

Many Sandy-impacted homeowner had significant property damage to their residences and have suffered diminished property values. Moreover, some homeowners whose residences were substantially damaged by the storm will be required to elevate their residences. Additionally, with the passage of the Biggert-Waters Flood Insurance Act, flood insurance premiums for many are likely to rise, particularly for residences not above FEMA's base flood elevation. All of these costs threaten to force homeowners, and particularly LMI households, to leave their communities. The Homeowner Resettlement program is targeted to alleviate some of the pressures facing homeowners impacted by Superstorm Sandy.

Location Description:

Counties: Atlantic, Bergen, Cape May, Essex, Hudson, Middlesex, Monmouth, Ocean, and Union.

Activity Progress Narrative:

Voucher Revisions and Expense Modifications were made for Resettlement credits in RREM-DCA-UN-R1 in order to put credits correctly into HRP from RREM.



Accomplishments Performance Measures

No Accomplishments Performance Measures

Beneficiaries Performance Measures

	This Report Period		Cumulative	Cumulative Actual Total / Expected			
	Low	Mod	Total	Low	Mod	Total	Low/Mod
# of Households	0	0	0	0/0	0/0	0/0	0
# Owner Households	0	0	0	0/0	0/0	0/0	0

Activity Locations

No Activity Locations found.

Other Funding Sources Budgeted - Detail

No Other Match Funding Sources Found

Other Funding Sources No Other Funding Sources Found Total Other Funding Sources



RREM-DCA-LMI-R1

RREM DCA LMI R1

Activitiy Category:

Rehabilitation/reconstruction of residential structures

Project Number:

S01HmHsgR1

Projected Start Date:

05/12/2013

Benefit Type: Direct Benefit (Households)

National Objective: Low/Mod

Activity Status:

Completed **Project Title:** Homeowner Housing **Projected End Date:** 05/11/2015 **Completed Activity Actual End Date:**

Responsible Organization:

New Jersey Department of Community Affairs

Overall Total Projected Budget from All Sources	Jul 1 thru Sep 30, 2020 N/A	To Date \$225.034,456.76
, ,		
Total Budget	\$11,083.93	\$225,034,456.76
Total Obligated	\$11,083.93	\$225,034,456.76
Total Funds Drawdown	\$11,083.93	\$225,034,456.76
Program Funds Drawdown	\$11,083.93	\$225,034,456.76
Program Income Drawdown	\$0.00	\$0.00
Program Income Received	\$0.00	\$0.00
Total Funds Expended	\$11,083.93	\$225,034,456.76
New Jersey Department of Community Affairs	\$11,083.93	\$225,034,456.76
Most Impacted and Distressed Expended	\$11,083.93	\$225,034,456.76
Match Contributed	\$0.00	\$0.00

Activity Description:

The RREM program will provide grant awards to eligible homeowners for activities necessary to restore their storm-damaged homes, including rehabilitation, reconstruction, elevation and/or other mitigation activities. The program will also provide reimbursement for eligible expenses incurred prior to the implementation of this program.

Location Description:

Counties: Atlantic, Bergen, Cape May, Essex, Hudson, Middlesex, Monmouth, Ocean, and Union.

Activity Progress Narrative:

Voucher Revisions and Expense Modifications were made for Resettlement credits in RREM-DCA-LMI-R1 in order to put credits correctly into HRP from RREM.

Accomplishments Performance Measures

	This Report Period	Cumulative Actual Total / Expected
	Total	Total
# of Properties	0	0/0
# of Substantially Rehabilitated	0	0/0



0

0/0

	This Report Period	Cumulative Actual Total / Expected
	Total	Total
# of Housing Units	0	0/0
# of Singlefamily Units	0	0/0

Beneficiaries Performance Measures

		This Report Period		Cumula	Cumulative Actual Total / Expected		
	Low	Mod	Total	Low	Mod	Total	Low/Mod
# of Households	0	0	0	0/0	0/0	0/0	0
# Owner Households	0	0	0	0/0	0/0	0/0	0

Activity Locations

No Activity Locations found.

Other Funding Sources Budgeted - Detail

No Other Match Funding Sources Found

Other Funding Sources

No Other Funding Sources Found Total Other Funding Sources



RREM-DCA-UN-R1

RREM DCA UN R1

Activitiy Category:

Rehabilitation/reconstruction of residential structures

Project Number:

S01HmHsgR1

Projected Start Date:

05/12/2013

Benefit Type: Direct Benefit (Households)

National Objective:

Urgent Need

Activity Status: Completed **Project Title:** Homeowner Housing **Projected End Date:** 05/11/2015

Completed Activity Actual End Date:

Responsible Organization:

New Jersey Department of Community Affairs

Overall	Jul 1 thru Sep 30, 2020	To Date
Total Projected Budget from All Sources	N/A	\$179,582,147.28
Total Budget	\$20,590.00	\$179,582,147.28
Total Obligated	\$20,590.00	\$179,582,147.28
Total Funds Drawdown	\$20,590.00	\$179,582,147.28
Program Funds Drawdown	\$20,590.00	\$179,582,147.28
Program Income Drawdown	\$0.00	\$0.00
Program Income Received	\$0.00	\$0.00
Total Funds Expended	\$20,590.00	\$179,582,147.28
New Jersey Department of Community Affairs	\$20,590.00	\$179,582,147.28
Most Impacted and Distressed Expended	\$20,590.00	\$179,582,147.28
Match Contributed	\$0.00	\$0.00

Activity Description:

The RREM program will provide grant awards to eligible homeowners for activities necessary to restore their storm-damaged homes, including rehabilitation, reconstruction, elevation and/or other mitigation activities. The program will also provide reimbursement for eligible expenses incurred prior to the implementation of this program.

Location Description:

Counties: Atlantic, Bergen, Cape May, Essex, Hudson, Middlesex, Monmouth, Ocean, and Union.

Activity Progress Narrative:

Voucher Revisions and Expense Modifications were made for Resettlement credits in RREM-DCA-UNI-R1 in order to put credits correctly into HRP from RREM.

Accomplishments Performance Measures

	This Report Period	Cumulative Actual Total / Expected
	Total	Total
# of Properties	0	0/0
# of Substantially Rehabilitated	0	0/0



0

0/0

	This Report Period	Cumulative Actual Total / Expected
	Total	Total
# of Housing Units	0	0/0
# of Singlefamily Units	0	0/0

Beneficiaries Performance Measures

		This Report Period		Cumula	Cumulative Actual Total / Expected		
	Low	Mod	Total	Low	Mod	Total	Low/Mod
# of Households	0	0	0	0/0	0/0	0/0	0
# Owner Households	0	0	0	0/0	0/0	0/0	0

Activity Locations

No Activity Locations found.

Other Funding Sources Budgeted - Detail

No Other Match Funding Sources Found

Other Funding Sources

No Other Funding Sources Found Total Other Funding Sources Amount

Project # / S01HmHsgR3E / Homeowner Housing

Grantee Activity Number:	BAB-DEP-LMI-R3E
Activity Title:	BLUE ACRES BUYOUT PROGRAM LMI R3E

Activitiy Category: Clearance and Demolition Project Number: S01HmHsgR3E Projected Start Date: 06/02/2017 Benefit Type: Area Benefit (Census)

National Objective: Low/Mod

Activity Status: Under Way Project Title: Homeowner Housing Projected End Date: 09/30/2022

Completed Activity Actual End Date:

Responsible Organization: NEW JERSEY DEPARTMENT OF ENVIRONMENTAL

Overall	Jul 1 thru Sep 30, 2020	To Date
Total Projected Budget from All Sources	N/A	\$10,664,228.48
Total Budget	\$0.00	\$10,664,228.48
Total Obligated	\$0.00	\$10,664,228.48
Total Funds Drawdown	\$239,289.13	\$2,678,243.95
Program Funds Drawdown	\$239,289.13	\$2,678,243.95





Program Income Drawdown	\$0.00	\$0.00
Program Income Received	\$0.00	\$0.00
Total Funds Expended	\$250,761.03	\$2,698,123.86
NEW JERSEY DEPARTMENT OF ENVIRONMENTAL	\$250,761.03	\$2,698,123.86
Most Impacted and Distressed Expended	\$250,761.03	\$2,698,123.86
Match Contributed	\$0.00	\$0.00

Ancillary Activities

Responsible Organization	Activity Type	Project #	Grantee Activity #	Activity Title	Program Income Account
NEW JERSEY DEPARTMENT OF ENVIRONMENTAL PROTECTION	Clearance and Demolition	S01HmHsgR2	BAB-DEP-LMI-R2	BLUE ACRES BUYOUT PROGRAM LMI R2	General Account
NEW JERSEY DEPARTMENT OF ENVIRONMENTAL PROTECTION	Clearance and Demolition	S01HmHsgR3	BAB-DEP-LMI-R3	BLUE ACRES BUYOUT PROGRAM LMI R3	General Account
NEW JERSEY DEPARTMENT OF ENVIRONMENTAL PROTECTION	Clearance and Demolition	S01HmHsgR5E	BAB-DEP-LMI-R5E	BLUE ACRES BUYOUT PROGRAM LMI R5E	General Account
NEW JERSEY DEPARTMENT OF ENVIRONMENTAL PROTECTION	Clearance and Demolition	S01HmHsgR3E	BAB-DEP-URN-LMI- R3E	BLUE ACRES BUYOUT PROGRAM LMI URN R3E	General Account

Activity Description:

Acquisition in support of demolition. The funding is being provided to buyout flood-prone properties and convert them to create open areas that can help absorb flood waters in future storms, making the state more resilient to future weather events. Buyouts may also allow communities to create, or add to, to local park lands, or expand wetlands, forest and wildlife advantaged areas.

Location Description:

Counties: Middlesex and Monmouth.

Activity Progress Narrative:

In the City of Pleasantville, all 8 properties identified for buyout met the national objective of LMI. To date, 5 properties have been purchased, totaling approximately \$253K. To date, 4 properties were demolished and metrics reported this quarter. In the Township of Old Bridge and the Township of Woodbridge there were no closings and demolitions in this quarter. Total expenditures in the amount of \$250,761.03 are reported this quarter.

Accomplishments Performance Measures

# of Properties	This Report Period Total 4	Cumulative Actual Total / Expected Total 27/64
	This Report Period Total	Cumulative Actual Total / Expected Total
# of Housing Units	0	0/64
# of Singlefamily Units	0	0/64

Beneficiaries Performance Measures

	Beneficia	Beneficiaries - Area Benefit Census		
	Low	Mod	Total	Low/Mod
# of Persons	0	0	0	0
LMI%:				58.59



Other Funding Sources Budgeted - Detail

No Other Match Funding Sources Found

Other Funding Sources

No Other Funding Sources Found Total Other Funding Sources



BAB-DEP-UN-R3E BLUE ACRES BUYOUT PROGRAM UN R3E

Activitiy Category:

Clearance and Demolition **Project Number:** S01HmHsgR3E **Projected Start Date:** 06/02/2017 **Benefit Type:**

Area Benefit (Census)
National Objective:

Urgent Need

Activity Status: Under Way Project Title: Homeowner Housing Projected End Date: 09/30/2022 Completed Activity Actual End Date:

Responsible Organization:

NEW JERSEY DEPARTMENT OF ENVIRONMENTAL

Overall	Jul 1 thru Sep 30, 2020	To Date
Total Projected Budget from All Sources	N/A	\$39,397,383.24
Total Budget	\$0.00	\$39,397,383.24
Total Obligated	\$0.00	\$39,397,383.24
Total Funds Drawdown	\$1,441,339.32	\$27,480,064.68
Program Funds Drawdown	\$1,441,339.32	\$27,480,064.68
Program Income Drawdown	\$0.00	\$0.00
Program Income Received	\$0.00	\$0.00
Total Funds Expended	\$1,427,547.23	\$27,457,748.68
NEW JERSEY DEPARTMENT OF ENVIRONMENTAL	\$1,427,547.23	\$27,457,748.68
Most Impacted and Distressed Expended	\$1,427,547.23	\$27,457,748.68
Match Contributed	\$0.00	\$0.00

Ancillary Activities

Responsible Organization	Activity Type	Project #	Grantee Activity #	Activity Title	Program Income Account
NEW JERSEY DEPARTMENT OF ENVIRONMENTAL PROTECTION	Clearance and Demolition	S01HmHsgR2	BAB-DEP-UN-R2	BLUE ACRES BUYOUT PROGRAM UN R2	General Account
NEW JERSEY DEPARTMENT OF ENVIRONMENTAL PROTECTION	Clearance and Demolition	S01HmHsgR3	BAB-DEP-UN-R3	BLUE ACRES BUYOUT PROGRAM UN R3	General Account
NEW JERSEY DEPARTMENT OF ENVIRONMENTAL PROTECTION	Clearance and Demolition	S01HmHsgR5E	BAB-DEP-UN-R5E	BLUE ACRES BUYOUT PROGRAM UN R5E	General Account
NEW JERSEY DEPARTMENT OF ENVIRONMENTAL PROTECTION	Acquisition - buyout of residential properties	S01HmHsgR3E	BAB-DEP-URN-UN- R3E	BLUE ACRES BUYOUT PROGRAM UN URN R3E	General Account

Activity Description:

Acquisition in support of demolition. The funding is being provided to buyout flood-prone properties and convert them to create open areas that can help absorb flood waters in future storms, making the state more resilient to future weather events. Buyouts may also allow communities to create, or add to, to local park lands, or expand wetlands, forest and wildlife advantaged areas.



Location Description:

Counties: Atlantic, Bergen, Cape May, Essex, Hudson, Middlesex, Monmouth, Ocean, and Union.

Activity Progress Narrative:

In the Borough of New Milford, 55 properties identified for buyout, met the national objective of urgent needs. To date, 30 properties have been purchased, totaling approximately \$10.8 million in acquisition costs. During this quarter, 4 offers were made, and 2 offers are accepted. A demo work order for New Milford is being prepared. Phase 1 demo is expected to start in the next quarter. In the Township of Ocean, the Blue Acres program has been working with lending institutions and has received short sale approval for the last property. In the Township Woodbridge, a demo work order has been put together and demo phase 1 work will start in the next quarter. In the City of Linden, City of Rahway, the Township of Old Bridge, the Borough of South River, and the Borough of Keansburg, there were no closings and demolitions this quarter. Total expenditures in the amount of \$1,427,547.23 were made this quarter.

Accomplishments Performance Measures

	This Report Period	Cumulative Actual Total / Expected
	Total	Total
# of Properties	0	128/188
	This Report Period	Cumulative Actual Total / Expected
	Total	Total
# of Housing Units	0	0/188
# of Singlefamily Units	0	0/188

Beneficiaries Performance Measures

	Benefi	Beneficiaries - Area Benefit Census		
	Low	Mod	Total	Low/Mod
# of Persons	0	0	0	0
1.8410/ -				24.4
LMI%:				34.1

Activity Locations

No Activity Locations found.

Other Funding Sources Budgeted - Detail

No Other Match Funding Sources Found

Other Funding Sources

No Other Funding Sources Found Total Other Funding Sources





BAB-DEP-URN-LMI-R3E BLUE ACRES BUYOUT PROGRAM LMI URN R3E

Activitiy Category:

Clearance and Demolition **Project Number:** S01HmHsgR3E **Projected Start Date:** 06/01/2015

Benefit Type:

Area Benefit (Census)

National Objective: Low/Mod

Activity Status: Under Way Project Title: Homeowner Housing Projected End Date: 09/30/2022 Completed Activity Actual End Date:

Responsible Organization:

NEW JERSEY DEPARTMENT OF ENVIRONMENTAL

Overall	Jul 1 thru Sep 30, 2020	To Date
Total Projected Budget from All Sources	N/A	\$14,400,000.00
Total Budget	\$0.00	\$14,400,000.00
Total Obligated	\$0.00	\$14,400,000.00
Total Funds Drawdown	\$838,651.19	\$874,401.52
Program Funds Drawdown	\$838,651.19	\$874,401.52
Program Income Drawdown	\$0.00	\$0.00
Program Income Received	\$0.00	\$0.00
Total Funds Expended	\$845,507.19	\$881,257.52
NEW JERSEY DEPARTMENT OF ENVIRONMENTAL	\$845,507.19	\$881,257.52
Most Impacted and Distressed Expended	(\$35,750.33)	\$0.00
Match Contributed	\$0.00	\$0.00

Activity Description:

Acquisition in support of demolition. The funding is being provided to buyout flood-prone properties and convert them to create open areas that can help absorb flood waters in future storms, making the state more resilient to future weather events. Buyouts may also allow communities to create, or add to, to local park lands, or expand wetlands, forest and wildlife advantaged areas.

Location Description:

Burlington and Somerset

Activity Progress Narrative:

In the Borough of Manville, 45 of 64 properties met the national objective of LMI. To date, 37 offers were made, and 12 offers were accepted. This quarter, 3 offers were made, and 3 offers were accepted. To date , 2 properties have been acquired totaling approximately \$352K. A demo work order has been put together and demo phase 1 work will start in the next quarter. In the Township Pemberton, all 7 properties identified for buyout met the national objective of LMI. To date, 6 offers were made, and 5 offers were accepted this quarter. Total expenditures this quarter were \$845,507.19.



Accomplishments Performance Measures

	This Report Period	Cumulative Actual Total / Expected
	Total	Total
# of Properties	2	2/1
	This Report Period	Cumulative Actual Total / Expected
	Total	Total
# of Housing Units	2	2/1
# of Singlefamily Units	2	2/1

Beneficiaries Performance Measures

	Benefic	Beneficiaries - Area Benefit Census		
	Low	Mod	Total	Low/Mod
# of Persons	0	0	0	0
LMI%:				54.62

Activity Locations

No Activity Locations found.

Other Funding Sources Budgeted - Detail

No Other Match Funding Sources Found

Other Funding Sources

No Other Funding Sources Found Total Other Funding Sources



BAB-DEP-URN-UN-R3E BLUE ACRES BUYOUT PROGRAM UN URN R3E

Activitiy Category:

Acquisition - buyout of residential properties

Project Number: S01HmHsgR3E

Projected Start Date:

06/01/2015

Benefit Type: Area Benefit (Census)

National Objective:

Urgent Need

Activity Status: Under Way Project Title: Homeowner Housing Projected End Date: 09/30/2022 Completed Activity Actual End Date:

Responsible Organization:

NEW JERSEY DEPARTMENT OF ENVIRONMENTAL

Overall	Jul 1 thru Sep 30, 2020	To Date
Total Projected Budget from All Sources	N/A	\$4,800,000.00
Total Budget	\$0.00	\$4,800,000.00
Total Obligated	\$0.00	\$4,800,000.00
Total Funds Drawdown	\$620,843.32	\$636,753.52
Program Funds Drawdown	\$620,843.32	\$636,753.52
Program Income Drawdown	\$0.00	\$0.00
Program Income Received	\$0.00	\$0.00
Total Funds Expended	\$1,184,499.77	\$1,195,909.97
NEW JERSEY DEPARTMENT OF ENVIRONMENTAL	\$1,184,499.77	\$1,195,909.97
Most Impacted and Distressed Expended	(\$11,410.20)	\$0.00
Match Contributed	\$0.00	\$0.00

Activity Description:

Acquisition in support of demolition. The funding is being provided to buyout flood-prone properties and convert them to create open areas that can help absorb flood waters in future storms, making the state more resilient to future weather events. Buyouts may also allow communities to create, or add to, to local park lands, or expand wetlands, forest and wildlife advantaged areas.

Location Description:

Burlington and Somerset

Activity Progress Narrative:

In the Borough of Manville, 19 of 64 properties met the national objective of urgent needs. To date, 18 offers were made, and 5 offers were accepted. This quarter, 1 offer was accepted. In the Township Southampton, all 46 properties identified for buyout met the national objective of urgent needs. To date, 37 offers were made, and 18 offers were accepted.

Accomplishments Performance Measures

This Report Period Total Cumulative Actual Total / Expected Total





0

0/1

	This Report Period	Cumulative Actual Total / Expected
	Total	Total
# of Housing Units	0	0/1
# of Singlefamily Units	0	0/1

Beneficiaries Performance Measures

	Beneficiaries - Area Benefit Census			
	Low	Mod	Total	Low/Mod
# of Persons	0	0	0	0
LMI%:				27.04

Activity Locations

No Activity Locations found.

Other Funding Sources Budgeted - Detail

No Other Match Funding Sources Found

Other Funding Sources

No Other Funding Sources Found Total Other Funding Sources



BURA-DEP-UN-R3E BURA DEP UN R3E

Activitiy Category:

Disposition Project Number: S01HmHsgR3E Projected Start Date: 06/02/2017 Benefit Type: Direct Benefit (Households) National Objective:

Urgent Need

A DEP UN R3E

Activity Status: Under Way Project Title: Homeowner Housing Projected End Date: 09/30/2022 Completed Activity Actual End Date:

Responsible Organization:

NEW JERSEY DEPARTMENT OF ENVIRONMENTAL

Overall	Jul 1 thru Sep 30, 2020	To Date
Total Projected Budget from All Sources	N/A	\$1,054,051.00
Total Budget	\$0.00	\$1,054,051.00
Total Obligated	\$0.00	\$1,054,051.00
Total Funds Drawdown	\$0.00	\$806,427.57
Program Funds Drawdown	\$0.00	\$806,427.57
Program Income Drawdown	\$0.00	\$0.00
Program Income Received	\$0.00	\$0.00
Total Funds Expended	\$0.00	\$806,427.57
NEW JERSEY DEPARTMENT OF ENVIRONMENTAL	\$0.00	\$806,427.57
Most Impacted and Distressed Expended	\$0.00	\$806,427.57
Match Contributed	\$0.00	\$0.00

Ancillary Activities

Responsible Organization	Activity Type	Project #	Grantee Activity #	Activity Title	Program Income Account
NEW JERSEY DEPARTMENT OF ENVIRONMENTAL PROTECTION	Disposition	S01HmHsgR3	BURA-DEP-UN-R3	BURA DEP UN R3	General Account
NEW JERSEY DEPARTMENT OF ENVIRONMENTAL PROTECTION	Disposition	S01HmHsgR5E	BURA-DEP-UN-R5E	BURA DEP UN R5E	General Account
NEW JERSEY DEPARTMENT OF ENVIRONMENTAL PROTECTION	Clearance and Demolition	S01HmHsgR3E	BURA-DEP-URN-UN- R3E	BURA DEP UN URN R3E	General Account

Activity Description:

Uniform Relocation Payments and Assistance.

Location Description:

Counties: Atlantic, Bergen, Cape May, Essex, Hudson, Middlesex, Monmouth, Ocean, and Union.



Accomplishments Performance Measures

	This Report Period	Cumulative Actual Total / Expected
	Total	Total
# of Properties	0	33/50
	This Report Period	Cumulative Actual Total / Expected
	Total	Total
# of Housing Units	0	1/50
# of Singlefamily Units	0	1/50

Beneficiaries Performance Measures

	This	Report Period		Cumulative	Actual Total / E	xpected	
	Low	Mod	Total	Low	Mod	Total	Low/Mod
# of Households	0	0	0	0/0	2/0	36/50	5.56
# Owner Households	0	0	0	0/0	0/0	0/10	0
# Renter Households	0	0	0	0/0	2/0	36/40	5.56

Activity Locations

No Activity Locations found.

Other Funding Sources Budgeted - Detail

No Other Match Funding Sources Found

Other Funding Sources No Other Funding Sources Found Total Other Funding Sources



Grantee Activity Number: Activity Title:

BURA-DEP-URN-LMI-R3E BURA DEP URN LMI R3E

Activitiy Category: Disposition Project Number: S01HmHsgR3E

Projected Start Date: 06/26/2017

Benefit Type: Area Benefit (Census)

National Objective: Low/Mod

Activity Status: Under Way Project Title: Homeowner Housing Projected End Date: 09/30/2022 Completed Activity Actual End Date:

Responsible Organization:

NEW JERSEY DEPARTMENT OF ENVIRONMENTAL

Overall	Jul 1 thru Sep 30, 2020	To Date
Total Projected Budget from All Sources	N/A	\$467,510.00
Total Budget	\$0.00	\$467,510.00
Total Obligated	\$0.00	\$467,510.00
Total Funds Drawdown	\$57,540.00	\$57,540.00
Program Funds Drawdown	\$57,540.00	\$57,540.00
Program Income Drawdown	\$0.00	\$0.00
Program Income Received	\$0.00	\$0.00
Total Funds Expended	\$64,376.00	\$64,376.00
NEW JERSEY DEPARTMENT OF ENVIRONMENTAL	\$64,376.00	\$64,376.00
Most Impacted and Distressed Expended	\$0.00	\$0.00
Match Contributed	\$0.00	\$0.00

Activity Description:

Uniform Relocation Payment and Assistance (URA) in the support of Blue Acres Buyout program to successfully permanently relocate individuals who are renting from landlords who are selling their homes in support of demolition, due to flood-prone properties and will be converted create open areas that can help absorb flood waters in future storms, making the state more resilient to future weather events. Buyouts may also allow communities to create, or add to, to local park lands, or expand wetlands, forest and wildlife advantaged areas.

Location Description:

Burlington and Somerset

Activity Progress Narrative:

This quarter, there were two displacement activities in Manville, Somerset County. The total amount expended for relocation services this quarter was \$64,376.

Accomplishments Performance Measures

	This Report Period	Cumulative Actual Total / Expected
	Total	Total
# of Properties	2	2/1



	This Report Period	Cumulative Actual Total / Expected
	Total	Total
# of Housing Units	2	2/1
# of Singlefamily Units	2	2/1

Beneficiaries Performance Measures

	Benefic	Beneficiaries - Area Benefit Census		
	Low	Mod	Total	Low/Mod
# of Persons	0	0	0	0
LMI%:				54.62

Activity Locations

No Activity Locations found.

Other Funding Sources Budgeted - Detail No Other Match Funding Sources Found

Other Funding Sources

No Other Funding Sources Found Total Other Funding Sources



RREM-DCA-LMI-R3E

RREM DCA LMI R3E

Activitiy Category:

Rehabilitation/reconstruction of residential structures

Project Number:

S01HmHsgR3E

Projected Start Date:

06/01/2017

Benefit Type: Direct Benefit (Households)

National Objective: Low/Mod

Activity Status:

Under Way **Project Title:** Homeowner Housing **Projected End Date:** 09/29/2022 **Completed Activity Actual End Date:**

Responsible Organization:

New Jersey Department of Community Affairs

Overall	Jul 1 thru Sep 30, 2020	To Date
Total Projected Budget from All Sources	N/A	\$35,509,133.64
Total Budget	\$53,412.81	\$35,509,133.64
Total Obligated	\$53,412.81	\$35,509,133.64
Total Funds Drawdown	\$80,700.00	\$35,450,929.54
Program Funds Drawdown	\$80,700.00	\$34,067,945.52
Program Income Drawdown	\$0.00	\$1,382,984.02
Program Income Received	\$0.00	\$0.00
Total Funds Expended	\$80,700.00	\$35,450,929.54
New Jersey Department of Community Affairs	\$80,700.00	\$35,450,929.54
Most Impacted and Distressed Expended	\$80,700.00	\$35,450,929.54
Match Contributed	\$0.00	\$0.00

Activity Description:

The RREM program will provide grant awards to eligible homeowners for activities necessary to restore their storm-damaged homes, including rehabilitation, reconstruction, elevation and/or other mitigation activities. The RREM program will provide grant awards to eligible homeowners for activities necessary to restore their storm-damaged homes, including rehabilitation, reconstruction, elevation and/or other mitigation activities. The program will also provide reimbursement for eligible expenses incurred prior to the implementation of this program.

Location Description:

Counties: Atlantic, Bergen, Cape May, Essex, Hudson, Middlesex, Monmouth, Ocean, and Union.

Activity Progress Narrative:

31 RREM projects completed construction during this quarter. The total number of completed homes through this quarter has increased to 6,615. At this point in time, 99.9% of eligible applicants have signed a grant award agreement with the RREM Program. We are nearing the end of our grant signings. The total number of grants signed to date is 7,119. We have 4 grants left to sign. There are 503 projects in construction at this point. The efforts of this vigorous RREM Program activity have resulted to more than \$946M (direct program only) of Community Development.



Accomplishments Performance Measures

	This Report Period	Cumulative Actual Total / Expected
	Total	Total
# of Properties	0	0/0
# of Substantially Rehabilitated	0	0/0
# of Elevated Structures	0	0/0

	This Report Period	Cumulative Actual Total / Expected
	Total	Total
# of Housing Units	0	0/0
# of Singlefamily Units	0	0/0

Beneficiaries Performance Measures

		This Report Period			Cumulative Actual Total / Expected		
	Low	Mod	Total	Low	Mod	Total	Low/Mod
# of Households	0	0	0	0/0	0/0	0/0	0
# Owner Households	0	0	0	0/0	0/0	0/0	0

Activity Locations

No Activity Locations found.

Other Funding Sources Budgeted - Detail

No Other Match Funding Sources Found

Other Funding Sources	Amount
Anticipated Program Income	\$1,382,984.02
Total Other Funding Sources	\$1,382,984.02



RREM-DCA-UN-R3E

RREM DCA UN R3E

Activitiy Category:

Rehabilitation/reconstruction of residential structures

Project Number:

S01HmHsgR3E

Projected Start Date:

06/01/2017 **Benefit Type:**

Direct Benefit (Households)

National Objective:

Urgent Need

Activity Status:

Under Way **Project Title:** Homeowner Housing **Projected End Date:** 09/29/2022 **Completed Activity Actual End Date:**

Responsible Organization:

New Jersey Department of Community Affairs

Overall	Jul 1 thru Sep 30, 2020	To Date
Total Projected Budget from All Sources	N/A	\$50,840,391.97
Total Budget	(\$53,412.81)	\$50,840,391.97
Total Obligated	(\$53,412.81)	\$50,840,391.97
Total Funds Drawdown	\$98,632.44	\$50,792,437.22
Program Funds Drawdown	\$98,632.44	\$49,699,940.22
Program Income Drawdown	\$0.00	\$1,092,497.00
Program Income Received	\$0.00	\$0.00
Total Funds Expended	\$98,632.44	\$50,792,770.43
New Jersey Department of Community Affairs	\$98,632.44	\$50,792,770.43
Most Impacted and Distressed Expended	\$98,632.44	\$50,792,770.43
Match Contributed	\$0.00	\$0.00

Activity Description:

The RREM program will provide grant awards to eligible homeowners for activities necessary to restore their storm-damaged homes, including rehabilitation, reconstruction, elevation and/or other mitigation activities. The RREM program will provide grant awards to eligible homeowners for activities necessary to restore their storm-damaged homes, including rehabilitation, reconstruction, elevation and/or other mitigation activities. The program will also provide reimbursement for eligible expenses incurred prior to the implementation of this program.

Location Description:

Counties: Atlantic, Bergen, Cape May, Essex, Hudson, Middlesex, Monmouth, Ocean, and Union.

Activity Progress Narrative:

31 RREM projects completed construction during this quarter. The total number of completed homes through this quarter has increased to 6,615. At this point in time, 99.9% of eligible applicants have signed a grant award agreement with the RREM Program. We are nearing the end of our grant signings. The total number of grants signed to date is 7,119. We have 4 grants left to sign. There are 503 projects in construction at this point. The efforts of this vigorous RREM Program activity have resulted to more than \$946M (direct program only) of Community Development.



Accomplishments Performance Measures

	This Report Period	Cumulative Actual Total / Expected
	Total	Total
# of Properties	0	0/0
# of Substantially Rehabilitated	0	0/0
# of Elevated Structures	0	0/0

	This Report Period	Cumulative Actual Total / Expected
	Total	Total
# of Housing Units	0	0/0
# of Singlefamily Units	0	0/0

Beneficiaries Performance Measures

	This Report Period			Cumula	Cumulative Actual Total / Expected		
	Low	Mod	Total	Low	Mod	Total	Low/Mod
# of Households	0	0	0	0/0	0/0	0/0	0
# Owner Households	0	0	0	0/0	0/0	0/0	0

Activity Locations

No Activity Locations found.

Other Funding Sources Budgeted - Detail

No Other Match Funding Sources Found

Other Funding Sources	Amount
Anticipated Program Income	\$1,092,497.00
Total Other Funding Sources	\$1,092,497.00



RUR-DCA-UN-R3E RUR DCA UN R3E

Activitiy Category:

Disposition **Project Number:** S01HmHsgR3E **Projected Start Date:** 06/02/2017 **Benefit Type:** Direct Benefit (Households)

National Objective: Urgent Need

Activity Status:

Under Way
Project Title:
Homeowner Housing
Projected End Date:
09/30/2022
Completed Activity Actual End Date:

Responsible Organization:

New Jersey Department of Community Affairs

Overall	Jul 1 thru Sep 30, 2020	To Date
Total Projected Budget from All Sources	N/A	\$85,468.00
Total Budget	\$0.00	\$85,468.00
Total Obligated	\$0.00	\$85,468.00
Total Funds Drawdown	\$0.00	\$19,942.00
Program Funds Drawdown	\$0.00	\$19,942.00
Program Income Drawdown	\$0.00	\$0.00
Program Income Received	\$0.00	\$0.00
Total Funds Expended	\$0.00	\$19,942.00
New Jersey Department of Community Affairs	\$0.00	\$19,942.00
Most Impacted and Distressed Expended	\$0.00	\$19,942.00
Match Contributed	\$0.00	\$0.00

Ancillary Activities

Responsible Organization	Activity Type	Project #	Grantee Activity #	Activity Title	Program Income Account
New Jersey Department of Community Affairs	Disposition	S01HmHsgR3	RUR-DCA-UN-R3	RUR DCA UN R3	General Account
Activity Description:					•

Activity Description:

Uniform Relocation Payments and Assistance.

Location Description:

Counties: Atlantic, Bergen, Cape May, Essex, Hudson, Middlesex, Monmouth, Ocean, and Union.

Activity Progress Narrative:

Accomplishments Performance Measures

This Report Period Total

Cumulative Actual Total / Expected Total



0

1/1

	This Report Period	Cumulative Actual Total / Expected
	Total	Total
# of Housing Units	0	1/1
# of Singlefamily Units	0	1/1

Beneficiaries Performance Measures

	This Report Period			Cumulative Actual Total / Expected			
	Low	Mod	Total	Low	Mod	Total	Low/Mod
# of Households	0	0	0	0/1	0/0	1/1	0.00
# Owner Households	0	0	0	0/0	0/0	0/0	0
# Renter Households	0	0	0	0/1	0/0	1/1	0.00

Activity Locations

No Activity Locations found.

Other Funding Sources Budgeted - Detail

No Other Match Funding Sources Found

Other Funding Sources	Amount
Anticipated Program Income	\$0.00
Total Other Funding Sources	\$0.00

Project # / S01HmHsgR5E / Homeowner Housing

Grantee Activity Number:	HRB-DCA-LMI-R5E
Activity Title:	HOMEOWNER REBUILDING PROGRAM DCA
	LMIR5E

Activitiy Category:

Rehabilitation/reconstruction of residential structures

Project Number:

S01HmHsgR5E

Projected Start Date: 06/26/2017

Benefit Type: Direct Benefit (Households)

National Objective: Low/Mod

Activity Status:

Under Way **Project Title:** Homeowner Housing **Projected End Date:** 09/30/2022 **Completed Activity Actual End Date:**

Responsible Organization:

New Jersey Department of Community Affairs

Overall	Jul 1 thru Sep 30, 2020	To Date
Total Projected Budget from All Sources	N/A	\$15,168,758.00
Total Budget	\$0.00	\$15,168,758.00
Total Obligated	\$0.00	\$15,168,758.00
Total Funds Drawdown	\$129,262.54	\$5,878,339.94
Program Funds Drawdown	\$129,262.54	\$5,878,339.94



Program Income Drawdown	\$0.00	\$0.00
Program Income Received	\$0.00	\$0.00
Total Funds Expended	\$152,488.41	\$5,897,590.29
New Jersey Department of Community Affairs	\$152,488.41	\$5,897,590.29
Most Impacted and Distressed Expended	\$152,488.41	\$5,897,590.29
Match Contributed	\$0.00	\$0.00

Ancillary Activities

Responsible Organization	Activity Type	Project #	Grantee Activity #	Activity Title	Program Income Account
New Jersey Department of Community Affairs	Rehabilitation/reconstru ction of residential structures	S01HmHsgR2	HRB-DCA-LMI-R2	HOMEOWNER REBUILDING PROGRAM DCA LMI R2	General Account
New Jersey Department of Community Affairs	Rehabilitation/reconstru ction of residential structures	S01HmHsgR3	HRB-DCA-LMI-R3	HOMEOWNER REBUILDING PROGRAM DCA LMI R3	General Account
New Jersey Department of Community Affairs	Rehabilitation/reconstru ction of residential structures	S01HmHsgR3E	HRB-DCA-LMI-R3E	HOMEOWNER REBUILDING PROGRAM DCA LMI R3E	General Account
New Jersey Department of Community Affairs	Rehabilitation/reconstru ction of residential structures	S01HmHsgR4	HRB-DCA-LMI-R4	HOMEOWNER REBUILDING PROGRAM DCA LMI R4	General Account
New Jersey Department of Community Affairs	Rehabilitation/reconstru ction of residential structures	S01HmHsgR5	HRB-DCA-LMI-R5	HOMEOWNER REBUILDING PROGRAM DCA LMI R5	General Account

Activity Description:

Funds will target LMI households that may have been eligible for RREM assistance but did not submit an application during the RREM application period.

Location Description:

Counties: Atlantic, Bergen, Cape May, Essex, Hudson, Middlesex, Monmouth, Ocean, and Union.

Activity Progress Narrative:

Through this quarter, 277 homeowners in the LMI Program have signed their grant agreements. At this point in time, 100% of eligible applicants have signed a grant award agreement with the LMI Program. In this quarter, 2 projects were completed and more than \$5,931.18 was expended. More than \$37 million (direct program only) of CDBG-DR funding was disbursed through this quarter, 227 projects completed construction, and there are 0 grant agreements left to sign. There are 50 projects in construction at this point.

Accomplishments Performance Measures

	This Report Period	Cumulative Actual Total / Expected
	Total	Total
# of Properties	2	226/300
# of Substantially Rehabilitated	2	124/300
# of Elevated Structures	2	179/300
	This Report Period	Cumulative Actual Total / Expected
	Total	Total
# of Housing Units	2	226/300

2

Beneficiaries Performance Measures

of Singlefamily Units

	This Report Period			Cumulative	Actual Total / E	Expected	
	Low	Mod	Total	Low	Mod	Total	Low/Mod
# of Households	1	0	1	153/150	73/150	226/300	100.00

226/300





Activity Locations

No Activity Locations found.

Other Funding Sources Budgeted - Detail

No Other Match Funding Sources Found

Other Funding Sources No Other Funding Sources Found Total Other Funding Sources



RREM-DCA-LMI-R5E

RREM DCA LMI R5E

Activitiy Category:

Rehabilitation/reconstruction of residential structures

Project Number:

S01HmHsgR5E

Projected Start Date:

06/26/2017

Benefit Type: Direct Benefit (Households)

National Objective:

Low/Mod

Activity Status:

Under Way **Project Title:** Homeowner Housing **Projected End Date:** 09/30/2022 **Completed Activity Actual End Date:**

Responsible Organization:

New Jersey Department of Community Affairs

Overall	Jul 1 thru Sep 30, 2020	To Date
Total Projected Budget from All Sources	N/A	\$55,373,398.15
Total Budget	\$0.00	\$55,373,398.15
Total Obligated	\$0.00	\$55,373,398.15
Total Funds Drawdown	\$1,323,075.64	\$22,545,621.77
Program Funds Drawdown	\$1,323,075.64	\$21,165,187.31
Program Income Drawdown	\$0.00	\$1,380,434.46
Program Income Received	\$0.00	\$0.00
Total Funds Expended	\$1,439,493.68	\$22,631,829.81
New Jersey Department of Community Affairs	\$1,439,493.68	\$22,631,829.81
Most Impacted and Distressed Expended	\$1,439,493.68	\$22,646,829.81
Match Contributed	\$0.00	\$0.00

Ancillary Activities

Responsible Organization	Activity Type	Project #	Grantee Activity #	Activity Title	Program Income Account
New Jersey Department of Community Affairs	Rehabilitation/reconstru ction of residential structures	S01HmHsgR1	RREM-DCA-LMI-R1	RREM DCA LMI R1	General Account
New Jersey Department of Community Affairs	Rehabilitation/reconstru ction of residential structures	S01HmHsgR2	RREM-DCA-LMI-R2	RREM DCA LMI R2	General Account
New Jersey Department of Community Affairs	Rehabilitation/reconstru ction of residential structures	S01HmHsgR3	RREM-DCA-LMI-R3	RREM DCA LMI R3	General Account
New Jersey Department of Community Affairs	Rehabilitation/reconstru ction of residential structures	S01HmHsgR3E	RREM-DCA-LMI-R3E	RREM DCA LMI R3E	General Account
New Jersey Department of Community Affairs	Rehabilitation/reconstru ction of residential structures	S01HmHsgR5	RREM-DCA-LMI-R5	RREM DCA LMI R5	General Account

Activity Description:

The RREM program will provide grant awards to eligible homeowners for activities necessary to restore their storm-damaged homes, including rehabilitation, reconstruction, elevation and/or other mitigation activities. The RREM program will provide grant awards to eligible homeowners for activities necessary to restore their storm-damaged homes, including rehabilitation, reconstruction, elevation and/or other mitigation activities. The program will also provide reimbursement for eligible expenses incurred prior to the implementation of this





program.

Location Description:

Counties: Atlantic, Bergen, Cape May, Essex, Hudson, Middlesex, Monmouth, Ocean, and Union.

Activity Progress Narrative:

31 RREM projects completed construction during this quarter. The total number of completed homes through this quarter has increased to 6,615. At this point in time, 99.9% of eligible applicants have signed a grant award agreement with the RREM Program. We are nearing the end of our grant signings. The total number of grants signed to date is 7,119. We have 4 grants left to sign. There are 503 projects in construction at this point. The efforts of this vigorous RREM Program activity have resulted to more than \$946M (direct program only) of Community Development.

Accomplishments Performance Measures

	This Report Period	Cumulative Actual Total / Expected
	Total	Total
# of Properties	16	2761/2947
# of Substantially Rehabilitated	11	2058/2149
# of Elevated Structures	15	2421/2466

	This Report Period	Cumulative Actual Total / Expected
	Total	Total
# of Housing Units	16	2761/2947
# of Singlefamily Units	16	2761/2947

Beneficiaries Performance Measures

	Th	This Report Period		Cumulative Actual Total / Expected			
	Low	Mod	Total	Low	Mod	Total	Low/Mod
# of Households	10	6	16	1496/1527	1265/1420	2761/2947	100.00
# Owner Households	10	6	16	1496/1527	1265/1420	2761/2947	100.00

Activity Locations

No Activity Locations found.

Other Funding Sources Budgeted - Detail

No Other Match Funding Sources Found

Other Funding Sources

Other Funding Sources	Amount
Anticipated Program Income	\$1,380,434.46
Total Other Funding Sources	\$1,380,434.46



RREM-DCA-UN-R5E

RREM DCA UN R5E

Activitiy Category:

Rehabilitation/reconstruction of residential structures

Project Number:

S01HmHsgR5E

Projected Start Date:

06/26/2017

Benefit Type: Direct Benefit (Households)

National Objective:

Urgent Need

Activity Status:

Under Way **Project Title:** Homeowner Housing **Projected End Date:** 09/30/2022 **Completed Activity Actual End Date:**

Responsible Organization:

New Jersey Department of Community Affairs

Overall Total Projected Budget from All Sources	Jul 1 thru Sep 30, 2020 N/A	To Date \$64,539,834.98
Total Budget	\$0.00	\$64,539,834.98
Total Obligated	\$0.00	\$64,539,834.98
Total Funds Drawdown	\$1,935,763.86	\$33,006,805.27
Program Funds Drawdown	\$1,935,763.86	\$30,874,703.27
Program Income Drawdown	\$0.00	\$2,132,102.00
Program Income Received	\$0.00	\$0.00
Total Funds Expended	\$2,017,375.60	\$33,151,856.33
New Jersey Department of Community Affairs	\$2,017,375.60	\$33,151,856.33
Most Impacted and Distressed Expended	\$2,017,375.60	\$33,136,856.33
Match Contributed	\$0.00	\$0.00

Ancillary Activities

Responsible Organization	Activity Type	Project #	Grantee Activity #	Activity Title	Program Income Account
New Jersey Department of Community Affairs	Rehabilitation/reconstru ction of residential structures	S01HmHsgR1	RREM-DCA-UN-R1	RREM DCA UN R1	General Account
New Jersey Department of Community Affairs	Rehabilitation/reconstru ction of residential structures	S01HmHsgR2	RREM-DCA-UN-R2	RREM DCA UN R2	General Account
New Jersey Department of Community Affairs	Rehabilitation/reconstru ction of residential structures	S01HmHsgR3	RREM-DCA-UN-R3	RREM DCA UN R3	General Account
New Jersey Department of Community Affairs	Rehabilitation/reconstru ction of residential structures	S01HmHsgR3E	RREM-DCA-UN-R3E	RREM DCA UN R3E	General Account
New Jersey Department of Community Affairs	Rehabilitation/reconstru ction of residential structures	S01HmHsgR5	RREM-DCA-UN-R5	RREM DCA UN R5	General Account

Activity Description:

The RREM program will provide grant awards to eligible homeowners for activities necessary to restore their storm-damaged homes, including rehabilitation, reconstruction, elevation and/or other mitigation activities. The RREM program will provide grant awards to eligible homeowners for activities necessary to restore their storm-damaged homes, including rehabilitation, reconstruction, elevation and/or other mitigation activities. The program will also provide reimbursement for eligible expenses incurred prior to the implementation of this





program.

Location Description:

Counties: Atlantic, Bergen, Cape May, Essex, Hudson, Middlesex, Monmouth, Ocean, and Union.

Activity Progress Narrative:

31 RREM projects completed construction during this quarter. The total number of completed homes through this quarter has increased to 6,615. At this point in time, 99.9% of eligible applicants have signed a grant award agreement with the RREM Program. We are nearing the end of our grant signings. The total number of grants signed to date is 7,119. We have 4 grants left to sign. There are 503 projects in construction at this point. The efforts of this vigorous RREM Program activity have resulted to more than \$946M (direct program only) of Community Development.

Accomplishments Performance Measures

	This Report Period	Cumulative Actual Total / Expected
	Total	Total
# of Properties	14	3849/4053
# of Substantially Rehabilitated	6	2622/2743
# of Elevated Structures	13	3367/3356

	This Report Period	Cumulative Actual Total / Expected
	Total	Total
# of Housing Units	14	3849/4053
# of Singlefamily Units	14	3849/4053

Beneficiaries Performance Measures

		This Report Period		Cumula	Cumulative Actual Total / Expected		
	Low	Mod	Total	Low	Mod	Total	Low/Mod
# of Households	0	0	14	0/4053	0/0	3849/4053	0.00
# Owner Households	0	0	14	0/4053	0/0	3849/4053	0.00
# Renter Households	0	0	0	0/0	0/0	0/0	0

Activity Locations

No Activity Locations found.

Other Funding Sources Budgeted - Detail

No Other Match Funding Sources Found

Other Funding Sources	Amount
Anticipated Program Income	\$2,132,102.00
Total Other Funding Sources	\$2,132,102.00

Project # / S01InfrastructureR2 / Infrastructure

Grantee Activity Number:	ERB-EDA-LMI-R2
Activity Title:	NJ ENERGY RESILIENCE BANK LMI R2

Activitiy Category: Rehabilitation/reconstruction of public facilities Project Number: S01InfrastructureR2 Projected Start Date: 07/29/2014 Benefit Type:

Activity Status: Completed Project Title: Infrastructure Projected End Date: 07/28/2016 Completed Activity Actual End Date:



Area Benefit (Census)

National Objective:

Low/Mod

Responsible Organization:

New Jersey Economic Development Authority

Overall	Jul 1 thru Sep 30, 2020	To Date
Total Projected Budget from All Sources	N/A	\$282,571.81
Total Budget	\$0.00	\$282,571.81
Total Obligated	\$0.00	\$282,571.81
Total Funds Drawdown	\$0.00	\$282,571.81
Program Funds Drawdown	\$0.00	\$282,571.81
Program Income Drawdown	\$0.00	\$0.00
Program Income Received	\$0.00	\$0.00
Total Funds Expended	\$0.00	\$282,571.81
New Jersey Economic Development Authority	\$0.00	\$282,571.81
Most Impacted and Distressed Expended	(\$3,681.24)	\$31,136.46
Match Contributed	\$0.00	\$0.00

Activity Description:

New Jersey Economic Development Agency will use \$200 million in CDBG-DR funds for grants to eligible applicants (initially water and wastewater treatment facilities will be prioritized), that will build energy resilience by ensuring the availability of a highly reliable power supply in the event that a large electrical grid fails (due to storm, or any other incapacitating event).

Location Description:

Counties: Bergen, Burlington, Camden, Essex, Gloucester, Hudson, Hunterdon, Mercer, Middlesex, Monmouth, Ocean, Somerset, Union and Warren.

Activity Progress Narrative:

Accomplishments Performance Measures

	This Report Period	Cumulative Actual Total / Expected
	Total	Total
# of public facilities	0	0/0
# of Elevated Structures	0	0/0

Beneficiaries Performance Measures

	Beneficiaries - Area Benefit Census			
	Low	Mod	Total	Low/Mod
# of Persons	0	0	0	0
LMI%:				62.92





Other Funding Sources Budgeted - Detail

No Other Match Funding Sources Found

Other Funding Sources

No Other Funding Sources Found Total Other Funding Sources



ERB-EDA-UN-R2

NJ ENERGY RESILIENCE BANK UN R2

Activitiy Category:

Rehabilitation/reconstruction of public facilities

Project Number:

S01InfrastructureR2 Projected Start Date: 07/29/2014

Benefit Type: Area Benefit (Census)

National Objective:

Urgent Need

Activity Status: Completed Project Title: Infrastructure Projected End Date: 07/28/2016 Completed Activity Actual End Date:

Responsible Organization:

New Jersey Economic Development Authority

Overall	Jul 1 thru Sep 30, 2020	To Date
Total Projected Budget from All Sources	N/A	\$2,346,159.17
Total Budget	\$0.00	\$2,346,159.17
Total Obligated	\$0.00	\$2,346,159.17
Total Funds Drawdown	\$0.00	\$2,346,159.17
Program Funds Drawdown	\$0.00	\$2,346,159.17
Program Income Drawdown	\$0.00	\$0.00
Program Income Received	\$0.00	\$0.00
Total Funds Expended	\$0.00	\$2,346,159.17
New Jersey Economic Development Authority	\$0.00	\$2,346,159.17
Most Impacted and Distressed Expended	(\$30,564.84)	\$258,522.25
Match Contributed	\$0.00	\$0.00

Activity Description:

New Jersey Economic Development Agency will use \$200 million in CDBG-DR funds for grants to eligible applicants (initially water and wastewater treatment facilities will be prioritized), that will build energy resilience by ensuring the availability of a highly reliable power supply in the event that a large electrical grid fails (due to storm, or any other incapacitating event).

Location Description:

Counties: Bergen, Burlington, Camden, Essex, Gloucester, Hunterdon, Hudson, Middlesex, Mercer, Morris, Monmouth, Somerset, Ocean, Union, and Warren.

Activity Progress Narrative:

Accomplishments Performance Measures

	This Report Period	Cumulative Actual Total / Expected
	Total	Total
# of public facilities	0	0/0
# of Elevated Structures	0	0/0



	Benefic	Beneficiaries - Area Benefit Census		
	Low	Mod	Total	Low/Mod
# of Persons	0	0	0 0	0
LMI%:				24.85

Activity Locations

No Activity Locations found.

Other Funding Sources Budgeted - Detail

No Other Match Funding Sources Found

Other Funding Sources

No Other Funding Sources Found Total Other Funding Sources



FHRA-DEP-UN-R2

FLOOD HAZARD RISK ACQUISITION UN R2

Activitiy Category:

Acquisition - buyout of residential properties

Project Number:

S01InfrastructureR2 **Projected Start Date:** 07/28/2014

Benefit Type: Area Benefit (Census)

National Objective:

Urgent Need

Activity Status: Completed **Project Title:** Infrastructure **Projected End Date:** 07/27/2016 **Completed Activity Actual End Date:**

Responsible Organization:

NEW JERSEY DEPARTMENT OF ENVIRONMENTAL

Overall	Jul 1 thru Sep 30, 2020	To Date
Total Projected Budget from All Sources	N/A	\$23,400.00
Total Budget	\$0.00	\$23,400.00
Total Obligated	\$0.00	\$23,400.00
Total Funds Drawdown	\$0.00	\$23,400.00
Program Funds Drawdown	\$0.00	\$23,400.00
Program Income Drawdown	\$0.00	\$0.00
Program Income Received	\$0.00	\$0.00
Total Funds Expended	\$0.00	\$23,400.00
NEW JERSEY DEPARTMENT OF ENVIRONMENTAL	\$0.00	\$23,400.00
Most Impacted and Distressed Expended	(\$76.39)	\$23,323.61
Match Contributed	\$0.00	\$0.00

Activity Description:

New Jersey Department of Environmental Protection (NJDEP) will use \$50 million in CDBG-DR funds for an easement acquisition program to support Army Corps' efforts to implement flood risk reduction measures.

Location Description:

Counties: Ocean and Salem.

Activity Progress Narrative:

Accomplishments Performance Measures

	This Report Period	Cumulative Actual Total / Expected
	Total	Total
# of Properties	0	0/0





	Beneficiaries - Area Benefit Census			
	Low	Mod	Total	Low/Mod
# of Persons	0	0	0	0
LMI%:				39.52

Activity Locations

No Activity Locations found.

Other Funding Sources Budgeted - Detail

No Other Match Funding Sources	s Found
--------------------------------	---------

Other Funding Sources

No Other Funding Sources Found Total Other Funding Sources Amount

Project # / S01InfrastructureR3 / Infrastructure

Grantee Activity Number: Activity Title:

ERB-EDA-LMI-R3 NJ ENERGY RESILIENCE BANK LMI R3

Activitiy Category: Rehabilitation/reconstruction of public facilities Project Number:

S01InfrastructureR3 Projected Start Date: 06/01/2015

Benefit Type: Area Benefit (Census)

National Objective: Low/Mod Activity Status: Completed Project Title: Infrastructure Projected End Date: 06/01/2017 Completed Activity Actual End Date:

Responsible Organization: New Jersey Economic Development Authority

Overall	Jul 1 thru Sep 30, 2020	To Date
Total Projected Budget from All Sources	N/A	\$561,988.56
Total Budget	\$0.00	\$561,988.56
Total Obligated	\$0.00	\$561,988.56
Total Funds Drawdown	\$0.00	\$561,988.56
Program Funds Drawdown	\$0.00	\$561,988.56
Program Income Drawdown	\$0.00	\$0.00
Program Income Received	\$0.00	\$0.00
Total Funds Expended	\$0.00	\$561,988.56



New Jersey Economic Development Authority	\$0.00	\$561,988.56
Most Impacted and Distressed Expended	(\$7,321.37)	\$61,925.27
Match Contributed	\$0.00	\$0.00

Activity Description:

New Jersey Economic Development Agency will use \$200 million in CDBG-DR funds for grants to eligible applicants (initially water and wastewater treatment facilities will be prioritized), that will build energy resilience by ensuring the availability of a highly reliable power supply in the event that a large electrical grid fails (due to storm, or any other incapacitating event).

Location Description:

Counties: Atlantic, Bergen, Cape May, Essex, Hudson, Middlesex, Monmouth, Ocean, and Union

Activity Progress Narrative:

Accomplishments Performance Measures

	This Report Period	Cumulative Actual Total / Expected
	Total	Total
# of public facilities	0	0/0
# of Elevated Structures	0	0/0

Beneficiaries Performance Measures

	Benefi	Beneficiaries - Area Benefit Census		
	Low	Mod	Total	Low/Mod
# of Persons	0	0	0	0
LMI%:				66.55

Activity Locations

No Activity Locations found.

Other Funding Sources Budgeted - Detail

No Other Match Funding Sources Found

Other Funding Sources

No Other Funding Sources Found Total Other Funding Sources



ERB-EDA-UN-R3

NJ ENERGY RESILIENCE BANK UN R3

Activitiy Category:

Rehabilitation/reconstruction of public facilities

Project Number:

S01InfrastructureR3 Projected Start Date: 06/01/2015

Benefit Type: Area Benefit (Census)

National Objective:

Urgent Need

Activity Status: Completed Project Title: Infrastructure Projected End Date: 06/01/2017 Completed Activity Actual End Date:

Responsible Organization:

New Jersey Economic Development Authority

Overall	Jul 1 thru Sep 30, 2020	To Date
Total Projected Budget from All Sources	N/A	\$3,372,688.50
Total Budget	\$0.00	\$3,372,688.50
Total Obligated	\$0.00	\$3,372,688.50
Total Funds Drawdown	\$0.00	\$3,372,688.50
Program Funds Drawdown	\$0.00	\$3,372,688.50
Program Income Drawdown	\$0.00	\$0.00
Program Income Received	\$0.00	\$0.00
Total Funds Expended	\$0.00	\$3,372,688.50
New Jersey Economic Development Authority	\$0.00	\$3,372,688.50
Most Impacted and Distressed Expended	(\$43,938.06)	\$371,635.07
Match Contributed	\$0.00	\$0.00

Activity Description:

New Jersey Economic Development Agency will use \$200 million in CDBG-DR funds for grants to eligible applicants (initially water and wastewater treatment facilities will be prioritized), that will build energy resilience by ensuring the availability of a highly reliable power supply in the event that a large electrical grid fails (due to storm, or any other incapacitating event).

Location Description:

Counties: Atlantic, Bergen, Cape May, Essex, Hudson, Middlesex, Monmouth, Ocean, and Union

Activity Progress Narrative:

Accomplishments Performance Measures

	This Report Period	Cumulative Actual Total / Expected
	Total	Total
# of public facilities	0	0/0
# of Elevated Structures	0	0/0



	Benefic	Beneficiaries - Area Benefit Census		
	Low	Mod	Total	Low/Mod
# of Persons	0	0	0	0
LMI%:				24.86

Activity Locations

No Activity Locations found.

Other Funding Sources Budgeted - Detail

No Other Match Funding Sources Found

Other Funding Sources

No Other Funding Sources Found Total Other Funding Sources



FHRA-DEP-UN-R3

FLOOD HAZARD RISK ACQUISITION UN R3

Activitiy Category:

Acquisition - buyout of residential properties

Project Number:

S01InfrastructureR3 Projected Start Date: 05/31/2015

Benefit Type: Area Benefit (Census)

National Objective:

Urgent Need

Activity Status: Completed Project Title: Infrastructure Projected End Date: 05/31/2017 Completed Activity Actual End Date:

Responsible Organization:

NEW JERSEY DEPARTMENT OF ENVIRONMENTAL

Overall	Jul 1 thru Sep 30, 2020	To Date
Total Projected Budget from All Sources	N/A	\$1,446,542.55
Total Budget	\$0.00	\$1,446,542.55
Total Obligated	\$0.00	\$1,446,542.55
Total Funds Drawdown	\$0.00	\$1,446,542.55
Program Funds Drawdown	\$0.00	\$1,446,542.55
Program Income Drawdown	\$0.00	\$0.00
Program Income Received	\$0.00	\$0.00
Total Funds Expended	\$0.00	\$1,446,542.55
NEW JERSEY DEPARTMENT OF ENVIRONMENTAL	\$0.00	\$1,446,542.55
Most Impacted and Distressed Expended	(\$4,722.07)	\$1,441,820.48
Match Contributed	\$0.00	\$0.00

Activity Description:

New Jersey Department of Environmental Protection (NJDEP) will use \$50 million in CDBG-DR funds for an easement acquisition program to support Army Corps efforts to implement flood risk reduction measures.

Location Description:

Counties: Ocean and Salem.

Activity Progress Narrative:

Accomplishments Performance Measures

	This Report Period	Cumulative Actual Total / Expected
	Total	Total
# of Properties	0	0/0





	Beneficiarie	Beneficiaries - Area Benefit Census		
	Low	Mod	Total	Low/Mod
# of Persons	0	0	0	0
n				
LMI%:				39.52

Activity Locations

No Activity Locations found.

Other Funding Sources Budgeted - Detail

No Other Match Funding Sources Found

Other Funding Sources

No Other Funding Sources Found Total Other Funding Sources



WATER-DEP-UN-R3

WATER DEP UN R3

Activitiy Category:

Rehabilitation/reconstruction of a public improvement

Project Number:

S01InfrastructureR3
Projected Start Date:

06/01/2015

Benefit Type: Area Benefit (Census)

National Objective:

Low/Mod

Activity Status: Completed Project Title: Infrastructure Projected End Date: 06/01/2017 Completed Activity Actual End Date:

Responsible Organization:

NEW JERSEY DEPARTMENT OF ENVIRONMENTAL

Overall	Jul 1 thru Sep 30, 2020	To Date
Total Projected Budget from All Sources	N/A	\$77,020.74
Total Budget	\$0.00	\$77,020.74
Total Obligated	\$0.00	\$77,020.74
Total Funds Drawdown	\$0.00	\$77,020.74
Program Funds Drawdown	\$0.00	\$77,020.74
Program Income Drawdown	\$0.00	\$0.00
Program Income Received	\$0.00	\$0.00
Total Funds Expended	\$0.00	\$77,020.74
NEW JERSEY DEPARTMENT OF ENVIRONMENTAL	\$0.00	\$77,020.74
Most Impacted and Distressed Expended	(\$1,131.11)	\$39,471.13
Match Contributed	\$0.00	\$0.00

Activity Description:

Using Community Development Block Grant-Disaster Recovery (CDBG-DR) funds, the New Jersey Department of Environmental Protection (NJDEP) will use funds to cover the 20% required non-federal match for the EPA program to complete the repair and restoration of wastewater treatment systems and water supply systems, as well as increasing the resiliency and durability of the these systems to help mitigate future risk and loss.

Location Description:

Counties: Atlantic, Passaic, Essex, and Hudson.

Activity Progress Narrative:

Accomplishments Performance Measures

No Accomplishments Performance Measures



	Benefic	Beneficiaries - Area Benefit Census		
	Low	Mod	Total	Low/Mod
# of Persons	0	0	0	0
LMI%:				60.5

Activity Locations

No Activity Locations found.

Other Funding Sources Budgeted - Detail

No Other Match Funding Sources Found

Other Funding Sources

No Other Funding Sources Found Total Other Funding Sources Amount

Project # / S01InfrastructureR3E / Infrastructure

Grantee Activity Number:ERB-EDA-LMI-R3EActivity Title:NJ ENERGY RESILIENCE BANK LMI R3E

Activitiy Category: Rehabilitation/reconstruction of public facilities Project Number: S01InfrastructureR3E Projected Start Date: 06/02/2017

Benefit Type: Area Benefit (Census)

National Objective: Low/Mod Activity Status: Completed Project Title: Infrastructure Projected End Date: 09/30/2022 Completed Activity Actual End Date:

Responsible Organization:

New Jersey Economic Development Authority

Overall	Jul 1 thru Sep 30, 2020	To Date
Total Projected Budget from All Sources	N/A	\$115,851.58
Total Budget	\$0.00	\$115,851.58
Total Obligated	\$0.00	\$115,851.58
Total Funds Drawdown	\$0.00	\$115,851.58
Program Funds Drawdown	\$0.00	\$115,851.58
Program Income Drawdown	\$0.00	\$0.00
Program Income Received	\$0.00	\$0.00
Total Funds Expended	\$0.00	\$115,851.58



New Jersey Economic Development Authority	\$0.00	\$115,851.58
Most Impacted and Distressed Expended	(\$1,509.27)	\$12,765.63
Match Contributed	\$0.00	\$0.00

Activity Description:

New Jersey Economic Development Agency will use \$200 million in CDBG-DR funds for grants to eligible applicants (initially water and wastewater treatment facilities will be prioritized), that will build energy resilience by ensuring the availability of a highly reliable power supply in the event that a large electrical grid fails (due to storm, or any other incapacitating event).

Location Description:

Counties: Bergen, Burlington, Camden, Essex, Gloucester, Hudson, Hunterdon, Mercer, Middlesex, Monmouth, Ocean, Somerset, Union and Warren.

Activity Progress Narrative:

Accomplishments Performance Measures

	This Report Period	Cumulative Actual Total / Expected
	Total	Total
# of public facilities	0	0/0
# of Elevated Structures	0	0/0

Beneficiaries Performance Measures

	Benef	Beneficiaries - Area Benefit Census			
	Low	v Mod	Total	Low/Mod	
# of Persons	C	0 0	0	0	
LMI%:				66.18	

Activity Locations

No Activity Locations found.

Other Funding Sources Budgeted - Detail

No Other Match Funding Sources Found

Other Funding Sources

No Other Funding Sources Found Total Other Funding Sources



Grantee Activity Number: Activity Title:

ERB-EDA-LMI-UNIVERSITY HOSPITAL-R3E ERB EDA LMI UNIVERSITY HOSPITAL R3E

Activitiy Category:

Rehabilitation/reconstruction of public facilities

Project Number:

S01InfrastructureR3E

Projected Start Date:

06/01/2015

Benefit Type: Area Benefit (Census)

National Objective:

Low/Mod

Activity Status: Under Way **Project Title:** Infrastructure **Projected End Date:** 09/30/2022 **Completed Activity Actual End Date:**

Responsible Organization:

New Jersey Economic Development Authority

Overall	Jul 1 thru Sep 30, 2020	To Date
Total Projected Budget from All Sources	N/A	\$39,120,000.00
Total Budget	\$0.00	\$39,120,000.00
Total Obligated	\$0.00	\$39,120,000.00
Total Funds Drawdown	\$8,434,709.21	\$15,564,158.06
Program Funds Drawdown	\$8,434,709.21	\$15,564,158.06
Program Income Drawdown	\$0.00	\$0.00
Program Income Received	\$0.00	\$0.00
Total Funds Expended	\$8,434,709.21	\$15,564,158.06
NEW JERSEY DEPARTMENT OF ENVIRONMENTAL	\$0.00	\$0.00
New Jersey Economic Development Authority	\$8,434,709.21	\$15,564,158.06
Most Impacted and Distressed Expended Match Contributed	\$8,434,709.21 \$0.00	\$15,564,158.06 \$0.00

Ancillary Activities

Responsible Organization	Activity Type	Project #	Grantee Activity #	Activity Title	Program Income Account
New Jersey Economic Development Authority	Rehabilitation/reconstru ction of public facilities			NJ ENERGY RESILIENCE BANK LMI R2	General Account
New Jersey Economic Development Authority	Rehabilitation/reconstru ction of public facilities			NJ ENERGY RESILIENCE BANK LMI R3	General Account
New Jersey Economic Development Authority	Rehabilitation/reconstru ction of public facilities	E		NJ ENERGY RESILIENCE BANK LMI R3E	General Account
New Jersey Economic Development Authority	Rehabilitation/reconstru ction of public facilities	S01InfrastructureR5 E	ERB-EDA-LMI-R5E	NJ ENERGY RESILIENCE BANK LMI R5E	General Account
New Jersey Economic Development Authority	Rehabilitation/reconstru ction of public facilities	F	ERB-EDA-LMI-RWJ BH NEWARK BETH ISRAEL MED CTR-R5E	ERB EDA LMI RWJ BH NEWARK BETH ISRAEL MED CTR R5E	General Account

Activity Description:

University Hospital will develop a new combined heat and power (CHP) system at the University Hospital Rutgers central utility plant in Newark with three new single fuel natural gas CHP combustion turbine



generators, each able to continuously deliver 5.7 MW electricity. The CHP system will include the necessary blackstart and islanding system controls to be able to operate independently from the electric grid in case of a power outage or other emergency.

Location Description:

University Hospital, 295 Norfolk St., Newark, New Jersey, 07013.

Activity Progress Narrative:

This project within the Energy Resilience Bank (ERB) program, is located at 295 Norfolk Street, Newark, NJ. The project is a 17.1 Megawatt installation of a Combined Heat and Power system which is capable of islanding and blackstarting. The subrecipient agreement for this project was executed November 20, 2019. The award amount is \$39,120,000. This quarter, \$8,434,709.21 was disbursed.

Accomplishments Performance Measures

	This Report Period	Cumulative Actual Total / Expected
	Total	Total
# of public facilities	0	0/1
# of Non-business	0	0/1
# of Elevated Structures	0	0/1

Beneficiaries Performance Measures

	Benefic	Beneficiaries - Area Benefit Census		
	Low	Mod	Total	Low/Mod
# of Persons	0	0	0	0
LMI%:				51

Activity Locations

No Activity Locations found.

Other Funding Sources Budgeted - Detail

No Other Match Funding Sources Found

Other Funding Sources

No Other Funding Sources Found Total Other Funding Sources



Activity Title:

ERB EDA UN COOPER HEALTH SYSTEM R3E

Activitiy Category:	Activity Status:
Rehabilitation/reconstruction of public facilities	Under Way
Project Number:	Project Title:
S01InfrastructureR3E	Infrastructure
Projected Start Date:	Projected End Date:
06/01/2015	09/30/2022
Benefit Type: Area Benefit (Census)	Completed Activity Actual End Date:
National Objective:	Responsible Organization:
Urgent Need	New Jersey Economic Development Authority

Overall	Jul 1 thru Sep 30, 2020	To Date
Total Projected Budget from All Sources	N/A	\$17,043,622.14
Total Budget	\$0.00	\$17,043,622.14
Total Obligated	\$0.00	\$17,043,622.14
Total Funds Drawdown	\$0.00	\$16,325,798.41
Program Funds Drawdown	\$0.00	\$16,325,798.41
Program Income Drawdown	\$0.00	\$0.00
Program Income Received	\$0.00	\$0.00
Total Funds Expended	\$0.00	\$16,325,798.41
New Jersey Economic Development Authority	\$0.00	\$16,325,798.41
Most Impacted and Distressed Expended	\$0.00	\$0.00
Match Contributed	\$0.00	\$0.00

Ancillary Activities

Responsible Organization	Activity Type	Project #	Grantee Activity #	Activity Title	Program Income Account
Development Authonity	Rehabilitation/reconstru ction of public facilities		COOPER REALTR	ERB EDA UN COOPER HEALTH SYSTEM R4	General Account
New Jersey Economic Development Authority	Rehabilitation/reconstru ction of public facilities	S01InfrastructureR5	ERB-EDA-UN- COOPER HEALTH	ERB EDA UN COOPER HEALTH SYSTEM R5	General Account

Activity Description:

Cooper will develop a new combined heat and power system on their hospital campus in downtown Camden. The project will include a 4.4 Megawatt recuperated combustion turbine generator that will be interconnected within the facility with the necessary blackstart and islanding system controls to be able to operate independently from the grid in case of a power outage or other emergency.

Location Description:

1 Cooper Plaza, Camden, Camden County, New Jersey, 08103

Activity Progress Narrative:



Accomplishments Performance Measures

	This Report Period	Cumulative Actual Total / Expected
	Total	Total
# of public facilities	0	0/1
# of Non-business	0	0/1
# of Elevated Structures	0	0/1

Beneficiaries Performance Measures

	Benefi	Beneficiaries - Area Benefit Census		
		Mod	Total	Low/Mod
# of Persons	0	0	0	0
LMI%:				32.46

Activity Locations

No Activity Locations found.

Other Funding Sources Budgeted - Detail No Other Match Funding Sources Found

Other Funding Sources

No Other Funding Sources Found Total Other Funding Sources



Grantee Activity Number:

Activity Title:

Activitiy Category:

Rehabilitation/reconstruction of public facilities

Project Number:

S01InfrastructureR3E

Projected Start Date: 06/01/2015

Benefit Type:

Area Benefit (Census)

National Objective: Urgent Need

ERB-EDA-UN-HUNTERDON MEDICAL CENTER-R3E ERB EDA UN HUNTERDON MEDICAL CENTER R3E

Activity Status: Under Way Project Title: Infrastructure Projected End Date: 09/30/2022 Completed Activity Actual End Date:

Responsible Organization:

New Jersey Economic Development Authority

Overall	Jul 1 thru Sep 30, 2020	To Date
Total Projected Budget from All Sources	N/A	\$9,527,715.00
Total Budget	\$0.00	\$9,527,715.00
Total Obligated	\$0.00	\$9,527,715.00
Total Funds Drawdown	\$1,983,194.33	\$4,601,197.58
Program Funds Drawdown	\$1,983,194.33	\$4,601,197.58
Program Income Drawdown	\$0.00	\$0.00
Program Income Received	\$0.00	\$0.00
Total Funds Expended	\$1,983,194.33	\$4,601,197.58
New Jersey Economic Development Authority	\$1,983,194.33	\$4,601,197.58
Most Impacted and Distressed Expended	\$0.00	\$0.00
Match Contributed	\$0.00	\$0.00

Activity Description:

Hunterdon Medical Center will develop a new combined heat and power system on their main hospital campus in Flemington. The project will include a 1.5 Megawatt combustion turbine engine combined heat and power system that will be interconnected within the facility with the necessary blackstart and islanding system controls to be able to operate independently from the grid in case of a power outage or other emergency.

Location Description:

2100 Wescott Drive, Flemington, NJ 08822

Activity Progress Narrative:

This project within the Energy Resilience Bank (ERB) program, is located at 2100 Wescott Drive, Flemington, NJ. The project is a 1.5 Megawatt installation of a Combined Heat and Power system which is capable of islanding and blackstarting. The subrecipient agreement for this project was executed on December 21, 2018. The award amount is \$9,527,715. This quarter, \$1,983,194.33 was disbursed.



Accomplishments Performance Measures

	This Report Period	Cumulative Actual Total / Expected
	Total	Total
# of public facilities	0	0/1
# of Non-business	0	0/1
# of Elevated Structures	0	0/0

Beneficiaries Performance Measures

	Benefic	Beneficiaries - Area Benefit Census		
	Low	Mod	Total	Low/Mod
# of Persons	0	0	0	0
LMI%:				30.13

Activity Locations

No Activity Locations found.

Other Funding Sources Budgeted - Detail

No Other Match Funding Sources Found

Other Funding Sources

No Other Funding Sources Found Total Other Funding Sources



Grantee Activity Number:

Activity Title:

ERB-EDA-UN-Ocean County Utilities Authority-R3E ERB EDA UN Ocean County Utilities Authority R3E

Activitiy Category:	Activity Status:
Rehabilitation/reconstruction of public facilities	Under Way
Project Number:	Project Title:
S01InfrastructureR3E	Infrastructure
Projected Start Date:	Projected End Date:
06/26/2017	09/30/2022
Benefit Type: Area Benefit (Census)	Completed Activity Actual End Date:
National Objective:	Responsible Organization:
Urgent Need	New Jersey Economic Development Authority

Overall	Jul 1 thru Sep 30, 2020	To Date
Total Projected Budget from All Sources	N/A	\$7,626,480.00
Total Budget	\$0.00	\$7,626,480.00
Total Obligated	\$0.00	\$7,626,480.00
Total Funds Drawdown	\$0.00	\$5,305,505.68
Program Funds Drawdown	\$0.00	\$5,305,505.68
Program Income Drawdown	\$0.00	\$0.00
Program Income Received	\$0.00	\$0.00
Total Funds Expended	\$0.00	\$5,305,505.68
New Jersey Economic Development Authority	\$0.00	\$5,305,505.68
Most Impacted and Distressed Expended	\$0.00	\$5,305,505.68
Match Contributed	\$0.00	\$0.00

Activity Description:

Ocean County Utilities Authority will develop a new combined heat and power (CHP) system at their Southern Water Pollution Control Facility site with three 200 kW reciprocating engines and including expanded biogas storage capacity with enhanced treatment allowing for dual fuel operations. The CHP system will include the necessary blackstart and islanding system controls to be able to operate independently from the electric grid in case of a power outage or other emergency.

Location Description:

150 Cedar Run Dock Road, West Creek, Stafford Township, NJ 08092

Activity Progress Narrative:

Accomplishments Performance Measures

This Report Period Total

Cumulative Actual Total / Expected Total





# of public facilities	0	0/1
# of Non-business	0	0/1

	Benefic	Beneficiaries - Area Benefit Census		
	Low	Mod	Total	Low/Mod
# of Persons	0	0	0	0
LMI%:				35.88

Activity Locations

No Activity Locations found.

Other Funding Sources Budgeted - Detail

No Other Match Funding Sources Found

Other Funding Sources

No Other Funding Sources Found Total Other Funding Sources



ERB-EDA-UN-R3E

Grantee Activity Number: Activity Title:

NJ ENERGY RESILIENCE BANK UN R3E

Activitiy Category:

Rehabilitation/reconstruction of public facilities

Project Number:

S01InfrastructureR3E

Projected Start Date:

06/02/2017

Benefit Type: Area Benefit (Census)

National Objective:

Urgent Need

Activity Status: Under Way **Project Title:** Infrastructure **Projected End Date:** 09/30/2022 **Completed Activity Actual End Date:**

Responsible Organization:

New Jersey Economic Development Authority

Overall	Jul 1 thru Sep 30, 2020	To Date
Total Projected Budget from All Sources	N/A	\$3,381,805.59
Total Budget	\$0.00	\$3,381,805.59
Total Obligated	\$0.00	\$3,381,805.59
Total Funds Drawdown	\$172,895.51	\$1,721,141.44
Program Funds Drawdown	\$172,895.51	\$1,721,141.44
Program Income Drawdown	\$0.00	\$0.00
Program Income Received	\$0.00	\$0.00
Total Funds Expended	\$173,356.79	\$1,723,384.72
New Jersey Economic Development Authority	\$173,356.79	\$1,723,384.72
Most Impacted and Distressed Expended	(\$1,091.05)	\$189,899.01
Match Contributed	\$0.00	\$0.00

Activity Description:

New Jersey Economic Development Agency will use \$200 million in CDBG-DR funds for grants to eligible applicants (initially water and wastewater treatment facilities will be prioritized), that will build energy resilience by ensuring the availability of a highly reliable power supply in the event that a large electrical grid fails (due to storm, or any other incapacitating event).

Location Description:

Counties: Bergen, Burlington, Camden, Essex, Gloucester, Hunterdon, Hudson, Middlesex, Mercer, Morris, Monmouth, Ocean, Somerset, Union and Warren.

Activity Progress Narrative:

Through the current quarter, one UN project is complete. Nine additional UN projects have received their AUGF, 7 of which have executed their Subrecipient Agreement. \$173,356.79 was expended in support of these projects.

Accomplishments Performance Measures

This Report Period Total

Cumulative Actual Total / Expected Total





# of public facilities	0	0/0
# of Elevated Structures	0	0/0

	Benefic	Beneficiaries - Area Benefit Census		
	Low	Mod	Total	Low/Mod
# of Persons	0	0	0	0
LMI%:				24.85

Activity Locations

No Activity Locations found.

Other Funding Sources Budgeted - Detail

No Other Match Funding Sources Found

Other Funding Sources

No Other Funding Sources Found Total Other Funding Sources



Grantee Activity Number: Activity Title:

ERB-EDA-UN-RWJ BH JERSEY CITY CHP-R3E ERB EDA UN RWJ BH JERSEY CITY CHP R3E

Activitiy Category:	Activity Status:
Rehabilitation/reconstruction of public facilities	Under Way
Project Number:	Project Title:
S01InfrastructureR3E	Infrastructure
Projected Start Date:	Projected End Date:
06/26/2017	09/30/2022
Benefit Type: Area Benefit (Census)	Completed Activity Actual End Date:
National Objective:	Responsible Organization:
Urgent Need	New Jersey Economic Development Authority

Overall	Jul 1 thru Sep 30, 2020	To Date
Total Projected Budget from All Sources	N/A	\$8,526,758.00
Total Budget	\$0.00	\$8,526,758.00
Total Obligated	\$0.00	\$8,526,758.00
Total Funds Drawdown	(\$1,782.00)	\$0.00
Program Funds Drawdown	(\$1,782.00)	\$0.00
Program Income Drawdown	\$0.00	\$0.00
Program Income Received	\$0.00	\$0.00
Total Funds Expended	\$0.00	\$0.00
New Jersey Economic Development Authority	\$0.00	\$0.00
Most Impacted and Distressed Expended	\$0.00	\$0.00
Match Contributed	\$0.00	\$0.00

Activity Description:

The project consists of a 1.5MW, natural gas fueled, reciprocating engine genset, with heat recovery to produce hot water, a new 275 ton absorption chiller and consolidation of electrical services in order to allow for greater electrical load control, service and resilience. The proposed project will incorporate both the Main Hospital and the Ambulatory Care Center which will be disconnected from its' existing secondary service and reconnected to the main hospital switchgear. The will introduce hospital grade service and CHP backup service to the Ambulatory Care Center. The 1.5 MW CHP plant will have black start and islanding capability and will be connected to an existing breaker within the main service bus. All remaining buses will be interconnected using existing switchgear.

Location Description:

355 Grand Street, Jersey City, NJ, 07302

Activity Progress Narrative:

Program delivery expenses were posted to the wrong activity. An expense modification was made this quarter to correct the error.

Accomplishments Performance Measures

This Report Period	Cumulative Actual Total / Expected
Total	Total



# of public facilities	0	0/1
# of Non-business	0	0/1
# of Elevated Structures	0	0/1

No Beneficiaries Performance Measures found.

Activity Locations

No Activity Locations found.

Other Funding Sources Budgeted - Detail

No Other Match Funding Sources Found

Other Funding Sources No Other Funding Sources Found Total Other Funding Sources



Grantee Activity Number: Activity Title:

ERB-EDA-UN-RWJBH LIVINGSTON-R3E ERB EDA UN RWJBH LIVINGSTON R3E

Activitiy Category:

Rehabilitation/reconstruction of public facilities

Project Number:

S01InfrastructureR3E

Projected Start Date:

06/01/2015

Benefit Type: Area Benefit (Census)

National Objective:

Urgent Need

Activity Status: Under Way Project Title: Infrastructure Projected End Date: 09/30/2022 Completed Activity Actual End Date:

Responsible Organization:

New Jersey Economic Development Authority

Overall	Jul 1 thru Sep 30, 2020	To Date
Total Projected Budget from All Sources	N/A	\$12,858,502.00
Total Budget	\$0.00	\$12,858,502.00
Total Obligated	\$0.00	\$12,858,502.00
Total Funds Drawdown	\$1,537,190.29	\$2,866,822.65
Program Funds Drawdown	\$1,537,190.29	\$2,866,822.65
Program Income Drawdown	\$0.00	\$0.00
Program Income Received	\$0.00	\$0.00
Total Funds Expended	\$1,537,190.29	\$2,866,822.65
New Jersey Economic Development Authority	\$1,537,190.29	\$2,866,822.65
Most Impacted and Distressed Expended	\$1,245,124.14	\$2,322,126.35
Match Contributed	\$0.00	\$0.00

Ancillary Activities

Responsible Organization	Activity Type	Project #	Grantee Activity #	Activity Title	Program Income Account
New Jersey Economic Development Authority	Rehabilitation/reconstru ction of public facilities	S01InfrastructureR5 E	ERB-EDA-UN-BERGEN COUNTY UTILITIES AUTHORITY-R5E	ERB EDA UN BERGEN COUNTY UTILITIES AUTHORITY R5E	General Account
New Jersey Economic Development Authority	Rehabilitation/reconstru ction of public facilities	E	ERB-EDA-UN- HUNTERDON MEDICAL CENTER- R3E	ERB EDA UN HUNTERDON MEDICAL CENTER R3E	General Account
New Jersey Economic Development Authority	Rehabilitation/reconstru ction of public facilities	S01InfrastructureR3 E	ERB-EDA-UN-Ocean County Utilities Authority-R3E	ERB EDA UN Ocean County Utilities Authority R3E	General Account
New Jersey Economic Development Authority	Rehabilitation/reconstru ction of public facilities	S01InfrastructureR2	ERB-EDA-UN-R2	NJ ENÉRGY RESILIENCE BANK UN R2	General Account
New Jersey Economic Development Authority	Rehabilitation/reconstru ction of public facilities	S01InfrastructureR3	ERB-EDA-UN-R3	NJ ENERGY RESILIENCE BANK UN R3	General Account
New Jersey Economic Development Authority	Rehabilitation/reconstru ction of public facilities	S01InfrastructureR3 E	ERB-EDA-UN-R3E	NJ ENERGY RESILIENCE BANK UN R3E	General Account
New Jersey Economic Development Authority	Rehabilitation/reconstru ction of public facilities	S01InfrastructureR4	ERB-EDA-UN-R4	NJ ENERGY RESILIENCE BANK UN R4	General Account



Responsible Organization	Activity Type	Project #	Grantee Activity #	Activity Title	Program Income Account
New Jersey Economic Development Authority	Rehabilitation/reconstru ction of public facilities	E		NJ ENERGY RESILIENCE BANK UN R5E	General Account
New Jersey Economic Development Authority	Rehabilitation/reconstru ction of public facilities	E	JERSEY CITY CHP-	CHP R3E	General Account
New Jersey Economic Development Authority	Rehabilitation/reconstru ction of public facilities	S01InfrastructureR5 E	ERB-EDA-UN-RWJ BH SOMERSET CHP-R5E	ERB EDA UN RWJ BH SOMERSET CHP R5E	General Account
New Jersey Economic Development Authority	Rehabilitation/reconstru ction of public facilities	S01InfrastructureR3 E	ERB-EDA-UN-SOUTH MONMOUTH REG. SEWAGE AUTHOR- R3E	ERB EDA UN SOUTH MONMOUTH REG. SEWAGE AUTHOR R3E	General Account
New Jersey Economic Development Authority	Rehabilitation/reconstru ction of public facilities	E	HOSPITAL-R3E	ERB EDA UN ST. PETERS UNIVERSITY HOSPITAL R3E	General Account
New Jersey Economic Development Authority	Rehabilitation/reconstru ction of public facilities	S01InfrastructureR3 E	ERB-EDA-UN-Trinitas Regional Medical Center-R3E	ERB EDA UN Trinitas Regional Medical Center R3E	General Account

Activity Description:

RWJBH will develop a new combined heat and power system on their St. Barnabas Medical Center campus in Livingston. The project will include a 2.5 Megawatt natural gas reciprocating engine combined heat and power system that will be interconnected within the facility with the necessary blackstart and islanding system controls to be able to operate independently from the grid in case of a power outage or other emergency.

Location Description:

94 Old Short Hills Road, Livingston, NJ 07039 and the St. Barnabas Medical Center Campus

Activity Progress Narrative:

This project within the Energy Resilience Bank (ERB) program, is located at 94 Old Short Hills Road, Livingston, NJ. The project is a 2.5 Megawatt installation of a Combined Heat and Power system which is capable of islanding and blackstarting. The subrecipient agreement for this project was executed on October 30, 2018. The ERB award amount is \$12,858,502 with \$1,537,190.29 disbursed this quarter.

Accomplishments Performance Measures

	This Report Period	Cumulative Actual Total / Expected
	Total	Total
# of public facilities	0	0/1
# of Non-business	0	0/1

Beneficiaries Performance Measures

	Benefic	Beneficiaries - Area Benefit Census		
	Low	Mod	Total	Low/Mod
# of Persons	0	0	0	0
LMI%:				24.56

Activity Locations

No Activity Locations found.

Other Funding Sources Budgeted - Detail

No Other Match Funding Sources Found

Other Funding Sources

No Other Funding Sources Found Total Other Funding Sources





Grantee Activity Number:

Activity Title:

Activitiy Category:

Rehabilitation/reconstruction of public facilities

Project Number:

S01InfrastructureR3E Projected Start Date:

06/01/2015

Benefit Type: Area Benefit (Census)

National Objective:

Urgent Need

ERB-EDA-UN-SOUTH MONMOUTH REG. SEWAGE AUTHOR-R3E ERB EDA UN SOUTH MONMOUTH REG. SEWAGE AUTHOR R3E

Activity Status: Under Way Project Title: Infrastructure Projected End Date: 09/30/2022 Completed Activity Actual End Date:

Responsible Organization:

New Jersey Economic Development Authority

Overall	Jul 1 thru Sep 30, 2020	To Date
Total Projected Budget from All Sources	N/A	\$3,918,000.00
Total Budget	\$0.00	\$3,918,000.00
Total Obligated	\$0.00	\$3,918,000.00
Total Funds Drawdown	\$0.00	\$3,443,107.41
Program Funds Drawdown	\$0.00	\$3,443,107.41
Program Income Drawdown	\$0.00	\$0.00
Program Income Received	\$0.00	\$0.00
Total Funds Expended	\$0.00	\$3,443,107.41
New Jersey Economic Development Authority	\$0.00	\$3,443,107.41
Most Impacted and Distressed Expended	\$0.00	\$3,443,107.41
Match Contributed	\$0.00	\$0.00

Activity Description:

SMRSA will install a new dual fuel 270kW combined heat and power generating unit, retro-fit the two existing 140kW engines with dual fuel capability, and integrate with the necessary blackstart and islanding system controls to be able to operate independently from the grid in case of a power outage or other emergency.

Location Description:

1235 18th Avenue, Belmar, Monmouth County, New Jersey, 07719

Activity Progress Narrative:

Accomplishments Performance Measures

	This Report Period	Cumulative Actual Total / Expected
	Total	Total
# of public facilities	0	0/1



# of Non-business	0	0/1
# of Elevated Structures	0	0/1

	Benefic	Beneficiaries - Area Benefit Census		
	Low	Mod	Total	Low/Mod
# of Persons	0	0	0	0
LMI%:				23.92

Activity Locations

No Activity Locations found.

Other Funding Sources Budgeted - Detail

No Other Match Funding Sources Found

Other Funding Sources

No Other Funding Sources Found Total Other Funding Sources



Grantee Activity Number:

Activity Title:

ERB-EDA-UN-Trinitas Regional Medical Center-R3E ERB EDA UN Trinitas Regional Medical Center R3E

Activitiy Category:	Activity Status:
Rehabilitation/reconstruction of public facilities	Under Way
Project Number:	Project Title:
S01InfrastructureR3E	Infrastructure
Projected Start Date:	Projected End Date:
06/26/2017	09/30/2022
Benefit Type: Area Benefit (Census)	Completed Activity Actual End Date:
National Objective:	Responsible Organization:
Urgent Need	New Jersey Economic Development Authority

Overall	Jul 1 thru Sep 30, 2020	To Date
Total Projected Budget from All Sources	N/A	\$10,359,909.00
Total Budget	\$0.00	\$10,359,909.00
Total Obligated	\$0.00	\$10,359,909.00
Total Funds Drawdown	\$809,708.47	\$809,708.47
Program Funds Drawdown	\$809,708.47	\$809,708.47
Program Income Drawdown	\$0.00	\$0.00
Program Income Received	\$0.00	\$0.00
Total Funds Expended	\$809,708.47	\$809,708.47
New Jersey Economic Development Authority	\$809,708.47	\$809,708.47
Most Impacted and Distressed Expended	\$809,708.47	\$809,708.47
Match Contributed	\$0.00	\$0.00

Activity Description:

Trinitas Regional Medical Center will develop a new combined heat and power system on their main hospital campus in Elizabeth. The project will include a 2 Megawatt natural gas reciprocating engine-based combined heat and power system that will be interconnected within the facility with the necessary blackstart and islanding system controls to be able to operate independently from the grid in case of a power outage or other emergency.

Location Description:

225 Williamson street, Elizabeth, NJ 07207

Activity Progress Narrative:

This project within the Energy Resilience Bank (ERB) program, is located at 225 Williamson Street, Elizabeth, NJ. The project is a 2.0 Megawatt installation of a Combined Heat and Power system which is capable of islanding and blackstarting. The subrecipient agreement for this project was executed February 25, 2019. The award amount is \$10,359,909. This quarter \$809,708.47 was disbursed.



Accomplishments Performance Measures

	This Report Period	Cumulative Actual Total / Expected
	Total	Total
# of public facilities	0	0/1
# of Non-business	0	0/1
# of Elevated Structures	0	0/1

Beneficiaries Performance Measures

	Benefic	Beneficiaries - Area Benefit Census		
	Low	Mod	Total	Low/Mod
# of Persons	0	0	0	0
LMI%:				36.94

Activity Locations

No Activity Locations found.

Other Funding Sources Budgeted - Detail

No Other Match Funding Sources Found

Other Funding Sources

No Other Funding Sources Found Total Other Funding Sources



Grantee Activity Number: Activity Title:

FHRA-DEP-UN-R3E FLOOD HAZARD RISK ACQUISITION UN R3E

Activitiy Category:

Acquisition - buyout of residential properties

Project Number:

S01InfrastructureR3E
Projected Start Date:

06/01/2017

Benefit Type: Area Benefit (Census)

National Objective:

Urgent Need

Activity Status: Under Way Project Title: Infrastructure Projected End Date: 09/29/2022 Completed Activity Actual End Date:

Responsible Organization:

NEW JERSEY DEPARTMENT OF ENVIRONMENTAL

Overall	Jul 1 thru Sep 30, 2020	To Date
Total Projected Budget from All Sources	N/A	\$19,348,871.51
Total Budget	\$690,664.06	\$19,348,871.51
Total Obligated	\$690,664.06	\$19,348,871.51
Total Funds Drawdown	\$242,749.32	\$6,709,787.28
Program Funds Drawdown	\$242,749.32	\$6,709,787.28
Program Income Drawdown	\$0.00	\$0.00
Program Income Received	\$0.00	\$0.00
Total Funds Expended	\$240,717.32	\$6,712,691.84
NEW JERSEY DEPARTMENT OF ENVIRONMENTAL	\$240,717.32	\$6,712,691.84
Most Impacted and Distressed Expended	\$239,931.53	\$6,690,779.03
Match Contributed	\$0.00	\$0.00

Ancillary Activities

Responsible Organization	Activity Type	Project #	Grantee Activity #	Activity Title	Program Income Account
NEW JERSEY DEPARTMENT OF ENVIRONMENTAL PROTECTION	Acquisition - buyout of residential properties	S01InfrastructureR2	FHRA-DEP-UN-R2	FLOOD HAZARD RISK ACQUISITION UN R2	General Account
NEW JERSEY DEPARTMENT OF ENVIRONMENTAL PROTECTION	Acquisition - buyout of residential properties	S01InfrastructureR3	FHRA-DEP-UN-R3	FLOOD HAZARD RISK ACQUISITION UN R3	General Account
NEW JERSEY DEPARTMENT OF ENVIRONMENTAL PROTECTION	Acquisition - buyout of residential properties	S01InfrastructureR5 E	FHRA-DEP-UN-R5E	FLOOD HAZARD RISK ACQUISITION UN R5E	General Account

Activity Description:

New Jersey Department of Environmental Protection NJDEP will use \$50 million in CDBG-DR funds for an easement acquisition program to support Army Corps efforts to implement flood risk reduction measures.

Location Description:

Counties: Ocean and Salem.



Activity Progress Narrative:

The program continues to finalize compensation to condemned property owners through legal actions with counsel. All real estate rights needed to construct the current projects have been obtained and projects have been constructed or being constructed. Program continues to submit expenditures for these acquisitions through the MAI system. The program was reimbursed \$240,717.32 in legal and acquisition costs this quarter.

Accomplishments Performance Measures

	This Report Period	Cumulative Actual Total / Expected
	Total	Total
# of Properties	0	390/1500
# of Parcels acquired by	0	362/1500
# of Parcels acquired by admin	0	0/1500
# of Parcels acquired	0	484/1500
Total acquisition compensation	0	0/1500

Beneficiaries Performance Measures

	Beneficiaries - Area Benefit Census			
	Low	Mod	Total	Low/Mod
# of Persons	0	0	0	0
LMI%:				39.52

Activity Locations

No Activity Locations found.

Other Funding Sources Budgeted - Detail

No Other Match Funding Sources Found

Other Funding Sources

No Other Funding Sources Found Total Other Funding Sources



Grantee Activity Number: Activity Title:

FHRI-DEP-BELMAR BOROUGH-UN-R3E FHRI DEP BELMAR BOROUGH UN R3E

Activitiy Category:

Rehabilitation/reconstruction of a public improvement

Project Number:

S01InfrastructureR3E

Projected Start Date:

06/01/2017

Benefit Type: Area Benefit (Census)

National Objective:

Urgent Need

Activity Status: Under Way **Project Title:** Infrastructure **Projected End Date:** 04/03/2021 **Completed Activity Actual End Date:**

Responsible Organization: Belmar Borough

Overall	Jul 1 thru Sep 30, 2020	To Date
Total Projected Budget from All Sources	N/A	\$4,312,612.86
Total Budget	\$54,306.12	\$4,312,612.86
Total Obligated	\$54,306.12	\$4,312,612.86
Total Funds Drawdown	\$0.00	\$3,392,224.92
Program Funds Drawdown	\$0.00	\$3,392,224.92
Program Income Drawdown	\$0.00	\$0.00
Program Income Received	\$0.00	\$0.00
Total Funds Expended	\$0.00	\$3,392,224.92
Belmar Borough	\$0.00	\$3,392,224.92
Most Impacted and Distressed Expended	\$0.00	\$3,392,224.92
Match Contributed	\$0.00	\$0.00

Activity Description:

This project consists of the installation of an underwater outfall, 60 inches in diameter that will alleviate private property flooding during the 25-year storm interval and reduce floodwater levels throughout the 100-year floodplain overall. The pipe will be constructed on Borough of Belmar property. This particular pipe and size were chosen as 60 inches is the largest diameter ductile iron pipe and it is a preferable material for this type of structure. The 60 inch outfall was the chosen alternative based on discussions with the New Jersey Department of Environmental Protection (NJDEP) regarding potential additional impacts on water quality, shellfish habitats, and public beach access that would have resulted from other alternatives. The proposed outfall has been designed to better manage Stormwater in advance of, and during, rain and storm events. The larger pipe will discharge floodwaters faster and more effectively than the existing pipe. An adjustable weir built into the proposed outfall structure in the lake will be capable of lowering the lake's water level, without the need for pumps, prior to a storm event. The lower lake level will provide additional rainwater storage, thus increasing the amount of rain and floodwaters required to flood adjacent roadways and properties. Two gates will be installed in a proposed structure on the beach in order to prevent ocean water from coming back into the lake during coastal flooding events. A flap valve, which is a one-way check valve, will be used to allow water to be discharged but will prevent water from entering from the ocean. In addition, a sluice gate capable of completely closing off the pipe will be installed to ensure that ocean water cannot come back into the lake even if the flap valve fails to operate properly.

Location Description:

Ocean Avenue and North Blvd, Belmar Borough, Monmouth County, New Jersey, 07719



Activity Progress Narrative:

Accomplishments Performance Measures

	This Report Period	Cumulative Actual Total / Expected
	Total	Total
# of Linear feet of Public	0	0/2614
# of Elevated Structures	0	0/0

Beneficiaries Performance Measures

	Benefi	Beneficiaries - Area Benefit Census		
	Low	Mod	Total	Low/Mod
# of Persons	0	0	0	0
LMI%:				36.81

Activity Locations

No Activity Locations found.

Other Funding Sources Budgeted - Detail

No Other Match Funding Sources Found

Other Funding Sources

No Other Funding Sources Found Total Other Funding Sources



Activity Title:

FHRI DEP LITTLE FERRY BOROUGH LMI R3E

Activitiy Category:	Activity Status
Rehabilitation/reconstruction of a public improvement	Completed
Project Number:	Project Title:
S01InfrastructureR3E	Infrastructure
Projected Start Date:	Projected End
06/02/2017	05/01/2020
Benefit Type: Area Benefit (Census)	Completed Act
National Objective:	Responsible O
Low/Mod	LITTLE FERRY B

Activity Status:
Completed
Project Title:
Infrastructure
Projected End Date:
05/01/2020
Completed Activity Actual End Date:

Organization:

BOROUGH

Overall	Jul 1 thru Sep 30, 2020	To Date
Total Projected Budget from All Sources	N/A	\$880,695.00
Total Budget	\$0.00	\$880,695.00
Total Obligated	\$0.00	\$880,695.00
Total Funds Drawdown	\$0.00	\$880,695.00
Program Funds Drawdown	\$0.00	\$880,695.00
Program Income Drawdown	\$0.00	\$0.00
Program Income Received	\$0.00	\$0.00
Total Funds Expended	\$0.00	\$880,695.00
LITTLE FERRY BOROUGH	\$0.00	\$880,695.00
Most Impacted and Distressed Expended	\$0.00	\$880,695.00
Match Contributed	\$0.00	\$0.00

Activity Description:

This project includes installation of a new self-cleaning mechanical rake over the existingLosen Slote storm water pump station bar screens. The contract will also include the installation of a conveyor belt for the disposal of debris removed from the pump station screens. Siteimprovements including, but not limited to, modifications of the existing bar screens, pumpstation electrical upgrades, bituminous pavement, concrete pads and site lighting are also included in the scope of work. This activity is utilizing the Upper Quartile Exception.

Location Description:

Near Mehrhof Road, Little Ferry, Bergen County, New Jersey, 07643

Activity Progress Narrative:

Elevated trash rake installed as an improvement to the Losen Slote Tide Gate. 35 feet of bulkhead was installed to reinforce the bank near the tide gate.

Accomplishments Performance Measures

	This Report Period	Cumulative Actual Total / Expected
	Total	Total
# of Linear feet of Public	35	35/144880



	Benefic	Beneficiaries - Area Benefit Census		
	Low	Mod	Total	Low/Mod
# of Persons	0	0	0	0
LMI%:				44.17

Activity Locations

No Activity Locations found.

Other Funding Sources Budgeted - Detail

No Other Match Funding Sources Found

Other Funding Sources No Other Funding Sources Found Total Other Funding Sources



Grantee Activity Number: Activity Title:

FHRI-DEP-LMI-R3E FLOOD HAZARD RISK INFRASTRUCTURE LMI R3E

Activitiy Category:

Rehabilitation/reconstruction of a public improvement

Project Number:

S01InfrastructureR3E

Projected Start Date:

06/01/2017

Benefit Type: Area Benefit (Census)

National Objective:

Low/Mod

Activity Status: Under Way Project Title: Infrastructure

Projected End Date:

09/29/2022

Completed Activity Actual End Date:

Responsible Organization:

NEW JERSEY DEPARTMENT OF ENVIRONMENTAL

Overall	Jul 1 thru Sep 30, 2020	To Date
Total Projected Budget from All Sources	N/A	\$181,622.67
Total Budget	(\$744,970.18)	\$181,622.67
Total Obligated	(\$744,970.18)	\$181,622.67
Total Funds Drawdown	\$0.00	\$173,769.47
Program Funds Drawdown	\$0.00	\$173,769.47
Program Income Drawdown	\$0.00	\$0.00
Program Income Received	\$0.00	\$0.00
Total Funds Expended	\$0.00	\$174,880.72
NEW JERSEY DEPARTMENT OF ENVIRONMENTAL	\$0.00	\$174,880.72
Most Impacted and Distressed Expended	\$0.00	\$174,880.72
Match Contributed	\$0.00	\$0.00

Activity Description:

New Jersey Department of Environmental Protection - NJDEP will use \$50 million in CDBG-DR funds for competitive grants to eligible local government entities for eligible flood hazard risk reduction and resiliency infrastructure measure improvements or projects.

Location Description:

Counties: Atlantic, Bergen, and Cape May.

Activity Progress Narrative:

Accomplishments Performance Measures

No Accomplishments Performance Measures



	Benefic	iaries - Area Be	nefit Census	
	Low	Mod	Total	Low/Mod
# of Persons	0	0	0	0
LMI%:				58.45

Activity Locations

No Activity Locations found.

Other Funding Sources Budgeted - Detail

No Other Match Funding Sources Found

Other Funding Sources

Area Benefit (Census) National Objective:

Urgent Need

No Other Funding Sources Found Total Other Funding Sources Amount

Project # / S01InfrastructureR4 / Infrastructure

Grantee Activity Number:ERB-EDA-UN-R4Activity Title:NJ ENERGY RESILIENCE BANK UN R4

Activitiy Category: Rehabilitation/reconstruction of public facilities Project Number: S01InfrastructureR4 Projected Start Date: 12/29/2016 Benefit Type: Activity Status: Completed Project Title: Infrastructure Projected End Date: 12/29/2018 Completed Activity Actual End Date:

Responsible Organization:

New Jersey Economic Development Authority

Overall	Jul 1 thru Sep 30, 2020	To Date
Total Projected Budget from All Sources	N/A	\$119,825.05
Total Budget	\$0.00	\$119,825.05
Total Obligated	\$0.00	\$119,825.05
Total Funds Drawdown	\$0.00	\$119,825.05
Program Funds Drawdown	\$0.00	\$119,825.05
Program Income Drawdown	\$0.00	\$0.00
Program Income Received	\$0.00	\$0.00
Total Funds Expended	\$0.00	\$119,825.05



New Jersey Economic Development Authority	\$0.00	\$119,825.05
Most Impacted and Distressed Expended	(\$1,561.03)	\$13,203.47
Match Contributed	\$0.00	\$0.00

Activity Description:

New Jersey Economic Development Agency will use \$200 million in CDBG-DR funds for grants to eligible applicants (initially water and wastewater treatment facilities will be prioritized), that will build energy resilience by ensuring the availability of a highly reliable power supply in the event that a large electrical grid fails (due to storm, or any other incapacitating event).

Location Description:

Counties: Bergen, Burlington, Camden, Essex, Gloucester, Hunterdon, Hudson, Middlesex, Mercer, Morris, Monmouth, Ocean, Somerset, Union and Warren.

Activity Progress Narrative:

Accomplishments Performance Measures

No Accomplishments Performance Measures

Beneficiaries Performance Measures

	Beneficia	aries - Area Bene	fit Census	
	Low	Mod	Total	Low/Mod
# of Persons	0	0	0	0
LMI%:				24.85

Activity Locations

No Activity Locations found.

Other Funding Sources Budgeted - Detail

No Other Match Funding Sources Found

Other Funding Sources No Other Funding Sources Found Total Other Funding Sources



Grantee Activity Number: Activity Title:

NFCS-Brick Twp-Debris Removal-UN-R4 NFCS Brick Twp Debris Removal UN R4

Activitiy Category:	Activity Status:
Debris removal	Completed
Project Number:	Project Title:
S01InfrastructureR4	Infrastructure
Projected Start Date:	Projected End Date:
12/29/2016	12/29/2018
Benefit Type: Area Benefit (Census)	Completed Activity Actual End Date:
National Objective:	Responsible Organization:
Urgent Need	BRICK TOWNSHIP

Overall	Jul 1 thru Sep 30, 2020	To Date
Total Projected Budget from All Sources	N/A	\$584,801.14
Total Budget	\$0.00	\$584,801.14
Total Obligated	\$0.00	\$584,801.14
Total Funds Drawdown	\$0.00	\$584,801.14
Program Funds Drawdown	\$0.00	\$584,801.14
Program Income Drawdown	\$0.00	\$0.00
Program Income Received	\$0.00	\$0.00
Total Funds Expended	\$0.00	\$584,801.14
BRICK TOWNSHIP	\$0.00	\$584,801.14
Most Impacted and Distressed Expended	\$0.00	\$584,801.14
Match Contributed	\$0.00	\$0.00

Activity Description:

This Program will provide critical funding support to Local Governments and Public-School Districts in the nine most impacted counties (Atlantic, Bergen, Cape May, Essex, Hudson, Middlesex, Monmouth, Ocean, and Union) that lack resources to provide some, or all, of the FEMA Public Assistance (PA) program required non-federal match (10 percent) using US Department of Housing and Urban Development (HUD) Community Development Block Grant Disaster Recovery (CDBG-DR) funds. These funds are Limited to Category A (Debris Removal) and Category B (Public Services) obligated projects.

Location Description:

Brick Township, Ocean County, New Jersey, 08723

Activity Progress Narrative:

Final metrics reported. Closeout pending.

Accomplishments Performance Measures

	This Report Period	Cumulative Actual Total / Expected
	Total	Total
# of Properties	0	0/0



	Benefici	Beneficiaries - Area Benefit Census		
	Low	Mod	Total	Low/Mod
# of Persons	0	0	0	0
LMI%:				32.65

Activity Locations

No Activity Locations found.

Other Funding Sources Budgeted - Detail

No Other Match Funding Sources Found

Other Funding Sources

No Other Funding Sources Found Total Other Funding Sources



Activity Title:

NFCS Essex County Debris Removal LMI R4

Activitiy Category:	Activity Status:
Debris removal	Completed
Project Number:	Project Title:
S01InfrastructureR4	Infrastructure
Projected Start Date:	Projected End Date:
12/29/2016	12/29/2018
Benefit Type: Area Benefit (Census)	Completed Activity Actual End Date:
National Objective:	Responsible Organization:
Low/Mod	ESSEX COUNTY

Overall	Jul 1 thru Sep 30, 2020	To Date
Total Projected Budget from All Sources	N/A	\$173,856.53
Total Budget	\$0.00	\$173,856.53
Total Obligated	\$0.00	\$173,856.53
Total Funds Drawdown	\$0.00	\$173,856.53
Program Funds Drawdown	\$0.00	\$173,856.53
Program Income Drawdown	\$0.00	\$0.00
Program Income Received	\$0.00	\$0.00
Total Funds Expended	\$0.00	\$173,856.53
ESSEX COUNTY	\$0.00	\$173,856.53
Most Impacted and Distressed Expended	\$0.00	\$173,856.53
Match Contributed	\$0.00	\$0.00

Activity Description:

This Program will provide critical funding support to Local Governments and Public-School Districts in the nine most impacted counties (Atlantic, Bergen, Cape May, Essex, Hudson, Middlesex, Monmouth, Ocean, and Union) that lack resources to provide some, or all, of the FEMA Public Assistance (PA) program required non-federal match (10 percent) using US Department of Housing and Urban Development (HUD) Community Development Block Grant Disaster Recovery (CDBG-DR) funds. These funds are Limited to Category A (Debris Removal) and Category B (Public Services) obligated projects. This project is utilizing the upper quartile data for census tracts.

Location Description:

Essex County, New Jersey

Activity Progress Narrative:

Sub-recipient Agreement expired on March 28, 2020. Municipality declined term extension amendment. All metrics reported. Closeout pending.



Accomplishments Performance Measures

No Accomplishments Performance Measures

Beneficiaries Performance Measures

	Benefic	iaries - Area Ber	nefit Census	
	Low	Mod	Total	Low/Mod
# of Persons	0	0	0	0
LMI%:				44.87

Activity Locations

No Activity Locations found.

Other Funding Sources Budgeted - Detail

No Other Match Funding Sources Found

Other Funding Sources

No Other Funding Sources Found Total Other Funding Sources



Activity Title:

NFCS Long Branch City Debris Removal LMI R4

Activitiy Category:	Activity Status:
Debris removal	Completed
Project Number:	Project Title:
S01InfrastructureR4	Infrastructure
Projected Start Date:	Projected End Date:
12/29/2016	12/29/2018
Benefit Type: Area Benefit (Census)	Completed Activity Actual End Date:
National Objective:	Responsible Organization:
Low/Mod	Long Branch City

Overall	Jul 1 thru Sep 30, 2020	To Date
Total Projected Budget from All Sources	N/A	\$237,258.92
Total Budget	\$0.00	\$237,258.92
Total Obligated	\$0.00	\$237,258.92
Total Funds Drawdown	\$0.00	\$237,258.92
Program Funds Drawdown	\$0.00	\$237,258.92
Program Income Drawdown	\$0.00	\$0.00
Program Income Received	\$0.00	\$0.00
Total Funds Expended	\$0.00	\$237,258.92
Long Branch City	\$0.00	\$237,258.92
Most Impacted and Distressed Expended	\$0.00	\$237,258.92
Match Contributed	\$0.00	\$0.00

Activity Description:

This Program will provide critical funding support to Local Governments and Public-School Districts in the nine most impacted counties (Atlantic, Bergen, Cape May, Essex, Hudson, Middlesex, Monmouth, Ocean, and Union) that lack resources to provide some, or all, of the FEMA Public Assistance (PA) program required non-federal match (10 percent) using US Department of Housing and Urban Development (HUD) Community Development Block Grant Disaster Recovery (CDBG-DR) funds. These funds are Limited to Category A (Debris Removal) and Category B (Public Services) obligated projects.

Location Description:

Long Branch City, Monmouth County, New Jersey, 07740

Activity Progress Narrative:

Final metric reported. Closeout pending.



Accomplishments Performance Measures		
	This Report Period	Cumulative Actual Total / Expected
	Total	Total
# of Properties	0	0/0

	Benefic	iaries - Area Ben	efit Census	
	Low	Mod	Total	Low/Mod
# of Persons	0	0	0	0
LMI%:				54.81

Activity Locations

No Activity Locations found.

Other Funding Sources Budgeted - Detail

No Other Match Funding Sources Found

Other Funding Sources

No Other Funding Sources Found Total Other Funding Sources



WATER-DEP-UN-R4

WATER DEP UN R4

Activitiy Category:

Rehabilitation/reconstruction of a public improvement

Project Number:

S01InfrastructureR4 Projected Start Date: 12/29/2016

Benefit Type: Area Benefit (Census)

National Objective:

Low/Mod

Activity Status: Completed Project Title: Infrastructure Projected End Date: 09/30/2022 Completed Activity Actual End Date:

Responsible Organization:

NEW JERSEY DEPARTMENT OF ENVIRONMENTAL

Overall	Jul 1 thru Sep 30, 2020	To Date
Total Projected Budget from All Sources	N/A	\$406,613.39
Total Budget	\$0.00	\$406,613.39
Total Obligated	\$0.00	\$406,613.39
Total Funds Drawdown	\$0.00	\$406,613.39
Program Funds Drawdown	\$0.00	\$406,613.39
Program Income Drawdown	\$0.00	\$0.00
Program Income Received	\$0.00	\$0.00
Total Funds Expended	\$0.00	\$406,613.39
NEW JERSEY DEPARTMENT OF ENVIRONMENTAL	\$0.00	\$406,613.39
Most Impacted and Distressed Expended	(\$5,971.42)	\$208,378.81
Match Contributed	\$0.00	\$0.00

Activity Description:

Using Community Development Block Grant-Disaster Recovery (CDBG-DR) funds, the New Jersey Department of Environmental Protection (NJDEP) will use funds to cover the 20% required non-federal match for the EPA program to complete the repair and restoration of wastewater treatment systems and water supply systems, as well as increasing the resiliency and durability of the these systems to help mitigate future risk and loss.

Location Description:

Counties: Atlantic, Passaic, Essex, and Hudson.

Activity Progress Narrative:

Accomplishments Performance Measures

	This Report Period Cumulative Actual Tot	
	Total	Total
# of Linear miles of Public	0	0/0



	Beneficia	Beneficiaries - Area Benefit Census		
	Low	Mod	Total	Low/Mod
# of Persons	0	0	0	0
LMI%:				59.4

Activity Locations

No Activity Locations found.

Other Funding Sources Budgeted - Detail

No Other Match Funding Sources Found

Other Funding Sources No Other Funding Sources Found Total Other Funding Sources Amount

Project # / S01InfrastructureR5E / Infrastructure

Grantee Activity Number:	ACRP-DCA-LMI-R5E
Activity Title:	ATLANTIC CITY RESILIENCE PROGRAM LMI R5E

Activitiy Category: Rehabilitation/reconstruction of public facilities

Project Number:

S01InfrastructureR5E Projected Start Date:

06/25/2017

Benefit Type: Area Benefit (Census)

National Objective: Low/Mod

Activity Status: Under Way Project Title: Infrastructure Projected End Date:

09/29/2022 Completed Activity Actual End Date:

Responsible Organization: New Jersey Department of Community Affairs

Overall

Total Projected Budget from All Sources Total Budget Total Obligated Total Funds Drawdown Program Funds Drawdown Program Income Drawdown

Jul 1 thru Sep 30, 2020

N/A \$0.00 \$25,002.00 \$25,002.00 \$0.00 To Date

\$5,975,576.24 \$5,975,576.24 \$15,760,000.00 \$48,971.00 \$48,971.00 \$0.00



Program Income Received	\$0.00	\$0.00
Total Funds Expended	\$25,002.00	\$48,971.00
New Jersey Department of Community Affairs	\$25,002.00	\$48,971.00
Most Impacted and Distressed Expended	\$25,002.00	\$48,971.00
Match Contributed	\$0.00	\$0.00

Activity Description:

Projects will include the repair, replacement, introductions of bulkheads, and inspection of valves. As well as public building dry floodproofing, that will include installation of temporary steel flood walls at each door will mitigate flood damage from future storm events. And traffic signals in 27 locations throughout the City (including Ducktown, Chelsea, and the Inlet) need to be replaced due to damage sustained from Sandy.

Location Description:

Atlantic City, New Jersey

Activity Progress Narrative:

The Atlantic City Resilience Program is underway. Environmental Reviews are nearly complete for all projects. Professional service contracts have been awarded for various projects and planning tasks are in process. Activity delivery charges in the amount of \$25,002.00 were expended for SIROMS support.

Accomplishments Performance Measures

	This Report Period	Cumulative Actual Total / Expected
	Total	Total
# of Elevated Structures	0	0/6

Beneficiaries Performance Measures

No Beneficiaries Performance Measures found.

Activity Locations

No Activity Locations found.

Other Funding Sources Budgeted - Detail

No Other Match Funding Sources Found

Other Funding Sources No Other Funding Sources Found Total Other Funding Sources



ACRP-DCA-UN-Chelsea-Ducktown Bulkheads-R5E

Activity Title:

ACRP DCA UN Chelsea Ducktown Bulkheads R5E

Activitiy Category:	Activity Status:
Rehabilitation/reconstruction of public facilities	Under Way
Project Number:	Project Title:
S01InfrastructureR5E	Infrastructure
Projected Start Date:	Projected End Date:
06/25/2017	09/29/2022
Benefit Type: Area Benefit (Census)	Completed Activity Actual End Date:
National Objective:	Responsible Organization:
Urgent Need	New Jersey Department of Community Affairs

Overall	Jul 1 thru Sep 30, 2020	To Date
Total Projected Budget from All Sources	N/A	\$5,332,884.44
Total Budget	\$0.00	\$5,332,884.44
Total Obligated	\$0.00	\$3,940,000.00
Total Funds Drawdown	\$6,251.00	\$12,244.00
Program Funds Drawdown	\$6,251.00	\$12,244.00
Program Income Drawdown	\$0.00	\$0.00
Program Income Received	\$0.00	\$0.00
Total Funds Expended	\$6,251.00	\$12,244.00
New Jersey Department of Community Affairs	\$6,251.00	\$12,244.00
Most Impacted and Distressed Expended	\$6,251.00	\$12,244.00
Match Contributed	\$0.00	\$0.00

Activity Description:

Projects will include the repair, replacement, introductions of bulkheads, and inspection of valves.

Location Description:

Atlantic City, New Jersey

Activity Progress Narrative:

Activity delivery charges in the amount of \$6,251.00 were expended for SIROMS support.

Accomplishments Performance Measures

	This Report Period	Cumulative Actual Total / Expected
	Total	Total
# of public facilities	0	0/1
# of Non-business	0	0/1



No Beneficiaries Performance Measures found.

Activity Locations

No Activity Locations found.

Other Funding Sources Budgeted - Detail

No Other Match Funding Sources Found

Other Funding Sources No Other Funding Sources Found Total Other Funding Sources



Grantee Activity Number: Activity Title:

DWW-PVWC-DEP-UN-R5E DWW PVWC DRINKING WATER UN R5E

Activity Status:

Activitiy Category:

Construction/reconstruction of water/sewer lines or systems

Project Number:

S01InfrastructureR5E

Projected Start Date:

06/25/2017

Benefit Type: Area Benefit (Census)

National Objective:

Urgent Need

Program Income Account: DEP DWW - PI Account

Under Way
Project Title:
Infrastructure
Projected End Date:
06/22/2022
Completed Activity Actual End Date:

Responsible Organization:

NEW JERSEY DEPARTMENT OF ENVIRONMENTAL

Overall	Jul 1 thru Sep 30, 2020	To Date
Total Projected Budget from All Sources	N/A	\$31,293,587.84
Total Budget	\$0.00	\$31,293,587.84
Total Obligated	\$0.00	\$28,399,055.94
Total Funds Drawdown	\$2,227,822.96	\$21,017,577.84
Program Funds Drawdown	\$2,227,822.96	\$21,017,577.84
Program Income Drawdown	\$0.00	\$0.00
Program Income Received	\$0.00	\$0.00
Total Funds Expended	\$2,227,822.96	\$21,017,577.84
NEW JERSEY DEPARTMENT OF ENVIRONMENTAL	\$2,227,822.96	\$21,017,577.84
Most Impacted and Distressed Expended	\$717,358.99	\$6,767,660.06
Match Contributed	\$0.00	\$0.00

Ancillary Activities

Responsible Organization	Activity Type	Project #	Grantee Activity #	Activity Title	Program Income Account
NEW JERSEY DEPARTMENT OF ENVIRONMENTAL PROTECTION	Construction/reconstruct ion of water/sewer lines or systems	S01InfrastructureR4	DWW-PVWC-DEP-UN- R4	DWW PVWC DRINKING WATER UN R4	DEP DWW - PI Account
NEW JERSEY DEPARTMENT OF ENVIRONMENTAL PROTECTION	Rehabilitation/reconstru ction of a public improvement	S01InfrastructureR3	WATER-DEP-UN-R3	WATER DEP UN R3	General Account
NEW JERSEY DEPARTMENT OF ENVIRONMENTAL PROTECTION	Rehabilitation/reconstru ction of a public improvement	S01InfrastructureR4	WATER-DEP-UN-R4	WATER DEP UN R4	General Account

Activity Description:

Using Community Development Block Grant-Disaster Recovery (CDBG-DR) funds, the New Jersey Department of Environmental Protection (NJDEP) will use funds to cover the 20% required non-federal match for the EPA program to complete the repair and restoration of wastewater treatment systems and water supply systems, as well as increasing the resiliency and durability of the these systems to help mitigate future risk and loss.

Location Description:



Counties: Passaic, Bergen, Essex, Hudson and Morris.

Activity Progress Narrative:

A summary of the ongoing work during this quarter is as follows. First phase (Wall 1) and the 2nd phase (Wall 2) of the installation of the soil nails is complete. All micropiles for the generator building and fuel oil tank pad are installed. 98% of the panels (152 total need to be installed) for the MSE wall are installed. Oil fuel tank pad is complete and fuel tanks are installed. Installation of the Day fuel tank lines is now complete. Generator building- all concrete work for the generator building is complete and the brick veneer work is complete. Roofing is completed. Installation of the sound acoustical panels is complete. Generators are set in place and the generators exhaust to the roof is complete. HVAC generators louvers are installed and installation of the sound attentuators and connections to the generators is now completed. Installation of electrical and fire alarm system conduits and wiring and lighting fixtures in progress. Containment fuel line pipes at the fuel tank is completed. Switchgear- both are installed and have temporary power. The electrical ductbank section inside the existing switchgear up to transformers was completed. Pilasters' footings are completed. The installation of concrete gutter at the MSE wall was completed. Most of the pump station internal communication conduits are installed. Additional work continues on the stormwater system (filter vault installed, drainpipe at Generator Building south end completed, drainpipe at Generator Building north end is in progress). Reimbursement for construction in the amount of \$2,227,822.96 was made this quarter.

Accomplishments Performance Measures

	This Report Period	Cumulative Actual Total / Expected
	Total	Total
# of public facilities	0	0/1
# of Linear feet of Public	0	0/1

Beneficiaries Performance Measures

	Beneficia	Beneficiaries - Area Benefit Census			
	Low	Mod	Total	Low/Mod	
# of Persons	0	0	0	0	
LMI%:				37.63	

Activity Locations

No Activity Locations found.

Other Funding Sources Budgeted - Detail

No Other Match Funding Sources Found

Other Funding Sources	Amount
Anticipated Program Income	\$2,894,531.90
Total Other Funding Sources	\$2,894,531.90



ERB-EDA-LMI-R5E

NJ ENERGY RESILIENCE BANK LMI R5E

Activitiy Category:

Rehabilitation/reconstruction of public facilities

Project Number:

S01InfrastructureR5E

Projected Start Date:

06/26/2017

Benefit Type: Area Benefit (Census)

National Objective:

Low/Mod

Activity Status: Under Way Project Title: Infrastructure Projected End Date: 09/30/2022 Completed Activity Actual End Date:

Responsible Organization:

New Jersey Economic Development Authority

Overall	Jul 1 thru Sep 30, 2020	To Date
Total Projected Budget from All Sources	N/A	\$3,778,090.04
Total Budget	\$0.00	\$3,778,090.04
Total Obligated	\$0.00	\$3,778,090.04
Total Funds Drawdown	\$12,181.54	\$31,051.71
Program Funds Drawdown	\$12,181.54	\$31,051.71
Program Income Drawdown	\$0.00	\$0.00
Program Income Received	\$0.00	\$0.00
Total Funds Expended	\$13,918.23	\$32,788.40
New Jersey Economic Development Authority	\$13,918.23	\$32,788.40
Most Impacted and Distressed Expended	\$1,287.81	\$3,612.94
Match Contributed	\$0.00	\$0.00

Activity Description:

New Jersey Economic Development Agency will use \$200 million in CDBG-DR funds for grants to eligible applicants (initially water and wastewater treatment facilities will be prioritized), that will build energy resilience by ensuring the availability of a highly reliable power supply in the event that a large electrical grid fails (due to storm, or any other incapacitating event).

Location Description:

Counties: Bergen, Burlington, Camden, Essex, Gloucester, Hudson, Hunterdon, Mercer, Middlesex, Monmouth, Ocean, Somerset, Union and Warren.

Activity Progress Narrative:

The expenditure of \$13,918.23 is in support of LMI projects. Through the current quarter, 2 LMI projects have received their AUGF, one of which has executed their Subrecipient Agreement.

Accomplishments Performance Measures

No Accomplishments Performance Measures



	Benefic	Beneficiaries - Area Benefit Census		
	Low	Mod	Total	Low/Mod
# of Persons	0	0	0	0
LMI%:				66.55

Activity Locations

No Activity Locations found.

Other Funding Sources Budgeted - Detail

No Other Match Funding Sources Found

Other Funding Sources

No Other Funding Sources Found Total Other Funding Sources



ERB-EDA-RLF-PI-R5E ERB EDA RLF PI R5E

Activity Status:

Under Way

Project Title:

Projected End Date:

Responsible Organization:

Completed Activity Actual End Date:

New Jersey Economic Development Authority

Infrastructure

09/30/2022

Activitiy Category:

Planning

Project Number:

S01InfrastructureR5E

Projected Start Date:

06/26/2017

Benefit Type:

Direct Benefit (Households) National Objective:

N/A

Program Income Account:

Special Revolving Loan Fund		
Overall	Jul 1 thru Sep 30, 2020	To Date
Total Projected Budget from All Sources	N/A	\$2,816,837.00
Total Budget	\$0.00	\$2,816,837.00
Total Obligated	\$0.00	\$0.00
Total Funds Drawdown	\$0.00	\$0.00
Program Funds Drawdown	\$0.00	\$0.00
Program Income Drawdown	\$0.00	\$0.00
Program Income Received	\$51,992.20	\$51,992.20
Total Funds Expended	\$0.00	\$0.00
New Jersey Economic Development Authority	\$0.00	\$0.00
Most Impacted and Distressed Expended	\$0.00	\$0.00
Match Contributed	\$0.00	\$0.00

Activity Description:

New Jersey Economic Development Agency will use \$200 million in CDBG-DR funds for grants to eligible applicants (initially water and wastewater treatment facilities will be prioritized), that will build energy resilience by ensuring the availability of a highly reliable power supply in the event that a large electrical grid fails (due to storm, or any other incapacitating event).

Location Description:

Counties: Atlantic, Bergen, Cape May, Essex, Hudson, Monmouth, Ocean, and Union.

Activity Progress Narrative:

The Energy Resilience Bank (ERB) Program receives Program Income through loan principal and interest payments and loan recoveries. Program Income is reverted to the New Jersey Department of Community Affairs. A Revolving Loan Fund (RLF) was created for the ERB Program which will wall off program income for future use. The RLF receipted \$51,992.20 of Program Income this quarter.

Accomplishments Performance Measures

No Accomplishments Performance Measures



	This Report Period			Cumulative	Cumulative Actual Total / Expected			
	Low	Mod	Total	Low	Mod	Total	Low/Mod	
# of Households	0	0	0	0/0	0/0	0/0	0	

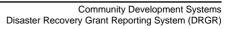
Activity Locations

No Activity Locations found.

Other Funding Sources Budgeted - Detail

No Other Match Funding Sources Found

Other Funding Sources	Amount
Anticipated Program Income	\$2,816,837.00
Total Other Funding Sources	\$2,816,837.00





ERB-EDA-UN-R5E

Grantee Activity Number: Activity Title:

NJ ENERGY RESILIENCE BANK UN R5E

Activitiy Category:

Rehabilitation/reconstruction of public facilities

Project Number:

S01InfrastructureR5E

Projected Start Date:

06/26/2017

Benefit Type: Area Benefit (Census)

National Objective:

Urgent Need

Activity Status: Under Way **Project Title:** Infrastructure **Projected End Date:** 09/30/2022 **Completed Activity Actual End Date:**

Responsible Organization:

New Jersey Economic Development Authority

Overall	Jul 1 thru Sep 30, 2020	To Date
Total Projected Budget from All Sources	N/A	\$1,605,106.60
Total Budget	\$0.00	\$1,605,106.60
Total Obligated	\$0.00	\$1,605,106.60
Total Funds Drawdown	\$0.00	\$137,445.11
Program Funds Drawdown	\$0.00	\$137,445.11
Program Income Drawdown	\$0.00	\$0.00
Program Income Received	\$0.00	\$0.00
Total Funds Expended	\$0.00	\$137,445.11
New Jersey Economic Development Authority	\$0.00	\$137,445.11
Most Impacted and Distressed Expended	(\$13,322.66)	\$3,612.94
Match Contributed	\$0.00	\$0.00

Activity Description:

New Jersey Economic Development Agency will use \$200 million in CDBG-DR funds for grants to eligible applicants (initially water and wastewater treatment facilities will be prioritized), that will build energy resilience by ensuring the availability of a highly reliable power supply in the event that a large electrical grid fails (due to storm, or any other incapacitating event).

Location Description:

Counties: Bergen, Burlington, Camden, Essex, Gloucester, Hunterdon, Hudson, Middlesex, Mercer, Morris, Monmouth, Ocean, Somerset, Union and Warren.

Activity Progress Narrative:

Accomplishments Performance Measures

No Accomplishments Performance Measures



	Benefici	Beneficiaries - Area Benefit Census		
	Low	Mod	Total	Low/Mod
# of Persons	0	0	0	0
LMI%:				24.85

Activity Locations

No Activity Locations found.

Other Funding Sources Budgeted - Detail

No Other Match Funding Sources Found

Other Funding Sources

No Other Funding Sources Found Total Other Funding Sources



Grantee Activity Number: Activity Title:

FEMA MATCH-OMB-LMI-R5E FEMA MATCH OMB LMI R5E

Activitiy Category:
Public services

Project Number: S01InfrastructureR5E Projected Start Date: 06/26/2017 Benefit Type:

Area Benefit (Census)

National Objective: Low/Mod

Activity Status:

Under Way **Project Title:** Infrastructure **Projected End Date:** 09/30/2022 **Completed Activity Actual End Date:**

Responsible Organization:

Department of Treasury

Overall	Jul 1 thru Sep 30, 2020	To Date
Total Projected Budget from All Sources	N/A	\$1,570,396.89
Total Budget	\$0.00	\$1,570,396.89
Total Obligated	\$0.00	\$1,570,396.89
Total Funds Drawdown	\$1,029.39	\$8,795.26
Program Funds Drawdown	\$1,029.39	\$8,795.26
Program Income Drawdown	\$0.00	\$0.00
Program Income Received	\$0.00	\$0.00
Total Funds Expended	\$1,029.39	\$8,795.26
Department of Treasury	\$1,029.39	\$8,795.26
Most Impacted and Distressed Expended	\$1,029.39	\$8,795.26
Match Contributed	\$0.00	\$0.00

Ancillary Activities

Activity Type	Project #	Grantee Activity #	Activity Title	Program Income Account
Public services	S01InfrastructureR3			General Account
Public services	S01InfrastructureR4		FEMA MATCH OMB LMI R4	General Account
	Public services	Public services S01InfrastructureR3	Activity Type Project # Public services S01InfrastructureR3 FEMA MATCH-OMB- LMI-R3 Public services S01InfrastructureR4 FEMA MATCH-OMB- LMI-R3	Public services S01InfrastructureR3 FEMA MATCH-OMB- LMI-R3 FEMA MATCH OMB LMI-R3 Public services S01InfrastructureR4 FEMA MATCH-OMB- FEMA MATCH OMB FEMA MATCH OMB

Activity Description:

This program will provide critical funding support to eligible applicants (State agencies and local government entities) for some, or all, of the FEMA required non-federal match for FEMA eligible and funded programs (FEMA Public Assistance (PA) and other FEMA funded recovery programs). Eligible activities provide a public service to the communities affected by Superstorm Sandy; the match provides funding for an unmet need based on cost share. The managerial functions of the program, from reviewing eligibility, requesting funds, and communicating with applicants and the subrecipient are covered under this code.

Location Description:

Counties: Atlantic, Bergen, Cape May, Essex, Hudson, Middlesex, Monmouth, Ocean, and Union.

Activity Progress Narrative:



Expenditures in the amount of \$1,029.39 were for program delivery expenses.

Accomplishments Performance Measures

	This Report Period	Cumulative Actual Total / Expected
	Total	Total
# of Non-business	1	3/5

Beneficiaries Performance Measures

	Benefic	Beneficiaries - Area Benefit Census		
	Low	Mod	Total	Low/Mod
# of Persons	0	0	0	0
LMI%:				54.45

Activity Locations

No Activity Locations found.

Other Funding Sources Budgeted - Detail

No Other Match Funding Sources Found

Other Funding Sources

No Other Funding Sources Found Total Other Funding Sources



Grantee Activity Number: Activity Title:

FEMA MATCH-OMB-UN-R5E FEMA MATCH OMB UN R5E

Activitiy Category: Public services

Project Number: S01InfrastructureR5E Projected Start Date: 06/26/2017 Benefit Type: Area Benefit (Census)

National Objective:

Urgent Need

Activity Status:

Under Way **Project Title:** Infrastructure **Projected End Date:** 09/30/2022

Completed Activity Actual End Date:

Responsible Organization:

Department of Treasury

Overall	Jul 1 thru Sep 30, 2020	To Date
Total Projected Budget from All Sources	N/A	\$4,551,339.13
Total Budget	\$0.00	\$4,551,339.13
Total Obligated	\$0.00	\$4,551,339.13
Total Funds Drawdown	\$9,264.38	\$591,377.77
Program Funds Drawdown	\$9,264.38	\$591,377.77
Program Income Drawdown	\$0.00	\$0.00
Program Income Received	\$0.00	\$0.00
Total Funds Expended	\$9,264.38	\$591,377.77
Department of Treasury	\$9,264.38	\$591,377.77
Most Impacted and Distressed Expended	\$9,264.38	\$591,377.77
Match Contributed	\$0.00	\$0.00

Ancillary Activities

Responsible Organization	Activity Type	Project #	Grantee Activity #	Activity Title	Program Income Account	
Department of Treasury	Public services	S01InfrastructureR1	FEMA MATCH-OMB- R1-PA-UN	FEMA PUBLIC ASST UN COSTS R1	General Account	
Department of Treasury	Public services	S01InfrastructureR2	FEMA MATCH-OMB- R2-PA-UN	FEMA PUBLIC ASST COSTS UN R2	General Account	
Department of Treasury	Public services	S01InfrastructureR1	FEMA MATCH-OMB- UN-R1	FEMA MATCH OMB UN R1	General Account	
Department of Treasury	Public services	S01InfrastructureR2	FEMA MATCH-OMB- UN-R2	FEMA MATCH OMB UN R2	General Account	
Department of Treasury	Public services	S01InfrastructureR3	FEMA MATCH-OMB- UN-R3	FEMA MATCH OMB UN R3	General Account	
Department of Treasury	Public services	S01InfrastructureR4	FEMA MATCH-OMB- UN-R4	FEMA MATCH OMB UN R4	General Account	

Activity Description:

This program will provide critical funding support to eligible applicants (State agencies and local government entities) for some, or all, of the FEMA required non-federal match for FEMA eligible and funded programs (FEMA Public Assistance (PA) and other FEMA funded recovery programs). Eligible activities provide a public service to the communities affected by Superstorm Sandy; the match provides funding for an unmet need based on cost share. The managerial functions of the program, from reviewing eligibility, requesting funds, and communicating with applicants and the subrecipient are covered under this code.



Location Description:

Counties: Atlantic, Bergen, Cape May, Essex, Hudson, Middlesex, Monmouth, Ocean, and Union.

Activity Progress Narrative:

Expenditure in the amount of \$9,264.38 were for personnel costs.

Accomplishments Performance Measures

	This Report Period	Cumulative Actual Total / Expected		
	Total	Total		
# of Non-business	1	12/10		

Beneficiaries Performance Measures

	Beneficiaries - Area Benefit Census			
	Low	Mod	Total	Low/Mod
# of Persons	0	0	0	0
LMI%:				36.3

Activity Locations

No Activity Locations found.

Other Funding Sources Budgeted - Detail

No Other Match Funding Sources Found

Other Funding Sources No Other Funding Sources Found Total Other Funding Sources





FHA-DOT-LMI-R5E FHA DOT FEDERAL HIGHWAY ADMINISTRATION LMI R5E

Activitiy Category:

Construction/reconstruction of streets

Project Number:

S01InfrastructureR5E

Projected Start Date:

06/26/2017

Benefit Type: Area Benefit (Census)

National Objective:

Low/Mod

Activity Status: Under Way Project Title: Infrastructure Projected End Date: 09/30/2022

Completed Activity Actual End Date:

Responsible Organization:

New Jersey Department of Transportation

Overall	Jul 1 thru Sep 30, 2020	To Date
Total Projected Budget from All Sources	N/A	\$730,252.99
Total Budget	\$0.00	\$730,252.99
Total Obligated	\$0.00	\$730,252.99
Total Funds Drawdown	\$0.00	\$30,158.87
Program Funds Drawdown	\$0.00	\$30,158.87
Program Income Drawdown	\$0.00	\$0.00
Program Income Received	\$0.00	\$0.00
Total Funds Expended	\$0.00	\$46,902.35
New Jersey Department of Transportation	\$0.00	\$46,902.35
Most Impacted and Distressed Expended	\$0.00	\$46,902.35
Match Contributed	\$0.00	\$0.00

Ancillary Activities

Responsible Organization	Activity Type	Project #	Grantee Activity #	Activity Title	Program Income Account
New Jersey Department of Transportation	Construction/reconstruct ion of streets	S01InfrastructureR3	FHA-DOT-LMI-R3	FHA DOT FEDERAL HIGHWAY ADMINISTRATION LMI R3	General Account
New Jersey Department of Transportation	Construction/reconstruct ion of streets	S01InfrastructureR4	FHA-DOT-LMI-R4	FHA DOT FEDERAL HIGHWAY ADMINISTRATION LMI R4	General Account

Activity Description:

This program will provide critical funding support for the NJ Department Of Transportation's (NJDOT) non-federal match portion (20%) of route 35 rehabilitation and reconstruction efforts. The Federal Highway Administration (FHWA) will fund the 80% of the route 35 project through sandy supplemental funding.

Location Description:

Rounte 35 in Seaside Heights and Seaside Park, Ocean County, New Jersey.



Activity Progress Narrative:

Accomplishments Performance Measures

	This Report Period	Cumulative Actual Total / Expected		
	Total	Total		
# of Linear feet of Public	0	42240/42240		

Beneficiaries Performance Measures

	Benefici	Beneficiaries - Area Benefit Census			
	Low	Mod	Total	Low/Mod	
# of Persons	0	0	0	0	
LMI%:				52.83	

Activity Locations

No Activity Locations found.

Other Funding Sources Budgeted - Detail

No Other Match Funding Sources Found

Other Funding Sources No Other Funding Sources Found Total Other Funding Sources



FHRA-DEP-UN-R5E

FLOOD HAZARD RISK ACQUISITION UN R5E

Activitiy Category:

Acquisition - buyout of residential properties

Project Number:

S01InfrastructureR5E **Projected Start Date:** 06/25/2017

Benefit Type:

Area Benefit (Census)

National Objective: Urgent Need

Activity Status: Under Way **Project Title:** Infrastructure **Projected End Date:** 09/29/2022 **Completed Activity Actual End Date:**

Responsible Organization:

NEW JERSEY DEPARTMENT OF ENVIRONMENTAL

Overall	Jul 1 thru Sep 30, 2020	To Date
Total Projected Budget from All Sources	N/A	\$29,181,185.94
Total Budget	(\$690,664.06)	\$29,181,185.94
Total Obligated	(\$690,664.06)	\$29,181,185.94
Total Funds Drawdown	\$0.00	\$0.00
Program Funds Drawdown	\$0.00	\$0.00
Program Income Drawdown	\$0.00	\$0.00
Program Income Received	\$0.00	\$0.00
Total Funds Expended	\$0.00	\$0.00
NEW JERSEY DEPARTMENT OF ENVIRONMENTAL	\$0.00	\$0.00
Most Impacted and Distressed Expended	\$0.00	\$0.00
Match Contributed	\$0.00	\$0.00

Activity Description:

New Jersey Department of Environmental Protection NJDEP will use \$50 million in CDBG-DR funds for an easement acquisition program to support Army Corps efforts to implement flood risk reduction measures.

Location Description:

Counties: Ocean and Salem.

Activity Progress Narrative:

Accomplishments Performance Measures

No Accomplishments Performance Measures



Beneficiaries Performance Measures

	Benefici	Beneficiaries - Area Benefit Census		
	Low	Mod	Total	Low/Mod
# of Persons	0	0	0	0
LMI%:				39.52

Activity Locations

No Activity Locations found.

Other Funding Sources Budgeted - Detail

No Other Match Funding Sources Found

Other Funding Sources

No Other Funding Sources Found Total Other Funding Sources



FHRI-DEP-LMI-R5E FLOOD HAZARD RISK INFRASTRUCTURE LMI R5E

Activitiy Category:

Rehabilitation/reconstruction of a public improvement

Project Number:

S01InfrastructureR5E

Projected Start Date:

06/26/2017

Benefit Type: Area Benefit (Census)

National Objective:

Low/Mod

Activity Status: Under Way Project Title: Infrastructure

Projected End Date: 09/30/2022

Completed Activity Actual End Date:

Responsible Organization:

NEW JERSEY DEPARTMENT OF ENVIRONMENTAL

Oregan		To Data
Overall	Jul 1 thru Sep 30, 2020	To Date
Total Projected Budget from All Sources	N/A	\$3,630,490.26
Total Budget	\$0.00	\$3,630,490.26
Total Obligated	\$0.00	\$3,630,490.26
Total Funds Drawdown	\$108,735.05	\$1,508,194.45
Program Funds Drawdown	\$108,735.05	\$1,508,194.45
Program Income Drawdown	\$0.00	\$0.00
Program Income Received	\$0.00	\$0.00
Total Funds Expended	\$165,588.35	\$1,594,134.00
NEW JERSEY DEPARTMENT OF ENVIRONMENTAL	\$165,588.35	\$1,594,134.00
Most Impacted and Distressed Expended	\$165,588.35	\$1,594,134.00
Match Contributed	\$0.00	\$0.00

Activity Description:

New Jersey Department of Environmental Protection - NJDEP will use \$50 million in CDBG-DR funds for competitive grants to eligible local government entities for eligible flood hazard risk reduction and resiliency infrastructure measure improvements or projects.

Location Description:

Counties: Atlantic, Bergen, and Cape May.

Activity Progress Narrative:

Funds were expended for program delivery purposes in support of overseeing the eight awarded projects.

Accomplishments Performance Measures

No Accomplishments Performance Measures



Beneficiaries Performance Measures

	Benefici	Beneficiaries - Area Benefit Census		
	Low	Mod	Total	Low/Mod
# of Persons	0	0	0	0
LMI%:				58.45

Activity Locations

No Activity Locations found.

Other Funding Sources Budgeted - Detail

No Other Match Funding Sources Found

Other Funding Sources

No Other Funding Sources Found Total Other Funding Sources



Grantee Activity Number: Activity Title:

FHRI-DEP-NORTH WILDWOOD-LMI-R5	Ε
FHRI DEP NORTH WILDWOOD LMI R5E	Ξ

Activitiy Category:

Rehabilitation/reconstruction of a public improvement

Project Number:

S01InfrastructureR5E

Projected Start Date:

06/26/2017

Benefit Type: Area Benefit (Census)

National Objective:

Low/Mod

Activity Status: Under Way Project Title: Infrastructure Projected End Date: 12/01/2019 Completed Activity Actual End Date:

Responsible Organization:

North Wildwood City

Overall Total Projected Budget from All Sources	Jul 1 thru Sep 30, 2020 N/A	To Date \$9.933,638.00
Total Budget	\$0.00	\$9,933,638.00
Total Obligated	\$0.00	\$9,933,638.00
Total Funds Drawdown	\$0.00	\$0.00
Program Funds Drawdown	\$0.00	\$0.00
Program Income Drawdown	\$0.00	\$0.00
Program Income Received	\$0.00	\$0.00
Total Funds Expended	\$0.00	\$0.00
North Wildwood City	\$0.00	\$0.00
Most Impacted and Distressed Expended	\$0.00	\$0.00
Match Contributed	\$0.00	\$0.00

Activity Description:

This project includes upgraded piping system and pump station which will significantly mitigate most of the current flooding that is experienced within the limits of the drainage area that has been analyzed as a part of this application. The proposed pipes are adequately sized to convey the runoff for the 25-year storm event to the new pump station. The pump station is also designed for the 25-year storm. The pump station has been designed to eliminate back up of water into the storm piping system, as the outlet pipe is set above the spring high tide elevation (3.89') at elevation 4'and has also been designed with check valves to prevent any potential back up from entering thesystem. This will allow runoff to continue to flow through the pipe system, unlike currentconditions, where the outfalls become blocked by the water level. As part of the proposed improvements, two existing outfalls are being eliminated, removing twolocations where tidal water can back up into the piping system. Two outfall locations willremain near the proposed pump station. These two outfalls will be retrofitted to include a pinchvalve to prevent water from backing up in to the pipes during flood events. The outfalls willremain open for any light rainfall events to save energy when the pumps are not required.

Location Description:

901 Atlantic Avenue, North Wildwood, Cape May County, New Jersey, 08260

Activity Progress Narrative:

Funds in the amount of \$1,957,295.20 were expended to support construction of a pump station and outfall in the City of Wildwood.



Accomplishments Performance Measures

	This Report Period	Cumulative Actual Total / Expected
	Total	Total
# of Linear feet of Public	0	0/113560
# of Elevated Structures	0	0/0

Beneficiaries Performance Measures

	Benefici	Beneficiaries - Area Benefit Census		
	Low	Mod	Total	Low/Mod
# of Persons	0	0	0	0
LMI%:				50

Activity Locations

No Activity Locations found.

Other Funding Sources Budgeted - Detail

No Other Match Funding Sources Found

Other Funding Sources No Other Funding Sources Found Total Other Funding Sources



Activitiy Category:

Rehabilitation/reconstruction of a public improvement

Project Number:

S01InfrastructureR5E

Projected Start Date:

06/25/2017

Benefit Type: Area Benefit (Census)

National Objective:

Urgent Need

Activity Status: Under Way Project Title: Infrastructure Projected End Date: 09/29/2022 Completed Activity Actual End Date:

Responsible Organization:

NEW JERSEY DEPARTMENT OF ENVIRONMENTAL

Overall	Jul 1 thru Sep 30, 2020	To Date
Total Projected Budget from All Sources	N/A	\$1,012,630.90
Total Budget	\$690,664.06	\$1,012,630.90
Total Obligated	\$690,664.06	\$1,012,630.90
Total Funds Drawdown	\$0.00	\$0.00
Program Funds Drawdown	\$0.00	\$0.00
Program Income Drawdown	\$0.00	\$0.00
Program Income Received	\$0.00	\$0.00
Total Funds Expended	\$0.00	\$0.00
NEW JERSEY DEPARTMENT OF ENVIRONMENTAL	\$0.00	\$0.00
Most Impacted and Distressed Expended	\$0.00	\$0.00
Match Contributed	\$0.00	\$0.00

Activity Description:

New Jersey Department of Environmental Protection - NJDEP will use \$50 million in CDBG-DR funds for competitive grants to eligible local government entities for eligible flood hazard risk reduction and resiliency infrastructure measure improvements or projects.

Location Description:

Counties: Atlantic, Cape May, and Monmouth.

Activity Progress Narrative:

Accomplishments Performance Measures

No Accomplishments Performance Measures



Beneficiaries Performance Measures

	Benefici	Beneficiaries - Area Benefit Census		
	Low	Mod	Total	Low/Mod
# of Persons	0	0	0	0
LMI%:				29.22

Activity Locations

No Activity Locations found.

Other Funding Sources Budgeted - Detail

No Other Match Funding Sources Found

Other Funding Sources

No Other Funding Sources Found Total Other Funding Sources



Grantee Activity Number: Activity Title:

FHRI-DEP-WILDWOOD-LMI-R5E
FHRI DEP WILDWOOD LMI R5E

Activitiy Category:

Rehabilitation/reconstruction of a public improvement

Project Number:

S01InfrastructureR5E

Projected Start Date:

06/26/2017

Benefit Type: Area Benefit (Census)

National Objective: Low/Mod

Activity Status:

Under Way **Project Title:** Infrastructure **Projected End Date:** 02/01/2022 **Completed Activity Actual End Date:**

Responsible Organization: Wildwood City

Overall	Jul 1 thru Sep 30, 2020	To Date
Total Projected Budget from All Sources	N/A	\$12,459,790.67
Total Budget	\$0.00	\$12,459,790.67
Total Obligated	\$0.00	\$12,459,790.67
Total Funds Drawdown	\$1,717,195.20	\$1,717,195.20
Program Funds Drawdown	\$1,717,195.20	\$1,717,195.20
Program Income Drawdown	\$0.00	\$0.00
Program Income Received	\$0.00	\$0.00
Total Funds Expended	\$1,957,295.20	\$1,957,295.20
Wildwood City	\$1,957,295.20	\$1,957,295.20
Most Impacted and Distressed Expended	\$1,957,295.20	\$1,957,295.20
Match Contributed	\$0.00	\$0.00

Ancillary Activities

Responsible Organization	Activity Type	Project #	Grantee Activity #	Activity Title	Program Income Account
NEW JERSEY DEPARTMENT OF ENVIRONMENTAL PROTECTION	Rehabilitation/reconstru ction of a public improvement	S01InfrastructureR5 E	FHRI-DEP-ATLANTIC CITY-LMI-R5E	FHRI DEP ATLANTIC CITY LMI R5E	General Account
PROTECTION	Rehabilitation/reconstru ction of a public improvement	E		FLOOD HAZARD RISK INFRASTRUCTURE LMI R5E	General Account
North Wildwood City	Rehabilitation/reconstru ction of a public improvement	S01InfrastructureR5 E	FHRI-DEP-NORTH WILDWOOD-LMI-R5E	FHRI DEP NORTH WILDWOOD LMI R5E	General Account

Activity Description:

This project consists of a system would include approximately 4.25 acrefeet of underground storage connected to a pump structure containing three pumps. The pumps would each have a maximum pumping capacity of 55 CFS and would collectively discharge to the ocean through a single 42" diameter ductile iron outfall pipe. To ensure that the system will continue to operate in the event of a power failure, a generator with fuel tank and a control building will be constructed above the 500year flood elevation. This configuration, along with the replacement of many of the conveyance pipes throughout the area, will prevent the vast majority of flooding that currently occurs. The project will also reduce flooding impacts in the largest Stormwater runoff and tidal events. The proposed pump station will allow for the Pacific Avenue area to be drained of all water within a few



hours after tidal elevations have receded below the 6.8 elevation. The existing outfalls quickly become clogged in large storm events and prevent the area from draining until Public Works staff is able to access the outfalls and reestablish trenches that connect to the ocean. Accessing the beach and reestablishing the outfalls can take days after the most severe events. During this time, significant additional damage occurs while the water remains and continues to flood the area. The installation of the pump system would allow this area to be drained by forcing the water out into the ocean immediately after the tide water receded in large storm events.

Location Description:

4400 New Jersey Avenue, Wildwood, New Jersey, 08260

Activity Progress Narrative:

Accomplishments Performance Measures

	This Report Period	Cumulative Actual Total / Expected
	Total	Total
# of Linear feet of Public	0	0/100920
# of Elevated Structures	0	0/0

Beneficiaries Performance Measures

	Benefic	Beneficiaries - Area Benefit Census		
	Low	Mod	Total	Low/Mod
# of Persons	0	0	0	0
LMI%:				60.71

Activity Locations

No Activity Locations found.

Other Funding Sources Budgeted - Detail

No Other Match Funding Sources Found

Other Funding Sources

No Other Funding Sources Found Total Other Funding Sources



Activity Title:

NFCS Belmar Boro Debris Removal UN R5E

Activitiy Category:	Activity Status:
Debris removal	Under Way
Project Number:	Project Title:
S01InfrastructureR5E	Infrastructure
Projected Start Date:	Projected End Date:
06/25/2017	11/29/2020
Benefit Type: Area Benefit (Census)	Completed Activity Actual End Date:
National Objective:	Responsible Organization:
Urgent Need	Belmar Borough

Overall	Jul 1 thru Sep 30, 2020	To Date
Total Projected Budget from All Sources	N/A	\$129,193.99
Total Budget	(\$5,912.31)	\$129,193.99
Total Obligated	(\$5,912.31)	\$129,193.99
Total Funds Drawdown	\$0.00	\$4,415.62
Program Funds Drawdown	\$0.00	\$4,415.62
Program Income Drawdown	\$0.00	\$0.00
Program Income Received	\$0.00	\$0.00
Total Funds Expended	\$0.00	\$4,415.62
Belmar Borough	\$0.00	\$4,415.62
Most Impacted and Distressed Expended	\$0.00	\$4,415.62
Match Contributed	\$0.00	\$0.00

Ancillary Activities

Responsible Organization	Activity Type	Project #	Grantee Activity #	Activity Title	Program Income Account
Belmar Borough	Debris removal	S01InfrastructureR4	NFCS-Belmar Boro- Debris Removal-UN-R4	NFCS Belmar Boro Debris Removal UN R4	General Account

Activity Description:

This Program will provide critical funding support to Local Governments and Public-School Districts in the nine most impacted counties (Atlantic, Bergen, Cape May, Essex, Hudson, Middlesex, Monmouth, Ocean, and Union) that lack resources to provide some, or all, of the FEMA Public Assistance (PA) program required non-federal match (10 percent) using US Department of Housing and Urban Development (HUD) Community Development Block Grant Disaster Recovery (CDBG-DR) funds. These funds are Limited to Category A (Debris Removal) and Category B (Public Services) obligated projects.

Location Description:

Belmar Borough, Monmouth County, New Jersey, 07719

Activity Progress Narrative:



Accomplishments Performance Measures

	This Report Period	Cumulative Actual Total / Expected
	Total	Total
# of Properties	0	1/1

Beneficiaries Performance Measures

	Beneficiaries - Area Benefit Census			
	Low	Mod	Total	Low/Mod
# of Persons	0	0	0	0
LMI%:				36.81

Activity Locations

No Activity Locations found.

Other Funding Sources Budgeted - Detail

No Other Match Funding Sources Found

Other Funding Sources

No Other Funding Sources Found Total Other Funding Sources



Grantee Activity Number: Activity Title:

NFCS-Belmar Boro-Public Services-UN-R5E NFCS Belmar Boro Public Services UN R5E

Activitiy Category:	Activity Status:
Public services	Under Way
Project Number:	Project Title:
S01InfrastructureR5E	Infrastructure
Projected Start Date:	Projected End Date:
06/25/2017	11/29/2020
Benefit Type: Area Benefit (Census)	Completed Activity Actual End Date:
National Objective:	Responsible Organization:
Urgent Need	Belmar Borough

Overall	Jul 1 thru Sep 30, 2020	To Date
Total Projected Budget from All Sources	N/A	\$68,240.74
Total Budget	\$5,912.31	\$68,240.74
Total Obligated	\$5,912.31	\$68,240.74
Total Funds Drawdown	\$0.00	\$0.00
Program Funds Drawdown	\$0.00	\$0.00
Program Income Drawdown	\$0.00	\$0.00
Program Income Received	\$0.00	\$0.00
Total Funds Expended	\$0.00	\$0.00
Belmar Borough	\$0.00	\$0.00
Most Impacted and Distressed Expended	\$0.00	\$0.00
Match Contributed	\$0.00	\$0.00

Ancillary Activities

S01InfrastructureP4 NFCS-Belmar Boro- NFCS Belmar Boro	ntee Activity # Activity Title Account	Grantee Activity #	Project #	Activity Type	Responsible Organization
Belmar Borough Public services S01InfrastructureR4 NFCS-Belmar Boro- Public Services-UN-R4 NFCS Belmar Boro- Public Services-UN-R4 NFCS Belmar Boro- Public Services UN NFCS Belmar Boro- Public Services UN NFCS Belmar Boro- R4	c Services-UN-R4 Public Services UN General Account	NFCS-Belmar Boro- Public Services-UN-R4	S01InfrastructureR4	Public services	Belmar Borough

Activity Description:

This Program will provide critical funding support to Local Governments and Public-School Districts in the nine most impacted counties (Atlantic, Bergen, Cape May, Essex, Hudson, Middlesex, Monmouth, Ocean, and Union) that lack resources to provide some, or all, of the FEMA Public Assistance (PA) program required non-federal match (10 percent) using US Department of Housing and Urban Development (HUD) Community Development Block Grant Disaster Recovery (CDBG-DR) funds. These funds are Limited to Category A (Debris Removal) and Category B (Public Services) obligated projects.

Location Description:

Belmar Borough, Monmouth County, New Jersey, 07719

Activity Progress Narrative:

The FEMA Project Worksheet PW1006 (B) associated with this activity is complete and metric reported. Final disbursement in the amount of \$68,240.74 will be made to Belmar Borough. All project worksheets are now



closed for this activity. Close out pending.

Accomplishments Performance Measures

	This Report Period	Cumulative Actual Total / Expected
	Total	Total
# of public facilities	1	1/1

Beneficiaries Performance Measures

	Beneficiaries - Area Benefit Census			
	Low	Mod	Total	Low/Mod
# of Persons	0	0	0	0
LMI%:				36.81

Activity Locations

No Activity Locations found.

Other Funding Sources Budgeted - Detail

No Other Match Funding Sources Found

Other Funding Sources

No Other Funding Sources Found Total Other Funding Sources



Activity Title:

NFCS Brigantine City Debris Removal UN R5E

Activitiy Category:	Activity Status:
Debris removal	Completed
Project Number:	Project Title:
S01InfrastructureR5E	Infrastructure
Projected Start Date:	Projected End Date:
06/26/2017	11/30/2019
Benefit Type:	Completed Activity Actual End Date:
Area Benefit (Census)	05/27/2020
National Objective:	Responsible Organization:
Urgent Need	BRIGANTINE CITY

Overall	Jul 1 thru Sep 30, 2020	To Date
Total Projected Budget from All Sources	N/A	\$70,749.65
Total Budget	\$0.00	\$70,749.65
Total Obligated	\$0.00	\$70,749.65
Total Funds Drawdown	\$0.00	\$70,749.65
Program Funds Drawdown	\$0.00	\$70,749.65
Program Income Drawdown	\$0.00	\$0.00
Program Income Received	\$0.00	\$0.00
Total Funds Expended	\$0.00	\$70,749.65
BRIGANTINE CITY	\$0.00	\$70,749.65
Most Impacted and Distressed Expended	\$0.00	\$70,749.65
Match Contributed	\$0.00	\$0.00

Ancillary Activities

Responsible Organization	Activity Type	Project #	Grantee Activity #	Activity Title	Program Income Account
BRIGANTINE CITY	Debris removal	S01InfrastructureR4	NFCS-Brigantine City- Debris Removal-UN-R4	NFCS Brigantine City Debris Removal UN R4	General Account

Activity Description:

This Program will provide critical funding support to Local Governments and Public-School Districts in the nine most impacted counties (Atlantic, Bergen, Cape May, Essex, Hudson, Middlesex, Monmouth, Ocean, and Union) that lack resources to provide some, or all, of the FEMA Public Assistance (PA) program required non-federal match (10 percent) using US Department of Housing and Urban Development (HUD) Community Development Block Grant Disaster Recovery (CDBG-DR) funds. These funds are Limited to Category A (Debris Removal) and Category B (Public Services) obligated projects.

Location Description:

Brigantine City, Atlantic County, New Jersey, 08203



none

Accomplishments Performance Measures

	This Report Period	Cumulative Actual Total / Expected
	Total	Total
# of Properties	0	2/2

Beneficiaries Performance Measures

	Benefici	aries - Area Ben	efit Census	
	Low	Mod	Total	Low/Mod
# of Persons	0	0	0	0
LMI%:				30.76

Activity Locations

No Activity Locations found.

Other Funding Sources Budgeted - Detail

No Other Match Funding Sources Found

Other Funding Sources No Other Funding Sources Found Total Other Funding Sources



Activity Title:

NFCS Brigantine City Public Services UN R5E

Activitiy Category:	Activity Status:
Public services	Completed
Project Number:	Project Title:
S01InfrastructureR5E	Infrastructure
Projected Start Date:	Projected End Date:
06/26/2017	11/30/2019
Benefit Type:	Completed Activity Actual End Date:
Area Benefit (Census)	05/27/2020
National Objective:	Responsible Organization:
Urgent Need	BRIGANTINE CITY

Overall	Jul 1 thru Sep 30, 2020	To Date
	• • •	
Total Projected Budget from All Sources	N/A	\$7,969.89
Total Budget	\$0.00	\$7,969.89
Total Obligated	\$0.00	\$7,969.89
Total Funds Drawdown	\$0.00	\$7,969.89
Program Funds Drawdown	\$0.00	\$7,969.89
Program Income Drawdown	\$0.00	\$0.00
Program Income Received	\$0.00	\$0.00
Total Funds Expended	\$0.00	\$7,969.89
BRIGANTINE CITY	\$0.00	\$7,969.89
Most Impacted and Distressed Expended	\$0.00	\$7,969.89
Match Contributed	\$0.00	\$0.00

Ancillary Activities

Responsible Organization	Activity Type	Project #	Grantee Activity #	Activity Title	Program Income Account
BRIGANTINE CITY	Public services	S01InfrastructureR4	NFCS-Brigantine City- Public Services-UN-R4	NFCS Brigantine City Public Services UN R4	General Account

Activity Description:

This Program will provide critical funding support to Local Governments and Public-School Districts in the nine most impacted counties (Atlantic, Bergen, Cape May, Essex, Hudson, Middlesex, Monmouth, Ocean, and Union) that lack resources to provide some, or all, of the FEMA Public Assistance (PA) program required non-federal match (10 percent) using US Department of Housing and Urban Development (HUD) Community Development Block Grant Disaster Recovery (CDBG-DR) funds. These funds are Limited to Category A (Debris Removal) and Category B (Public Services) obligated projects.

Location Description:

Brigantine City, Atlantic County, New Jersey, 08203



none

Accomplishments Performance Measures

	This Report Period	Cumulative Actual Total / Expected
	Total	Total
# of public facilities	0	1/1

Beneficiaries Performance Measures

	Benefici	aries - Area Ben	efit Census	
	Low	Mod	Total	Low/Mod
# of Persons	0	0	0	0
LMI%:				30.76

Activity Locations

No Activity Locations found.

Other Funding Sources Budgeted - Detail

No Other Match Funding Sources Found

Other Funding Sources No Other Funding Sources Found Total Other Funding Sources



Activity Title:

NFCS Cape May County Public Services UN R5E

Activitiy Category:	Activity Status:
Public services	Under Way
Project Number:	Project Title:
S01InfrastructureR5E	Infrastructure
Projected Start Date:	Projected End Date:
06/25/2017	07/04/2020
Benefit Type: Area Benefit (Census)	Completed Activity Actual End Date:
National Objective:	Responsible Organization:
Urgent Need	Cape May County

Overall	Jul 1 thru Sep 30, 2020	To Date
Total Projected Budget from All Sources	N/A	\$799.28
Total Budget	(\$1,345.60)	\$799.28
Total Obligated	(\$1,345.60)	\$799.28
Total Funds Drawdown	\$0.00	\$0.00
Program Funds Drawdown	\$0.00	\$0.00
Program Income Drawdown	\$0.00	\$0.00
Program Income Received	\$0.00	\$0.00
Total Funds Expended	\$0.00	\$0.00
Cape May County	\$0.00	\$0.00
Most Impacted and Distressed Expended	\$0.00	\$0.00
Match Contributed	\$0.00	\$0.00

Ancillary Activities

Responsible Organization	Activity Type	Project #	Grantee Activity #	Activity Title	Program Income Account
Cape May County	Public services	S01InfrastructureR4	NFCS-Cape May County-Public Services- UN-R4	NFCS Cape May County Public Services UN R4	General Account

Activity Description:

This Program will provide critical funding support to Local Governments and Public-School Districts in the nine most impacted counties (Atlantic, Bergen, Cape May, Essex, Hudson, Middlesex, Monmouth, Ocean, and Union) that lack resources to provide some, or all, of the FEMA Public Assistance (PA) program required non-federal match (10 percent) using US Department of Housing and Urban Development (HUD) Community Development Block Grant Disaster Recovery (CDBG-DR) funds. These funds are Limited to Category A (Debris Removal) and Category B (Public Services) obligated projects.

Location Description:

Cape May County, New Jersey



Accomplishments Performance Measures

	This Report Period	Cumulative Actual Total / Expected
	Total	Total
# of public facilities	0	0/1

Beneficiaries Performance Measures

	Benefi	Beneficiaries - Area Benefit Census		
	Low	Mod	Total	Low/Mod
# of Persons	0	0	0	0
LMI%:				39.13

Activity Locations

No Activity Locations found.

Other Funding Sources Budgeted - Detail

No Other Match Funding Sources Found

Other Funding Sources No Other Funding Sources Found Total Other Funding Sources



Grantee Activity Number: Activity Title:

NFCS-FEMA-LMI-R5E NFCS FEMA LMI R5E

Activitiy Category: Debris removal

Project Number: S01InfrastructureR5E Projected Start Date: 06/25/2017 Benefit Type: Area Benefit (Census)

National Objective: Low/Mod

Activity Status: Under Way Project Title: Infrastructure Projected End Date: 09/29/2022 Completed Activity Actual End Date:

Responsible Organization:

New Jersey Department of Community Affairs

Overall	Jul 1 thru Sep 30, 2020	To Date
Total Projected Budget from All Sources	N/A	\$822,464.86
Total Budget	\$279,467.92	\$822,464.86
Total Obligated	\$279,467.92	\$822,464.86
Total Funds Drawdown	\$0.00	\$648.03
Program Funds Drawdown	\$0.00	\$648.03
Program Income Drawdown	\$0.00	\$0.00
Program Income Received	\$0.00	\$0.00
Total Funds Expended	\$0.00	\$648.03
New Jersey Department of Community Affairs	\$0.00	\$648.03
Most Impacted and Distressed Expended	\$0.00	\$648.03
Match Contributed	\$0.00	\$0.00

Ancillary Activities

Responsible Organization	Activity Type	Project #	Grantee Activity #	Activity Title	Program Income Account
Atlantic City	Public services	S01InfrastructureR5 E	NFCS-Atlantic City- Parks Recreational F&O-LMI-R5E	NFCS Atlantic City Parks Recreational F&O LMI R5E	General Account
Activity Description					

Activity Description:

This Program will provide critical funding support to Local Governments and Public-School Districts in the nine most impacted counties (Atlantic, Bergen, Cape May, Essex, Hudson, Middlesex, Monmouth, Ocean, and Union) that lack resources to provide some, or all, of the FEMA Public Assistance (PA) program required non-federal match (10 percent) using US Department of Housing and Urban Development (HUD) Community Development Block Grant Disaster Recovery (CDBG-DR) funds. These funds are Limited to Category A (Debris Removal) and Category B (Public Services) obligated projects.

Location Description:

Counties: Atlantic, Bergen, Cape May, Essex, Hudson, Middlesex, Monmouth, Ocean, and Union.

Activity Progress Narrative:



Accomplishments Performance Measures

No Accomplishments Performance Measures

Beneficiaries Performance Measures

	Benefic	Beneficiaries - Area Benefit Census		
	Low	Mod	Total	Low/Mod
# of Persons	0	0	0	0
LMI%:				50.14

Activity Locations

No Activity Locations found.

Other Funding Sources Budgeted - Detail No Other Match Funding Sources Found

Other Funding Sources

No Other Funding Sources Found Total Other Funding Sources



Grantee Activity Number: Activity Title:

NFCS-FEMA-UN-R5E NFCS FEMA UN R5E

Activitiy Category:

Public services **Project Number:** S01InfrastructureR5E **Projected Start Date:** 06/25/2017 **Benefit Type:** Area Benefit (Census)

National Objective: Urgent Need

Activity Status: Under Way Project Title: Infrastructure Projected End Date: 09/29/2022 Completed Activity Actual End Date:

Responsible Organization:

New Jersey Department of Community Affairs

Overall	Jul 1 thru Sep 30, 2020	To Date
Total Projected Budget from All Sources	N/A	\$904,269.69
Total Budget	\$278,823.03	\$904,269.69
Total Obligated	\$278,823.03	\$904,269.69
Total Funds Drawdown	\$0.00	\$82,452.87
Program Funds Drawdown	\$0.00	\$82,452.87
Program Income Drawdown	\$0.00	\$0.00
Program Income Received	\$0.00	\$0.00
Total Funds Expended	\$0.00	\$82,452.87
New Jersey Department of Community Affairs	\$0.00	\$82,452.87
Most Impacted and Distressed Expended	\$0.00	\$82,452.87
Match Contributed	\$0.00	\$0.00

Activity Description:

This Program will provide critical funding support to Local Governments and Public-School Districts in the nine most impacted counties (Atlantic, Bergen, Cape May, Essex, Hudson, Middlesex, Monmouth, Ocean, and Union) that lack resources to provide some, or all, of the FEMA Public Assistance (PA) program required non-federal match (10 percent) using US Department of Housing and Urban Development (HUD) Community Development Block Grant Disaster Recovery (CDBG-DR) funds. These funds are Limited to Category A (Debris Removal) and Category B (Public Services) obligated projects.

Location Description:

Counties: Atlantic, Bergen, Cape May, Essex, Hudson, Middlesex, Monmouth, Ocean, and Union.

Activity Progress Narrative:

Accomplishments Performance Measures

	This Report Period	Cumulative Actual Total / Expected
	Total	Total
# of public facilities	0	0/0



Beneficiaries Performance Measures

	Benefic	Beneficiaries - Area Benefit Census		
	Low	Mod	Total	Low/Mod
# of Persons	0	0	0	0
LMI%:				36.3

Activity Locations

No Activity Locations found.

Other Funding Sources Budgeted - Detail

No Other Match Funding Sources Found

Other Funding Sources

No Other Funding Sources Found Total Other Funding Sources



Activity Title:

NFCS Long Branch City Public Services LMI R5E

Activitiy Category:	Activity Status:
Public services	Completed
Project Number:	Project Title:
S01InfrastructureR5E	Infrastructure
Projected Start Date:	Projected End Date:
06/26/2017	11/30/2019
Benefit Type:	Completed Activity Actual End Date:
Area Benefit (Census)	05/26/2020
National Objective:	Responsible Organization:
Low/Mod	Long Branch City

Overall	Jul 1 thru Sep 30, 2020	To Date
Total Projected Budget from All Sources	N/A	\$33,209.96
Total Budget	\$0.00	\$33,209.96
Total Obligated	\$0.00	\$33,209.96
Total Funds Drawdown	\$0.00	\$33,209.96
Program Funds Drawdown	\$0.00	\$33,209.96
Program Income Drawdown	\$0.00	\$0.00
Program Income Received	\$0.00	\$0.00
Total Funds Expended	\$0.00	\$33,209.96
Long Branch City	\$0.00	\$33,209.96
Most Impacted and Distressed Expended	\$0.00	\$33,209.96
Match Contributed	\$0.00	\$0.00

Ancillary Activities

Responsible Organization	Activity Type	Project #	Grantee Activity #	Activity Title	Program Income Account
Long Branch City	Public services	S01InfrastructureR4	NFCS-Long Branch City-Public Services- LMI-R4	NFCS Long Branch City Public Services LMI R4	General Account

Activity Description:

This Program will provide critical funding support to Local Governments and Public-School Districts in the nine most impacted counties (Atlantic, Bergen, Cape May, Essex, Hudson, Middlesex, Monmouth, Ocean, and Union) that lack resources to provide some, or all, of the FEMA Public Assistance (PA) program required non-federal match (10 percent) using US Department of Housing and Urban Development (HUD) Community Development Block Grant Disaster Recovery (CDBG-DR) funds. These funds are Limited to Category A (Debris Removal) and Category B (Public Services) obligated projects.

Location Description:

Long Branch City, Monmouth County, New Jersey, 07740



none

Accomplishments Performance Measures

	This Report Period	Cumulative Actual Total / Expected
	Total	Total
# of public facilities	0	1/1

Beneficiaries Performance Measures

	Beneficiaries - Area Benefit Census			
	Low	Mod	Total	Low/Mod
# of Persons	0	0	0	0
LMI%:				54.81

Activity Locations

No Activity Locations found.

Other Funding Sources Budgeted - Detail

No Other Match Funding Sources Found

Other Funding Sources No Other Funding Sources Found Total Other Funding Sources



Activity Title:

NFCS Middlesex County Debris Removal LMI R5E

Activitiy Category:	Activity Status:
Debris removal	Completed
Project Number:	Project Title:
S01InfrastructureR5E	Infrastructure
Projected Start Date:	Projected End Date:
06/25/2017	09/29/2020
Benefit Type:	Completed Activity Actual End Date:
Area Benefit (Census)	09/10/2020
National Objective:	Responsible Organization:
Low/Mod	Middlesex County

Overall	Jul 1 thru Sep 30, 2020	To Date
Total Projected Budget from All Sources	N/A	\$5,519.20
Total Budget	(\$29,397.14)	\$5,519.20
Total Obligated	(\$29,397.14)	\$5,519.20
Total Funds Drawdown	\$0.00	\$5,519.20
Program Funds Drawdown	\$0.00	\$5,519.20
Program Income Drawdown	\$0.00	\$0.00
Program Income Received	\$0.00	\$0.00
Total Funds Expended	\$0.00	\$5,519.20
Middlesex County	\$0.00	\$5,519.20
Most Impacted and Distressed Expended	\$0.00	\$5,519.20
Match Contributed	\$0.00	\$0.00

Ancillary Activities

Responsible Organization	Activity Type	Project #	Grantee Activity #	Activity Title	Program Income Account
Middlesex County	Debris removal	S01InfrastructureR4	NFCS-Middlesex County-Debris Removal-LMI-R4	NFCS Middlesex County Debris Removal LMI R4	General Account

Activity Description:

This Program will provide critical funding support to Local Governments and Public-School Districts in the nine most impacted counties (Atlantic, Bergen, Cape May, Essex, Hudson, Middlesex, Monmouth, Ocean, and Union) that lack resources to provide some, or all, of the FEMA Public Assistance (PA) program required non-federal match (10 percent) using US Department of Housing and Urban Development (HUD) Community Development Block Grant Disaster Recovery (CDBG-DR) funds. These funds are Limited to Category A (Debris Removal) and Category B (Public Services) obligated projects.

Location Description:

Middlesex County, New Jersey



none

Accomplishments Performance Measures

	This Report Period	Cumulative Actual Total / Expected
	Total	Total
# of Properties	0	1/1

Beneficiaries Performance Measures

	Benefi	Beneficiaries - Area Benefit Census		
	Low	Mod	Total	Low/Mod
# of Persons	0	0	0	0
				00.70
LMI%:				32.78

Activity Locations

No Activity Locations found.

Other Funding Sources Budgeted - Detail

No Other Match Funding Sources Found

Other Funding Sources No Other Funding Sources Found Total Other Funding Sources



Grantee Activity Number:

Activity Title:

Activitiy Category:

Debris removal **Project Number:** S01InfrastructureR5E **Projected Start Date:** 06/25/2017 **Benefit Type:** Area Benefit (Census) **National Objective:**

Urgent Need

NFCS-MONMOUTH COUNTY-DEBRIS REMOVAL-UN-R5E NFCS MONMOUTH COUNTY DEBRIS REMOVAL UN R5E

Activity Status:
Completed
Project Title:
Infrastructure
Projected End Date:
10/14/2020
Completed Activity Actual End Date:
09/24/2020
Responsible Organization:
Monmouth County Public Works

Overall	Jul 1 thru Sep 30, 2020	To Date
Total Projected Budget from All Sources	N/A	\$30,626.38
Total Budget	(\$1,825.60)	\$30,626.38
Total Obligated	(\$1,825.60)	\$30,626.38
Total Funds Drawdown	\$0.00	\$30,626.38
Program Funds Drawdown	\$0.00	\$30,626.38
Program Income Drawdown	\$0.00	\$0.00
Program Income Received	\$0.00	\$0.00
Total Funds Expended	\$0.00	\$30,626.38
Monmouth County Public Works	\$0.00	\$30,626.38
Most Impacted and Distressed Expended	\$0.00	\$30,626.38
Match Contributed	\$0.00	\$0.00

Ancillary Activities

Responsible Organization	Activity Type	Project #	Grantee Activity #	Activity Title	Program Income Account
Monmouth County	Debris removal	S01InfrastructureR4	NFCS-Monmouth County-Debris Removal-UN-R4	NFCS Monmouth County Debris Removal UN R4	General Account

Activity Description:

This Program will provide critical funding support to Local Governments and Public-School Districts in the nine most impacted counties (Atlantic, Bergen, Cape May, Essex, Hudson, Middlesex, Monmouth, Ocean, and Union) that lack resources to provide some, or all, of the FEMA Public Assistance (PA) program required non-federal match (10 percent) using US Department of Housing and Urban Development (HUD) Community Development Block Grant Disaster Recovery (CDBG-DR) funds. These funds are Limited to Category A (Debris Removal) and Category B (Public Services) obligated projects.

Location Description:

Monmouth County, New Jersey



none

Accomplishments Performance Measures

	This Report Period	Cumulative Actual Total / Expected
	Total	Total
# of Properties	0	3/3

Beneficiaries Performance Measures

	Beneficiaries - Area Benefit Census			
	Low	Mod	Total	Low/Mod
# of Persons	0	0	0	0
LMI%:				27.14

Activity Locations

No Activity Locations found.

Other Funding Sources Budgeted - Detail

No Other Match Funding Sources Found

Other Funding Sources No Other Funding Sources Found Total Other Funding Sources



Activity Title:

NFCS MONMOUTH COUNTY PUB SVC UN R5E

Activitiy Category:	Activity Status:
Public services	Under Way
Project Number:	Project Title:
S01InfrastructureR5E	Infrastructure
Projected Start Date:	Projected End Date:
06/25/2017	10/14/2020
Benefit Type: Area Benefit (Census)	Completed Activity Actual End Date:
National Objective:	Responsible Organization:
Urgent Need	Monmouth County Public Works

Overall	Jul 1 thru Sep 30, 2020	To Date
Total Projected Budget from All Sources	N/A	\$7,066.41
Total Budget	(\$7,066.39)	\$7,066.41
Total Obligated	(\$7,066.39)	\$7,066.41
Total Funds Drawdown	\$7,066.41	\$7,066.41
Program Funds Drawdown	\$7,066.41	\$7,066.41
Program Income Drawdown	\$0.00	\$0.00
Program Income Received	\$0.00	\$0.00
Total Funds Expended	\$7,066.41	\$7,066.41
Monmouth County Public Works	\$7,066.41	\$7,066.41
Most Impacted and Distressed Expended	\$7,066.41	\$7,066.41
Match Contributed	\$0.00	\$0.00

Ancillary Activities

Responsible Organization	Activity Type	Project #	Grantee Activity #	Activity Title	Program Income Account
Monmouth County Public Works	Public services	S01InfrastructureR4	NFCS-Monmouth County-Pub Svc-UN-R4	NFCS Monmouth County Pub Svc UN R4	General Account

Activity Description:

This Program will provide critical funding support to Local Governments and Public-School Districts in the nine most impacted counties (Atlantic, Bergen, Cape May, Essex, Hudson, Middlesex, Monmouth, Ocean, and Union) that lack resources to provide some, or all, of the FEMA Public Assistance (PA) program required non-federal match (10 percent) using US Department of Housing and Urban Development (HUD) Community Development Block Grant Disaster Recovery (CDBG-DR) funds. These funds are Limited to Category A (Debris Removal) and Category B (Public Services) obligated projects.

Location Description:

Monmouth County, New Jersey



The FEMA Project Worksheet PW4483 (B) associated with this activity is complete and metric reported. Final disbursement in the amount of \$7,066.41 was made to Monmouth County. All Project Worksheets are now closed for this activity. Close out is complete.

Accomplishments Performance Measures

	This Report Period	Cumulative Actual Total / Expected
	Total	Total
# of public facilities	1	5/6

Beneficiaries Performance Measures

	Beneficiaries - Area Benefit Census			
	Low	Mod	Total	Low/Mod
# of Persons	0	0	0	0
LMI%:				27.14

Activity Locations

No Activity Locations found.

Other Funding Sources Budgeted - Detail No Other Match Funding Sources Found

Other Funding Sources

No Other Funding Sources Found Total Other Funding Sources



Grantee Activity Number: Activity Title:

NFCS-Newark City-Public Services-LMI-R5E NFCS Newark City Public Services LMI R5E

Activitiy Category:	Activity Status:
Public services	Under Way
Project Number:	Project Title:
S01InfrastructureR5E	Infrastructure
Projected Start Date:	Projected End Date:
06/26/2017	11/30/2020
Benefit Type: Area Benefit (Census)	Completed Activity Actual End Date:
National Objective:	Responsible Organization:
Low/Mod	Newark City

Overall	Jul 1 thru Sep 30, 2020	To Date
Total Projected Budget from All Sources	N/A	\$7,168.49
Total Budget	\$0.00	\$7,168.49
Total Obligated	\$0.00	\$7,168.49
Total Funds Drawdown	\$2,426.46	\$2,426.46
Program Funds Drawdown	\$2,426.46	\$2,426.46
Program Income Drawdown	\$0.00	\$0.00
Program Income Received	\$0.00	\$0.00
Total Funds Expended	\$2,426.46	\$2,426.46
Newark City	\$2,426.46	\$2,426.46
Most Impacted and Distressed Expended	\$2,426.46	\$2,426.46
Match Contributed	\$0.00	\$0.00

Ancillary Activities

	Responsible Organization	Activity Type	Project #	Grantee Activity #	Activity Title	Program Income Account
R4	Newark City	Public services	S01InfrastructureR4	NFCS-Newark City- Public Services-LMI-R4	NFCS Newark City Public Services LMI R4	General Account

Activity Description:

This Program will provide critical funding support to Local Governments and Public-School Districts in the nine most impacted counties (Atlantic, Bergen, Cape May, Essex, Hudson, Middlesex, Monmouth, Ocean, and Union) that lack resources to provide some, or all, of the FEMA Public Assistance (PA) program required non-federal match (10 percent) using US Department of Housing and Urban Development (HUD) Community Development Block Grant Disaster Recovery (CDBG-DR) funds. These funds are Limited to Category A (Debris Removal) and Category B (Public Services) obligated projects.

Location Description:

Newark City, Essex County, New Jersey, 07101

Activity Progress Narrative:

The FEMA Project Worksheet PW3256 (B) associated with this activity is complete and metric reported. Final disbursement in the amount of \$1,938.88 was made to Newark City. All Project Worksheets are now closed for



this activity. Close out pending. The FEMA Project Worksheet PW1831 (B) associated with this activity is complete and metric reported. Final Disbursement in the amount of \$487.58 was made to Newark City. All Project Worksheets are now closed for this activity. Close out pending.

Accomplishments Performance Measures

	This Report Period	Cumulative Actual Total / Expected
	Total	Total
# of public facilities	1	4/3

Beneficiaries Performance Measures

	Beneficiaries - Area Benefit Cens		enefit Census	nsus	
	Lov	w Mod	Total	Low/Mod	
# of Persons		0 0	0	0	
LMI%:				65.66	
				00.00	

Activity Locations

No Activity Locations found.

Other Funding Sources Budgeted - Detail

No Other Match Funding Sources Found

Other Funding Sources

No Other Funding Sources Found Total Other Funding Sources



NFCS-Ocean County-Public Services-UN-R5E

Activity Title:

NFCS Ocean County Public Services UN R5E

Activitiy Category:	Activity Status:
Public services	Under Way
Project Number:	Project Title:
S01InfrastructureR5E	Infrastructure
Projected Start Date:	Projected End Date:
06/26/2017	10/31/2020
Benefit Type: Area Benefit (Census)	Completed Activity Actual End Date:
National Objective:	Responsible Organization:
Urgent Need	OCEAN COUNTY

Overall	Jul 1 thru Sep 30, 2020	To Date
Total Projected Budget from All Sources	N/A	\$107,272.61
Total Budget	\$0.00	\$107,272.61
Total Obligated	\$0.00	\$107,272.61
Total Funds Drawdown	\$87,920.49	\$87,920.49
Program Funds Drawdown	\$87,920.49	\$87,920.49
Program Income Drawdown	\$0.00	\$0.00
Program Income Received	\$0.00	\$0.00
Total Funds Expended	\$87,920.49	\$87,920.49
OCEAN COUNTY	\$87,920.49	\$87,920.49
Most Impacted and Distressed Expended	\$87,920.49	\$87,920.49
Match Contributed	\$0.00	\$0.00

Ancillary Activities

Responsible Organization	Activity Type	Project #	Grantee Activity #	Activity Title	Program Income Account
New Jersey Department of Community Affairs	Public services	S01InfrastructureR5 E	NFCS-FEMA-UN-R5E	NFCS FEMA UN R5E	General Account
OCEAN COUNTY	Public services	S01InfrastructureR4	NFCS-Ocean County- Public Services-UN-R4		General Account

Activity Description:

This Program will provide critical funding support to Local Governments and Public-School Districts in the nine most impacted counties (Atlantic, Bergen, Cape May, Essex, Hudson, Middlesex, Monmouth, Ocean, and Union) that lack resources to provide some, or all, of the FEMA Public Assistance (PA) program required non-federal match (10 percent) using US Department of Housing and Urban Development (HUD) Community Development Block Grant Disaster Recovery (CDBG-DR) funds. These funds are Limited to Category A (Debris Removal) and Category B (Public Services) obligated projects.

Location Description:

Ocean County, New Jersey



The FEMA Project Worksheet PW5044 (B) associated with this activity is complete and metrics reported. Final disbursements of \$3,542,26 on FR070945 and \$84,378.23 on FR070934 were made. PW4824 (B) remains open for this activity. Closeout pending.

Accomplishments Performance Measures

	This Report Period	Cumulative Actual Total / Expected		
	Total	Total		
# of public facilities	2	6/4		

Beneficiaries Performance Measures

	Benefi	Beneficiaries - Area Benefit Census		
	Low	Mod	Total	Low/Mod
# of Persons	C	0	0	0
LMI%:				39.53

Activity Locations

No Activity Locations found.

Other Funding Sources Budgeted - Detail

No Other Match Funding Sources Found

Other Funding Sources No Other Funding Sources Found Total Other Funding Sources



Activity Title:

NFCS Paramus Boro Debris Removal UN R5E

Activitiy Category:	Activity Status:
Debris removal	Completed
Project Number:	Project Title:
S01InfrastructureR5E	Infrastructure
Projected Start Date:	Projected End Date:
06/26/2017	04/27/2020
Benefit Type:	Completed Activity Actual End Date:
Area Benefit (Census)	05/26/2020
National Objective:	Responsible Organization:
Urgent Need	Paramus Borough

		_
Overall	Jul 1 thru Sep 30, 2020	To Date
Total Projected Budget from All Sources	N/A	\$13,087.91
Total Budget	\$0.00	\$13,087.91
Total Obligated	\$0.00	\$13,087.91
Total Funds Drawdown	\$0.00	\$13,087.91
Program Funds Drawdown	\$0.00	\$13,087.91
Program Income Drawdown	\$0.00	\$0.00
Program Income Received	\$0.00	\$0.00
Total Funds Expended	\$0.00	\$13,087.91
Paramus Borough	\$0.00	\$13,087.91
Most Impacted and Distressed Expended	\$0.00	\$13,087.91
Match Contributed	\$0.00	\$0.00

Ancillary Activities

Responsible Organization	Activity Type	Project #	Grantee Activity #	Activity Title	Program Income Account
Paramus Borough	Debris removal	S01InfrastructureR4	NFCS-Paramus Boro- Debris Removal-UN-R4	NFCS Paramus Boro Debris Removal UN R4	General Account

Activity Description:

This Program will provide critical funding support to Local Governments and Public-School Districts in the nine most impacted counties (Atlantic, Bergen, Cape May, Essex, Hudson, Middlesex, Monmouth, Ocean, and Union) that lack resources to provide some, or all, of the FEMA Public Assistance (PA) program required non-federal match (10 percent) using US Department of Housing and Urban Development (HUD) Community Development Block Grant Disaster Recovery (CDBG-DR) funds. These funds are Limited to Category A (Debris Removal) and Category B (Public Services) obligated projects.

Location Description:

Paramus Borough, Bergen County, New Jersey, 07652



Activity Progress Narrative:

none

Accomplishments Performance Measures

	This Report Period	Cumulative Actual Total / Expected
	Total	Total
# of Properties	0	1/1

Beneficiaries Performance Measures

	Benefici	Beneficiaries - Area Benefit Census		
	Low	Mod	Total	Low/Mod
# of Persons	0	0	0	0
LMI%:				19.33

Activity Locations

No Activity Locations found.

Other Funding Sources Budgeted - Detail

No Other Match Funding Sources Found

Other Funding Sources No Other Funding Sources Found Total Other Funding Sources



Grantee Activity Number: NFCS-Point Pleasant Beach Boro-Debris Remov-UN-R5E Activity Title: NFCS Point Pleasant Beach Boro Debris Remov UN R5E Activity Category: Activity Status: Debris removal Completed Project Number: Project Title: S01InfrastructureR5E Infrastructure Preject Start Date: Preject Title:

Projected Start Date:Projected End Date:06/26/201706/30/2020Benefit Type:Completed Activity Actual End Date:Area Benefit (Census)05/26/2020National Objective:Responsible Organization:Urgent NeedPoint Pleasant Beach Borough

Overall	Jul 1 thru Sep 30, 2020	To Date
Total Projected Budget from All Sources	N/A	\$116,480.89
Total Budget	\$0.00	\$116,480.89
Total Obligated	\$0.00	\$116,480.89
Total Funds Drawdown	\$0.00	\$116,480.89
Program Funds Drawdown	\$0.00	\$116,480.89
Program Income Drawdown	\$0.00	\$0.00
Program Income Received	\$0.00	\$0.00
Total Funds Expended	\$0.00	\$116,480.89
Point Pleasant Beach Borough	\$0.00	\$116,480.89
Most Impacted and Distressed Expended	\$0.00	\$116,480.89
Match Contributed	\$0.00	\$0.00

Ancillary Activities

Responsible Organization	Activity Type	Project #	Grantee Activity #	Activity Title	Program Income Account
Point Pleasant Beach Borough	Debris removal	S01InfrastructureR4	NECS-Doint Diogeont	NFCS Point Pleasant Beach Boro Debris Remov UN R4	General Account

Activity Description:

This Program will provide critical funding support to Local Governments and Public-School Districts in the nine most impacted counties (Atlantic, Bergen, Cape May, Essex, Hudson, Middlesex, Monmouth, Ocean, and Union) that lack resources to provide some, or all, of the FEMA Public Assistance (PA) program required non-federal match (10 percent) using US Department of Housing and Urban Development (HUD) Community Development Block Grant Disaster Recovery (CDBG-DR) funds. These funds are Limited to Category A (Debris Removal) and Category B (Public Services) obligated projects.

Location Description:

Point Pleasant Beach Borough, Ocean County, New Jersey, 08742



Activity Progress Narrative:

none

Accomplishments Performance Measures

	This Report Period	Cumulative Actual Total / Expected
	Total	Total
# of Properties	0	2/2

Beneficiaries Performance Measures

	Benefi	iciaries - Area Be	enefit Census	
	Low	/ Mod	Total	Low/Mod
# of Persons	C) 0	0	0
LMI%:				41.14

Activity Locations

No Activity Locations found.

Other Funding Sources Budgeted - Detail

No Other Match Funding Sources Found

Other Funding Sources No Other Funding Sources Found Total Other Funding Sources



Grantee Activity Number:	NFCS-Point Pleasant Beach Boro-Public Serv-UN- R5E
Activity Title:	NFCS Point Pleasant Beach Boro Public Serv UN R5E
Activitiy Category:	Activity Status:
Public services	Completed
Project Number:	Project Title:
S01InfrastructureR5E	Infrastructure
Projected Start Date:	Projected End Date:
06/25/2017	06/29/2020
Benefit Type:	Completed Activity Actual End Date:
Area Benefit (Census)	09/10/2020
National Objective:	Responsible Organization:

Point Pleasant Beach Borough

Urgent Need

Overall	Jul 1 thru Sep 30, 2020	To Date
Total Projected Budget from All Sources	N/A	\$7,584.86
Total Budget	(\$8,669.89)	\$7,584.86
Total Obligated	(\$8,669.89)	\$7,584.86
Total Funds Drawdown	\$0.00	\$7,584.86
Program Funds Drawdown	\$0.00	\$7,584.86
Program Income Drawdown	\$0.00	\$0.00
Program Income Received	\$0.00	\$0.00
Total Funds Expended	\$0.00	\$7,584.86
Point Pleasant Beach Borough	\$0.00	\$7,584.86
Most Impacted and Distressed Expended	\$0.00	\$7,584.86
Match Contributed	\$0.00	\$0.00

Ancillary Activities

Responsible Organization	Activity Type	Project #	Grantee Activity #	Activity Title	Program Income Account
Point Pleasant Beach Borough	Public services	S01InfrastructureR4		NFCS Point Pleasant Beach Boro Public Servic UN R4	General Account

Activity Description:

This Program will provide critical funding support to Local Governments and Public-School Districts in the nine most impacted counties (Atlantic, Bergen, Cape May, Essex, Hudson, Middlesex, Monmouth, Ocean, and Union) that lack resources to provide some, or all, of the FEMA Public Assistance (PA) program required non-federal match (10 percent) using US Department of Housing and Urban Development (HUD) Community Development Block Grant Disaster Recovery (CDBG-DR) funds. These funds are Limited to Category A (Debris Removal) and Category B (Public Services) obligated projects.

Location Description:

Point Pleasant Beach Borough, Ocean County, New Jersey, 08742



Activity Progress Narrative:

none

Accomplishments Performance Measures

	This Report Period	Cumulative Actual Total / Expected
	Total	Total
# of public facilities	0	1/1

Beneficiaries Performance Measures

	Beneficiaries - Area Benefit Census			
# of Persons	Low	Mod	Total	Low/Mod
	0	0	0	0
LMI%:				41.14

Activity Locations

No Activity Locations found.

Other Funding Sources Budgeted - Detail

No Other Match Funding Sources Found

Other Funding Sources No Other Funding Sources Found Total Other Funding Sources



Activity Title:

NFCS Sea Bright Boro Debris Removal UN R5E

Activitiy Category:	Activity Status:
Debris removal	Completed
Project Number:	Project Title:
S01InfrastructureR5E	Infrastructure
Projected Start Date:	Projected End Date:
06/25/2017	11/29/2020
Benefit Type:	Completed Activity Actual End Date:
Area Benefit (Census)	09/10/2020
National Objective:	Responsible Organization:
Urgent Need	SEA BRIGHT BOROUGH

Overall	Jul 1 thru Sep 30, 2020	To Date
Total Projected Budget from All Sources	N/A	\$12,578.88
Total Budget	\$0.00	\$12,578.88
Total Obligated	\$0.00	\$12,578.88
Total Funds Drawdown	\$12,578.88	\$12,578.88
Program Funds Drawdown	\$12,578.88	\$12,578.88
Program Income Drawdown	\$0.00	\$0.00
Program Income Received	\$0.00	\$0.00
Total Funds Expended	\$12,578.88	\$12,578.88
SEA BRIGHT BOROUGH	\$12,578.88	\$12,578.88
Most Impacted and Distressed Expended	\$12,578.88	\$12,578.88
Match Contributed	\$0.00	\$0.00

Ancillary Activities

Responsible Organization	Activity Type	Project #	Grantee Activity #	Activity Title	Program Income Account
SEA BRIGHT BOROUGH	Debris removal	S01InfrastructureR4	NFCS-Sea Bright Boro- Debris Removal-UN-R4	NFCS Sea Bright Boro Debris Removal UN R4	General Account

Activity Description:

This Program will provide critical funding support to Local Governments and Public-School Districts in the nine most impacted counties (Atlantic, Bergen, Cape May, Essex, Hudson, Middlesex, Monmouth, Ocean, and Union) that lack resources to provide some, or all, of the FEMA Public Assistance (PA) program required non-federal match (10 percent) using US Department of Housing and Urban Development (HUD) Community Development Block Grant Disaster Recovery (CDBG-DR) funds. These funds are Limited to Category A (Debris Removal) and Category B (Public Services) obligated projects.

Location Description:

Sea Bright Borough, Monmouth County, New Jersey, 07760



Activity Progress Narrative:

The FEMA Project Worksheet PW104 (A) associated with this activity is complete and metric reported. Final disbursement in the amount of \$12,578.88 was made to Sea Bright Borough. All Project Worksheets are now closed for activity (A). Close out is complete.

Accomplishments Performance Measures

	This Report Period	Cumulative Actual Total / Expected
	Total	Total
# of Properties	2	2/1

Beneficiaries Performance Measures

	Beneficiaries - Area Benefit Census				
	Low	Mod	Total	Low/Mod	
# of Persons	0	0	0	0	
LMI%:				32.99	

Activity Locations

No Activity Locations found.

Other Funding Sources Budgeted - Detail

No Other Match Funding Sources Found

Other Funding Sources

No Other Funding Sources Found Total Other Funding Sources



Activity Title:

NFCS Seaside Park BOE Public Services LMI R5E

Activitiy Category:	Activity Status:
Public services	Completed
Project Number:	Project Title:
S01InfrastructureR5E	Infrastructure
Projected Start Date:	Projected End Date:
06/26/2017	11/30/2019
Benefit Type:	Completed Activity Actual End Date:
Area Benefit (Census)	05/26/2020
National Objective:	Responsible Organization:
Low/Mod	Seaside Park BOE

Overall	Jul 1 thru Sep 30, 2020	To Date
Total Projected Budget from All Sources	N/A	\$119.13
Total Budget	\$0.00	\$119.13
Total Obligated	\$0.00	\$119.13
Total Funds Drawdown	\$0.00	\$119.13
Program Funds Drawdown	\$0.00	\$119.13
Program Income Drawdown	\$0.00	\$0.00
Program Income Received	\$0.00	\$0.00
Total Funds Expended	\$0.00	\$119.13
Seaside Park BOE	\$0.00	\$119.13
Most Impacted and Distressed Expended	\$0.00	\$119.13
Match Contributed	\$0.00	\$0.00

Ancillary Activities

Responsible Organization	Activity Type	Project #	Grantee Activity #	Activity Title	Program Income Account
Seaside Park BOE	Public services	S01InfrastructureR4	NFCS-Seaside Park BOE-Public Services- LMI-R4	NFCS Seaside Park BOE Public Services LMI R4	General Account

Activity Description:

This Program will provide critical funding support to Local Governments and Public-School Districts in the nine most impacted counties (Atlantic, Bergen, Cape May, Essex, Hudson, Middlesex, Monmouth, Ocean, and Union) that lack resources to provide some, or all, of the FEMA Public Assistance (PA) program required non-federal match (10 percent) using US Department of Housing and Urban Development (HUD) Community Development Block Grant Disaster Recovery (CDBG-DR) funds. These funds are Limited to Category A (Debris Removal) and Category B (Public Services) obligated projects.

Location Description:

Seaside Park Board of Education, Ocean County, New Jersey, 08752



Activity Progress Narrative:

none

Accomplishments Performance Measures

	This Report Period	Cumulative Actual Total / Expected
	Total	Total
# of public facilities	0	1/1

Beneficiaries Performance Measures

	Benefici	Beneficiaries - Area Benefit Census		
	Low	Mod	Total	Low/Mod
# of Persons	0	0	0	0
LMI%:				58.42

Activity Locations

No Activity Locations found.

Other Funding Sources Budgeted - Detail

No Other Match Funding Sources Found

Other Funding Sources No Other Funding Sources Found Total Other Funding Sources



Grantee Activity Number: Activity Title:

Activitiy Category:

Public services **Project Number:** S01InfrastructureR5E **Projected Start Date:** 06/25/2017 **Benefit Type:** Area Benefit (Census)

National Objective: Urgent Need

NFCS-Toms River-Public Services-UN-R5E NFCS Toms River Public Services UN R5E

Activity Status: Completed Project Title: Infrastructure Projected End Date: 09/11/2020 Completed Activity Actual End Date: 09/10/2020 Responsible Organization: Toms River

Overall Total Projected Budget from All Sources	Jul 1 thru Sep 30, 2020 N/A	To Date \$280,358.43
Total Budget	(\$493,145.03)	\$280,358.43
Total Obligated	(\$493,145.03)	\$280,358.43
Total Funds Drawdown	\$0.00	\$280,358.43
Program Funds Drawdown	\$0.00	\$280,358.43
Program Income Drawdown	\$0.00	\$0.00
Program Income Received	\$0.00	\$0.00
Total Funds Expended	\$0.00	\$280,358.43
Toms River	\$0.00	\$280,358.43
Most Impacted and Distressed Expended	\$0.00	\$280,358.43
Match Contributed	\$0.00	\$0.00

Ancillary Activities

Toms River Public services S01InfrastructureR4 NFCS-Toms River- Public Services-UN-R4 NFCS Toms River- Public Services UN NFCS Toms River- General Action	Responsible Organization	Activity Type	Project #	Grantee Activity #	Activity Title	Program Incom Account
Toms River Public services Public Services-UN-R4 Public Services UN General Ad	Toms River	Public services	S01InfrastructureR4	NFCS-Toms River- Public Services-UN-R4	Public Services UN	General Account

Activity Description:

This Program will provide critical funding support to Local Governments and Public-School Districts in the nine most impacted counties (Atlantic, Bergen, Cape May, Essex, Hudson, Middlesex, Monmouth, Ocean, and Union) that lack resources to provide some, or all, of the FEMA Public Assistance (PA) program required non-federal match (10 percent) using US Department of Housing and Urban Development (HUD) Community Development Block Grant Disaster Recovery (CDBG-DR) funds. These funds are Limited to Category A (Debris Removal) and Category B (Public Services) obligated projects.

Location Description:

Toms River, Ocean County, New Jersey, 08755

Activity Progress Narrative:

none



Accomplishments Performance Measures

	This Report Period	Cumulative Actual Total / Expected
	Total	Total
# of public facilities	0	6/6

Beneficiaries Performance Measures

	Benefic	Beneficiaries - Area Benefit Census		
	Low	Mod	Total	Low/Mod
# of Persons	0	0	0	0
LMI%:				33.65

Activity Locations

No Activity Locations found.

Other Funding Sources Budgeted - Detail

No Other Match Funding Sources Found

Other Funding Sources No Other Funding Sources Found Total Other Funding Sources



WATER-DEP-UN-R5E

WATER DEP UN R5E

Activitiy Category:

Rehabilitation/reconstruction of a public improvement

Project Number:

S01InfrastructureR5E

Projected Start Date:

06/26/2017 **Benefit Type:**

Area Benefit (Census)

National Objective: Low/Mod

Activity Status:

Under Way **Project Title:** Infrastructure **Projected End Date:** 09/30/2022 **Completed Activity Actual End Date:**

Responsible Organization:

NEW JERSEY DEPARTMENT OF ENVIRONMENTAL

Overall	Jul 1 thru Sep 30, 2020	To Date
Total Projected Budget from All Sources	N/A	\$1,138,896.87
Total Budget	\$0.00	\$1,138,896.87
Total Obligated	\$0.00	\$1,138,896.87
Total Funds Drawdown	\$134,389.02	\$556,006.60
Program Funds Drawdown	\$134,389.02	\$556,006.60
Program Income Drawdown	\$0.00	\$0.00
Program Income Received	\$0.00	\$0.00
Total Funds Expended	\$134,389.02	\$556,006.60
NEW JERSEY DEPARTMENT OF ENVIRONMENTAL	\$134,389.02	\$556,006.60
Most Impacted and Distressed Expended	\$53,838.04	\$284,938.96
Match Contributed	\$0.00	\$0.00

Activity Description:

Using Community Development Block Grant-Disaster Recovery (CDBG-DR) funds, the New Jersey Department of Environmental Protection (NJDEP) will use funds to cover the 20% required non-federal match for the EPA program to complete the repair and restoration of wastewater treatment systems and water supply systems, as well as increasing the resiliency and durability of the these systems to help mitigate future risk and loss.

Location Description:

Counties: Atlantic, Passaic, Essex, and Hudson.

Activity Progress Narrative:

The expenditure in the third quarter of 2020 was for a salary reimbursement processed on July 29, 2020. The salaries covered the period of May 25, 2019 through May 22, 2020.

Accomplishments Performance Measures

No Accomplishments Performance Measures





Beneficiaries Performance Measures

	Beneficiaries - Area Benefit Census			
	Low	Mod	Total	Low/Mod
# of Persons	0	0	0	0
LMI%:				60.44

Activity Locations

No Activity Locations found.

Other Funding Sources Budgeted - Detail

No Other Match Funding Sources Found

Other Funding Sources

No Other Funding Sources Found Total Other Funding Sources Amount

Project # / S01PlanningR1 / Planning

Grantee Activity Number: Activity Title:	PLANNING-DCA-R1 PLANNING DCA R1
Activitiy Category:	Activity Status:
Planning	Completed
Project Number:	Project Title:

S01PlanningR1 Projected Start Date: 05/13/2013

Benefit Type: Area Benefit (Census)

National Objective: N/A

Project Title: Planning Projected End Date: 05/12/2015 Completed Activity Actual End Date:

Responsible Organization:

New Jersey Department of Community Affairs

Overall	Jul 1 thru Sep 30, 2020	To Date
Total Projected Budget from All Sources	N/A	\$2,922,208.98
Total Budget	\$0.00	\$2,922,208.98
Total Obligated	\$0.00	\$2,922,208.98
Total Funds Drawdown	\$0.00	\$2,922,208.98
Program Funds Drawdown	\$0.00	\$2,922,208.98
Program Income Drawdown	\$0.00	\$0.00
Program Income Received	\$0.00	\$0.00
Total Funds Expended	\$0.00	\$2,922,208.98



New Jersey Department of Community Affairs	\$0.00	\$2,922,208.98
Most Impacted and Distressed Expended	(\$5,399.43)	\$2,857,585.65
Match Contributed	\$0.00	\$0.00

Activity Description:

Administrative (Historic Preservation, Archeological and other Mitigation) activities required for the implementation of Programs.

Location Description:

101 S. Broad Street, Trenton, Mercer County, New Jersey, 08625

Activity Progress Narrative:

Accomplishments Performance Measures

No Accomplishments Performance Measures

Beneficiaries Performance Measures

	Benefic	Beneficiaries - Area Benefit Census		
	Low	Mod	Total	Low/Mod
# of Persons	0	0	0	0
LMI%:				36.3

Activity Locations

No Activity Locations found.

Other Funding Sources Budgeted - Detail

No Other Match Funding Sources Found

Other Funding Sources No Other Funding Sources Found Total Other Funding Sources Amount

Project # / S01PlanningR2 / Planning

PLANNING-DCA-R2
PLANNING DCA R2
Activity Status:
Completed
Project Title:
Planning
Projected End Date:
07/28/2016
Completed Activity Actual End Date:
Responsible Organization:
New Jersey Department of Community Affairs



Overall	Jul 1 thru Sep 30, 2020	To Date
Total Projected Budget from All Sources	N/A	\$696,731.70
Total Budget	\$0.00	\$696,731.70
Total Obligated	\$0.00	\$696,731.70
Total Funds Drawdown	\$0.00	\$696,731.70
Program Funds Drawdown	\$0.00	\$696,731.70
Program Income Drawdown	\$0.00	\$0.00
Program Income Received	\$0.00	\$0.00
Total Funds Expended	\$0.00	\$696,731.70
New Jersey Department of Community Affairs	\$0.00	\$696,731.70
Most Impacted and Distressed Expended	(\$1,287.37)	\$681,323.79
Match Contributed	\$0.00	\$0.00

Activity Description:

Administrative (Historic Preservation, Archeological and other Mitigation) activities required for the implementation of Programs.

Location Description:

101 S. Broad Street, Trenton, Mercer County, New Jersey, 08625

Activity Progress Narrative:

Accomplishments Performance Measures

	This Report Period	Cumulative Actual Total / Expected
	Total	Total
# of Plans or Planning Products	0	0/0

Beneficiaries Performance Measures

	Benefic	Beneficiaries - Area Benefit Census		
	Low	Mod	Total	Low/Mod
# of Persons	0	0	0	0
LMI%:				36.3

Activity Locations

No Activity Locations found.

Other Funding Sources Budgeted - Detail

No Other Match Funding Sources Found



Project # / S01PlanningR3 / Planning

Grantee Activity Number:	PLANNING-DCA-R3
Activity Title:	PLANNING DCA R3

Activitiy Category:	Activity Status:
Planning	Completed
Project Number:	Project Title:
S01PlanningR3	Planning
Projected Start Date:	Projected End Date:
06/01/2015	06/01/2017
Benefit Type: Area Benefit (Census)	Completed Activity Actual End Date:
National Objective:	Responsible Organization:
N/A	New Jersey Department of Community Affairs

Overall	Jul 1 thru Sep 30, 2020	To Date
Total Projected Budget from All Sources	N/A	\$428,903.91
Total Budget	\$0.00	\$428,903.91
Total Obligated	\$0.00	\$428,903.91
Total Funds Drawdown	\$0.00	\$428,903.91
Program Funds Drawdown	\$0.00	\$428,903.91
Program Income Drawdown	\$0.00	\$0.00
Program Income Received	\$0.00	\$0.00
Total Funds Expended	\$0.00	\$428,903.91
New Jersey Department of Community Affairs	\$0.00	\$428,903.91
Most Impacted and Distressed Expended	\$0.00	\$420,506.92
Match Contributed	\$0.00	\$0.00

Activity Description:

Administrative (Historic Preservation, Archeological and other Mitigation) activities required for the implementation of Programs.

Location Description:

101 S. Broad Street, Trenton, Mercer County, New Jersey, 08625

Activity Progress Narrative:



Accomplishments Performance Measures

No Accomplishments Performance Measures

Beneficiaries Performance Measures

	Beneficiaries - Area Benefit Census			
	Low	Mod	Total	Low/Mod
# of Persons	0	0	0	0
LMI%:				36.3

Activity Locations

No Activity Locations found.

Other Funding Sources Budgeted - Detail

No Other Match Funding Sources Found

Other Funding Sources

No Other Funding Sources Found Total Other Funding Sources

Duelest #1		
Project # /	S01PlanningR5 / Planning]
Grantee Activity	Number: LPS-DCA-R	5
Activity Title:	LPS DCA R5	i de la companya de l
Activitiy Category:		Activity Status:
Planning		Completed
Project Number:		Project Title:
S01PlanningR5		Planning
Projected Start Date:		Projected End Date:
06/25/2017		06/25/2019
Benefit Type:		Completed Activity Actual End Date:
Area Benefit (Census)		09/30/2020
National Objective:		Responsible Organization:
N/A		New Jersey Department of Community Affairs

Overall	Jul 1 thru Sep 30, 2020	To Date
Total Projected Budget from All Sources	N/A	\$504,445.71
Total Budget	\$0.00	\$504,445.71
Total Obligated	\$0.00	\$504,445.71
Total Funds Drawdown	\$0.00	\$504,445.71
Program Funds Drawdown	\$0.00	\$504,445.71



Program Income Drawdown	\$0.00	\$0.00
Program Income Received	\$0.00	\$0.00
Total Funds Expended	\$0.00	\$504,445.71
New Jersey Department of Community Affairs	\$0.00	\$504,445.71
Most Impacted and Distressed Expended	\$0.00	\$504,445.71
Match Contributed	\$0.00	\$0.00

Activity Description:

The program provides planning grants to counties and municipal governments in areas significantly impacted by Superstorm Sandy to allow these units of government to hire certified professional planners to assist with short- and medium-term planning needs.

Location Description:

Counties: Atlantic, Bergen, Cape May, Essex, Hudson, Middlesex, Monmouth, Ocean and Union.

Activity Progress Narrative:

Opened for Administrative purposes.

Accomplishments Performance Measures

	This Report Period	Cumulative Actual Total / Expected		
	Total	Total		
# of Plans or Planning Products	0	0/0		

Beneficiaries Performance Measures

	Benefi	Beneficiaries - Area Benefit Census		
	Low	Mod	Total	Low/Mod
# of Persons	0	0	0	0
				10.11
LMI%:				42.11

Activity Locations

No Activity Locations found.

Other Funding Sources Budgeted - Detail

No Other Match Funding Sources Found

Other Funding Sources

No Other Funding Sources Found Total Other Funding Sources



Grantee Activity Number: Activity Title: PLANNING-DCA-R5 PLANNING DCA R5

Activitiy Category: Planning Project Number: S01PlanningR5 Projected Start Date: 12/30/2018 Benefit Type: Area Benefit (Census)

National Objective: N/A

Activity Status: Completed Project Title: Planning Projected End Date: 06/26/2019 Completed Activity Actual End Date:

Responsible Organization:

New Jersey Department of Community Affairs

Overall	Jul 1 thru Sep 30, 2020	To Date
Total Projected Budget from All Sources	N/A	\$49,958.11
Total Budget	\$0.00	\$49,958.11
Total Obligated	\$0.00	\$49,958.11
Total Funds Drawdown	\$0.00	\$49,958.11
Program Funds Drawdown	\$0.00	\$49,958.11
Program Income Drawdown	\$0.00	\$0.00
Program Income Received	\$0.00	\$0.00
Total Funds Expended	\$0.00	\$49,958.11
New Jersey Department of Community Affairs	\$0.00	\$49,958.11
Most Impacted and Distressed Expended	(\$92.31)	\$48,853.31
Match Contributed	\$0.00	\$0.00

Activity Description:

Administrative (Historic Preservation, Archeological and other Mitigation) activities required for the implementation of Programs.

Location Description:

101 S. Broad Street, Trenton, Mercer County, New Jersey, 08625

Activity Progress Narrative:

Accomplishments Performance Measures

	This Report Period	Cumulative Actual Total / Expected
	Total	Total
# of Plans or Planning Products	0	0/0



Beneficiaries Performance Measures

	Beneficiaries - Area Benefit Census			
	Low	Mod	Total	Low/Mod
# of Persons	0) 0	0	0
LMI%:				36.3
LIVII /0.				50.5

Activity Locations

No Activity Locations found.

Other Funding Sources Budgeted - Detail

No Other Match Funding Sources Found

Other Funding Sources

No Other Funding Sources Found Total Other Funding Sources Amount

Community Development Systems Disaster Recovery Grant Reporting System (DRGR)



Grantee Activity Number:

Activity Title:

Activitiy Category:

Planning **Project Number:** S01PlanningR5 **Projected Start Date:** 06/26/2017 **Benefit Type:** Area Benefit (Census) **National Objective:**

N/A

PLANNING-MITI-DEP-BOROUGH OF BEACH HAVEN-R5 PLANNING MITI DEP BOROUGH OF BEACH HAVEN R5

Activity Status:
Completed
Project Title:
Planning
Projected End Date:
06/26/2019
Completed Activity Actual End Date:

Responsible Organization:

NEW JERSEY DEPARTMENT OF ENVIRONMENTAL

Overall	Jul 1 thru Sep 30, 2020	To Date
Total Projected Budget from All Sources	N/A	\$24,999.00
Total Budget	\$0.00	\$24,999.00
Total Obligated	\$0.00	\$24,999.00
Total Funds Drawdown	\$0.00	\$24,999.00
Program Funds Drawdown	\$0.00	\$24,999.00
Program Income Drawdown	\$0.00	\$0.00
Program Income Received	\$0.00	\$0.00
Total Funds Expended	\$0.00	\$24,999.00
NEW JERSEY DEPARTMENT OF ENVIRONMENTAL	\$0.00	\$24,999.00
Most Impacted and Distressed Expended	(\$46.19)	\$24,446.16
Match Contributed	\$0.00	\$0.00

Activity Description:

The NJDEP Historic Preservation Office has awarded a grant to the Borough of Beach Haven to develop design guidelines for Historic District incorporating current FEMA elevation guidelines and flood insurance requirements.

Location Description:

420 Pelham Avenue, Beach Haven, Ocean County, New Jersey, 08008

Activity Progress Narrative:

Accomplishments Performance Measures

	This Report Period	Cumulative Actual Total / Expected
	Total	Total
# of Plans or Planning Products	0	1/1



Beneficiaries Performance Measures

	Benefici	Beneficiaries - Area Benefit Census		
	Low	Mod	Total	Low/Mod
# of Persons	0	0	0	0
LMI%:				35.95

Activity Locations

No Activity Locations found.

Other Funding Sources Budgeted - Detail

No Other Match Funding Sources Found

Other Funding Sources

No Other Funding Sources Found Total Other Funding Sources



Grantee Activity Number: Activity Title:

PLANNING-MITI-DEP-CITY OF CAPE MAY-R5 PLANNING MITI DEP CITY OF CAPE MAY R5

Activitiy Category:	Activity Status:
Planning	Completed
Project Number:	Project Title:
S01PlanningR5	Planning
Projected Start Date:	Projected End Date:
06/26/2017	06/26/2019
Benefit Type: Area Benefit (Census)	Completed Activity Actual End Date:
National Objective:	Responsible Organization:
N/A	NEW JERSEY DEPARTMENT OF ENVIRONMENTAL

Overall	Jul 1 thru Sep 30, 2020	To Date
Total Projected Budget from All Sources	N/A	\$24,999.00
Total Budget	\$0.00	\$24,999.00
Total Obligated	\$0.00	\$24,999.00
Total Funds Drawdown	\$0.00	\$24,999.00
Program Funds Drawdown	\$0.00	\$24,999.00
Program Income Drawdown	\$0.00	\$0.00
Program Income Received	\$0.00	\$0.00
Total Funds Expended	\$0.00	\$24,999.00
NEW JERSEY DEPARTMENT OF ENVIRONMENTAL	\$0.00	\$24,999.00
Most Impacted and Distressed Expended	(\$46.19)	\$24,446.16
Match Contributed	\$0.00	\$0.00

Activity Description:

In accordance with the Grants 106 compliance, the State Historic Preservation Office at the Department of Environmental Protection has awarded a grant to the City of Cape May for the completion of surveys on historic buildings in their Historic District.

Location Description:

City of Cape May, Cape May County, New Jersey, 08204

Activity Progress Narrative:

Accomplishments Performance Measures

	This Report Period	Cumulative Actual Total / Expected
	Total	Total
# of Plans or Planning Products	0	1/1



Beneficiaries Performance Measures

	Benefici	Beneficiaries - Area Benefit Census		
	Low	Mod	Total	Low/Mod
# of Persons	0	0	0	0
LMI%:				56.14

Activity Locations

No Activity Locations found.

Other Funding Sources Budgeted - Detail

No Other Match Funding Sources Found

Other Funding Sources

No Other Funding Sources Found Total Other Funding Sources



Grantee Activity Number: Activity Title:

PLANNING-MITIGATION-DEP-R5 PLANNING MITIGATION DEP R5

Activitiy Category:
Planning
Project Number:
S01PlanningR5
Projected Start Date:
06/26/2017
Benefit Type: Area Benefit (Census)
National Objective:

N/A

Activity Status: Completed Project Title: Planning Projected End Date: 06/26/2019 Completed Activity Actual End Date:

Responsible Organization: NEW JERSEY DEPARTMENT OF ENVIRONMENTAL

Overall	Jul 1 thru Sep 30, 2020	To Date
Total Projected Budget from All Sources	N/A	\$592,496.12
Total Budget	\$0.00	\$592,496.12
Total Obligated	\$0.00	\$592,496.12
Total Funds Drawdown	\$0.00	\$592,496.12
Program Funds Drawdown	\$0.00	\$592,496.12
Program Income Drawdown	\$0.00	\$0.00
Program Income Received	\$0.00	\$0.00
Total Funds Expended	\$0.00	\$592,496.12
NEW JERSEY DEPARTMENT OF ENVIRONMENTAL	\$0.00	\$592,496.12
Most Impacted and Distressed Expended	(\$1,094.76)	\$579,393.34
Match Contributed	\$0.00	\$0.00

Activity Description:

In accordance with the Grants 106 compliance, the State Historic Preservation Office at the Department of Environmental Protection will award grants the three projects, Higbee Beach, Ocean City and Hoboken.

Location Description:

Lower Township, and Ocean City in Cape May County; and Hoboken in Hudson County, New Jersey

Activity Progress Narrative:

Accomplishments Performance Measures

	This Report Period	Cumulative Actual Total / Expected
	Total	Total
# of Plans or Planning Products	0	0/0



Beneficiaries Performance Measures

¢of Persons	Benefic	Beneficiaries - Area Benefit Census			
	Low	Mod	Total	Low/Mod	
# of Persons	0	0	0	0	
LMI%:				28.03	

Activity Locations

No Activity Locations found.

Other Funding Sources Budgeted - Detail

No Other Match Funding Sources F	Found
----------------------------------	-------

Other Funding Sources

No Other Funding Sources Found Total Other Funding Sources Amount

Project # / S01PlanningR5E / Planning

Grantee Activity Number:	PLANNING-DCA-R5E
Activity Title:	PLANNING DCA R5E

Activitiy Category: Planning Project Number: S01PlanningR5E Projected Start Date: 06/26/2017 Benefit Type: Area Benefit (Census)

National Objective: N/A

Activity Status: Under Way Project Title: Planning Projected End Date: 09/30/2022 Completed Activity Actual End Date:

Responsible Organization: New Jersey Department of Community Affairs

Overall	Jul 1 thru Sep 30, 2020	To Date
Total Projected Budget from All Sources	N/A	\$288,601.89
Total Budget	\$0.00	\$288,601.89
Total Obligated	\$0.00	\$288,601.89
Total Funds Drawdown	\$21,477.85	\$131,992.48
Program Funds Drawdown	\$21,477.85	\$131,992.48
Program Income Drawdown	\$0.00	\$0.00
Program Income Received	\$0.00	\$0.00
Total Funds Expended	\$21,477.85	\$131,992.48



New Jersey Department of Community Affairs	\$21,477.85	\$131,992.48
Most Impacted and Distressed Expended	\$19,839.33	\$129,073.53
Match Contributed	\$0.00	\$0.00

Ancillary Activities

Responsible Organization	Activity Type	Project #	Grantee Activity #	Activity Title	Program Income Account
New Jersey Department of Community Affairs	Planning	S01PlanningR1	PLANNING-DCA-R1	PLANNING DCA R1	General Account
New Jersey Department of Community Affairs	Planning	S01PlanningR2	PLANNING-DCA-R2	PLANNING DCA R2	General Account
New Jersey Department of Community Affairs	Planning	S01PlanningR3	PLANNING-DCA-R3	PLANNING DCA R3	General Account
New Jersey Department of Community Affairs	Planning	S01PlanningR5	PLANNING-DCA-R5	PLANNING DCA R5	General Account
Activity Description:					

Activity Description:

Administrative (Historic Preservation, Archeological and other Mitigation) activities required for the implementation of Programs.

Location Description:

101 S. Broad Street, Trenton, Mercer County, New Jersey, 08625

Activity Progress Narrative:

DCA incurred \$21,477.85 in expenditures during this quarter in support of overall grant planning and including staff time and a variety of other professional services.

Accomplishments Performance Measures

	This Report Period	Cumulative Actual Total / Expected
	Total	Total
# of Plans or Planning Products	0	0/0

Beneficiaries Performance Measures

	Benefic	Beneficiaries - Area Benefit Census		
	Low	Mod	Total	Low/Mod
# of Persons	0	0	0	0
LMI%:				36.3

Activity Locations

No Activity Locations found.

Other Funding Sources Budgeted - Detail

No Other Match Funding Sources Found

Other Funding Sources

No Other Funding Sources Found Total Other Funding Sources



Grantee Activity Number: Activity Title:

PLANNING-MITIGATION-DEP-R5E PLANNING MITIGATION DEP R5E

Activitiy Category:	Activity Status:
Planning	Under Way
Project Number:	Project Title:
S01PlanningR5E	Planning
Projected Start Date:	Projected End Date:
06/26/2017	09/30/2022
Benefit Type: Area Benefit (Census)	Completed Activity Actual End Date:
National Objective:	Responsible Organization:
N/A	NEW JERSEY DEPARTMENT OF ENVIRONMENTAL

Overall	Jul 1 thru Sep 30, 2020	To Date
Total Projected Budget from All Sources	N/A	\$307,505.88
Total Budget	\$0.00	\$307,505.88
Total Obligated	\$0.00	\$497,493.39
Total Funds Drawdown	\$7,907.56	\$141,084.64
Program Funds Drawdown	\$7,907.56	\$141,084.64
Program Income Drawdown	\$0.00	\$0.00
Program Income Received	\$0.00	\$0.00
Total Funds Expended	\$17,238.46	\$150,415.54
NEW JERSEY DEPARTMENT OF ENVIRONMENTAL	\$17,238.46	\$150,415.54
Most Impacted and Distressed Expended	\$15,455.08	\$147,089.17
Match Contributed	\$0.00	\$0.00

Ancillary Activities

Responsible Organization	Activity Type	Project #	Grantee Activity #	Activity Title	Program Income Account
NEW JERSEY DEPARTMENT OF ENVIRONMENTAL PROTECTION	Planning	S01PlanningR5	PLANNING- MITIGATION-DEP-R5	PLANNING MITIGATION DEP R5	General Account

Activity Description:

In accordance with the Grants 106 compliance, the State Historic Preservation Office at the Department of Environmental Protection will award grants the three projects, Higbee Beach, Ocean City and Hoboken.

Location Description:

Lower Township, and Ocean City in Cape May County; and Hoboken in Hudson County, New Jersey.

Activity Progress Narrative:

This activity represents four planning projects. All three DPMC procured projects (Ocean City, Hoboken, and Higbee Beach) have been completed and are closed out. The fourth project is HPO Report Scanning. Scanning is underway with DORES, and five batches totaling approximately 1800 reports have been scanned and downloaded. Batch 5 is currently being processed by HPO staff and Batch 6 is being prepared for transfer to DORES for scanning. While the current COVID-19 situation did slow the completion of scanning for Batch 5



during the summer, that work was completed and transferred back to HPO early this Fall. HPO staff continue to process the scanned documents during the remote working directive, and have resumed in-house scanning for materials too fragile or unique for processing by DORES.

Accomplishments Performance Measures

	This Report Period	Cumulative Actual Total / Expected
	Total	Total
# of Plans or Planning Products	0	4/4

Beneficiaries Performance Measures

No Beneficiaries Performance Measures found.

Activity Locations

No Activity Locations found.

Other Funding Sources Budgeted - Detail

No Other Match Funding Sources Found

Other Funding Sources No Other Funding Sources Found Total Other Funding Sources Amount

Project # / S01RebByDesR3 / Rebuild By Design

Grantee Activity Number:	RBD-DEP-HOBOKEN/HUDSON-R3
Activity Title:	RBD DEP HOBOKEN/HUDSON R3

Activitiy Category:

Rehabilitation/reconstruction of a public improvement **Project Number:**

S01RebByDesR3 Projected Start Date:

06/01/2015

Benefit Type: Area Benefit (Census)

National Objective: Urgent Need Activity Status: Under Way Project Title: Rebuild By Design Projected End Date: 09/30/2022 Completed Activity Actual End Date:

Responsible Organization: NEW JERSEY DEPARTMENT OF ENVIRONMENTAL

Overall Jul 1 thru Sep 30, 2020 To Date Total Projected Budget from All Sources N/A \$19,197,500.00 Total Budget \$0.00 \$19,197,500.00 Total Obligated \$0.00 \$19,197,500.00 Total Funds Drawdown \$361,242.29 \$18,017,933.80



Program Funds Drawdown	\$361,242.29	\$18,017,933.80
Program Income Drawdown	\$0.00	\$0.00
Program Income Received	\$0.00	\$0.00
Total Funds Expended	\$465,232.29	\$18,119,433.32
NEW JERSEY DEPARTMENT OF ENVIRONMENTAL	\$465,232.29	\$18,119,433.32
Most Impacted and Distressed Expended	\$465,232.29	\$18,119,433.32
Match Contributed	\$0.00	\$0.00

Activity Description:

The Hudson River project, known as the Resist, Delay, Store, Discharge project, is a comprehensive urban water strategy that would deploy programmed hard infrastructure and soft landscape for coastal defense (resist); generate policy recommendations, guidelines and urban infrastructure to slow rainwater runoff (delay); develop a circuit of interconnected green infrastructure to store and direct excess rainwater (store); and deploy water pumps and alternative routes to support drainage (discharge). As proposed, a variety of flood risk reduction infrastructure will be built along the Hudson River in order to reduce flood waters, including at Weehawken Cove (to protect Hoboken, Weehawken and critical regional utilities) and by the Hoboken Ferry Terminal. Along Hoboken's downtown thoroughfare, green infrastructure measures, such as permeable paving and rain gardens, would help manage the city's surface water and reduce the risk of flash flooding from rain while enhancing the cityscape. Along NJ Transit's Hudson-Bergen Light Rail, otherwise discrete rainwater storage initiatives would be connected to make a green circuit. This system would serve as the foundations of a parallel green drainage infrastructure that would reduce the risk of flash flooding from rain, filtering and cleaning storm water and serving as a park for the community. A feasibility study will be completed to determine the final scope of the project and area benefiting. Per HUD waiver this activity has been exempted from the LMI calculation.

Location Description:

Hoboken, Jersey City, and Weehawken in Hudson County, New Jersey.

Activity Progress Narrative:

RBDH received a waiver to exclude the project from the calculation of the State¿s overall LMI benefit calculation in APA 24. The Design of the project is ongoing. Design of the Resist Alignment continues and is at 100% on most of the technical components with Landscape Architecture and Park Design at approximately 65% complete. The Sewer System Modification (SSM) contract is currently out for bid. A Pre-Bid Conference call for prospective bidders was held on September 24th with anticipated award during the next quarter. Work continues to secure property easements (temporary construction and permanent), from private and public entities for the project area. Expenses were incurred this quarter in mutiple rounds of funding.

Accomplishments Performance Measures

No Accomplishments Performance Measures

Beneficiaries Performance Measures

No Beneficiaries Performance Measures found.

Activity Locations

No Activity Locations found.

Other Funding Sources Budgeted - Detail

No Other Match Funding Sources Found

Other Funding Sources No Other Funding Sources Found Total Other Funding Sources





Grantee Activity Number: Activity Title:

RBD-DEP-MEADOWLANDS-LMI-R3
RBD DEP MEADOWLANDS LMI R3

Activitiy Category:

Rehabilitation/reconstruction of a public improvement

Project Number:

S01RebByDesR3

Projected Start Date: 06/01/2015

Benefit Type:

Area Benefit (Census)

National Objective:

Urgent Need

Activity Status: Under Way Project Title: Rebuild By Design Projected End Date: 09/30/2022 Completed Activity Actual End Date:

Responsible Organization:

NEW JERSEY DEPARTMENT OF ENVIRONMENTAL

Overall Total Projected Budget from All Sources	Jul 1 thru Sep 30, 2020 N/A	To Date \$26,701,778.75
Total Budget	\$0.00	\$26,701,778.75
Total Obligated	\$0.00	\$26,701,778.75
Total Funds Drawdown	\$1,585,659.51	\$24,711,580.39
Program Funds Drawdown	\$1,585,659.51	\$24,711,580.39
Program Income Drawdown	\$0.00	\$0.00
Program Income Received	\$0.00	\$0.00
Total Funds Expended	\$1,585,659.51	\$24,711,580.39
NEW JERSEY DEPARTMENT OF ENVIRONMENTAL	\$1,585,659.51	\$24,711,580.39
Most Impacted and Distressed Expended	\$1,585,659.51	\$24,711,580.39
Match Contributed	\$0.00	\$0.00

Ancillary Activities

Responsible Organization	Activity Type	Project #	Grantee Activity #	Activity Title	Program Income Account
NEW JERSEY DEPARTMENT OF ENVIRONMENTAL PROTECTION	Rehabilitation/reconstru ction of a public improvement	S01RebByDesR4	RBD-DEP- MEADOWLANDS-LMI- R4	RBD DEP MEADOWLANDS LMI R4	General Account
NEW JERSEY DEPARTMENT OF ENVIRONMENTAL PROTECTION	Rehabilitation/reconstru ction of a public improvement	S01RebByDesR5	RBD-DEP- MEADOWLANDS-LMI- R5	RBD DEP MEADOWLANDS LMI R5	General Account

Activity Description:

The New Meadowlands project proposes an integrated vision of protecting, connecting and growing the Meadowlands. The project as proposed consists of two principle pieces of new infrastructure: the Meadowpark and the Meadowband. The Meadowpark is a large natural reserve made accessible to the public that will also offer flood risk reduction. It would connect and expand marshland restoration efforts. Around and across the Meadowpark, the team proposes an intricate system of berms and marshes. These will protect against ocean surges and collect rainfall, reducing sewer overflows in adjacent towns. The Meadowband, a raised berm that could potentially include transportation across the top, lies at the edge of the Meadowpark. It offers flood protection, connections between towns and wetlands, and will provide opportunities for towns to grow. A feasibility study will be completed to determine the final scope of the project and area benefiting.



Location Description:

Carlstadt, Little Ferry, Moonachie, South Hackensack, and Teterboro in Bergen County, New Jersey.

Activity Progress Narrative:

During this quarter, the Rebuild by Design Meadowlands Project Team continued the design phase of the Selected Alternative (¿Alternative 3 Build Plan¿) which will be constructed with the allocated US Department of Housing and Urban Development, Community Development Block Grant funds. Expenditures were made in R3 and R4 this quarter.

Accomplishments Performance Measures

No Accomplishments Performance Measures

Beneficiaries Performance Measures

	Beneficiaries - Area Benefit Census			
	Low	Mod	Total	Low/Mod
# of Persons	0	0	0	0
LMI%:				44.37

Activity Locations

No Activity Locations found.

Other Funding Sources Budgeted - Detail

No Other Match Funding Sources Found

Other Funding Sources

No Other Funding Sources Found **Total Other Funding Sources**

Amount

Project # / S01RebByDesR4 / Rebuild By Design

Grantee Activity Number:	RBD-DEP-HOBOKEN/HUDSON-R4
Activity Title:	RBD DEP HOBOKEN/HUDSON R4

Activitiy Category: Rehabilitation/reconstruction of a public improvement

Project Number:

S01RebByDesR4

Projected Start Date: 12/29/2014

Benefit Type: Area Benefit (Census)

National Objective: **Urgent Need**

Activity Status: Under Way **Project Title:** Rebuild By Design **Projected End Date:** 09/30/2022 **Completed Activity Actual End Date:**

Responsible Organization: NEW JERSEY DEPARTMENT OF ENVIRONMENTAL

Overall

Total Projected Budget from All Sources

Jul 1 thru Sep 30, 2020 N/A

To Date \$20,589,367.66



Total Budget	\$0.00	\$20,589,367.66
Total Obligated	\$0.00	\$20,589,367.66
Total Funds Drawdown	\$4,888,674.07	\$19,309,226.68
Program Funds Drawdown	\$4,888,674.07	\$19,309,226.68
Program Income Drawdown	\$0.00	\$0.00
Program Income Received	\$0.00	\$0.00
Total Funds Expended	\$2,964,490.53	\$19,309,226.68
NEW JERSEY DEPARTMENT OF ENVIRONMENTAL	\$2,964,490.53	\$19,309,226.68
Most Impacted and Distressed Expended Match Contributed	\$2,964,490.53 \$0.00	\$19,309,226.68 \$0.00

Ancillary Activities

Responsible Organization	Activity Type	Project #	Grantee Activity #	Activity Title	Program Income Account
NEW JERSEY DEPARTMENT OF ENVIRONMENTAL PROTECTION	Rehabilitation/reconstru ction of a public improvement	S01RebByDesR3	RBD-DEP- HOBOKEN/HUDSON- R3	RBD DEP HOBOKEN/HUDSON R3	General Account
NEW JERSEY DEPARTMENT OF ENVIRONMENTAL PROTECTION	Rehabilitation/reconstru ction of a public improvement	S01RebByDesR5	RBD-DEP- HOBOKEN/HUDSON- R5	RBD DEP HOBOKEN/HUDSON R5	General Account

Activity Description:

The Hudson River project, known as the "Resist, Delay, Store, Discharge" project, is a comprehensive urban water strategy that would deploy programmed hard infrastructure and soft landscape for coastal defense (resist); generate policy recommendations, guidelines and urban infrastructure to slow rainwater runoff (delay); develop a circuit of interconnected green infrastructure to store and direct excess rainwater (store); and deploy water pumps and alternative routes to support drainage (discharge). As proposed, a variety of flood risk reduction infrastructure will be built along the Hudson River in order to reduce flood waters, including at Weehawken Cove (to protect Hoboken, Weehawken and critical regional utilities) and by the Hoboken Ferry Terminal. Along Hoboken's downtown thoroughfare, green infrastructure measures, such as permeable paving and rain gardens, would help manage the city's surface water and reduce the risk of flash flooding from rain while enhancing the cityscape. Along NJ Transit's Hudson-Bergen Light Rail, otherwise discrete rainwater storage initiatives would be connected to make a "green circuit." This system would serve as the foundations of a parallel green drainage infrastructure that would reduce the risk of flash flooding from rain, filtering and cleaning storm water and serving as a park for the community. A feasibility study will be completed to determine the final scope of the project and area benefiting. Per HUD waiver this activity has been exempted from the LMI calculation.

Location Description:

Hoboken, Jersey City and Weehawken in Hudson County, New Jersey.

Activity Progress Narrative:

RBDH received a waiver to exclude the project from the calculation of the State¿s overall LMI benefit calculation in APA 24. The Design of the project is ongoing. Design of the Resist Alignment continues and is at 100% on most of the technical components with Landscape Architecture and Park Design at approximately 65% complete. The Sewer System Modification (SSM) contract is currently out for bid. A Pre-Bid Conference call for prospective bidders was held on September 24th with anticipated award during the next quarter. Work continues to secure property easements (temporary construction and permanent), from private and public entities for the project area. Expenses were incurred this quarter in multiple rounds of funding.

Accomplishments Performance Measures

	This Report Period	Cumulative Actual Total / Expected
	Total	Total
# of Linear feet of Public	0	0/13200



Beneficiaries Performance Measures

	Benefic	Beneficiaries - Area Benefit Census		
	Low	Mod	Total	Low/Mod
# of Persons	0	0	0	0
LMI%:				44.3

Activity Locations

No Activity Locations found.

Other Funding Sources Budgeted - Detail

No Other Match Funding Sources Found

Other Funding Sources

No Other Funding Sources Found Total Other Funding Sources



RBD	-DEP	-MEA	DOWL	ANDS	-LMI-R4
DBU					

Activitiy Category:

Rehabilitation/reconstruction of a public improvement

Project Number:

S01RebByDesR4

Projected Start Date: 12/29/2016

Benefit Type:

Area Benefit (Census)

National Objective:

Low/Mod

Activity Status: Under Way Project Title: Rebuild By Design Projected End Date: 09/30/2022 Completed Activity Actual End Date:

Responsible Organization:

NEW JERSEY DEPARTMENT OF ENVIRONMENTAL

Overall	Jul 1 thru Sep 30, 2020	To Date
Total Projected Budget from All Sources	N/A	\$26,718,618.05
Total Budget	\$0.00	\$26,718,618.05
Total Obligated	\$0.00	\$26,718,618.05
Total Funds Drawdown	\$2,717,309.06	\$7,772,272.23
Program Funds Drawdown	\$2,717,309.06	\$7,772,272.23
Program Income Drawdown	\$0.00	\$0.00
Program Income Received	\$0.00	\$0.00
Total Funds Expended	\$4,218,601.25	\$9,276,975.61
NEW JERSEY DEPARTMENT OF ENVIRONMENTAL	\$4,218,601.25	\$9,276,975.61
Most Impacted and Distressed Expended	\$4,218,601.25	\$9,276,975.61
Match Contributed	\$0.00	\$0.00

Activity Description:

The "New Meadowlands" project proposes an integrated vision of protecting, connecting and growing the Meadowlands. The project as proposed consists of two principle pieces of new infrastructure: the "Meadowpark" and the "Meadowband." The Meadowpark is a large natural reserve made accessible to the public that will also offer flood risk reduction. It would connect and expand marshland restoration efforts. Around and across the Meadowpark, the team proposes an intricate system of berms and marshes. These will protect against ocean surges and collect rainfall, reducing sewer overflows in adjacent towns. The Meadowband, a raised berm that could potentially include transportation across the top, lies at the edge of the Meadowpark. It offers flood protection, connections between towns and wetlands, and will provide opportunities for towns to grow. A feasibility study will be completed to determine the final scope of the project and area benefiting.

Location Description:

Carlstadt, Little Ferry, Moonachie, South Hackensack, and Teterboro in Bergen County, New Jersey.

Activity Progress Narrative:

During this quarter, the Rebuild by Design Meadowlands Project Team continued the design phase of the Selected Alternative (¿Alternative 3 Build Plan¿) which will be constructed with the allocated US Department of Housing and Urban Development, Community Development Block Grant funds. Expenditures were made in R3 and R4 this quarter.

Accomplishments Performance Measures				
	This Report Period	Cumulative Actual Total / Expected		
	Total	Total		
# of Linear feet of Public	0	0/18700		

	Benefic	Beneficiaries - Area Benefit Census		
	Low	Mod	Total	Low/Mod
# of Persons	0	0	0	0
LMI%:				45.39

Activity Locations

No Activity Locations found.

Other Funding Sources Budgeted - Detail

No Other Match Funding Sources Found

Other Funding Sources No Other Funding Sources Found Total Other Funding Sources Amount

Project # / S01RebByDesR5 / Rebuild By Design

Grantee Activity Number:	RBD-DEP-HOBOKEN/HUDSON-R5
Activity Title:	RBD DEP HOBOKEN/HUDSON R5

Activitiy Category:

Rehabilitation/reconstruction of a public improvement

Project Number:

S01RebByDesR5

Projected Start Date: 06/26/2017

Benefit Type: Area Benefit (Census)

National Objective: Urgent Need

Activity Status:

Under Way **Project Title:** Rebuild By Design **Projected End Date:** 09/30/2022 **Completed Activity Actual End Date:**

Responsible Organization:

NEW JERSEY DEPARTMENT OF ENVIRONMENTAL

Overall

Total Projected Budget from All Sources Total Budget Total Obligated Total Funds Drawdown
 Jul 1 thru Sep 30, 2020
 T

 N/A
 \$

 \$0.00
 \$

 \$0.00
 \$

 \$2,608,436.89
 \$

To Date

\$189,613,132.34 \$189,613,132.34 \$189,613,132.34 \$2,820,485.27



Program Funds Drawdown	\$2,608,436.89	\$2,820,485.27
Program Income Drawdown	\$0.00	\$0.00
Program Income Received	\$0.00	\$0.00
Total Funds Expended	\$2,609,046.39	\$2,822,390.47
NEW JERSEY DEPARTMENT OF ENVIRONMENTAL	\$2,609,046.39	\$2,822,390.47
Most Impacted and Distressed Expended	\$2,609,046.39	\$2,822,390.47
Match Contributed	\$0.00	\$0.00

Activity Description:

The Hudson River project, known as the Resist, Delay, Store, Discharge project, is a comprehensive urban water strategy that would deploy programmed hard infrastructure and soft landscape for coastal defense (resist); generate policy recommendations, guidelines and urban infrastructure to slow rainwater runoff (delay); develop a circuit of interconnected green infrastructure to store and direct excess rainwater (store); and deploy water pumps and alternative routes to support drainage (discharge). As proposed, a variety of flood risk reduction infrastructure will be built along the Hudson River in order to reduce flood waters, including at Weehawken Cove (to protect Hoboken, Weehawken and critical regional utilities) and by the Hoboken Ferry Terminal. Along Hoboken's downtown thoroughfare, green infrastructure measures, such as permeable paving and rain gardens, would help manage the city's surface water and reduce the risk of flash flooding from rain while enhancing the cityscape. Along NJ Transits Hudson-Bergen Light Rail, otherwise discrete rainwater storage initiatives would be connected to make a green circuit. This system would serve as the foundations of a parallel green drainage infrastructure that would reduce the risk of flash flooding from rain, filtering and cleaning storm water and serving as a park for the community. A feasibility study will be completed to determine the final scope of the project and area benefiting. Per the HUD waiver this activity is exempt for the LMI calculation.

Location Description:

Hoboken, Jersey City, and Weehawken in Hudson County, New Jersey.

Activity Progress Narrative:

RBDH received a waiver to exclude the project from the calculation of the State¿s overall LMI benefit calculation in APA 24. The Design of the project is ongoing. Design of the Resist Alignment continues and is at 100% on most of the technical components with Landscape Architecture and Park Design at approximately 65% complete. The Sewer System Modification (SSM) contract is currently out for bid. A Pre-Bid Conference call for prospective bidders was held on September 24th with anticipated award during the next quarter. Work continues to secure property easements (temporary construction and permanent), from private and public entities for the project area. Expenses were incurred this quarter in multiple rounds of funding.

Accomplishments Performance Measures

No Accomplishments Performance Measures

Beneficiaries Performance Measures

	Beneficiaries - Area Benefit Census			
	Low	Mod	Total	Low/Mod
# of Persons	0	0	0	0
LMI%:				44.3

Activity Locations

No Activity Locations found.

Other Funding Sources Budgeted - Detail

No Other Match Funding Sources Found



Project # / S01RentHsgR1 / Rental Housing

Grantee Activity Number: Activity Title:

INCLL-DCA-LMI-R1 INCENTIVE FOR LANDLORDS DCA LMI R1

Activitiy Category: Affordable Rental Housing Project Number: S01RentHsgR1 Projected Start Date: 05/13/2013 Benefit Type: Direct Benefit (Households)

National Objective:

Low/Mod

Activity Status: Completed Project Title: Rental Housing Projected End Date: 05/12/2015 Completed Activity Actual End Date:

Responsible Organization:

New Jersey Department of Community Affairs

Overall	Jul 1 thru Sep 30, 2020	To Date
Total Projected Budget from All Sources	N/A	\$3,603,537.99
Total Budget	\$0.00	\$3,603,537.99
Total Obligated	\$0.00	\$3,603,537.99
Total Funds Drawdown	\$0.00	\$3,603,537.99
Program Funds Drawdown	\$0.00	\$3,603,537.99
Program Income Drawdown	\$0.00	\$0.00
Program Income Received	\$0.00	\$0.00
Total Funds Expended	\$0.00	\$3,603,537.99
New Jersey Department of Community Affairs	\$0.00	\$3,603,537.99
Most Impacted and Distressed Expended	(\$164,348.94)	\$3,274,840.11
Match Contributed	\$0.00	\$0.00

Activity Description:

Superstorm Sandy significantly reduced rental stock in New Jersey, placing upward pressure on rental prices and making rental housing less affordable. This program supports the needs of displaced LMI households by making rental housing more affordable. Incentive payments will be provided to qualified rental property owners to subsidize the cost of rents.

Location Description:

Counties: Atlantic, Bergen, Camden, Cape May, Essex, Hudson, Mercer, Middlesex, Monmouth, Ocean, and Union.



Accomplishments Performance Measures

	This Report Period	Cumulative Actual Total / Expected
	Total	Total
# of Properties	0	0/0
	This Report Period	Cumulative Actual Total / Expected
	Total	Total
# of Housing Units	0	0/0
# of Multifamily Units	0	0/0

Beneficiaries Performance Measures

	This Report Period		Cumulat	Cumulative Actual Total / Expected			
	Low	Mod	Total	Low	Mod	Total	Low/Mod
# of Households	0	0	0	0/0	0/0	0/0	0
# Renter Households	0	0	0	0/0	0/0	0/0	0

Activity Locations

No Activity Locations found.

Other Funding Sources Budgeted - Detail

No Other Match Funding Sources Found

Other Funding Sources No Other Funding Sources Found Total Other Funding Sources



SRP-DCA-LMI-R1

SMALL RENTAL PROPERTIES DCA LMI R1

Activitiy Category:

Rehabilitation/reconstruction of residential structures

Project Number:

S01RentHsgR1

Projected Start Date:

05/13/2013

Benefit Type: Direct Benefit (Households)

National Objective:

Low/Mod

Activity Status: Completed **Project Title: Rental Housing Projected End Date:** 05/12/2015 **Completed Activity Actual End Date:**

Responsible Organization:

New Jersey Department of Community Affairs

Overall	Jul 1 thru Sep 30, 2020	To Date
Total Projected Budget from All Sources	N/A	\$25,767,242.12
Total Budget	\$0.00	\$25,767,242.12
Total Obligated	\$0.00	\$25,767,242.12
Total Funds Drawdown	\$0.00	\$25,767,242.12
Program Funds Drawdown	\$0.00	\$25,767,242.12
Program Income Drawdown	\$0.00	\$0.00
Program Income Received	\$0.00	\$0.00
Total Funds Expended	\$0.00	\$25,767,242.12
New Jersey Department of Community Affairs	\$0.00	\$25,767,242.12
Most Impacted and Distressed Expended	(\$739.92)	\$25,601,182.51
Match Contributed	\$0.00	\$0.00

Activity Description:

The New Jersey Fund for the Landlord Rental Repair Program (the "Program" or "LRRP") is designed to restore small rental properties that were damaged by Superstorm Sandy and that are currently vacant. In addition to increasing the supply of affordable rental housing in areas that were damaged by the storm, the Program will also serve to help revitalize damaged neighborhoods by transforming blighted vacant residential buildings into newly renovated rental properties. The Program will help Landlords ("Landlords") whose residential rental housing businesses were damaged by Superstorm Sandy to recover, enabling them to offer rental housing at affordable rates to low-to-moderate income households and contribute to the local economy through the purchase of goods and services necessary to operate their property.

Location Description:

Counties: Atlantic, Bergen, Burlington, Camden, Cape May, Cumberland, Essex, Gloucester, Hudson, Mercer, Middlesex, Monmouth, Ocean, Passaic, Somerset, Sussex and Union County.

Activity Progress Narrative:





Accomplishments Performance Measures

	This Report Period	Cumulative Actual Total / Expected
	Total	Total
# of Properties	0	0/0
# of Substantially Rehabilitated	0	0/0
# of Elevated Structures	0	0/0

	This Report Period	Cumulative Actual Total / Expected
	Total	Total
# of Housing Units	0	0/0
# of Singlefamily Units	0	0/0

Beneficiaries Performance Measures

		This Report Period		Cumula	Cumulative Actual Total / Expected		
	Low	Mod	Total	Low	Mod	Total	Low/Mod
# of Households	0	0	0	0/0	0/0	0/0	0
# Renter Households	0	0	0	0/0	0/0	0/0	0

Activity Locations

No Activity Locations found.

Other Funding Sources Budgeted - Detail

No Other Match Funding Sources Found

Other Funding Sources No Other Funding Sources Found

Total Other Funding Sources

Project # / S01RentHsgR2 / Rental Housing

Grantee Activity Number:	INCLL-DCA-LMI-R2
Activity Title:	INCENTIVE FOR LANDLORDS DCA LMI R2

Activitiy Category:	Activity Status:
Affordable Rental Housing	Completed
Project Number:	Project Title:
S01RentHsgR2	Rental Housing
Projected Start Date:	Projected End Date:
07/29/2014	07/28/2016
Benefit Type: Direct Benefit (Households)	Completed Activity Actual End Date:
National Objective:	Responsible Organization:
Low/Mod	New Jersey Department of Community Affairs

Overall Total Projected Budget from All Sources	Jul 1 thru Sep 30, 2020 N/A	To Date \$1,476,379.28
Total Budget	\$0.00	\$1,476,379.28
Total Obligated	\$0.00	\$1,476,379.28



Total Funds Drawdown	\$0.00	\$1,476,379.28
Program Funds Drawdown	\$0.00	\$1,476,379.28
Program Income Drawdown	\$0.00	\$0.00
Program Income Received	\$0.00	\$0.00
Total Funds Expended	\$0.00	\$1,476,379.28
New Jersey Department of Community Affairs	\$0.00	\$1,476,379.28
Most Impacted and Distressed Expended	(\$67,334.21)	\$1,341,710.86
Match Contributed	\$0.00	\$0.00

Activity Description:

Superstorm Sandy significantly reduced rental stock in New Jersey, placing upward pressure on rental prices and making rental housing less affordable. This program supports the needs of displaced LMI households by making rental housing more affordable. Incentive payments will be provided to qualified rental property owners to subsidize the cost of rents.

Location Description:

Counties: Atlantic, Bergen, Camden, Cape May, Essex, Hudson, Mercer, Middlesex, Monmouth, Ocean, and Union.

Activity Progress Narrative:

Accomplishments Performance Measures

	This Report Period	Cumulative Actual Total / Expected
	Total	Total
# of Properties	0	0/0
	This Report Period	Cumulative Actual Total / Expected
	Total	Total
# of Housing Units	0	0/0
# of Singlefamily Units	0	0/0

Beneficiaries Performance Measures

	This Report Period		Cumula	Cumulative Actual Total / Expected			
	Low	Mod	Total	Low	Mod	Total	Low/Mod
# of Households	0	0	0	0/0	0/0	0/0	0
# Renter Households	0	0	0	0/0	0/0	0/0	0

Activity Locations

No Activity Locations found.

Other Funding Sources Budgeted - Detail

No Other Match Funding Sources Found

Other Funding Sources

No Other Funding Sources Found Total Other Funding Sources



SRP-DCA-LMI-R2

SMALL RENTAL PROPERTIES DCA LMI R2

Activitiy Category:

Rehabilitation/reconstruction of residential structures

Project Number:

S01RentHsgR2

Projected Start Date:

07/29/2014

Benefit Type: Direct Benefit (Households)

National Objective:

Low/Mod

Activity Status: Completed **Project Title: Rental Housing Projected End Date:** 07/28/2016 **Completed Activity Actual End Date:**

Responsible Organization:

New Jersey Department of Community Affairs

Overall	Jul 1 thru Sep 30, 2020	To Date
Total Projected Budget from All Sources	N/A	\$4,672,891.88
Total Budget	\$0.00	\$4,672,891.88
Total Obligated	\$0.00	\$4,672,891.88
Total Funds Drawdown	\$0.00	\$4,672,891.88
Program Funds Drawdown	\$0.00	\$4,672,891.88
Program Income Drawdown	\$0.00	\$0.00
Program Income Received	\$0.00	\$0.00
Total Funds Expended	\$0.00	\$4,672,891.88
New Jersey Department of Community Affairs	\$0.00	\$4,672,891.88
Most Impacted and Distressed Expended	(\$134.19)	\$4,642,776.95
Match Contributed	\$0.00	\$0.00

Activity Description:

The New Jersey Fund for the Landlord Rental Repair Program (the "Program" or "LRRP") is designed to restore small rental properties that were damaged by Superstorm Sandy and that are currently vacant. In addition to increasing the supply of affordable rental housing in areas that were damaged by the storm, the Program will also serve to help revitalize damaged neighborhoods by transforming blighted vacant residential buildings into newly renovated rental properties. The Program will help Landlords ("Landlords") whose residential rental housing businesses were damaged by Superstorm Sandy to recover, enabling them to offer rental housing at affordable rates to low-to-moderate income households and contribute to the local economy through the purchase of goods and services necessary to operate their property.

Location Description:

Counties: Atlantic, Bergen, Burlington, Camden, Cape May, Cumberland, Essex, Gloucester, Hudson, Mercer, Middlesex, Monmouth, Ocean, Passaic, Somerset, Sussex and Union County.

Activity Progress Narrative:





Accomplishments Performance Measures

	This Report Period	Cumulative Actual Total / Expected
	Total	Total
# of Properties	0	0/0
# of Substantially Rehabilitated	0	0/0
# of Elevated Structures	0	0/0

	This Report Period	Cumulative Actual Total / Expected
	Total	Total
# of Housing Units	0	0/0
# of Singlefamily Units	0	0/0

Beneficiaries Performance Measures

		This Report Period		Cumula	Cumulative Actual Total / Expected		
	Low	Mod	Total	Low	Mod	Total	Low/Mod
# of Households	0	0	0	0/0	0/0	0/0	0
# Renter Households	0	0	0	0/0	0/0	0/0	0

Activity Locations

No Activity Locations found.

Other Funding Sources Budgeted - Detail

No Other Match Funding Sources Found

Other Funding Sources No Other Funding Sources Found

Total Other Funding Sources

Project # / S01RentHsgR3 / Rental Housing

Grantee Activity Number: INCLL-DCA-LMI-R3 Activity Title: INCENTIVE FOR LANDLORDS DCA LMI R3 Activity Category: Activity Status:

	-
Affordable Rental Housing	Completed
Project Number:	Project Title:
S01RentHsgR3	Rental Housing
Projected Start Date:	Projected End Date:
06/01/2015	06/01/2017
Benefit Type: Direct Benefit (Households)	Completed Activity Actual End Date:
National Objective:	Responsible Organization:
Low/Mod	New Jersey Department of Community Affairs

Overall Total Projected Budget from All Sources	Jul 1 thru Sep 30, 2020 N/A	To Date \$8,737,945.89
Total Budget	\$0.00	\$8,737,945.89
Total Obligated	\$0.00	\$8,737,945.89



Total Funds Drawdown	\$0.00	\$8,737,945.89
Program Funds Drawdown	\$0.00	\$8,737,945.89
Program Income Drawdown	\$0.00	\$0.00
Program Income Received	\$0.00	\$0.00
Total Funds Expended	\$0.00	\$8,737,945.89
New Jersey Department of Community Affairs	\$0.00	\$8,737,945.89
Most Impacted and Distressed Expended	(\$398,517.27)	\$7,940,911.35
Match Contributed	\$0.00	\$0.00

Activity Description:

Superstorm Sandy significantly reduced rental stock in New Jersey, placing upward pressure on rental prices and making rental housing less affordable. This program supports the needs of displaced LMI households by making rental housing more affordable. Incentive payments will be provided to qualified rental property owners to subsidize the cost of rents.

Location Description:

Counties: Atlantic, Bergen, Camden, Cape May, Essex, Hudson, Mercer, Middlesex, Monmouth, Ocean, and Union.

Activity Progress Narrative:

Accomplishments Performance Measures

	This Report Period	Cumulative Actual Total / Expected
	Total	Total
# of Properties	0	0/0
	This Report Period	Cumulative Actual Total / Expected
	Total	Total
# of Housing Units	0	0/0
# of Singlefamily Units	0	0/0

Beneficiaries Performance Measures

	1	This Report Peri	od	Cumula	tive Actual Tota	I / Expected	
	Low	Mod	Total	Low	Mod	Total	Low/Mod
# of Households	0	0	0	0/0	0/0	0/0	0
# Renter Households	0	0	0	0/0	0/0	0/0	0

Activity Locations

No Activity Locations found.

Other Funding Sources Budgeted - Detail

No Other Match Funding Sources Found

Other Funding Sources

No Other Funding Sources Found Total Other Funding Sources



SRP-DCA-LMI-R3

Grantee Activity Number: Activity Title:

SMALL RENTAL PROPERTIES DCA LMI R3

Activitiy Category:

Rehabilitation/reconstruction of residential structures

Project Number:

S01RentHsgR3

Projected Start Date:

06/01/2015

Benefit Type: Direct Benefit (Households)

National Objective:

Low/Mod

Activity Status: Completed **Project Title: Rental Housing Projected End Date:** 06/01/2017 **Completed Activity Actual End Date:**

Responsible Organization:

New Jersey Department of Community Affairs

Overall	Jul 1 thru Sep 30, 2020	To Date
Total Projected Budget from All Sources	N/A	\$17,376,988.26
Total Budget	\$0.00	\$17,376,988.26
Total Obligated	\$0.00	\$17,376,988.26
Total Funds Drawdown	\$0.00	\$17,376,988.26
Program Funds Drawdown	\$0.00	\$17,376,988.26
Program Income Drawdown	\$0.00	\$0.00
Program Income Received	\$0.00	\$0.00
Total Funds Expended	\$0.00	\$17,376,988.26
New Jersey Department of Community Affairs	\$0.00	\$17,376,988.26
Most Impacted and Distressed Expended	(\$499.00)	\$17,265,000.49
Match Contributed	\$0.00	\$0.00

Activity Description:

The New Jersey Fund for the Landlord Rental Repair Program (the "Program" or "LRRP") is designed to restore small rental properties that were damaged by Superstorm Sandy and that are currently vacant. In addition to increasing the supply of affordable rental housing in areas that were damaged by the storm, the Program will also serve to help revitalize damaged neighborhoods by transforming blighted vacant residential buildings into newly renovated rental properties. The Program will help Landlords ("Landlords") whose residential rental housing businesses were damaged by Superstorm Sandy to recover, enabling them to offer rental housing at affordable rates to low-to-moderate income households and contribute to the local economy through the purchase of goods and services necessary to operate their property.

Location Description:

Counties: Atlantic, Bergen, Burlington, Camden, Cape May, Cumberland, Essex, Gloucester, Hudson, Mercer, Middlesex, Monmouth, Ocean, Passaic, Somerset, Sussex and Union County.

Activity Progress Narrative:



Accomplishments Performance Measures

	This Report Period	Cumulative Actual Total / Expected
	Total	Total
# of Properties	0	0/0
# of Substantially Rehabilitated	0	0/0
# of Elevated Structures	0	0/0

	This Report Period	Cumulative Actual Total / Expected
	Total	Total
# of Housing Units	0	0/0
# of Multifamily Units	0	0/0
# of Singlefamily Units	0	0/0

Beneficiaries Performance Measures

	т	nis Report Period		Cumulative	Actual Total / Ex	kpected	
	Low	Mod	Total	Low	Mod	Total	Low/Mod
# of Households	0	0	0	0/0	0/0	0/0	0
# Renter Households	0	0	0	0/0	0/0	0/0	0

Activity Locations

No Activity Locations found.

Other Funding Sources Budgeted - Detail No Other Match Funding Sources Found

Other Funding Sources

No Other Funding Sources Found Total Other Funding Sources Amount

Project # / S01RentHsgR3E / Rental Housing

Grantee Activity Number: Activity Title:	LMF-HMFA-04567-LMI-R3E LMF HMFA 04567 LMI R3E
Activitiy Category:	Activity Status:
Affordable Rental Housing	Completed
Project Number:	Project Title:
S01RentHsgR3E	Rental Housing
Projected Start Date:	Projected End Date:

09/30/2022

05/26/2020

06/02/2017 **Benefit Type:** Direct Benefit (Households)

Total Projected Budget from All Sources

National Objective: Low/Mod

Jul 1 thru Sep 30, 2020To DateN/A\$2,222,426.97\$0.00\$2,222,426.97

Completed Activity Actual End Date:

New Jersey Housing Mortgage Finance Agency

Responsible Organization:



Overall

Total Budget

Total Obligated	\$0.00	\$2,222,426.97
Total Funds Drawdown	\$0.00	\$2,222,426.97
Program Funds Drawdown	\$0.00	\$2,222,426.97
Program Income Drawdown	\$0.00	\$0.00
Program Income Received	\$0.00	\$0.00
Total Funds Expended	\$0.00	\$2,222,426.97
New Jersey Housing Mortgage Finance Agency	\$0.00	\$2,222,426.97
Most Impacted and Distressed Expended	\$0.00	\$2,222,426.97
Match Contributed	\$0.00	\$0.00

Activity Description:

To provide multiple funding mechanisms to facilitate the creation of quality, affordable housing units to help New Jersey recover from the loss of multi-family housing.

Location Description:

Counties: Atlantic, Bergen, Cape May, Essex, Hudson, Monmouth, Ocean, and Union.

Activity Progress Narrative:

Opened for Administrative purposes.

Accomplishments Performance Measures

	This Report Period	Cumulative Actual Total / Expected
	Total	Total
# of Properties	0	0/0

Beneficiaries Performance Measures

	This Report Period		Cumulative Actual Total / Expected				
	Low	Mod	Total	Low	Mod	Total	Low/Mod
# of Households	0	0	0	0/0	0/0	0/0	0

Activity Locations

No Activity Locations found.

Other Funding Sources Budgeted - Detail

No Other Match Funding Sources Found

Other Funding Sources

No Other Funding Sources Found Total Other Funding Sources



LMF-HMFA-PHA-02926-LMI-R3E PHA THOMAS J. STEWART APTS. LMI R3E

Activitiy Category:

Affordable Rental Housing **Project Number:** S01RentHsgR3E

Projected Start Date: 06/02/2017

Benefit Type: Direct Benefit (Households)

National Objective: Low/Mod

Activity Status: Under Way Project Title: Rental Housing Projected End Date: 09/30/2022 Completed Activity Actual End Date:

Responsible Organization:

New Jersey Housing Mortgage Finance Agency

Overall	Jul 1 thru Sep 30, 2020	To Date
Total Projected Budget from All Sources	N/A	\$834,228.16
Total Budget	\$0.00	\$834,228.16
Total Obligated	\$0.00	\$834,228.16
Total Funds Drawdown	\$58,916.06	\$706,080.01
Program Funds Drawdown	\$58,916.06	\$706,080.01
Program Income Drawdown	\$0.00	\$0.00
Program Income Received	\$0.00	\$0.00
Total Funds Expended	\$58,916.06	\$706,080.01
New Jersey Housing Mortgage Finance Agency	\$58,916.06	\$706,080.01
Most Impacted and Distressed Expended	\$58,916.06	\$706,080.01
Match Contributed	\$0.00	\$0.00

Activity Description:

Construction of 48 LMI units of affordable rental housing.

Location Description:

88-92 Erie Street, Dumont, Hudson County, New Jersey, 07628

Activity Progress Narrative:

Thomas J. Stewart is 100% construction complete. The project expended \$58,916.06 this quarter.

	This Report Period	Cumulative Actual Total / Expected
	Total	Total
# of Properties	0	0/1
	This Report Period	Cumulative Actual Total / Expected
	Total	Total



# of Housing Units	0	0/48
# of Multifamily Units	0	0/48

	This Report Period			Cumula	Cumulative Actual Total / Expected		
	Low	Mod	Total	Low	Mod	Total	Low/Mod
# of Households	0	0	0	0/48	0/0	0/48	0
# Renter Households	0	0	0	0/48	0/0	0/48	0

Activity Locations

No Activity Locations found.

Other Funding Sources Budgeted - Detail No Other Match Funding Sources Found

Other Funding Sources

No Other Funding Sources Found Total Other Funding Sources Amount

Community Development Systems Disaster Recovery Grant Reporting System (DRGR)



LMF-HMFA-PHA-03078-LMI-R3E PHA ADAMS GARDENS LMI R3E

Activitiy Category:

Affordable Rental Housing **Project Number:** S01RentHsgR3E **Projected Start Date:**

05/31/2015 Benefit Type: Direct Benefit (Households)

National Objective:

Low/Mod

Activity Status: Completed Project Title: Rental Housing Projected End Date: 09/29/2022 Completed Activity Actual End Date: 07/31/2020 Responsible Organization:

New Jersey Housing Mortgage Finance Agency

Overall	Jul 1 thru Sep 30, 2020	To Date
Total Projected Budget from All Sources	N/A	\$80,211.00
Total Budget	\$0.00	\$80,211.00
Total Obligated	\$0.00	\$80,211.00
Total Funds Drawdown	\$33,296.61	\$80,211.00
Program Funds Drawdown	\$33,296.61	\$80,211.00
Program Income Drawdown	\$0.00	\$0.00
Program Income Received	\$0.00	\$0.00
Total Funds Expended	\$33,296.61	\$80,211.00
New Jersey Housing Mortgage Finance Agency	\$33,296.61	\$80,211.00
Most Impacted and Distressed Expended	\$33,296.61	\$80,211.00
Match Contributed	\$0.00	\$0.00

Activity Description:

Construction of units of affordable rental housing.

Location Description:

220 Adams St, Hoboken, Essex County, NJ

Activity Progress Narrative:

Adams Gardens construction is 35% completed. Project expended \$33,296.61 this quarter in this round of funding.

	This Report Period	Cumulative Actual Total / Expected
	Total	Total
# of Properties	0	0/1
	This Report Period	Cumulative Actual Total / Expected
	Total	Total



# of Housing Units	0	0/1
# of Multifamily Units	0	0/1

	This Report Period			Cumula	Cumulative Actual Total / Expected		
	Low	Mod	Total	Low	Mod	Total	Low/Mod
# of Households	0	0	0	0/1	0/0	0/1	0
# Renter Households	0	0	0	0/1	0/0	0/1	0

Activity Locations

No Activity Locations found.

Other Funding Sources Budgeted - Detail No Other Match Funding Sources Found

Other Funding Sources

No Other Funding Sources Found Total Other Funding Sources Amount

Community Development Systems Disaster Recovery Grant Reporting System (DRGR)



LMF-HMFA-PHA-03079-LMI-R3E PHA HARRISON GARDENS LMI R3E

Activitiy Category:

Affordable Rental Housing **Project Number:** S01RentHsgR3E **Projected Start Date:** 05/31/2015

Benefit Type: Direct Benefit (Households)

National Objective: Low/Mod

Activity Status: Completed Project Title: Rental Housing Projected End Date: 09/29/2022 Completed Activity Actual End Date: 08/10/2020 Responsible Organization: New Jersey Housing Mortgage Finance Agency

Overall Jul 1 thru Sep 30, 2020 **To Date Total Projected Budget from All Sources** N/A \$256,892.00 **Total Budget** \$0.00 \$256,892.00 **Total Obligated** \$0.00 \$256,892.00 **Total Funds Drawdown** \$256,892.00 \$93,372.98 **Program Funds Drawdown** \$93,372.98 \$256,892.00 **Program Income Drawdown** \$0.00 \$0.00 **Program Income Received** \$0.00 \$0.00 **Total Funds Expended** \$93,372.98 \$256,892.00 New Jersey Housing Mortgage Finance Agency \$93,372.98 \$256,892.00

\$93,372.98

\$0.00

Most Impacted and Distressed Expended Match Contributed

Activity Description:

Construction of units of affordable rental housing.

Location Description:

400 Harrison St, Hoboken, Essex County, NJ

Activity Progress Narrative:

Harrison Gardens construction is 50% completed. Project expended \$93,372.98 this quarter in this round of funding.

Accomplishments Performance Measures

	This Report Period	Cumulative Actual Total / Expected
	Total	Total
# of Properties	0	0/0
Activity funds eligible for DREF	0	0/0

\$256,892.00

\$0.00



	This Report Period	Cumulative Actual Total / Expected
	Total	Total
# of Housing Units	0	0/0
# of Multifamily Units	0	0/0

		This Report Period			Cumulative Actual Total / Expected		
	Low	Mod	Total	Low	Mod	Total	Low/Mod
# of Households	0	0	0	0/0	0/0	0/0	0
# Renter Households	0	0	0	0/0	0/0	0/0	0

Activity Locations

No Activity Locations found.

Other Funding Sources Budgeted - Detail

No Other Match Funding Sources Found

Other Funding Sources

No Other Funding Sources Found Total Other Funding Sources



LMF-HMFA-PHA-03081-LMI-R3E PHA MONROE GARGENS LMI R3E

Activitiy Category:

Affordable Rental Housing **Project Number:** S01RentHsgR3E **Projected Start Date:**

05/31/2015 Benefit Type:

Direct Benefit (Households)

National Objective: Low/Mod

Activity Status: Under Way Project Title: Rental Housing Projected End Date: 09/29/2022 Completed Activity Actual End Date:

Responsible Organization:

New Jersey Housing Mortgage Finance Agency

Overall	Jul 1 thru Sep 30, 2020	To Date
Total Projected Budget from All Sources	N/A	\$48,471.00
Total Budget	\$0.00	\$48,471.00
Total Obligated	\$0.00	\$48,471.00
Total Funds Drawdown	\$5,452.26	\$32,725.40
Program Funds Drawdown	\$5,452.26	\$32,725.40
Program Income Drawdown	\$0.00	\$0.00
Program Income Received	\$0.00	\$0.00
Total Funds Expended	\$5,452.26	\$32,725.40
New Jersey Housing Mortgage Finance Agency	\$5,452.26	\$32,725.40
Most Impacted and Distressed Expended	\$5,452.26	\$32,725.40
Match Contributed	\$0.00	\$0.00

Activity Description:

Construction of units of affordable rental housing.

Location Description:

221 Jackson St, Hoboken, Essex County, NJ

Activity Progress Narrative:

Monroe Gardens construction is 70% completed. Project expended \$5,452.26 this quarter.

	This Report Period	Cumulative Actual Total / Expected
	Total	Total
# of Properties	0	0/1
	This Report Period	Cumulative Actual Total / Expected
	Total	Total



# of Housing Units	0	0/1
# of Multifamily Units	0	0/1

		This Report Pe	riod	Cumula	ative Actual Tota	I / Expected	
	Low	Mod	Total	Low	Mod	Total	Low/Mod
# of Households	0	0	0	0/1	0/0	0/1	0
# Renter Households	0	0	0	0/1	0/0	0/1	0

Activity Locations

No Activity Locations found.

Other Funding Sources Budgeted - Detail No Other Match Funding Sources Found

Other Funding Sources

No Other Funding Sources Found Total Other Funding Sources Amount

Community Development Systems Disaster Recovery Grant Reporting System (DRGR)



LMF-HMFA-PHA-03082-LMI-R3E PHA ANDREW JACKSON GARDENS LMI R3E

Activitiy Category:

Affordable Rental Housing **Project Number:** S01RentHsgR3E **Projected Start Date:** 05/31/2015

Benefit Type: Direct Benefit (Households)

National Objective: Low/Mod

Activity Status: Completed Project Title: Rental Housing Projected End Date: 09/29/2022 Completed Activity Actual End Date: 07/31/2020 Responsible Organization: New Jersey Housing Mortgage Finance Agency

Jul 1 thru Sep 30, 2020 To Date

Overall Total Projected Budget from All Sources	Jul 1 thru Sep 30, 2020 N/A	To Date \$496,984.00
Total Budget	\$0.00	\$496,984.00
Total Obligated	\$0.00	\$496,984.00
Total Funds Drawdown	\$184,114.37	\$496,984.00
Program Funds Drawdown	\$184,114.37	\$496,984.00
Program Income Drawdown	\$0.00	\$0.00
Program Income Received	\$0.00	\$0.00
Total Funds Expended	\$184,114.37	\$496,984.00
New Jersey Housing Mortgage Finance Agency	\$184,114.37	\$496,984.00
Most Impacted and Distressed Expended	\$184,114.37	\$496,984.00
Match Contributed	\$0.00	\$0.00

Activity Description:

Construction of units of affordable rental housing.

Location Description:

208 - 308 Harrison St, Hoboken, Essex County, NJ

Activity Progress Narrative:

Andrew Jackson construction is 95% completed. Project expended \$184,114.37 this quarter in this round of funding.

	This Report Period	Cumulative Actual Total / Expected
	Total	Total
# of Properties	0	0/1



	This Report Period	Cumulative Actual Total / Expected
	Total	Total
# of Housing Units	0	0/1
# of Multifamily Units	0	0/1

		This Report Per	riod	Cumula	ative Actual Tota	I / Expected	
	Low	Mod	Total	Low	Mod	Total	Low/Mod
# of Households	0	0	0	0/1	0/0	0/1	0
# Renter Households	0	0	0	0/1	0/0	0/1	0

Activity Locations

No Activity Locations found.

Other Funding Sources Budgeted - Detail

No Other Match Funding Sources Found

Other Funding Sources

No Other Funding Sources Found Total Other Funding Sources



LMF-HMFA-PHA-03083-LMI-R3E PHA CHRISTOPHER COLUMBUS GARDENS LMI R3E

Activitiy Category:	Activity Status:
Affordable Rental Housing	Completed
Project Number:	Project Title:
S01RentHsgR3E	Rental Housing
Projected Start Date:	Projected End Date:
05/31/2015	09/29/2022
Benefit Type:	Completed Activity Actual End Date:
Direct Benefit (Households)	08/10/2020
National Objective:	Responsible Organization:
Low/Mod	New Jersey Housing Mortgage Finance Agency

Overall	Jul 1 thru Sep 30, 2020	To Date
Total Projected Budget from All Sources	N/A	\$121,550.00
Total Budget	\$0.00	\$121,550.00
Total Obligated	\$0.00	\$121,550.00
Total Funds Drawdown	\$47,104.16	\$121,550.00
Program Funds Drawdown	\$47,104.16	\$121,550.00
Program Income Drawdown	\$0.00	\$0.00
Program Income Received	\$0.00	\$0.00
Total Funds Expended	\$47,104.16	\$121,550.00
New Jersey Housing Mortgage Finance Agency	\$47,104.16	\$121,550.00
Most Impacted and Distressed Expended	\$47,104.16	\$121,550.00
Match Contributed	\$0.00	\$0.00

Activity Description:

Construction of units of affordable rental housing.

Location Description:

460 8th St & 455 9th St, Hoboken, Essex County, NJ

Activity Progress Narrative:

Christopher Columbus construction is 50% completed. Property expended \$47,104.16 this quarter in this round of funding.

	This Report Period	Cumulative Actual Total / Expected
	Total	Total
# of Properties	0	0/0
Activity funds eligible for DREF	0	0/0



	This Report Period	Cumulative Actual Total / Expected
	Total	Total
# of Housing Units	0	0/0
# of Multifamily Units	0	0/0

	This Report Period			Cumula	Cumulative Actual Total / Expected		
	Low	Mod	Total	Low	Mod	Total	Low/Mod
# of Households	0	0	0	0/0	0/0	0/0	0
# Renter Households	0	0	0	0/0	0/0	0/0	0

Activity Locations

No Activity Locations found.

Other Funding Sources Budgeted - Detail

No Other Match Funding Sources Found

Other Funding Sources

No Other Funding Sources Found Total Other Funding Sources



SNH-HMFA-03034-LMI-R3E PALISADES AVENUE LMI R3E

Activitiy Category:

Affordable Rental Housing **Project Number:**

S01RentHsgR3E

Projected Start Date:

06/02/2017

Benefit Type: Direct Benefit (Households)

National Objective: Low/Mod

Activity Status: Under Way Project Title: Rental Housing Projected End Date: 09/30/2022 Completed Activity Actual End Date:

Responsible Organization:

New Jersey Housing Mortgage Finance Agency

Overall	Jul 1 thru Sep 30, 2020	To Date
Total Projected Budget from All Sources	N/A	\$2,437,555.30
Total Budget	\$0.00	\$2,437,555.30
Total Obligated	\$0.00	\$2,437,555.30
Total Funds Drawdown	\$0.00	\$2,298,945.86
Program Funds Drawdown	\$0.00	\$2,298,945.86
Program Income Drawdown	\$0.00	\$0.00
Program Income Received	\$0.00	\$0.00
Total Funds Expended	\$0.00	\$2,298,945.86
New Jersey Housing Mortgage Finance Agency	\$0.00	\$2,298,945.86
Most Impacted and Distressed Expended	\$0.00	\$2,298,945.86
Match Contributed	\$0.00	\$0.00

Activity Description:

Construction of 13 LMI units of special needs housing.

Location Description:

1514 Palisade Ave, Union City, Hudson County, New Jersey, 07087

Activity Progress Narrative:

	This Report Period	Cumulative Actual Total / Expected	
	Total	Total	
# of Properties	0	0/1	
	This Report Period	Cumulative Actual Total / Expected	
	Total	Total	



# of Housing Units	0	0/13
# of Multifamily Units	0	0/13

	This Report Period		Cumula	Cumulative Actual Total / Expected			
	Low	Mod	Total	Low	Mod	Total	Low/Mod
# of Households	0	0	0	0/13	0/0	0/13	0
# Renter Households	0	0	0	0/13	0/0	0/13	0

Activity Locations

No Activity Locations found.

Other Funding Sources Budgeted - Detail No Other Match Funding Sources Found

Other Funding Sources

No Other Funding Sources Found Total Other Funding Sources Amount

Community Development Systems Disaster Recovery Grant Reporting System (DRGR)



SNH-HMFA-03249-LMI-R3E GARFIELD SUPPORT HOUSING LMI R3E

Activitiy Category:

Affordable Rental Housing **Project Number:**

S01RentHsgR3E Projected Start Date: 06/01/2015

Benefit Type: Direct Benefit (Households)

National Objective: Low/Mod

Activity Status: Under Way Project Title: Rental Housing Projected End Date: 09/30/2022 Completed Activity Actual End Date:

Responsible Organization:

New Jersey Housing Mortgage Finance Agency

Overall	Jul 1 thru Sep 30, 2020	To Date
Total Projected Budget from All Sources	N/A	\$440,199.00
Total Budget	\$0.00	\$440,199.00
Total Obligated	\$0.00	\$440,199.00
Total Funds Drawdown	\$59,502.23	\$427,163.54
Program Funds Drawdown	\$59,502.23	\$427,163.54
Program Income Drawdown	\$0.00	\$0.00
Program Income Received	\$0.00	\$0.00
Total Funds Expended	\$59,502.23	\$427,163.54
New Jersey Housing Mortgage Finance Agency	\$59,502.23	\$427,163.54
Most Impacted and Distressed Expended	\$59,502.23	\$427,163.54
Match Contributed	\$0.00	\$0.00

Activity Description:

Construction of 1 LMI units of special needs housing.

Location Description:

710 Anthony Ave, Toms River, Ocean County, New Jersey, 08753

Activity Progress Narrative:

Garfield Supportive Housing construction is 100% completed and soon to be leased up. This quarter the project expended \$59,502.23.

	This Report Period	Cumulative Actual Total / Expected
	Total	Total
# of Properties	0	0/1
	This Report Period	Cumulative Actual Total / Expected
	Total	Total



# of Housing Units	0	0/1
# of Multifamily Units	0	0/1

	This Report Period		Cumula	Cumulative Actual Total / Expected			
	Low	Mod	Total	Low	Mod	Total	Low/Mod
# of Households	0	0	0	0/1	0/0	0/1	0
# Renter Households	0	0	0	0/1	0/0	0/1	0

Activity Locations

No Activity Locations found.

Other Funding Sources Budgeted - Detail No Other Match Funding Sources Found

Other Funding Sources

No Other Funding Sources Found Total Other Funding Sources Amount

Community Development Systems Disaster Recovery Grant Reporting System (DRGR)



SNH-HMFA-04567-LMI-R3E SNH HMFA 04567 LMI R3E

Activitiy Category:

Affordable Rental Housing **Project Number:**

S01RentHsgR3E

Projected Start Date:

06/02/2017

Benefit Type: Direct Benefit (Households)

National Objective: Low/Mod

Activity Status: Under Way Project Title: Rental Housing Projected End Date: 09/30/2022 Completed Activity Actual End Date:

Responsible Organization:

New Jersey Housing Mortgage Finance Agency

Overall	Jul 1 thru Sep 30, 2020	To Date
Total Projected Budget from All Sources	N/A	\$954,610.01
Total Budget	\$0.00	\$954,610.01
Total Obligated	\$0.00	\$954,610.01
Total Funds Drawdown	\$17,492.97	\$603,671.72
Program Funds Drawdown	\$17,492.97	\$603,671.72
Program Income Drawdown	\$0.00	\$0.00
Program Income Received	\$0.00	\$0.00
Total Funds Expended	\$17,492.97	\$603,671.72
New Jersey Housing Mortgage Finance Agency	\$17,492.97	\$603,671.72
Most Impacted and Distressed Expended	\$17,492.97	\$603,671.72
Match Contributed	\$0.00	\$0.00

Activity Description:

Funding will be dedicated to the construction of quality, permanent supportive housing throughout New Jersey to expand housing options for the special needs population.

Location Description:

Counties: Atlantic, Bergen, Cape May, Essex, Hudson, Middlesex, Monmouth, Ocean, and Union.

Activity Progress Narrative:

Expenditures in this activity include the cost of producing Environmental Assessments, IT charges, and salaries for staff who support the Special Needs projects at NJ Housing and Mortgage Finance Agency (NJHMFA).

	This Report Period	Cumulative Actual Total / Expected
	Total	Total
# of Properties	0	0/0
	This Report Period	Cumulative Actual Total / Expected
	Total	Total



# of Housing Units	0	0/0
# of Multifamily Units	0	0/0

	This Report Period		Cumula	Cumulative Actual Total / Expected			
	Low	Mod	Total	Low	Mod	Total	Low/Mod
# of Households	0	0	0	0/0	0/0	0/0	0
# Renter Households	0	0	0	0/0	0/0	0/0	0

Activity Locations

No Activity Locations found.

Other Funding Sources Budgeted - Detail No Other Match Funding Sources Found

Other Funding Sources

No Other Funding Sources Found Total Other Funding Sources Amount

Community Development Systems Disaster Recovery Grant Reporting System (DRGR)



SRP-DCA-LMI-R3E

SMALL RENTAL PROPERTIES DCA LMI R3E

Activitiy Category:

Rehabilitation/reconstruction of residential structures

Project Number:

S01RentHsgR3E

Projected Start Date:

06/01/2017

Benefit Type: Direct Benefit (Households)

National Objective:

Low/Mod

Activity Status: Completed Project Title: Rental Housing Projected End Date: 09/29/2022 Completed Activity Actual End Date: 03/23/2020 Responsible Organization: New Jersey Department of Community Affairs

Overall Jul 1 thru Sep 30, 2020 To Date **Total Projected Budget from All Sources** N/A \$3,104,034.92 **Total Budget** \$0.00 \$3,104,034.92 **Total Obligated** \$0.00 \$3,104,034.92 **Total Funds Drawdown** \$0.00 \$3.104.034.92 **Program Funds Drawdown** \$0.00 \$3,104,034.92 **Program Income Drawdown** \$0.00 \$0.00 **Program Income Received** \$0.00 \$0.00 **Total Funds Expended** \$0.00 \$3,104,034.92 New Jersey Department of Community Affairs \$0.00 \$3,104,034.92 Most Impacted and Distressed Expended (\$89.14) \$3,084,030.65 **Match Contributed** \$0.00 \$0.00

Activity Description:

The New Jersey Fund for the Landlord Rental Repair Program (the "Program" or "LRRP") is designed to restore small rental properties that were damaged by Superstorm Sandy and that are currently vacant. In addition to increasing the supply of affordable rental housing in areas that were damaged by the storm, the Program will also serve to help revitalize damaged neighborhoods by transforming blighted vacant residential buildings into newly renovated rental properties. The Program will help Landlords ("Landlords") whose residential rental housing businesses were damaged by Superstorm Sandy to recover, enabling them to offer rental housing at affordable rates to low-to-moderate income households and contribute to the local economy through the purchase of goods and services necessary to operate their property.

Location Description:

Counties: Atlantic, Bergen, Burlington, Camden, Cape May, Cumberland, Essex, Gloucester, Hudson, Mercer, Middlesex, Monmouth, Ocean, Passaic, Somerset, Sussex and Union County.

Activity Progress Narrative:

Opened for Administrative purposes.



Accomplishments Performance Measures

	This Report Period	Cumulative Actual Total / Expected
	Total	Total
# of Properties	0	0/0
# of Substantially Rehabilitated	0	0/0
# of Elevated Structures	0	0/0

	This Report Period	Cumulative Actual Total / Expected
	Total	Total
# of Housing Units	0	0/0
# of Multifamily Units	0	0/0
# of Singlefamily Units	0	0/0

Beneficiaries Performance Measures

	This Report Period		Cumulative Actual Total / Expected				
	Low	Mod	Total	Low	Mod	Total	Low/Mod
# of Households	0	0	0	0/0	0/0	0/0	0
# Renter Households	0	0	0	0/0	0/0	0/0	0

Activity Locations

No Activity Locations found.

Other Funding Sources Budgeted - Detail No Other Match Funding Sources Found

Other Funding Sources

No Other Funding Sources Found Total Other Funding Sources Amount

Project # / S01RentHsgR4 / Rental Housing

Grantee Activity Number:	INCLL-DCA-LMI-R4
Activity Title:	INCENTIVE FOR LANDLORDS DCA LMI R4

Activitiy Category:	Activity Status:
Affordable Rental Housing	Completed
Project Number:	Project Title:
S01RentHsgR4	Rental Housing
Projected Start Date:	Projected End Date:
12/29/2016	12/29/2018
Benefit Type: Direct Benefit (Households)	Completed Activity Actual End Date:
National Objective:	Responsible Organization:
Low/Mod	New Jersey Department of Community Affairs

Overall Total Projected Budget from All Sources Jul 1 thru Sep 30, 2020To DateN/A\$3,369,359.23\$0.00\$3,369,359.23



Total Budget

Total Obligated	\$0.00	\$3,369,359.23
Total Funds Drawdown	\$0.00	\$3,369,359.23
Program Funds Drawdown	\$0.00	\$3,369,359.23
Program Income Drawdown	\$0.00	\$0.00
Program Income Received	\$0.00	\$0.00
Total Funds Expended	\$0.00	\$3,369,359.23
New Jersey Department of Community Affairs	\$0.00	\$3,369,359.23
Most Impacted and Distressed Expended	(\$153,668.59)	\$3,062,022.05
Match Contributed	\$0.00	\$0.00

Activity Description:

Superstorm Sandy significantly reduced rental stock in New Jersey, placing upward pressure on rental prices and making rental housing less affordable. This program supports the needs of displaced LMI households by making rental housing more affordable. Incentive payments will be provided to qualified rental property owners to subsidize the cost of rents.

Location Description:

Counties: Atlantic, Bergen, Camden, Cape May, Essex, Hudson, Mercer, Middlesex, Monmouth, Ocean, and Union.

Activity Progress Narrative:

Accomplishments Performance Measures

	This Report Period	Cumulative Actual Total / Expected
	Total	Total
# of Properties	0	0/0

Beneficiaries Performance Measures

	This Report Period		Cumula	Cumulative Actual Total / Expected			
	Low	Mod	Total	Low	Mod	Total	Low/Mod
# of Households	0	0	0	0/0	0/0	0/0	0
# Renter Households	0	0	0	0/0	0/0	0/0	0

Activity Locations

No Activity Locations found.

Other Funding Sources Budgeted - Detail No Other Match Funding Sources Found

Other Funding Sources

No Other Funding Sources Found Total Other Funding Sources



SRP-DCA-LMI-R4

SMALL RENTAL PROPERTIES DCA LMI R4

Rehabilitation/reconstruction of residential structures

Project Number:

S01RentHsgR4

Projected Start Date:

12/29/2016

Benefit Type: Direct Benefit (Households)

National Objective:

Low/Mod

Activity Status: Completed **Project Title: Rental Housing Projected End Date:** 12/29/2018 **Completed Activity Actual End Date:**

Responsible Organization:

New Jersey Department of Community Affairs

Overall	Jul 1 thru Sep 30, 2020	To Date
Total Projected Budget from All Sources	N/A	\$500,000.00
Total Budget	\$0.00	\$500,000.00
Total Obligated	\$0.00	\$500,000.00
Total Funds Drawdown	\$0.00	\$500,000.00
Program Funds Drawdown	\$0.00	\$500,000.00
Program Income Drawdown	\$0.00	\$0.00
Program Income Received	\$0.00	\$0.00
Total Funds Expended	\$0.00	\$500,000.00
New Jersey Department of Community Affairs	\$0.00	\$500,000.00
Most Impacted and Distressed Expended	\$0.00	\$496,792.06
Match Contributed	\$0.00	\$0.00

Activity Description:

The New Jersey Fund for the Landlord Rental Repair Program (the "Program" or "LRRP") is designed to restore small rental properties that were damaged by Superstorm Sandy and that are currently vacant. In addition to increasing the supply of affordable rental housing in areas that were damaged by the storm, the Program will also serve to help revitalize damaged neighborhoods by transforming blighted vacant residential buildings into newly renovated rental properties. The Program will help Landlords ("Landlords") whose residential rental housing businesses were damaged by Superstorm Sandy to recover, enabling them to offer rental housing at affordable rates to low-to-moderate income households and contribute to the local economy through the purchase of goods and services necessary to operate their property.

Location Description:

Counties: Atlantic, Bergen, Burlington, Camden, Cape May, Cumberland, Essex, Gloucester, Hudson, Mercer, Middlesex, Monmouth, Ocean, Passaic, Somerset, Sussex and Union County.

Activity Progress Narrative:





Accomplishments Performance Measures

	This Report Period	Cumulative Actual Total / Expected
	Total	Total
# of Properties	0	0/0
# of Substantially Rehabilitated	0	0/0
# of Elevated Structures	0	0/0

	This Report Period	Cumulative Actual Total / Expected
	Total	Total
# of Housing Units	0	0/0
# of Multifamily Units	0	0/0

Beneficiaries Performance Measures

		This Report Period		Cumula	Cumulative Actual Total / Expected		
	Low	Mod	Total	Low	Mod	Total	Low/Mod
# of Households	0	0	0	0/0	0/0	0/0	0
# Renter Households	0	0	0	0/0	0/0	0/0	0

Activity Locations

No Activity Locations found.

Other Funding Sources Budgeted - Detail

No Other Match Funding Sources Found

Other Funding Sources No Other Funding Sources Found

Total Other Funding Sources

Project # / S01RentHsgR5 / Rental Housing

Grantee Activity Number: INCLL-DCA-LMI-R5 Activity Title: INCENTIVE FOR LANDLORDS DCA LMI R5 Activity Category: Activity Status:

Affordable Rental Housing	Under Way
Project Number:	Project Title:
S01RentHsgR5	Rental Housing
Projected Start Date:	Projected End Date:
06/26/2017	06/14/2018
Benefit Type: Direct Benefit (Households)	Completed Activity Actual End Date:
National Objective:	Responsible Organization:
Low/Mod	New Jersey Department of Community Affairs

Overall Total Projected Budget from All Sources	Jul 1 thru Sep 30, 2020 N/A	To Date \$2,408.92
Total Budget	\$0.00	\$2,408.92
Total Obligated	\$0.00	\$2,408.92

Amount



Total Funds Drawdown	\$0.00	\$2,408.92
Program Funds Drawdown	\$0.00	\$2,408.92
Program Income Drawdown	\$0.00	\$0.00
Program Income Received	\$0.00	\$0.00
Total Funds Expended	\$0.00	\$2,408.92
New Jersey Department of Community Affairs	\$0.00	\$2,408.92
Most Impacted and Distressed Expended	(\$109.87)	\$2,299.05
Match Contributed	\$0.00	\$0.00

Ancillary Activities

Responsible Organization	Activity Type	Project #	Grantee Activity #	Activity Title	Program Income Account
New Jersey Department of Community Affairs	Affordable Rental Housing	S01RentHsgR1	INCLL-DCA-LMI-R1	INCENTIVE FOR LANDLORDS DCA LMI R1	General Account
New Jersey Department of Community Affairs	Affordable Rental Housing	S01RentHsgR2	INCLL-DCA-LMI-R2	INCENTIVE FOR LANDLORDS DCA LMI R2	General Account
New Jersey Department of Community Affairs	Affordable Rental Housing	S01RentHsgR3	INCLL-DCA-LMI-R3	INCENTIVE FOR LANDLORDS DCA LMI R3	General Account
New Jersey Department of Community Affairs	Affordable Rental Housing	S01RentHsgR4	INCLL-DCA-LMI-R4	INCENTIVE FOR LANDLORDS DCA LMI R4	General Account

Activity Description:

Superstorm Sandy significantly reduced rental stock in New Jersey, placing upward pressure on rental prices and making rental housing less affordable. This program supports the needs of displaced LMI households by making rental housing more affordable. Incentive payments will be provided to qualified rental property owners to subsidize the cost of rents.

Location Description:

Counties: Atlantic, Bergen, Camden, Cape May, Essex, Hudson, Mercer, Middlesex, Monmouth, Ocean, and Union.

Activity Progress Narrative:

Accomplishments Performance Measures

	This Report Period	Cumulative Actual Total / Expected
	Total	Total
# of Properties	0	161/161
	This Report Period	Cumulative Actual Total / Expected
	Total	Total
# of Housing Units	0	660/660
# of Multifamily Units	0	603/603
	0	57/57
# of Singlefamily Units	0	57/57

Beneficiaries Performance Measures

		This Report Per	riod	Cumula	Cumulative Actual Total / Expected		
	Low	Mod	Total	Low	Mod	Total	Low/Mod
# of Households	0	0	0	587/587	73/73	660/660	100.00
# Renter Households	0	0	0	587/587	73/73	660/660	100.00



Other Funding Sources Budgeted - Detail

No Other Match Funding Sources Found

Other Funding Sources

No Other Funding Sources Found Total Other Funding Sources Amount



PREDEV-NJRA-02984-LMI-R5

Elmwood Gardens

Activitiy Category:

Affordable Rental Housing **Project Number:**

S01RentHsgR5

Projected Start Date:

06/26/2017

Benefit Type: Direct Benefit (Households)

National Objective: Low/Mod

Activity Status: Under Way Project Title: Rental Housing Projected End Date: 06/26/2019 Completed Activity Actual End Date:

Responsible Organization:

New Jersey Redevelopement Authority

Overall	Jul 1 thru Sep 30, 2020	To Date
Total Projected Budget from All Sources	N/A	\$62,699.05
Total Budget	\$0.00	\$62,699.05
Total Obligated	\$0.00	\$62,699.05
Total Funds Drawdown	\$0.00	\$62,699.05
Program Funds Drawdown	\$0.00	\$62,699.05
Program Income Drawdown	\$0.00	\$0.00
Program Income Received	\$0.00	\$0.00
Total Funds Expended	\$0.00	\$62,699.05
New Jersey Redevelopement Authority	\$0.00	\$62,699.05
Most Impacted and Distressed Expended	\$0.00	\$62,699.05
Match Contributed	\$0.00	\$0.00

Ancillary Activities

Responsible Organization	Activity Type	Project #	Grantee Activity #	Activity Title	Program Income Account
New Jersey Redevelopement Authority	Planning	S01RentHsgR3	PREDEV-NJRA-02984- LMI-R3	Elmwood Gardens	General Account
New Jersey Redevelopement Authority	Planning	S01RentHsgR4	PREDEV-NJRA-02984- LMI-R4	Elmwood Gardens	General Account
New Jersey Redevelopement Authority	Capacity building for nonprofit or public entities	S01RentHsgR4	PREDEV-NJRA-LMI-R4	PRE-DEVELOPMENT FUND NJRA R4	General Account
New Jersey Redevelopement Authority	Capacity building for nonprofit or public entities	S01RentHsgR5	PREDEV-NJRA-LMI-R5	PRE-DEVELOPMENT FUND NJRA R5	General Account

Activity Description:

Funding provided to the State of New Jersey for financing of assisting nonprofit developers to cover the pre-development costs of properties for housing development.

Location Description:

524-54 W. Second Street, Plainfield, NJ 07060



Activity Progress Narrative:

The Elmwood Gardens project located at 524-544 West Second Street, Plainfield, NJ (Block 235, Lot 10) when completed, will consists of 9 one-bedroom units and 56 two-bedroom units of affordable housing. On September 17, 2020, there was a groundbreaking and construction commenced on September 18 2020.

Accomplishments Performance Measures

	This Report Period	Cumulative Actual Total / Expected
	Total	Total
# of Properties	0	0/1
	This Report Period	Cumulative Actual Total / Expected
	Total	Total
# of Housing Units	0	0/1
# of Multifamily Units	0	0/1

Beneficiaries Performance Measures

	This Report Period		Cumula	Cumulative Actual Total / Expected			
	Low	Mod	Total	Low	Mod	Total	Low/Mod
# of Households	0	0	0	0/1	0/0	0/1	0
# Renter Households	0	0	0	0/1	0/0	0/1	0

Activity Locations

No Activity Locations found.

Other Funding Sources Budgeted - Detail

No Other Match Funding Sources Found

Other Funding Sources No Other Funding Sources Found Total Other Funding Sources Amount

Project # / S01RentHsgR5E / Rental Housing

Grantee Activity Number:LMF-HMFA-02977-LMI-R5EActivity Title:HERITAGE AT GALLOWAY R5E

Activitiy Category:	Activity Status:
Affordable Rental Housing	Under Way
Project Number:	Project Title:
S01RentHsgR5E	Rental Housing
Projected Start Date:	Projected End Date:
06/26/2017	09/30/2022
Benefit Type: Direct Benefit (Households)	Completed Activity Actual End Date:
National Objective:	Responsible Organization:
Low/Mod	New Jersey Housing Mortgage Finance Agency

Overall

Total Projected Budget from All Sources Total Budget
 Jul 1 thru Sep 30, 2020
 To Date

 N/A
 \$17,000,000.00

 \$0.00
 \$17,000,000.00



Total Obligated	\$0.00	\$17,000,000.00
Total Funds Drawdown	\$7,382,181.00	\$17,000,000.00
Program Funds Drawdown	\$7,382,181.00	\$17,000,000.00
Program Income Drawdown	\$0.00	\$0.00
Program Income Received	\$0.00	\$0.00
Total Funds Expended	\$7,382,181.00	\$17,000,000.00
New Jersey Housing Mortgage Finance Agency	\$7,382,181.00	\$17,000,000.00
Most Impacted and Distressed Expended	\$7,382,181.00	\$17,000,000.00
Match Contributed	\$0.00	\$0.00

Ancillary Activities

Responsible Organization	Activity Type	Project #	Grantee Activity #	Activity Title	Program Income Account
New Jersey Housing Mortgage Finance Agency	Affordable Rental Housing	S01RentHsgR5E	LMF-HMFA-03149-LMI- R5E	HOWELL FAMILY APARTMENTS - R5E	General Account
New Jersey Housing Mortgage Finance Agency	Affordable Rental Housing	S01RentHsgR5E	LMF-HMFA-03179-LMI- R5E	RIVERWOOD CHASE APARTMENTS LMI R5E	General Account
New Jersey Housing Mortgage Finance Agency	Affordable Rental Housing	S01RentHsgR5E	LMF-HMFA-03183-LMI- R5E	STAFFORD SENIOR HOUSING LMI R5E	General Account
New Jersey Housing Mortgage Finance Agency	Affordable Rental Housing	S01RentHsgR5E	LMF-HMFA-03192-LMI- R5E	EGG HARBOR II LMI R5E	General Account
New Jersey Housing Mortgage Finance Agency	Affordable Rental Housing	S01RentHsgR5E	LMF-HMFA-03193-LMI- R5E	BEACHGATE HOMES LMI R5E	General Account
New Jersey Housing Mortgage Finance Agency	Affordable Rental Housing	S01RentHsgR5E	LMF-HMFA-03267-LMI- R5E	Waretown Family- R5E	General Account
New Jersey Housing Mortgage Finance Agency	Affordable Rental Housing	S01RentHsgR5E	LMF-HMFA-03310-LMI- R5E	Manahawkin Family R5E	General Account
New Jersey Housing Mortgage Finance Agency	Affordable Rental Housing	S01RentHsgR5E	LMF-HMFA-03311-LMI- R5E	Station at Grant Avenue R5E	General Account
New Jersey Housing Mortgage Finance Agency	Affordable Rental Housing	S01RentHsgR5E	LMF-HMFA-05678-LMI- R5E	LMF HMFA 05678 LMI R5E	General Account
New Jersey Housing Mortgage Finance Agency	Affordable Rental Housing	S01RentHsgR5E	LMF-HMFA-PHA- 02986-LMI-R5E	PHA PECK'S BEACH VILLAGE LMI R5E	General Account
New Jersey Housing Mortgage Finance Agency	Affordable Rental Housing	S01RentHsgR5E	LMF-HMFA-PHA- 03078-LMI-R5E	PHA ADAMS GARDENS LMI R5E	General Account
New Jersey Housing Mortgage Finance Agency	Affordable Rental Housing	S01RentHsgR5E	LMF-HMFA-PHA- 03079-LMI-R5E	PHA HARRISON GARDENS LMI R5E	General Account
New Jersey Housing Mortgage Finance Agency	Affordable Rental Housing	S01RentHsgR5E	LMF-HMFA-PHA- 03081-LMI-R5E	PHA MONROE GARDENS LMI R5E	General Account
New Jersey Housing Mortgage Finance Agency	Affordable Rental Housing	S01RentHsgR5E	LMF-HMFA-PHA- 03082-LMI-R5E	PHA ANDREW JACKSON GARDENS LMI R5E	General Account
New Jersey Housing Mortgage Finance Agency	Affordable Rental Housing	S01RentHsgR5E	LMF-HMFA-PHA- 03083-LMI-R5E	PHA CHRISTOPHER COLUMBUS GARDENS LMI R5E	General Account

Activity Description:

Construction of 99 LMI Units of Affordable Rental Housing

Location Description:

290 West White Horse Pike, Galloway Township, Atlantic County, NJ 08215

Activity Progress Narrative:



Heritage at Galloway project is 100% construction completed and is in the process of renting units to eligible tenants. Project expended \$7,382,181.00 this quarter.

Accomplishments Performance Measures

	This Report Period	Cumulative Actual Total / Expected
	Total	Total
# of Properties	0	0/1
	This Report Period	Cumulative Actual Total / Expected
	Total	Total
# of Housing Units	0	0/99
# of Multifamily Units	0	0/99

Beneficiaries Performance Measures

		This Report Period		Cumula	Cumulative Actual Total / Expected		
	Low	Mod	Total	Low	Mod	Total	Low/Mod
# of Households	0	0	0	0/99	0/0	0/99	0
# Renter Households	0	0	0	0/99	0/0	0/99	0

Activity Locations

No Activity Locations found.

Other Funding Sources Budgeted - Detail

No Other Match Funding Sources Found

Other Funding Sources

No Other Funding Sources Found Total Other Funding Sources Amount



LMF-HMFA-02990-LMI-R5E THE BEACH AT SOUTH INLET LMI R5E

Activitiy Category:

Affordable Rental Housing **Project Number:** S01RentHsgR5E **Projected Start Date:**

06/25/2017 Benefit Type:

Direct Benefit (Households)

National Objective: Low/Mod

Activity Status: Completed Project Title: Rental Housing Projected End Date: 09/29/2022 Completed Activity Actual End Date: 08/10/2020 Responsible Organization:

New Jersey Housing Mortgage Finance Agency

Overall	Jul 1 thru Sep 30, 2020	To Date
Total Projected Budget from All Sources	N/A	\$8,409,974.61
Total Budget	\$0.00	\$8,409,974.61
Total Obligated	\$0.00	\$8,409,974.61
Total Funds Drawdown	\$0.00	\$8,409,974.61
Program Funds Drawdown	\$0.00	\$8,409,974.61
Program Income Drawdown	\$0.00	\$0.00
Program Income Received	\$0.00	\$0.00
Total Funds Expended	\$0.00	\$8,409,974.61
New Jersey Housing Mortgage Finance Agency	\$0.00	\$8,409,974.61
Most Impacted and Distressed Expended	\$0.00	\$8,409,974.61
Match Contributed	\$0.00	\$0.00

Ancillary Activities

Responsible Organization	Activity Type	Project #	Grantee Activity #	Activity Title	Program Income Account
New Jersey Housing Mortgage Finance Agency	Affordable Rental Housing	S01RentHsgR3E	LMF-HMFA-02990-LMI- R3E	THE BEACH AT SOUTH INLET LMI R3E	General Account

Activity Description:

Construction of 250 units of which 50 affordable rental units will be available to the LMI population.

Location Description:

S New Jersey Ave at Pacific Avenue, Atlantic City, Altantic County, New Jersey, 08401

Activity Progress Narrative:

Opened for Administrative purposes.



Accomplishments Performance Measures

	This Report Period	Cumulative Actual Total / Expected
	Total	Total
# of Properties	0	1/1
Activity funds eligible for DREF	0	0/0

	This Report Period	Cumulative Actual Total / Expected
	Total	Total
# of Housing Units	0	45/45
# of Multifamily Units	0	45/45

Beneficiaries Performance Measures

		This Report Period		Cumula	Cumulative Actual Total / Expected		
	Low	Mod	Total	Low	Mod	Total	Low/Mod
# of Households	0	0	0	45/45	0/0	45/45	100.00
# Renter Households	0	0	0	45/45	0/0	45/45	100.00

Activity Locations

No Activity Locations found.

Other Funding Sources Budgeted - Detail

No Other Match Funding Sources Found

Other Funding Sources No Other Funding Sources Found Total Other Funding Sources Amount



LMF-HMFA-03046-LMI-R5E MONTGOMERY FAMILY LMI R5E

Activitiy Category:

Affordable Rental Housing **Project Number:**

S01RentHsgR5E

Projected Start Date: 06/25/2017

Benefit Type:

Direct Benefit (Households) National Objective:

Low/Mod

Activity Status: Completed Project Title: Rental Housing Projected End Date: 09/29/2022 Completed Activity Actual End Date: 08/14/2020 Responsible Organization:

New Jersey Housing Mortgage Finance Agency

Overall	Jul 1 thru Sep 30, 2020	To Date
Total Projected Budget from All Sources	N/A	\$12,631,324.11
Total Budget	\$0.00	\$12,631,324.11
Total Obligated	\$0.00	\$12,631,324.11
Total Funds Drawdown	\$0.00	\$12,631,324.11
Program Funds Drawdown	\$0.00	\$12,543,388.87
Program Income Drawdown	\$0.00	\$87,935.24
Program Income Received	\$0.00	\$0.00
Total Funds Expended	\$0.00	\$12,631,324.11
New Jersey Housing Mortgage Finance Agency	\$0.00	\$12,631,324.11
Most Impacted and Distressed Expended	\$0.00	\$12,631,324.11
Match Contributed	\$0.00	\$0.00

Ancillary Activities

Responsible Organization	Activity Type	Project #	Grantee Activity #	Activity Title	Program Income Account
New Jersey Housing Mortgage Finance Agency	Affordable Rental Housing	S01RentHsgR3	LMF-HMFA-03046-LMI- R3	MONTGOMERY FAMILY LMI R3	General Account
New Jersey Housing Mortgage Finance Agency	Affordable Rental Housing	S01RentHsgR3E	LMF-HMFA-03046-LMI- R3E	MONTGOMERY FAMILY LMI R3E	General Account

Activity Description:

Construction of 126 LMI units of affordable rental housing.

Location Description:

565, 569, 571 Montgomery St, Jersey City, Hudson County, New Jersey, 07302

Activity Progress Narrative:

Opened for Administrative purposes.



Accomplishments Performance Measures

	This Report Period	Cumulative Actual Total / Expected
	Total	Total
# of Properties	0	1/1
Activity funds eligible for DREF	0	0/0

	This Report Period	Cumulative Actual Total / Expected
	Total	Total
# of Housing Units	0	116/116
# of Multifamily Units	0	116/116

Beneficiaries Performance Measures

		This Report Per	riod	Cumula	Cumulative Actual Total / Expected		
	Low	Mod	Total	Low	Mod	Total	Low/Mod
# of Households	0	0	0	115/116	1/0	116/116	100.00
# Renter Households	0	0	0	115/116	1/0	116/116	100.00

Activity Locations

No Activity Locations found.

Other Funding Sources Budgeted - Detail

No Other Match Funding Sources Found

Other Funding Sources	Amount
Anticipated Program Income	\$87,935.24
Total Other Funding Sources	\$87,935.24



LMF-HMFA-03149-LMI-R5E HOWELL FAMILY APARTMENTS - R5E

Activitiy Category:

Affordable Rental Housing **Project Number:**

S01RentHsgR5E Projected Start Date: 06/26/2017

Benefit Type: Direct Benefit (Households)

National Objective: Low/Mod

Activity Status: Under Way Project Title: Rental Housing Projected End Date: 09/30/2022 Completed Activity Actual End Date:

Responsible Organization:

New Jersey Housing Mortgage Finance Agency

Overall	Jul 1 thru Sep 30, 2020	To Date
Total Projected Budget from All Sources	N/A	\$12,217,520.00
Total Budget	\$0.00	\$12,217,520.00
Total Obligated	\$0.00	\$12,217,520.00
Total Funds Drawdown	\$0.00	\$6,018,092.10
Program Funds Drawdown	\$0.00	\$6,018,092.10
Program Income Drawdown	\$0.00	\$0.00
Program Income Received	\$0.00	\$0.00
Total Funds Expended	\$0.00	\$6,018,092.10
New Jersey Housing Mortgage Finance Agency	\$0.00	\$6,018,092.10
Most Impacted and Distressed Expended	\$0.00	\$6,018,092.10
Match Contributed	\$0.00	\$0.00

Activity Description:

Construction of 72 LMI Units of Affordable Rental Housing

Location Description:

West Farms Road and Fort Plains Road, Howell, NJ 07731

Activity Progress Narrative:

	This Report Period	Cumulative Actual Total / Expected
	Total	Total
# of Properties	0	0/72
	This Report Period	Cumulative Actual Total / Expected
	Total	Total



# of Housing Units	0	0/1
# of Multifamily Units	0	0/1

		This Report Pe	riod	Cumula	tive Actual Tota	I / Expected	
	Low	Mod	Total	Low	Mod	Total	Low/Mod
# of Households	0	0	0	0/72	0/0	0/72	0
# Renter Households	0	0	0	0/72	0/0	0/72	0

Activity Locations

No Activity Locations found.

Other Funding Sources Budgeted - Detail No Other Match Funding Sources Found

Other Funding Sources

No Other Funding Sources Found Total Other Funding Sources Amount



LMF-HMFA-03167-LMI-R5E BOSTON WAY LMI LMI R5E

Activitiy Category:
Affordable Rental Housing

Project Number:

S01RentHsgR5E

Projected Start Date:

06/25/2017

Benefit Type: Direct Benefit (Households)

National Objective: Low/Mod

Activity Status: Completed Project Title: Rental Housing Projected End Date: 09/29/2022 Completed Activity Actual End Date: 08/10/2020 Responsible Organization:

New Jersey Housing Mortgage Finance Agency

Overall	Jul 1 thru Sep 30, 2020 N/A	To Date
Total Projected Budget from All Sources		\$11,400,995.00
Total Budget	\$0.00	\$11,400,995.00
Total Obligated	\$0.00	\$11,400,995.00
Total Funds Drawdown	\$0.00	\$11,400,995.00
Program Funds Drawdown	\$0.00	\$11,000,458.25
Program Income Drawdown	\$0.00	\$400,536.75
Program Income Received	\$0.00	\$0.00
Total Funds Expended	\$0.00	\$11,400,995.00
New Jersey Housing Mortgage Finance Agency	\$0.00	\$11,400,995.00
Most Impacted and Distressed Expended	\$0.00	\$11,400,995.00
Match Contributed	\$0.00	\$0.00

Ancillary Activities

Responsible Organization	Activity Type	Project #	Grantee Activity #	Activity Title	Program Income Account
New Jersey Housing Mortgage Finance Agency	Affordable Rental Housing	S01RentHsgR3E	LMF-HMFA-03167-LMI- R3E	BOSTON WAY LMI R3E	General Account

Activity Description:

LMI UNITS OF AFFORDABLE RENTAL HOUSING

Location Description:

Memorial Dr; Asbury Ave, Asbury Park, Monmouth County, New Jersey, 07712

Activity Progress Narrative:

Opened for Administrative purposes.



Accomplishments Performance Measures

	This Report Period	Cumulative Actual Total / Expected
	Total	Total
# of Properties	0	1/1
	This Report Period	Cumulative Actual Total / Expected
	Total	Total
# of Housing Units	0	103/103

0

Beneficiaries Performance Measures

	1	This Report Period			Cumulative Actual Total / Expected		
	Low	Mod	Total	Low	Mod	Total	Low/Mod
# of Households	0	0	0	103/103	0/0	103/103	100.00
# Renter Households	0	0	0	103/103	0/0	103/103	100.00

Activity Locations

of Multifamily Units

No Activity Locations found.

Other Funding Sources Budgeted - Detail

No Other Match Funding Sources Found

Other Funding Sources	Amount
Anticipated Program Income	\$400,536.75
Total Other Funding Sources	\$400,536.75

103/103



LMF-HMFA-03174-LMI-R5E WINDING RIDGE LMI R5E

Activitiy Category:	Activity Status:
Affordable Rental Housing	Completed
Project Number:	Project Title:
S01RentHsgR5E	Rental Housing
Projected Start Date:	Projected End Date:
06/25/2017	09/29/2022
Benefit Type:	Completed Activity Actual End Date:
Direct Benefit (Households)	08/10/2020
National Objective:	Responsible Organization:
Low/Mod	New Jersey Housing Mortgage Finance Agency

Overall	Jul 1 thru Sep 30, 2020	To Date
Total Projected Budget from All Sources	N/A	\$11,528,269.00
Total Budget	\$0.00	\$11,528,269.00
Total Obligated	\$0.00	\$11,528,269.00
Total Funds Drawdown	\$0.00	\$11,528,269.00
Program Funds Drawdown	\$0.00	\$11,528,269.00
Program Income Drawdown	\$0.00	\$0.00
Program Income Received	\$0.00	\$0.00
Total Funds Expended	\$0.00	\$11,528,269.00
New Jersey Housing Mortgage Finance Agency	\$0.00	\$11,528,269.00
Most Impacted and Distressed Expended	\$0.00	\$11,528,269.00
Match Contributed	\$0.00	\$0.00

Ancillary Activities

Responsible Organization	Activity Type	Project #	Grantee Activity #	Activity Title	Program Income Account
New Jersey Housing Mortgage Finance Agency	Affordable Rental Housing	S01RentHsgR3	LMF-HMFA-03174-LMI- R3	FUNDS RETURNED TO HUD FROM SHBA-HMFA-LMI-R3	General Account
New Jersey Housing Mortgage Finance Agency	Affordable Rental Housing	S01RentHsgR3E	LMF-HMFA-03174-LMI- R3E	WINDING RIDGE LMI R3E	General Account

Activity Description:

Construction of 97 LMI units of affordable rental rental housing.

Location Description:

9 Winding Ridge Circle, Neptune Township, Monmouth County, New Jersey, 07753

Activity Progress Narrative:

Opened for Administrative purposes.



Accomplishments Performance Measures

	This Report Period	Cumulative Actual Total / Expected
	Total	Total
# of Properties	0	1/1
	This Report Period	Cumulative Actual Total / Expected
	Total	Total
# of Housing Units	0	97/97

0

Beneficiaries	Performance	Measures
Bononanoo		moduluo

	This Report Period			Cumula	Cumulative Actual Total / Expected		
	Low	Mod	Total	Low	Mod	Total	Low/Mod
# of Households	0	0	0	97/97	0/0	97/97	100.00
# Renter Households	0	0	0	97/97	0/0	97/97	100.00

Activity Locations

of Multifamily Units

No Activity Locations found.

Other Funding Sources Budgeted - Detail

No Other Match Funding Sources Found

Other Funding Sources

No Other Funding Sources Found Total Other Funding Sources Amount

97/97



LMF-HMFA-03180-LMI-R5E WILLOWS AT WHITING LMI R5E

Activitiy Category:	Activitiv	Category:	
---------------------	-----------	-----------	--

Affordable Rental Housing **Project Number:**

S01RentHsgR5E

Projected Start Date:

06/26/2017

Benefit Type: Direct Benefit (Households)

National Objective: Low/Mod

Activity Status: Completed Project Title: Rental Housing Projected End Date: 09/30/2022 Completed Activity Actual End Date: 06/24/2020 Responsible Organization:

New Jersey Housing Mortgage Finance Agency

Overall	Jul 1 thru Sep 30, 2020	To Date
Total Projected Budget from All Sources	N/A	\$5,254,414.78
Total Budget	\$0.00	\$5,254,414.78
Total Obligated	\$0.00	\$5,254,414.78
Total Funds Drawdown	\$0.00	\$5,254,414.78
Program Funds Drawdown	\$0.00	\$5,254,414.78
Program Income Drawdown	\$0.00	\$0.00
Program Income Received	\$0.00	\$0.00
Total Funds Expended	\$0.00	\$5,254,414.78
New Jersey Housing Mortgage Finance Agency	\$0.00	\$5,254,414.78
Most Impacted and Distressed Expended	\$0.00	\$5,254,414.78
Match Contributed	\$0.00	\$0.00

Ancillary Activities

Responsible Organization	Activity Type	Project #	Grantee Activity #	Activity Title	Program Income Account
New Jersey Housing Mortgage Finance Agency	Affordable Rental Housing	S01RentHsgR3E	LMF-HMFA-03180-LMI- R3E	WILLOWS AT WHITING LMI R3E	General Account

Activity Description:

LMI UNITS OF AFFORDABLE RENTAL HOUSING

Location Description:

1118 Route-70, Manchester Township, Ocean County, New Jersey, 08759

Activity Progress Narrative:

Opened for Administrative purposes.



Accomplishments Performance Measures

	This Report Period	Cumulative Actual Total / Expected
	Total	Total
# of Properties	0	1/1
	This Report Period	Cumulative Actual Total / Expected
	Total	Total
# of Housing Units	0	76/76

0

Beneficiaries	Performance	Measures

	This Report Period		Cumula	Cumulative Actual Total / Expected			
	Low	Mod	Total	Low	Mod	Total	Low/Mod
# of Households	0	0	0	76/76	0/0	76/76	100.00
# Renter Households	0	0	0	76/76	0/0	76/76	100.00

Activity Locations

of Multifamily Units

No Activity Locations found.

Other Funding Sources Budgeted - Detail

No Other Match Funding Sources Found

Other Funding Sources

No Other Funding Sources Found Total Other Funding Sources Amount

76/76



LMF-HMFA-03182-LMI-R5E SEASIDE SENIOR APARTMENTS R5E

Affordable Rental Housing

Project Number: S01RentHsgR5E

Projected Start Date:

06/25/2017

Benefit Type: Direct Benefit (Households)

National Objective: Low/Mod

Activity Status: Completed Project Title: Rental Housing Projected End Date: 09/29/2022 Completed Activity Actual End Date: 08/14/2020 Responsible Organization:

New Jersey Housing Mortgage Finance Agency

Overall	Jul 1 thru Sep 30, 2020	To Date
Total Projected Budget from All Sources	N/A	\$12,782,572.21
Total Budget	\$0.00	\$12,782,572.21
Total Obligated	\$0.00	\$12,782,572.21
Total Funds Drawdown	\$0.00	\$12,782,572.21
Program Funds Drawdown	\$0.00	\$12,782,572.21
Program Income Drawdown	\$0.00	\$0.00
Program Income Received	\$0.00	\$0.00
Total Funds Expended	\$0.00	\$12,782,572.21
New Jersey Housing Mortgage Finance Agency	\$0.00	\$12,782,572.21
Most Impacted and Distressed Expended	\$0.00	\$12,782,572.21
Match Contributed	\$0.00	\$0.00

Ancillary Activities

Responsible Organization	Activity Type	Project #	Grantee Activity #	Activity Title	Program Income Account
New Jersey Housing Mortgage Finance Agency	Affordable Rental Housing	S01RentHsgR3E	LMF-HMFA-03182-LMI- R3E	SEASIDE SENIOR APARTMENTS R3E	General Account

Activity Description:

Construction of 91 LMI units of affordable rental housing.

Location Description:

1407 Grand Central Ave, Lavallette, Ocean County, New Jersey, 08735

Activity Progress Narrative:

Opened for Administrative purposes.



Accomplishments Performance Measures

	This Report Period	Cumulative Actual Total / Expected
	Total	Total
# of Properties	0	1/1
	This Report Period	Cumulative Actual Total / Expected
	Total	Total
# of Housing Units	0	80/91

0

Beneficiaries	Performance	Measures

	This Report Period		Cumula	Cumulative Actual Total / Expected			
	Low	Mod	Total	Low	Mod	Total	Low/Mod
# of Households	0	0	0	80/91	0/0	80/91	100.00
# Renter Households	0	0	0	80/91	0/0	80/91	100.00

Activity Locations

of Multifamily Units

No Activity Locations found.

Other Funding Sources Budgeted - Detail

No Other Match Funding Sources Found

Other Funding Sources

No Other Funding Sources Found Total Other Funding Sources Amount

80/91



LMF-HMFA-03183-LMI-R5E STAFFORD SENIOR HOUSING LMI R5E

Activitiy Category:

Affordable Rental Housing **Project Number:**

S01RentHsgR5E

Projected Start Date: 06/26/2017

Benefit Type: Direct Benefit (Households)

National Objective: Low/Mod

Activity Status: Completed Project Title: Rental Housing Projected End Date: 09/30/2022 Completed Activity Actual End Date: 05/26/2020 Responsible Organization:

New Jersey Housing Mortgage Finance Agency

Overall	Jul 1 thru Sep 30, 2020	To Date
Total Projected Budget from All Sources	N/A	\$15,800,000.00
Total Budget	\$0.00	\$15,800,000.00
Total Obligated	\$0.00	\$15,800,000.00
Total Funds Drawdown	\$0.00	\$15,800,000.00
Program Funds Drawdown	\$0.00	\$15,800,000.00
Program Income Drawdown	\$0.00	\$0.00
Program Income Received	\$0.00	\$0.00
Total Funds Expended	\$0.00	\$15,800,000.00
New Jersey Housing Mortgage Finance Agency	\$0.00	\$15,800,000.00
Most Impacted and Distressed Expended	\$0.00	\$15,800,000.00
Match Contributed	\$0.00	\$0.00

Activity Description:

Construction of 100 LMI units of affordable rental housing.

Location Description:

325 Cook Rd, Manahawkin, Ocean County, New Jersey, 08050

Activity Progress Narrative:

Opened for Administrative purposes.

	This Report Period	Cumulative Actual Total / Expected
	Total	Total
# of Properties	0	1/1
	This Report Period	Cumulative Actual Total / Expected
	Total	Total



# of Housing Units	0	100/100
# of Multifamily Units	0	100/100

	This Report Period		Cumulative Actual Total / Expected				
	Low	Mod	Total	Low	Mod	Total	Low/Mod
# of Households	0	0	0	89/100	11/0	100/100	100.00
# Renter Households	0	0	0	89/100	11/0	100/100	100.00

Activity Locations

No Activity Locations found.

Other Funding Sources Budgeted - Detail No Other Match Funding Sources Found

Other Funding Sources

No Other Funding Sources Found Total Other Funding Sources Amount



LMF-HMFA-03192-LMI-R5E EGG HARBOR II LMI R5E

Activitiy Category:

Affordable Rental Housing **Project Number:**

S01RentHsgR5E

Projected Start Date: 06/25/2017

Benefit Type: Direct Benefit (Households)

National Objective:

Low/Mod

Activity Status: Completed Project Title: Rental Housing Projected End Date: 09/29/2022 Completed Activity Actual End Date: 08/14/2020 Responsible Organization:

New Jersey Housing Mortgage Finance Agency

Overall Total Projected Budget from All Sources	Jul 1 thru Sep 30, 2020 N/A	To Date \$16,996,000.00
Total Budget	\$0.00	\$16,996,000.00
Total Obligated	\$0.00	\$16,996,000.00
Total Funds Drawdown	\$0.00	\$16,996,000.00
Program Funds Drawdown	\$0.00	\$16,715,202.43
Program Income Drawdown	\$0.00	\$280,797.57
Program Income Received	\$0.00	\$0.00
Total Funds Expended	\$0.00	\$16,996,000.00
New Jersey Housing Mortgage Finance Agency	\$0.00	\$16,996,000.00
Most Impacted and Distressed Expended	\$0.00	\$16,996,000.00
Match Contributed	\$0.00	\$0.00

Activity Description:

Construction of 100 LMI units of affordable rental housing.

Location Description:

6821 Black Horse Pike, Egg Harbor Township, Atlantic County, New Jersey, 08234

Activity Progress Narrative:

Opened for Administrative purposes.

	This Report Period	Cumulative Actual Total / Expected
	Total	Total
# of Properties	0	1/1
	This Report Period	Cumulative Actual Total / Expected
	Total	Total



# of Housing Units	0	55/100
# of Multifamily Units	0	55/100


	This Report Period		Cumulative Actual Total / Expected				
	Low	Mod	Total	Low	Mod	Total	Low/Mod
# of Households	0	0	0	55/100	0/0	55/100	100.00
# Renter Households	0	0	0	55/100	0/0	55/100	100.00

Activity Locations

No Activity Locations found.

Other Funding Sources Budgeted - Detail No Other Match Funding Sources Found

Other Funding Sources	Amount
Anticipated Program Income	\$280,797.57
Total Other Funding Sources	\$280,797.57





LMF-HMFA-03267-LMI-R5E Waretown Family-R5E

Activitiy Category:

Affordable Rental Housing **Project Number:**

S01RentHsgR5E

Projected Start Date: 06/25/2017

Benefit Type: Direct Benefit (Households)

National Objective: Low/Mod

Activity Status: Under Way Project Title: Rental Housing Projected End Date: 09/29/2022 Completed Activity Actual End Date:

Responsible Organization:

New Jersey Housing Mortgage Finance Agency

Overall	Jul 1 thru Sep 30, 2020	To Date
Total Projected Budget from All Sources	N/A	\$9,180,000.00
Total Budget	(\$286,019.41)	\$9,180,000.00
Total Obligated	(\$286,019.41)	\$9,180,000.00
Total Funds Drawdown	\$0.00	\$4,698,461.00
Program Funds Drawdown	\$0.00	\$4,412,441.59
Program Income Drawdown	\$0.00	\$286,019.41
Program Income Received	\$0.00	\$0.00
Total Funds Expended	\$0.00	\$4,698,461.00
New Jersey Housing Mortgage Finance Agency	\$0.00	\$4,698,461.00
Most Impacted and Distressed Expended	\$0.00	\$4,698,461.00
Match Contributed	\$0.00	\$0.00

Activity Description:

Construction of 54 LMI Units of Affordable Rental Housing

Location Description:

581 Route 9, Ocean NJ

Activity Progress Narrative:

	This Report Period	Cumulative Actual Total / Expected	
	Total	Total	
# of Properties	0	0/1	
	This Report Period	Cumulative Actual Total / Expected	
	Total	Total	



# of Housing Units	0	0/54
# of Multifamily Units	0	0/54


	This Report Period		Cumulat	Cumulative Actual Total / Expected			
	Low	Mod	Total	Low	Mod	Total	Low/Mod
# of Households	0	0	0	0/54	0/0	0/54	0
# Renter Households	0	0	0	0/54	0/0	0/54	0

Activity Locations

No Activity Locations found.

Other Funding Sources Budgeted - Detail No Other Match Funding Sources Found

Other Funding Sources	Amount
Anticipated Program Income	\$286,019.41
Total Other Funding Sources	\$286,019.41





LMF-HMFA-03269-LMI-R5E LMF Egg Harbor Family II LMI R5E

Activitiy Category:

Affordable Rental Housing **Project Number:** S01RentHsgR5E

Projected Start Date: 06/25/2017

Benefit Type: Direct Benefit (Households)

National Objective: Low/Mod

Activity Status: Under Way Project Title: Rental Housing Projected End Date: 09/29/2022 Completed Activity Actual End Date:

Responsible Organization:

New Jersey Housing Mortgage Finance Agency

Overall	Jul 1 thru Sep 30, 2020	To Date
Total Projected Budget from All Sources	N/A	\$8,632,114.00
Total Budget	\$8,632,114.00	\$8,632,114.00
Total Obligated	\$8,632,114.00	\$8,632,114.00
Total Funds Drawdown	\$1,099,070.15	\$1,099,070.15
Program Funds Drawdown	\$1,099,070.15	\$1,099,070.15
Program Income Drawdown	\$0.00	\$0.00
Program Income Received	\$0.00	\$0.00
Total Funds Expended	\$1,099,070.15	\$1,099,070.15
New Jersey Housing Mortgage Finance Agency	\$1,099,070.15	\$1,099,070.15
Most Impacted and Distressed Expended	\$1,099,070.15	\$1,099,070.15
Match Contributed	\$0.00	\$0.00

Activity Description:

New Construction of 60 LMI affordable housing units.

Location Description:

Activity Progress Narrative:

Egg Harbor Family II project is 34% construction complete. Project expended \$1,099,070.15 this quarter.

	This Report Period	Cumulative Actual Total / Expected
	Total	Total
# of Properties	0	0/1
Activity funds eligible for DREF	0	0/0



	This Report Period	Cumulative Actual Total / Expected
	Total	Total
# of Housing Units	0	0/60
# of Multifamily Units	0	0/60
# of Singlefamily Units	0	0/0

	This Report Period		Cumula	Cumulative Actual Total / Expected			
	Low	Mod	Total	Low	Mod	Total	Low/Mod
# of Households	0	0	0	0/30	0/30	0/60	0
# Renter Households	0	0	0	0/30	0/30	0/60	0

Activity Locations

No Activity Locations found.

Other Funding Sources Budgeted - Detail

No Other Match Funding Sources Found

Other Funding Sources

No Other Funding Sources Found Total Other Funding Sources Amount



LMF-HMFA-03311-LMI-R5E Station at Grant Avenue R5E

Activitiy Category:

Affordable Rental Housing **Project Number:**

S01RentHsgR5E Projected Start Date: 06/25/2017

Benefit Type: Direct Benefit (Households)

National Objective: Low/Mod

Activity Status: Under Way Project Title: Rental Housing Projected End Date: 09/29/2022 Completed Activity Actual End Date:

Responsible Organization:

New Jersey Housing Mortgage Finance Agency

Overall	Jul 1 thru Sep 30, 2020	To Date
Total Projected Budget from All Sources	N/A	\$15,300,000.00
Total Budget	\$4,700,000.00	\$15,300,000.00
Total Obligated	\$4,700,000.00	\$15,300,000.00
Total Funds Drawdown	\$0.00	\$8,062,761.00
Program Funds Drawdown	\$0.00	\$8,062,761.00
Program Income Drawdown	\$0.00	\$0.00
Program Income Received	\$0.00	\$0.00
Total Funds Expended	\$0.00	\$8,062,761.00
New Jersey Housing Mortgage Finance Agency	\$0.00	\$8,062,761.00
Most Impacted and Distressed Expended	\$0.00	\$8,062,761.00
Match Contributed	\$0.00	\$0.00

Activity Description:

To provide multiple funding mechanisms to facilitate the creation of quality, affordable housing units to help New Jersey recover from the loss of multi-family housing.

Location Description:

738-758 S. Second Street, Plainfield, New Jersey, Union County, 07060.

Activity Progress Narrative:

	This Report Period	Cumulative Actual Total / Expected
	Total	Total
# of Properties	0	0/1
	This Report Period	Cumulative Actual Total / Expected
	Total	Total



# of Housing Units	0	0/89
# of Multifamily Units	0	0/89

	This Report Period		Cumula	Cumulative Actual Total / Expected			
	Low	Mod	Total	Low	Mod	Total	Low/Mod
# of Households	0	0	0	0/89	0/0	0/89	0
# Renter Households	0	0	0	0/89	0/0	0/89	0

Activity Locations

No Activity Locations found.

Other Funding Sources Budgeted - Detail No Other Match Funding Sources Found

Other Funding Sources

No Other Funding Sources Found Total Other Funding Sources Amount

Community Development Systems Disaster Recovery Grant Reporting System (DRGR)



LMF-HMFA-03377-LMI-R5E LMF Camp Kilmer Phase B LMI R5E

Activitiy Category:

Affordable Rental Housing **Project Number:** S01RentHsgR5E

Projected Start Date: 06/26/2017

Benefit Type: Direct Benefit (Households)

National Objective: Low/Mod

Activity Status: Under Way Project Title: Rental Housing Projected End Date: 09/30/2022 Completed Activity Actual End Date:

Responsible Organization:

New Jersey Housing Mortgage Finance Agency

Overall	Jul 1 thru Sep 30, 2020	To Date
Total Projected Budget from All Sources	N/A	\$4,100,000.00
Total Budget	\$0.00	\$4,100,000.00
Total Obligated	\$0.00	\$4,100,000.00
Total Funds Drawdown	\$4,100,000.00	\$4,100,000.00
Program Funds Drawdown	\$4,100,000.00	\$4,100,000.00
Program Income Drawdown	\$0.00	\$0.00
Program Income Received	\$0.00	\$0.00
Total Funds Expended	\$4,100,000.00	\$4,100,000.00
New Jersey Housing Mortgage Finance Agency	\$4,100,000.00	\$4,100,000.00
Most Impacted and Distressed Expended	\$4,100,000.00	\$4,100,000.00
Match Contributed	\$0.00	\$0.00

Activity Description:

Construction of 56 LMI affordable rental units

Location Description:

111 Truman Drive, Edison, Middlesex, New Jersey

Activity Progress Narrative:

Camp Kilmer B construction is 100% completed. Project expended \$4,100,000.00 this quarter.

	This Report Period	Cumulative Actual Total / Expected
	Total	Total
# of Properties	0	0/1
	This Report Period	Cumulative Actual Total / Expected
	Total	Total



# of Housing Units	0	0/56
# of Multifamily Units	0	0/56

	This Report Period		Cumula	Cumulative Actual Total / Expected			
	Low	Mod	Total	Low	Mod	Total	Low/Mod
# of Households	0	0	0	0/56	0/0	0/56	0
# Renter Households	0	0	0	0/56	0/0	0/56	0

Activity Locations

No Activity Locations found.

Other Funding Sources Budgeted - Detail No Other Match Funding Sources Found

Other Funding Sources

No Other Funding Sources Found Total Other Funding Sources Amount

Community Development Systems Disaster Recovery Grant Reporting System (DRGR)



LMF-HMFA-05678-LMI-R5E LMF HMFA 05678 LMI R5E

Activitiy Category:

Affordable Rental Housing **Project Number:**

S01RentHsgR5E

Projected Start Date:

06/25/2017 Benefit Type:

Direct Benefit (Households) National Objective:

Low/Mod

Activity Status: Under Way Project Title: Rental Housing Projected End Date: 09/29/2022 Completed Activity Actual End Date:

Responsible Organization:

New Jersey Housing Mortgage Finance Agency

Overall	Jul 1 thru Sep 30, 2020	To Date
Total Projected Budget from All Sources	N/A	\$13,040,297.44
Total Budget	(\$13,350,793.79)	\$13,040,297.44
Total Obligated	(\$13,350,793.79)	\$13,040,297.44
Total Funds Drawdown	\$427,123.37	\$2,205,214.04
Program Funds Drawdown	\$427,123.37	\$2,205,214.04
Program Income Drawdown	\$0.00	\$0.00
Program Income Received	\$0.00	\$60,198.00
Total Funds Expended	\$427,123.37	\$2,205,214.04
New Jersey Housing Mortgage Finance Agency	\$427,123.37	\$2,205,214.04
Most Impacted and Distressed Expended	\$427,123.37	\$2,205,214.04
Match Contributed	\$0.00	\$0.00

Activity Description:

To provide multiple funding mechanisms to facilitate the creation of quality, affordable housing units to help New Jersey recover from the loss of multi-family housing.

Location Description:

Counties: Atlantic, Bergen, Cape May, Essex, Hudson, Monmouth, Ocean, and Union.

Activity Progress Narrative:

Expenditures in this activity include the cost of producing Environmental Assessments, IT charges, and salaries for staff who support the Large Multi-Family projects at NJ Housing and Mortgage Finance Agency (NJHMFA).

	This Report Period	Cumulative Actual Total / Expected
	Total	Total
# of Properties	0	0/0
	This Report Period	Cumulative Actual Total / Expected
	Total	Total



# of Housing Units	0	0/0
# of Multifamily Units	0	0/0

		This Report Pe	riod	Cumula	ative Actual Tota	I / Expected	
	Low	Mod	Total	Low	Mod	Total	Low/Mod
# of Households	0	0	0	0/0	0/0	0/0	0
# Renter Households	0	0	0	0/0	0/0	0/0	0

Activity Locations

No Activity Locations found.

Other Funding Sources Budgeted - Detail No Other Match Funding Sources Found

Other Funding Sources

No Other Funding Sources Found Total Other Funding Sources Amount

Community Development Systems Disaster Recovery Grant Reporting System (DRGR)



LMF-HMFA-PHA-02986-LMI-R5E PHA PECK'S BEACH VILLAGE LMI R5E

Activitiy Category:

Affordable Rental Housing **Project Number:** S01RentHsgR5E **Projected Start Date:**

06/25/2017 **Benefit Type:** Direct Benefit (Households)

National Objective:

Low/Mod

Activity Status: Under Way Project Title: Rental Housing Projected End Date: 09/29/2022 Completed Activity Actual End Date:

Responsible Organization:

New Jersey Housing Mortgage Finance Agency

Overall	Jul 1 thru Sep 30, 2020	To Date
Total Projected Budget from All Sources	N/A	\$4,505,213.00
Total Budget	\$304,699.20	\$4,505,213.00
Total Obligated	\$304,699.20	\$4,505,213.00
Total Funds Drawdown	\$1,271,784.80	\$2,093,346.06
Program Funds Drawdown	\$1,271,784.80	\$2,093,346.06
Program Income Drawdown	\$0.00	\$0.00
Program Income Received	\$0.00	\$0.00
Total Funds Expended	\$1,271,784.80	\$2,093,346.06
New Jersey Housing Mortgage Finance Agency	\$1,271,784.80	\$2,093,346.06
Most Impacted and Distressed Expended	\$1,271,784.80	\$2,093,346.06
Match Contributed	\$0.00	\$0.00

Activity Description:

Construction of 20 Public Housing Authority (PHA) units of affordable rental housing.

Location Description:

320-342 Haven Ave, Ocean City, Cape May County, New Jersey, 08226

Activity Progress Narrative:

Speitel Commons construction is 30% completed. This quarter the project expended \$1,271,784.80.

	This Report Period	Cumulative Actual Total / Expected		
	Total	Total		
# of Properties	0	0/1		



	This Report Period	Cumulative Actual Total / Expected
	Total	Total
# of Housing Units	0	0/20
# of Multifamily Units	0	0/20

		This Report Pe	riod	Cumula	tive Actual Tota	I / Expected	
	Low	Mod	Total	Low	Mod	Total	Low/Mod
# of Households	0	0	0	0/20	0/0	0/20	0
# Renter Households	0	0	0	0/20	0/0	0/20	0

Activity Locations

No Activity Locations found.

Other Funding Sources Budgeted - Detail

No Other Match Funding Sources Found

Other Funding Sources

No Other Funding Sources Found Total Other Funding Sources



LMF-HMFA-PHA-03078-LMI-R5E PHA ADAMS GARDENS LMI R5E

Activitiy Category:

Affordable Rental Housing **Project Number:** S01RentHsgR5E **Projected Start Date:** 06/26/2017

Benefit Type: Direct Benefit (Households)

National Objective: Low/Mod

Activity Status: Under Way Project Title: Rental Housing Projected End Date: 09/30/2022 Completed Activity Actual End Date:

Responsible Organization:

New Jersey Housing Mortgage Finance Agency

Overall	Jul 1 thru Sep 30, 2020	To Date
Total Projected Budget from All Sources	N/A	\$1,618,955.00
Total Budget	\$0.00	\$1,618,955.00
Total Obligated	\$0.00	\$1,618,955.00
Total Funds Drawdown	\$62,321.22	\$62,321.22
Program Funds Drawdown	\$62,321.22	\$62,321.22
Program Income Drawdown	\$0.00	\$0.00
Program Income Received	\$0.00	\$0.00
Total Funds Expended	\$62,321.22	\$62,321.22
New Jersey Housing Mortgage Finance Agency	\$62,321.22	\$62,321.22
Most Impacted and Distressed Expended	\$62,321.22	\$62,321.22
Match Contributed	\$0.00	\$0.00

Activity Description:

Rehab of 125 Public Housing Authority (PHA) units of affordable rental housing.

Location Description:

220 Adams St, Hoboken, NJ 07030

Activity Progress Narrative:

Adams Gardens construction is 35% complete. Project expended \$62,321.22 this quarter in this round of funding.

	This Report Period	Cumulative Actual Total / Expected
Total		Total
# of Properties	0	0/1
	This Report Period	Cumulative Actual Total / Expected
	Total	Total



# of Housing Units	0	0/125
# of Multifamily Units	0	0/125

		This Report Per	riod	Cumula	tive Actual Tota	I / Expected	
	Low	Mod	Total	Low	Mod	Total	Low/Mod
# of Households	0	0	0	0/125	0/0	0/125	0
# Renter Households	0	0	0	0/125	0/0	0/125	0

Activity Locations

No Activity Locations found.

Other Funding Sources Budgeted - Detail No Other Match Funding Sources Found

Other Funding Sources

No Other Funding Sources Found Total Other Funding Sources Amount

Community Development Systems Disaster Recovery Grant Reporting System (DRGR)



LMF-HMFA-PHA-03079-LMI-R5E PHA HARRISON GARDENS LMI R5E

Activitiy Category:

Affordable Rental Housing **Project Number:** S01RentHsgR5E **Projected Start Date:** 06/26/2017

Benefit Type: Direct Benefit (Households)

National Objective: Low/Mod

Activity Status: Under Way Project Title: Rental Housing Projected End Date: 09/30/2022 Completed Activity Actual End Date:

Responsible Organization:

New Jersey Housing Mortgage Finance Agency

Overall	Jul 1 thru Sep 30, 2020	To Date
Total Projected Budget from All Sources	N/A	\$226,556.00
Total Budget	\$0.00	\$226,556.00
Total Obligated	\$0.00	\$226,556.00
Total Funds Drawdown	\$21,611.01	\$21,611.01
Program Funds Drawdown	\$21,611.01	\$21,611.01
Program Income Drawdown	\$0.00	\$0.00
Program Income Received	\$0.00	\$0.00
Total Funds Expended	\$21,611.01	\$21,611.01
New Jersey Housing Mortgage Finance Agency	\$21,611.01	\$21,611.01
Most Impacted and Distressed Expended	\$21,611.01	\$21,611.01
Match Contributed	\$0.00	\$0.00

Activity Description:

Rehab of 208 Public Housing Authority (PHA) units of affordable rental housing.

Location Description:

400 Harrison St, Hoboken, NJ 07030

Activity Progress Narrative:

Harrison Gardens construction is 50% complete. Project expended \$21,611.01 this quarter in this round of funding.

	This Report Period	Cumulative Actual Total / Expected
Total		Total
# of Properties	0	0/1
	This Report Period	Cumulative Actual Total / Expected
	Total	Total



# of Housing Units	0	0/208
# of Multifamily Units	0	0/208

		This Report Pe	riod	Cumula	tive Actual Tota	I / Expected	
	Low	Mod	Total	Low	Mod	Total	Low/Mod
# of Households	0	0	0	0/208	0/0	0/208	0
# Renter Households	0	0	0	0/208	0/0	0/208	0

Activity Locations

No Activity Locations found.

Other Funding Sources Budgeted - Detail No Other Match Funding Sources Found

Other Funding Sources

No Other Funding Sources Found Total Other Funding Sources Amount

Community Development Systems Disaster Recovery Grant Reporting System (DRGR)



LMF-HMFA-PHA-03082-LMI-R5E PHA ANDREW JACKSON GARDENS LMI R5E

Activitiy Category:

Affordable Rental Housing **Project Number:** S01RentHsgR5E **Projected Start Date:** 06/26/2017

Benefit Type: Direct Benefit (Households)

National Objective: Low/Mod

Activity Status: Under Way Project Title: Rental Housing Projected End Date: 09/30/2022 Completed Activity Actual End Date:

Responsible Organization:

New Jersey Housing Mortgage Finance Agency

Overall	Jul 1 thru Sep 30, 2020	To Date
Total Projected Budget from All Sources	N/A	\$9,169,138.00
Total Budget	\$0.00	\$9,169,138.00
Total Obligated	\$0.00	\$9,169,138.00
Total Funds Drawdown	\$2,431,347.08	\$2,431,347.08
Program Funds Drawdown	\$2,431,347.08	\$2,431,347.08
Program Income Drawdown	\$0.00	\$0.00
Program Income Received	\$0.00	\$0.00
Total Funds Expended	\$2,431,347.08	\$2,431,347.08
New Jersey Housing Mortgage Finance Agency	\$2,431,347.08	\$2,431,347.08
Most Impacted and Distressed Expended	\$2,431,347.08	\$2,431,347.08
Match Contributed	\$0.00	\$0.00

Activity Description:

Rehab of 598 Public Housing Authority (PHA) units of affordable rental housing.

Location Description:

208 - 308 Harrison St, Hoboken, NJ 07030

Activity Progress Narrative:

Andrew Jackson construction is 95% completed. Project expended \$2,431,347.08 this quarter in this round of funding.

	This Report Period	Cumulative Actual Total / Expected
Total		Total
# of Properties	0	0/1
	This Report Period	Cumulative Actual Total / Expected
	Total	Total



# of Housing Units	0	0/598
# of Multifamily Units	0	0/598

		This Report Period		Cumula	Cumulative Actual Total / Expected		
	Low	Mod	Total	Low	Mod	Total	Low/Mod
# of Households	0	0	0	0/598	0/0	0/598	0
# Renter Households	0	0	0	0/598	0/0	0/598	0

Activity Locations

No Activity Locations found.

Other Funding Sources Budgeted - Detail No Other Match Funding Sources Found

Other Funding Sources

No Other Funding Sources Found Total Other Funding Sources



LMF-HMFA-PHA-03083-LMI-R5E PHA CHRISTOPHER COLUMBUS GARDENS LMI R5E

Activitiy Category:

Affordable Rental Housing **Project Number:** S01RentHsgR5E

Projected Start Date:

06/26/2017

Benefit Type: Direct Benefit (Households)

National Objective:

Low/Mod

Activity Status: Under Way Project Title: Rental Housing Projected End Date: 09/30/2022 Completed Activity Actual End Date:

Responsible Organization:

New Jersey Housing Mortgage Finance Agency

Querell		To Data
Overall	Jul 1 thru Sep 30, 2020	To Date
Total Projected Budget from All Sources	N/A	\$651,823.00
Total Budget	\$0.00	\$651,823.00
Total Obligated	\$0.00	\$651,823.00
Total Funds Drawdown	\$39,862.93	\$39,862.93
Program Funds Drawdown	\$39,862.93	\$39,862.93
Program Income Drawdown	\$0.00	\$0.00
Program Income Received	\$0.00	\$0.00
Total Funds Expended	\$39,862.93	\$39,862.93
New Jersey Housing Mortgage Finance Agency	\$39,862.93	\$39,862.93
Most Impacted and Distressed Expended	\$39,862.93	\$39,862.93
Match Contributed	\$0.00	\$0.00

Activity Description:

Rehab of 97 Public Housing Authority (PHA) units of affordable rental housing.

Location Description:

460 8th St & 455 9th St, Hoboken, NJ 07030

Activity Progress Narrative:

Christopher Columbus construction is 50% completed. Project expended \$39,862.93 this quarter in this round of funding.

	This Report Period	Cumulative Actual Total / Expected
	Total	Total
# of Properties	0	0/1





	This Report Period	Cumulative Actual Total / Expected
	Total	Total
# of Housing Units	0	0/97
# of Multifamily Units	0	0/97

		This Report Period		Cumula	Cumulative Actual Total / Expected		
	Low	Mod	Total	Low	Mod	Total	Low/Mod
# of Households	0	0	0	0/97	0/0	0/97	0
# Renter Households	0	0	0	0/97	0/0	0/97	0

Activity Locations

No Activity Locations found.

Other Funding Sources Budgeted - Detail

No Other Match Funding Sources Found

Other Funding Sources

No Other Funding Sources Found Total Other Funding Sources



Grantee Activity Number:

Activity Title:

Activitiy Category:

Affordable Rental Housing **Project Number:** S01RentHsgR5E **Projected Start Date:** 06/26/2017

Benefit Type: Direct Benefit (Households)

National Objective: Low/Mod

NEP-DCA-0282-LMI-R5E-474 & 480 OCEAN AVENUE NEP DCA 0282 LMI R5E 474 & 480 OCEAN AVENUE

Activity Status: Under Way Project Title: Rental Housing Projected End Date: 03/31/2021 Completed Activity Actual End Date:

Responsible Organization:

New Jersey Department of Community Affairs

Overall	Jul 1 thru Sep 30, 2020	To Date
Total Projected Budget from All Sources	N/A	\$264,925.00
Total Budget	\$0.00	\$264,925.00
Total Obligated	\$0.00	\$264,925.00
Total Funds Drawdown	\$40,172.00	\$264,925.00
Program Funds Drawdown	\$40,172.00	\$264,925.00
Program Income Drawdown	\$0.00	\$0.00
Program Income Received	\$0.00	\$0.00
Total Funds Expended	\$40,172.00	\$264,925.00
New Jersey Department of Community Affairs	\$40,172.00	\$264,925.00
Most Impacted and Distressed Expended	\$40,172.00	\$264,925.00
Match Contributed	\$0.00	\$0.00

Activity Description:

Construction of 2 new two family buildings containing 4 rental units.

Location Description:

474 Ocean Avenue, 480 Ocean Avenue, Jersey City, New Jersey, 08226

Activity Progress Narrative:

The construction and occupancy of 2 two family dwelling structures containing a total of four rental residential dwelling units is complete and metrics reported. Final payment has been made and the grant has been closed.

	This Report Period	Cumulative Actual Total / Expected
	Total	Total
# of Properties	2	2/2



	This Report Period	Cumulative Actual Total / Expected
	Total	Total
# of Housing Units	4	4/4
# of Singlefamily Units	4	4/4

		This Report Period		Cumula	Cumulative Actual Total / Expected		
	Low	Mod	Total	Low	Mod	Total	Low/Mod
# of Households	4	0	4	4/4	0/0	4/4	100.00
# Renter Households	4	0	4	4/4	0/0	4/4	100.00

Activity Locations

No Activity Locations found.

Other Funding Sources Budgeted - Detail

No Other Match Funding Sources Found

Other Funding Sources

No Other Funding Sources Found Total Other Funding Sources



Grantee Activity Number:

Activity Title:

NEP-DCA-0283-LMI-R5E-LOWER BROADWAY PROJECT NEP DCA 0283 LMI R5E LOWER BROADWAY

Activitiy Category:	Activity Status:
Rehabilitation/reconstruction of residential structures	Under Way
Project Number:	Project Title:
S01RentHsgR5E	Rental Housing
Projected Start Date:	Projected End Date:
06/26/2017	03/31/2021
Benefit Type: Direct Benefit (Households)	Completed Activity Actual End Date:
National Objective:	Responsible Organization:
Low/Mod	New Jersey Department of Community Affairs

Overall	Jul 1 thru Sep 30, 2020	To Date
Total Projected Budget from All Sources	N/A	\$494,148.00
Total Budget	\$0.00	\$494,148.00
Total Obligated	\$0.00	\$494,148.00
Total Funds Drawdown	\$0.00	\$265,912.00
Program Funds Drawdown	\$0.00	\$265,912.00
Program Income Drawdown	\$0.00	\$0.00
Program Income Received	\$0.00	\$0.00
Total Funds Expended	\$0.00	\$265,912.00
New Jersey Department of Community Affairs	\$0.00	\$265,912.00
Most Impacted and Distressed Expended	\$0.00	\$265,912.00
Match Contributed	\$0.00	\$0.00

Activity Description:

This project consists of new construction of two (2) two (2) family buildings containing two (2) homeowner units and two (2) rental units.

Location Description:

282 Broad Street and 73 Stone Street, Newark, New Jersey, 07104

Activity Progress Narrative:

	This Report Period	Cumulative Actual Total / Expected
	Total	Total
# of Properties	0	0/2





	This Report Period	Cumulative Actual Total / Expected
	Total	Total
# of Housing Units	0	0/4
# of Singlefamily Units	0	0/4

		This Report Pe	riod	Cumula	ative Actual Tota	I / Expected	
	Low	Mod	Total	Low	Mod	Total	Low/Mod
# of Households	0	0	0	0/4	0/0	0/4	0
# Owner Households	0	0	0	0/2	0/0	0/2	0
# Renter Households	0	0	0	0/2	0/0	0/2	0

Activity Locations

No Activity Locations found.

Other Funding Sources Budgeted - Detail

No Other Match Funding Sources Found

Other Funding Sources

No Other Funding Sources Found Total Other Funding Sources



NEP-DCA-0287-LMI-R5E-JERSEY CITY NEP DCA 0287 LMI R5E JERSEY CITY

Activitiy	Category:
-----------	-----------

Affordable Rental Housing

Project Number: S01RentHsgR5E

Projected Start Date: 06/26/2017

Benefit Type:

Direct Benefit (Households) National Objective:

Low/Mod

Activity Status: Under Way Project Title: Rental Housing Projected End Date: 03/31/2021 Completed Activity Actual End Date:

Responsible Organization:

New Jersey Department of Community Affairs

Overall	Jul 1 thru Sep 30, 2020	To Date
Total Projected Budget from All Sources	N/A	\$669,198.00
Total Budget	\$0.00	\$669,198.00
Total Obligated	\$0.00	\$669,198.00
Total Funds Drawdown	\$0.00	\$197,000.00
Program Funds Drawdown	\$0.00	\$197,000.00
Program Income Drawdown	\$0.00	\$0.00
Program Income Received	\$0.00	\$0.00
Total Funds Expended	\$0.00	\$197,000.00
New Jersey Department of Community Affairs	\$0.00	\$197,000.00
Most Impacted and Distressed Expended	\$0.00	\$197,000.00
Match Contributed	\$0.00	\$0.00

Ancillary Activities

Responsible Organization	Activity Type	Project #	Grantee Activity #	Activity Title	Program Income Account
New Jersey Department of Community Affairs	Affordable Rental Housing	S01RentHsgR4	NEP-DCA-0287-LMI- R4-JERSEY CITY	NEP DCA 0287 LMI R4 JERSEY CITY	General Account
Activity Description:					

Activity Description:

Rehabilitation of 1 single-family rental home, 1 two-unit rental building, and 1 three unit rental building.

Location Description:

689 Summit Avenue, 209 Lembeck Avenue and 24 Monticello Avenue, Jersey City, New Jersey 07304

Activity Progress Narrative:

Accomplishments Performance Measures

This Report Period Total Cumulative Actual Total / Expected Total



0

0/3

	This Report Period	Cumulative Actual Total / Expected
	Total	Total
# of Housing Units	0	0/6
# of Singlefamily Units	0	0/6

Beneficiaries Performance Measures

		This Report Pe	riod	Cumula	tive Actual Tota	I / Expected	
	Low	Mod	Total	Low	Mod	Total	Low/Mod
# of Households	0	0	0	0/6	0/0	0/6	0
# Renter Households	0	0	0	0/6	0/0	0/6	0

Activity Locations

No Activity Locations found.

Other Funding Sources Budgeted - Detail

No Other Match Funding Sources Found

Other Funding Sources

No Other Funding Sources Found Total Other Funding Sources



Activity Title:

NEP DCA 0289 LMI R5E TOMS RIVER TOWNSHIP

Activitiy Category:
Rehabilitation/reconstruction of residential structures
Project Number:
S01RentHsgR5E
Projected Start Date:
06/26/2017
Benefit Type: Direct Benefit (Households)
National Objective:
Low/Mod

Activity Status: Under Way Project Title: Rental Housing Projected End Date: 03/31/2021 Completed Activity Actual End Date:

Responsible Organization:

New Jersey Department of Community Affairs

Overall	Jul 1 thru Sep 30, 2020	To Date
Total Projected Budget from All Sources	N/A	\$450,000.00
Total Budget	\$0.00	\$450,000.00
Total Obligated	\$0.00	\$450,000.00
Total Funds Drawdown	\$101,000.00	\$101,000.00
Program Funds Drawdown	\$101,000.00	\$101,000.00
Program Income Drawdown	\$0.00	\$0.00
Program Income Received	\$0.00	\$0.00
Total Funds Expended	\$101,000.00	\$101,000.00
New Jersey Department of Community Affairs	\$101,000.00	\$101,000.00
Most Impacted and Distressed Expended	\$101,000.00	\$101,000.00
Match Contributed	\$0.00	\$0.00

Activity Description:

Elevation and rehabilitation of 2 single family rental units.

Location Description:

23 Longman Street, 524 Parkside Avenue, Toms River Township, New Jersey, 08753

Activity Progress Narrative:

Previously existing residential structure has been demolished at the first project site. Construction has not yet commenced upon the second project site.

	This Report Period	Cumulative Actual Total / Expected
	Total	Total
# of Properties	0	0/1
# of Elevated Structures	0	0/2



	This Report Period	Cumulative Actual Total / Expected
	Total	Total
# of Housing Units	0	0/2
# of Singlefamily Units	0	0/2

		This Report Period		Cumula	Cumulative Actual Total / Expected		
	Low	Mod	Total	Low	Mod	Total	Low/Mod
# of Households	0	0	0	0/0	0/0	0/2	0
# Renter Households	0	0	0	0/0	0/0	0/2	0

Activity Locations

No Activity Locations found.

Other Funding Sources Budgeted - Detail

No Other Match Funding Sources Found

Other Funding Sources

No Other Funding Sources Found Total Other Funding Sources



Grantee Activity Number:

Activity Title:

Activitiy Category:

Affordable Rental Housing **Project Number:** S01RentHsgR5E **Projected Start Date:** 06/26/2017 **Benefit Type:**

Direct Benefit (Households)
National Objective:

Low/Mod

NEP-DCA-0290-LMI-R5E-UNION BEACH TOWNSHIP NEP DCA 0290 LMI R5E UNION BEACH TOWNSHIP

Activity Status: Under Way Project Title: Rental Housing Projected End Date: 03/31/2021 Completed Activity Actual End Date:

Responsible Organization:

New Jersey Department of Community Affairs

Overall	Jul 1 thru Sep 30, 2020	To Date
Total Projected Budget from All Sources	N/A	\$372,357.00
Total Budget	\$0.00	\$372,357.00
Total Obligated	\$0.00	\$372,357.00
Total Funds Drawdown	\$83,500.00	\$334,000.00
Program Funds Drawdown	\$83,500.00	\$334,000.00
Program Income Drawdown	\$0.00	\$0.00
Program Income Received	\$0.00	\$0.00
Total Funds Expended	\$83,500.00	\$334,000.00
New Jersey Department of Community Affairs	\$83,500.00	\$334,000.00
Most Impacted and Distressed Expended	\$83,500.00	\$334,000.00
Match Contributed	\$0.00	\$0.00

Activity Description:

Elevation and rehabilitation of 2 single family rental units.

Location Description:

802 Bayview Avenue, 1301 Harris Avenue, Union Beach, New Jersey 07735

Activity Progress Narrative:

Construction is 98% complete upon two single family dwellings. This quarter a payment of \$83,500.00 was made on the project.

	This Report Period	Cumulative Actual Total / Expected
	Total	Total
# of Properties	0	0/2



	This Report Period	Cumulative Actual Total / Expected
	Total	Total
# of Housing Units	0	0/2
# of Singlefamily Units	0	0/2

		This Report Period		Cumula	Cumulative Actual Total / Expected		
	Low	Mod	Total	Low	Mod	Total	Low/Mod
# of Households	0	0	0	0/2	0/0	0/2	0
# Renter Households	0	0	0	0/2	0/0	0/2	0

Activity Locations

No Activity Locations found.

Other Funding Sources Budgeted - Detail

No Other Match Funding Sources Found

Other Funding Sources

No Other Funding Sources Found Total Other Funding Sources



Grantee Activity Number:

Activity Title:

Activitiy Category:

Affordable Rental Housing **Project Number:** S01RentHsgR5E **Projected Start Date:** 06/25/2017

Benefit Type: Direct Benefit (Households)

National Objective: Low/Mod

NEP-DCA-0291-LMI-R5E-EGG HARBOR TOWNSHIP NEP DCA 0291 LMI R5E EGG HARBOR TOWNSHIP

Activity Status: Under Way Project Title: Rental Housing Projected End Date: 09/27/2020 Completed Activity Actual End Date:

Responsible Organization:

New Jersey Department of Community Affairs

Overall	Jul 1 thru Sep 30, 2020	To Date
Total Projected Budget from All Sources	N/A	\$104,943.00
Total Budget	(\$15,348.00)	\$104,943.00
Total Obligated	(\$15,348.00)	\$104,943.00
Total Funds Drawdown	\$23,443.00	\$104,943.00
Program Funds Drawdown	\$23,443.00	\$104,943.00
Program Income Drawdown	\$0.00	\$0.00
Program Income Received	\$0.00	\$0.00
Total Funds Expended	\$23,443.00	\$104,943.00
New Jersey Department of Community Affairs	\$23,443.00	\$104,943.00
Most Impacted and Distressed Expended	\$23,443.00	\$104,943.00
Match Contributed	\$0.00	\$0.00

Ancillary Activities

Responsible Organization	Activity Type	Project #	Grantee Activity #	Activity Title	Program Income Account
New Jersey Department of Community Affairs	Affordable Rental Housing	S01RentHsgR4	NEP-DCA-0291-LMI- R4-EGG HARBOR TOWNSHIP	NEP DCA 0291 LMI R4 EGG HARBOR TOWNSHIP	General Account

Activity Description:

Rehabilitation of 3 single family homes.

Location Description:

213 Ashland Avenue, 4 Dorset Avenue, 105 Martin Avenue, Egg Harbor Township, New Jersey, 08234

Activity Progress Narrative:

Construction and occupancy of three single family dwelling structures has been completed. Metrics have been reported, final payment has been made and grant close out has been completed.



Accomplishments Performance Measures

	This Report Period	Cumulative Actual Total / Expected
	Total	Total
# of Properties	3	3/3
	This Report Period	Cumulative Actual Total / Expected
	Total	Total
# of Housing Units	3	3/3

3

Beneficiaries Performance Measures

		This Report Period		Cumula	Cumulative Actual Total / Expected		
	Low	Mod	Total	Low	Mod	Total	Low/Mod
# of Households	3	0	3	3/3	0/0	3/3	100.00
# Renter Households	3	0	3	3/3	0/0	3/3	100.00

Activity Locations

of Singlefamily Units

No Activity Locations found.

Other Funding Sources Budgeted - Detail

No Other Match Funding Sources Found

Other Funding Sources

No Other Funding Sources Found Total Other Funding Sources Amount

3/3



NEP-DCA-0293-LMI-R5E-NEWARK CITY NEP DCA 0293 LMI R5E NEWARK CITY

Activitiy Category:

Affordable Rental Housing **Project Number:** S01RentHsgR5E

Projected Start Date: 06/25/2017

Benefit Type: Direct Benefit (Households)

National Objective: Low/Mod

Activity Status: Under Way Project Title: Rental Housing Projected End Date: 09/27/2020 Completed Activity Actual End Date:

Responsible Organization:

New Jersey Department of Community Affairs

Overall	Jul 1 thru Sep 30, 2020	To Date
Total Projected Budget from All Sources	N/A	\$29,492.00
Total Budget	(\$15,031.00)	\$29,492.00
Total Obligated	(\$15,031.00)	\$29,492.00
Total Funds Drawdown	\$0.00	\$29,492.00
Program Funds Drawdown	\$0.00	\$29,492.00
Program Income Drawdown	\$0.00	\$0.00
Program Income Received	\$0.00	\$0.00
Total Funds Expended	\$0.00	\$29,492.00
New Jersey Department of Community Affairs	\$0.00	\$29,492.00
Most Impacted and Distressed Expended	\$0.00	\$29,492.00
Match Contributed	\$0.00	\$0.00

Ancillary Activities

Responsible Organization	Activity Type	Project #	Grantee Activity #	Activity Title	Program Income Account
New Jersey Department of Community Affairs	Affordable Rental Housing	S01RentHsgR4	NEP-DCA-0293-LMI- R4-NEWARK CITY	NEP DCA 0293 LMI R4 NEWARK CITY	General Account
Activity Description:					

Activity Description:

Rehabilitation of 1 single family rental unit.

Location Description:

876-878 South 17th Street, 39 Stone Street, Newark, New Jersey, 07104

Activity Progress Narrative:

Final payment and grant close out have both been completed.

This Report Period
Total

Cumulative Actual Total / Expect	ed
Total	



0

2/2

	This Report Period	Cumulative Actual Total / Expected
	Total	Total
# of Housing Units	0	3/3
# of Singlefamily Units	0	3/3

Beneficiaries Performance Measures

	This Report Period		Cumula	Cumulative Actual Total / Expected			
	Low	Mod	Total	Low	Mod	Total	Low/Mod
# of Households	0	0	0	3/3	0/0	3/3	100.00
# Renter Households	0	0	0	3/3	0/0	3/3	100.00

Activity Locations

No Activity Locations found.

Other Funding Sources Budgeted - Detail

No Other Match Funding Sources Found

Other Funding Sources

No Other Funding Sources Found Total Other Funding Sources



Grantee Activity Number:

Activity Title:

Activitiy Category:

Affordable Rental Housing **Project Number:** S01RentHsgR5E **Projected Start Date:** 06/25/2017

Benefit Type: Direct Benefit (Households)

National Objective: Low/Mod

NEP-DCA-0294-LMI-R5E-WOODBRIDGE TOWNSHIP NEP DCA 0294 LMI R5E WOODBRIDGE TOWNSHIP

Activity Status: Under Way Project Title: Rental Housing Projected End Date: 09/27/2020 Completed Activity Actual End Date:

Responsible Organization:

New Jersey Department of Community Affairs

Overall	Jul 1 thru Sep 30, 2020	To Date
Total Projected Budget from All Sources	N/A	\$115,549.00
Total Budget	(\$22,150.00)	\$115,549.00
Total Obligated	(\$22,150.00)	\$115,549.00
Total Funds Drawdown	\$0.00	\$115,549.00
Program Funds Drawdown	\$0.00	\$115,549.00
Program Income Drawdown	\$0.00	\$0.00
Program Income Received	\$0.00	\$0.00
Total Funds Expended	\$0.00	\$115,549.00
New Jersey Department of Community Affairs	\$0.00	\$115,549.00
Most Impacted and Distressed Expended	\$0.00	\$115,549.00
Match Contributed	\$0.00	\$0.00

Ancillary Activities

Responsible Organization	Activity Type	Project #	Grantee Activity #	Activity Title	Program Income Account
New Jersey Department of Community Affairs	Affordable Rental Housing	S01RentHsgR4	NEP-DCA-0294-LMI- R4-WOODBRIDGE TOWNSHIP	NEP DCA 0294 LMI R4 WOODBRIDGE TOWNSHIP	General Account

Activity Description:

Rehabilitation of 3 single family homes for rent.

Location Description:

539 Garden Avenue, 47 Homestead Avenue, 56 South Elm Street, Woodbridge Township, New Jersey, 08863

Activity Progress Narrative:

Final payment and grant close out have been completed.



Accomplishments Performance Measures

	This Report Period	Cumulative Actual Total / Expected
	Total	Total
# of Properties	0	2/3
	This Report Period	Cumulative Actual Total / Expected
	Total	Total
# of Housing Units	0	2/3
# of Multifamily Units	0	0/0
# of Singlefamily Units	0	2/3

Beneficiaries Performance Measures

	This Report Period			Cumula	Cumulative Actual Total / Expected		
	Low	Mod	Total	Low	Mod	Total	Low/Mod
# of Households	0	0	0	2/3	0/0	2/3	100.00
# Renter Households	0	0	0	2/3	0/0	2/3	100.00

Activity Locations

No Activity Locations found.

Other Funding Sources Budgeted - Detail

No Other Match Funding Sources Found

Other Funding Sources No Other Funding Sources Found Total Other Funding Sources



NEP-DCA-LMI-R5E NEIGHBORHOOD ENHANCEMENT PROGRAM DCA LMI R5E

Activitiy Category:

Rehabilitation/reconstruction of residential structures

Project Number:

S01RentHsgR5E
Projected Start Date:

06/25/2017

06/25/2017

Benefit Type: Direct Benefit (Households)

National Objective:

Low/Mod

Activity Status:

Under Way **Project Title:** Rental Housing **Projected End Date:** 09/29/2022 **Completed Activity Actual End Date:**

Responsible Organization:

New Jersey Department of Community Affairs

Overall	Jul 1 thru Sep 30, 2020	To Date
Total Projected Budget from All Sources	N/A	\$1,662,646.50
Total Budget	\$52,529.00	\$1,662,646.50
Total Obligated	\$52,529.00	\$1,662,646.50
Total Funds Drawdown	\$110,635.26	\$1,175,180.07
Program Funds Drawdown	\$110,635.26	\$1,175,180.07
Program Income Drawdown	\$0.00	\$0.00
Program Income Received	\$0.00	\$0.00
Total Funds Expended	\$110,635.26	\$1,175,180.07
New Jersey Department of Community Affairs	\$110,635.26	\$1,175,180.07
Most Impacted and Distressed Expended	\$110,635.26	\$1,175,180.07
Match Contributed	\$0.00	\$0.00

Ancillary Activities

Responsible Organization	Activity Type	Project #	Grantee Activity #	Activity Title	Program Income Account
New Jersey Department of Community Affairs	Rehabilitation/reconstru ction of residential structures	S01RentHsgR1	NEP-DCA-LMI-R1	NEIGHBORHOOD ENHANCEMENT PROGRAM DCA LMI R1	General Account
New Jersey Department of Community Affairs	Affordable Rental Housing	S01RentHsgR2	NEP-DCA-LMI-R2	NEIGHBORHOOD ENHANCEMENT PROGRAM DCA LMI R2	General Account
New Jersey Department of Community Affairs	Affordable Rental Housing	S01RentHsgR3	NEP-DCA-LMI-R3	NEIGHBORHOOD ENHANCEMENT PROGRAM DCA LMI R3	General Account
New Jersey Department of Community Affairs	Affordable Rental Housing	S01RentHsgR4	NEP-DCA-LMI-R4	NEIGHBORHOOD ENHANCEMENT PROGRAM DCA LMI R4	General Account
New Jersey Department of Community Affairs	Rehabilitation/reconstru ction of residential structures	S01RentHsgR1	NEP-DCA-UN-R1	NEIGHBORHOOD ENHANCEMENT PROGRAM DCA UN R1	General Account



Activity Description:

The Neighborhood Enhancement Program will provide zero percent loans to eligible nonprofit and for-profit developers to purchase and rehabilitate foreclosed, vacant or abandoned. The program will support efforts in rebuilding to prevent concentrations of poverty and rebuild strong neighborhoods. The program will encourage development of affordable rental or homeownership housing in the nine most impacted counties. The program is designed to alleviate the shortage of rental and for-sale housing.

Location Description:

Counties: Atlantic, Bergen, Cape May, Essex, Hudson, Middlesex, Monmouth, Ocean, and Union.

Activity Progress Narrative:

\$110,635.26 of administrative and program implementation funds were expended this quarter.

Accomplishments Performance Measures

	This Report Period	Cumulative Actual Total / Expected
	Total	Total
# of Properties	0	15/15
# of Elevated Structures	0	0/1

	This Report Period	Cumulative Actual Total / Expected
	Total	Total
# of Housing Units	0	29/29
# of Singlefamily Units	0	29/29

Beneficiaries Performance Measures

	This Report Period			Cumulative Actual Total / Expected				
	Low	Mod	Total	Low	Mod	Total	Low/Mod	
# of Households	0	0	0	15/14	14/15	29/29	100.00	
# Owner Households	0	0	0	0/0	1/1	1/1	100.00	
# Renter Households	0	0	0	15/14	13/14	28/28	100.00	

Activity Locations

No Activity Locations found.

Other Funding Sources Budgeted - Detail No Other Match Funding Sources Found

Other Funding Sources

No Other Funding Sources Found Total Other Funding Sources



RAP-HMFA-LMI-R5E RAP-HMFA-LMI-R5E

Activitiy Category:	Activity Status:
Rental Assistance (waiver only)	Under Way
Project Number:	Project Title:
S01RentHsgR5E	Rental Housing
Projected Start Date:	Projected End Date:
06/26/2017	09/30/2022
Benefit Type: Direct Benefit (Households)	Completed Activity Actual End Date:
National Objective:	Responsible Organization:
Low/Mod	New Jersey Housing Mortgage Finance Agency

Overall	Jul 1 thru Sep 30, 2020	To Date
Total Projected Budget from All Sources	N/A	\$169,996.38
Total Budget	\$0.00	\$169,996.38
Total Obligated	\$0.00	\$169,996.38
Total Funds Drawdown	\$6,391.04	\$71,974.44
Program Funds Drawdown	\$6,391.04	\$71,974.44
Program Income Drawdown	\$0.00	\$0.00
Program Income Received	\$0.00	\$0.00
Total Funds Expended	\$6,391.04	\$71,974.44
New Jersey Housing Mortgage Finance Agency	\$6,391.04	\$71,974.44
Most Impacted and Distressed Expended	\$6,391.04	\$71,974.44
Match Contributed	\$0.00	\$0.00

Activity Description:

Provides short term rental assistance in the form of a grant to home owners participating in the Home Rebuild (HRB) and Reconstruction Rehabilitation Elevation and Mitigation (RREM) programs while their homes are being renovated.

Location Description:

Counties: Atlantic, Bergen, Cape May, Essex, Hudson, Middlesex, Monmouth, Ocean, and Union.

Activity Progress Narrative:

Program delivery expenses for the RAP program include salaries and office expenses.

Accomplishments Performance Measures



	This Report Period			Cumula	Cumulative Actual Total / Expected		
	Low	Mod	Total	Low	Mod	Total	Low/Mod
# of Households	0	0	0	0/0	0/0	0/0	0
# Renter Households	0	0	0	0/0	0/0	0/0	0

Activity Locations

No Activity Locations found.

Other Funding Sources Budgeted - Detail

No Other Match Funding Sources Found

Other Funding Sources No Other Funding Sources Found Total Other Funding Sources



RAP-HMFA-UN-R5E RAP-HMFA-UN-R5E

Activitiy Category:	Activity Status:
Rental Assistance (waiver only)	Under Way
Project Number:	Project Title:
S01RentHsgR5E	Rental Housing
Projected Start Date:	Projected End Date:
06/26/2017	09/30/2022
Benefit Type: Direct Benefit (Households)	Completed Activity Actual End Date:
National Objective:	Responsible Organization:
Urgent Need	New Jersey Housing Mortgage Finance Agency

Overall	Jul 1 thru Sep 30, 2020	To Date
Total Projected Budget from All Sources	N/A	\$123,159.39
Total Budget	\$0.00	\$123,159.39
Total Obligated	\$0.00	\$123,159.39
Total Funds Drawdown	\$3,894.96	\$40,063.05
Program Funds Drawdown	\$3,894.96	\$40,063.05
Program Income Drawdown	\$0.00	\$0.00
Program Income Received	\$0.00	\$0.00
Total Funds Expended	\$3,894.96	\$40,063.05
New Jersey Housing Mortgage Finance Agency	\$3,894.96	\$40,063.05
Most Impacted and Distressed Expended	\$3,894.96	\$40,063.05
Match Contributed	\$0.00	\$0.00

Activity Description:

Provides short term rental assistance in the form of a grant to home owners participating in the Home Rebuild (HRB) and Reconstruction Rehabilitation Elevation and Mitigation (RREM) programs while their homes are being renovated.

Location Description:

Counties: Atlantic, Bergen, Cape May, Essex, Hudson, Middlesex, Monmouth, Ocean, and Union.

Activity Progress Narrative:

Program delivery expenses for the RAP program include salaries and office expenses.

Accomplishments Performance Measures



	This Report Period			Cumula	Cumulative Actual Total / Expected		
	Low	Mod	Total	Low	Mod	Total	Low/Mod
# of Households	0	0	0	0/0	0/0	0/0	0
# Renter Households	0	0	0	0/0	0/0	0/0	0

Activity Locations

No Activity Locations found.

Other Funding Sources Budgeted - Detail

No Other Match Funding Sources Found

Other Funding Sources No Other Funding Sources Found Total Other Funding Sources



RAP-HRB-LMI-R5E RAP-HMFA-HRB-LMI-R5E

Activitiy Category:

Rental Assistance (waiver only)

Project Number:

S01RentHsgR5E

Projected Start Date:

06/25/2017 Benefit Type:

Direct Benefit (Households)

National Objective: Low/Mod

Activity Status: Under Way Project Title: Rental Housing Projected End Date: 09/29/2022 Completed Activity Actual End Date:

Responsible Organization:

New Jersey Housing Mortgage Finance Agency

Overall	Jul 1 thru Sep 30, 2020	To Date
Total Projected Budget from All Sources	N/A	\$468,273.82
Total Budget	(\$100,000.00)	\$468,273.82
Total Obligated	(\$100,000.00)	\$468,273.82
Total Funds Drawdown	\$43,428.00	\$383,080.55
Program Funds Drawdown	\$43,428.00	\$288,388.75
Program Income Drawdown	\$0.00	\$94,691.80
Program Income Received	\$0.00	\$0.00
Total Funds Expended	\$63,548.00	\$403,200.55
New Jersey Housing Mortgage Finance Agency	\$63,548.00	\$403,200.55
Most Impacted and Distressed Expended	\$63,548.00	\$403,200.55
Match Contributed	\$0.00	\$0.00

Ancillary Activities

Responsible Organization	Activity Type	Project #	Grantee Activity #	Activity Title	Program Income Account
New Jersey Housing Mortgage Finance Agency	Rental Assistance (waiver only)	S01RentHsgR4	RAP-HRB-LMI-R4	RAP-HMFA-HRB-LMI- R4	General Account
New Jersey Housing Mortgage Finance Agency	Rental Assistance (waiver only)	S01RentHsgR5	RAP-HRB-LMI-R5	RAP-HMFA-HRB-LMI- R5	General Account

Activity Description:

Provides short term rental assistance in the form of a grant to home owners participating in the Home Rebuild (HRB) program while their homes are being renovated.

Location Description:

Counties: Atlantic, Bergen, Cape May, Essex, Hudson, Middlesex, Monmouth, Ocean, and Union.

Activity Progress Narrative:

The Rental Assistance Program (RAP) provides short-term rental assistance in the form of a grant to homeowners participating in the Rehabilitation, Reconstruction, Elevation and Mitigation (RREM) or the Low-to-Moderate Income Homeowners Rebuilding (LMI) programs. This quarter, rent payments in the amount of



\$63,548.00 were made for homeowners with on-going construction projects.

Accomplishments Performance Measures

No Accomplishments Performance Measures

Beneficiaries Performance Measures

	This Report Period			Cumulative	Cumulative Actual Total / Expected		
	Low	Mod	Total	Low	Mod	Total	Low/Mod
# of Households	0	0	0	55/90	35/0	90/90	100.00
# Renter Households	0	0	0	55/90	35/0	90/90	100.00

Activity Locations

No Activity Locations found.

Other Funding Sources Budgeted - Detail

No Other Match Funding Sources Found

Other Funding Sources	Amount
Anticipated Program Income	\$94,691.80
Total Other Funding Sources	\$94,691.80



Activitiy Category:

Rental Assistance (waiver only)

Project Number:

S01RentHsgR5E

Projected Start Date:

06/25/2017 Benefit Type:

Direct Benefit (Households)

National Objective: Low/Mod

RAP-RREM-LMI-R5E RAP-HMFA-RREM-LMI-R5E

Activity Status: Under Way Project Title: Rental Housing Projected End Date: 09/29/2022 Completed Activity Actual End Date:

Responsible Organization:

New Jersey Housing Mortgage Finance Agency

Overall Total Projected Budget from All Sources	Jul 1 thru Sep 30, 2020 N/A	To Date \$2,455,088.78
Total Budget	\$100,000.00	\$2,455,088.78
Total Obligated	\$100,000.00	\$2,455,088.78
Total Funds Drawdown	\$246,397.00	\$2,301,415.40
Program Funds Drawdown	\$246,397.00	\$1,618,279.50
Program Income Drawdown	\$0.00	\$683,135.90
Program Income Received	\$0.00	\$0.00
Total Funds Expended	\$353,126.50	\$2,404,894.90
New Jersey Housing Mortgage Finance Agency	\$353,126.50	\$2,404,894.90
Most Impacted and Distressed Expended	\$353,126.50	\$2,404,894.90
Match Contributed	\$0.00	\$0.00

Ancillary Activities

Responsible Organization	Activity Type	Project #	Grantee Activity #	Activity Title	Program Income Account
New Jersey Housing Mortgage Finance Agency	Rental Assistance (waiver only)	S01RentHsgR4	RAP-HMFA-LMI-R4	RAP-HMFA-LMI-R4	General Account
New Jersey Housing Mortgage Finance Agency	Rental Assistance (waiver only)	S01RentHsgR5	RAP-HMFA-LMI-R5	RAP-HMFA-LMI-R5	General Account
New Jersey Housing Mortgage Finance Agency	Rental Assistance (waiver only)	S01RentHsgR5E	RAP-HMFA-LMI-R5E	RAP-HMFA-LMI-R5E	General Account
New Jersey Housing Mortgage Finance Agency	Rental Assistance (waiver only)	S01RentHsgR4	RAP-RREM-LMI-R4	RAP-HMFA-RREM- LMI-R4	General Account
New Jersey Housing Mortgage Finance Agency	Rental Assistance (waiver only)	S01RentHsgR5	RAP-RREM-LMI-R5	RAP-HMFA-RREM- LMI-R5	General Account

Activity Description:

Provides short term rental assistance in the form of a grant to home owners participating in the Reconstruction Rehabilitation Elevation and Mitigation (RREM) program while their homes are being renovated.

Location Description:



Counties: Atlantic, Bergen, Cape May, Essex, Hudson, Middlesex, Monmouth, Ocean, and Union.

Activity Progress Narrative:

The Rental Assistance Program (RAP) provides short-term rental assistance in the form of a grant to homeowners participating in the Rehabilitation, Reconstruction, Elevation and Mitigation (RREM) or the Low-to-Moderate Income Homeowners Rebuilding (LMI) programs. This quarter, rent payments in the amount of \$353,126.50 were made for homeowners with on-going construction projects.

Accomplishments Performance Measures

-	This Report Period	Cumulative Actual Total / Expected
	Total	Total
# of Properties	0	0/0
# of buildings (non-residential)	0	0/0
# of public facilities	0	0/0
# of Businesses	0	0/0
# of Non-business	0	0/0
# of Parcels acquired by	0	0/0
# of Parcels acquired by admin	0	0/0
# of Parcels acquired	0	0/0
Total acquisition compensation	0	0/0
Activity funds eligible for DREF	0	0/0

Beneficiaries Performance Measures

	This Report Period			Cumula	Cumulative Actual Total / Expected		
	Low	Mod	Total	Low	Mod	Total	Low/Mod
# of Households	0	0	0	261/398	117/0	398/398	94.97
# Renter Households	0	0	0	261/398	117/0	398/398	94.97

Activity Locations

No Activity Locations found.

Other Funding Sources Budgeted - Detail No Other Match Funding Sources Found

Other Funding Sources	Amount
Anticipated Program Income	\$683,135.90
Total Other Funding Sources	\$683,135.90



RAP-RREM-UN-R5E RAP-HMFA-RREM-UN-R5E

Activitiy Category:

Rental Assistance (waiver only)

Project Number:

S01RentHsgR5E

Projected Start Date: 06/26/2017

Benefit Type:

Direct Benefit (Households)

National Objective: Urgent Need

Activity Status: Under Way Project Title: Rental Housing Projected End Date: 09/30/2022 Completed Activity Actual End Date:

Responsible Organization:

New Jersey Housing Mortgage Finance Agency

Overall	Jul 1 thru Sep 30, 2020	To Date	
Total Projected Budget from All Sources	N/A	\$1,585,940.53	
Total Budget	\$0.00	\$1,585,940.53	
Total Obligated	\$0.00	\$1,585,940.53	
Total Funds Drawdown	\$141,690.00	\$1,432,935.00	
Program Funds Drawdown	\$141,690.00	\$957,595.13	
Program Income Drawdown	\$0.00	\$475,339.87	
Program Income Received	\$0.00	\$0.00	
Total Funds Expended	\$211,735.00	\$1,502,980.00	
New Jersey Housing Mortgage Finance Agency	\$211,735.00	\$1,502,980.00	
Most Impacted and Distressed Expended	\$211,735.00	\$1,502,980.00	
Match Contributed	\$0.00	\$0.00	

Ancillary Activities

Responsible Organization	Activity Type	Project #	Grantee Activity #	Activity Title	Program Income Account
New Jersey Housing Mortgage Finance Agency	Rental Assistance (waiver only)	S01RentHsgR4	RAP-HMFA-UN-R4	RAP-HMFA-UN-R4	General Account
New Jersey Housing Mortgage Finance Agency	Rental Assistance (waiver only)	S01RentHsgR5	RAP-HMFA-UN-R5	RAP-HMFA-UN-R5	General Account
New Jersey Housing Mortgage Finance Agency	Rental Assistance (waiver only)	S01RentHsgR5E	RAP-HMFA-UN-R5E	RAP-HMFA-UN-R5E	General Account
New Jersey Housing Mortgage Finance Agency	Rental Assistance (waiver only)	S01RentHsgR4	RAP-RREM-UN-R4	RAP-HMFA-RREM- UN-R4	General Account
New Jersey Housing Mortgage Finance Agency	Rental Assistance (waiver only)	S01RentHsgR5	RAP-RREM-UN-R5	RAP-HMFA-RREM- UN-R5	General Account

Activity Description:

Provides short term rental assistance in the form of a grant to home owners participating in the Reconstruction Rehabilitation Elevation and Mitigation (RREM) program while their homes are being renovated.

Location Description:



Counties: Atlantic, Bergen, Cape May, Essex, Hudson, Middlesex, Monmouth, Ocean, and Union.

Activity Progress Narrative:

The Rental Assistance Program (RAP) provides short-term rental assistance in the form of a grant to homeowners participating in the Rehabilitation, Reconstruction, Elevation and Mitigation (RREM) or the Low-to-Moderate Income Homeowners Rebuilding (LMI) programs. Rent assistance in the amount of \$211,735.00 was paid this quarter.

Accomplishments Performance Measures

No Accomplishments Performance Measures

Beneficiaries Performance Measures

	т	his Report Peri	od	Cumula	tive Actual Tota	I / Expected	
	Low	Mod	Total	Low	Mod	Total	Low/Mod
# of Households	0	0	0	0/0	0/0	394/393	0.00
# Renter Households	0	0	0	0/0	0/0	394/393	0.00

Activity Locations

No Activity Locations found.

Other Funding Sources Budgeted - Detail

No Other Match Funding Sources Found

Other Funding Sources	Amount
Anticipated Program Income	\$475,339.87
Total Other Funding Sources	\$475,339.87



SNH-HMFA-02972-LMI-R5E VISIONS AT ABSECON AFFORDABLE HOUSING LMI R5E

Activitiy Category:	Activity Status:
Affordable Rental Housing	Completed
Project Number:	Project Title:
S01RentHsgR5E	Rental Housing
Projected Start Date:	Projected End Date:
06/26/2017	09/30/2022
Benefit Type:	Completed Activity Actual End Date:
Direct Benefit (Households)	05/26/2020
National Objective:	Responsible Organization:
Low/Mod	New Jersey Housing Mortgage Finance Agency

Overall	Jul 1 thru Sep 30, 2020	To Date
Total Projected Budget from All Sources	N/A	\$850,000.00
Total Budget	\$0.00	\$850,000.00
Total Obligated	\$0.00	\$850,000.00
Total Funds Drawdown	\$0.00	\$850,000.00
Program Funds Drawdown	\$0.00	\$850,000.00
Program Income Drawdown	\$0.00	\$0.00
Program Income Received	\$0.00	\$0.00
Total Funds Expended	\$0.00	\$850,000.00
New Jersey Housing Mortgage Finance Agency	\$0.00	\$850,000.00
Most Impacted and Distressed Expended	\$0.00	\$850,000.00
Match Contributed	\$0.00	\$0.00

Activity Description:

Construction of 5 LMI units of affordable rental housing.

Location Description:

15 Stoneybrook Dr., Absecon City, Atlantic County, New Jersey, 08201

Activity Progress Narrative:

Opened for Administrative purposes.

	This Report Period	Cumulative Actual Total / Expected
	Total	Total
# of Properties	0	1/1



	This Report Period	Cumulative Actual Total / Expected
	Total	Total
# of Housing Units	0	2/5
# of Singlefamily Units	0	2/5

		This Report Per	riod	Cumula	ative Actual Tota	I / Expected	
	Low	Mod	Total	Low	Mod	Total	Low/Mod
# of Households	0	0	0	2/5	0/0	2/5	100.00
# Renter Households	0	0	0	2/5	0/0	2/5	100.00

Activity Locations

No Activity Locations found.

Other Funding Sources Budgeted - Detail

No Other Match Funding Sources Found

Other Funding Sources

No Other Funding Sources Found Total Other Funding Sources



SNH-HMFA-02990-LMI-R5E THE BEACH AT SOUTH INLET LMI R5E

Activitiy Category:

Affordable Rental Housing **Project Number:**

S01RentHsgR5E Projected Start Date: 06/25/2017

Benefit Type: Direct Benefit (Households)

National Objective: Low/Mod

Activity Status: Completed Project Title: Rental Housing Projected End Date: 09/29/2022 Completed Activity Actual End Date: 08/10/2020 Responsible Organization: New Jersey Housing Mortgage Finance Agency

Overall Jul 1 thru Sep 30, 2020 **To Date Total Projected Budget from All Sources** N/A \$850,000.00 **Total Budget** \$0.00 \$850,000.00 **Total Obligated** \$0.00 \$850,000.00 **Total Funds Drawdown** \$0.00 \$850,000.00 **Program Funds Drawdown** \$0.00 \$850,000.00 **Program Income Drawdown** \$0.00 \$0.00 **Program Income Received** \$0.00 \$0.00 **Total Funds Expended** \$0.00 \$850,000.00 New Jersey Housing Mortgage Finance Agency \$0.00 \$850,000.00 Most Impacted and Distressed Expended \$0.00 \$850,000.00 **Match Contributed** \$0.00 \$0.00

Activity Description:

Construction of 45 LMI units of special needs housing.

Location Description:

S New Jersey Ave at Pacific Avenue, Atlantic City, Altantic County, New Jersey, 08401

Activity Progress Narrative:

Opened for Administrative purposes.

	This Report Period	Cumulative Actual Total / Expected
	Total	Total
# of Properties	0	1/1
Activity funds eligible for DREF	0	0/0





	This Report Period	Cumulative Actual Total / Expected
	Total	Total
# of Housing Units	0	5/5
# of Multifamily Units	0	5/5

		This Report Per	riod	Cumula	ative Actual Tota	al / Expected	
	Low	Mod	Total	Low	Mod	Total	Low/Mod
# of Households	0	0	0	5/5	0/0	5/5	100.00
# Renter Households	0	0	0	5/5	0/0	5/5	100.00

Activity Locations

No Activity Locations found.

Other Funding Sources Budgeted - Detail

No Other Match Funding Sources Found

Other Funding Sources

No Other Funding Sources Found Total Other Funding Sources



SNH-HMFA-03209-LMI-R5E CEDAR MEADOWS LMI R5E

Activitiy Category:

Affordable Rental Housing **Project Number:**

S01RentHsgR5E

Projected Start Date:

06/25/2017 Benefit Type:

Direct Benefit (Households)

National Objective: Low/Mod

Activity Status: Completed Project Title: Rental Housing Projected End Date: 09/29/2022 Completed Activity Actual End Date: 09/24/2020 Responsible Organization:

New Jersey Housing Mortgage Finance Agency

Overall	Jul 1 thru Sep 30, 2020	To Date
Total Projected Budget from All Sources	N/A	\$4,250,000.00
Total Budget	\$0.00	\$4,250,000.00
Total Obligated	\$0.00	\$4,250,000.00
Total Funds Drawdown	\$0.00	\$4,250,000.00
Program Funds Drawdown	\$0.00	\$4,250,000.00
Program Income Drawdown	\$0.00	\$0.00
Program Income Received	\$0.00	\$0.00
Total Funds Expended	\$0.00	\$4,250,000.00
New Jersey Housing Mortgage Finance Agency	\$0.00	\$4,250,000.00
Most Impacted and Distressed Expended	\$0.00	\$4,250,000.00
Match Contributed	\$0.00	\$0.00

Activity Description:

Construction of 100 LMI units of affordable rental housing.

Location Description:

1450 Rahway Ave, Woodbridge, Middlesex County, New Jersey, 07001

Activity Progress Narrative:

Opened for Administrative purposes.

	This Report Period	Cumulative Actual Total / Expected
	Total	Total
# of Properties	0	1/1
	This Report Period	Cumulative Actual Total / Expected
	Total	Total



# of Housing Units	0	92/100
# of Singlefamily Units	0	92/100

	This Report Period		Cumula	Cumulative Actual Total / Expected			
	Low	Mod	Total	Low	Mod	Total	Low/Mod
# of Households	0	0	0	92/100	0/0	92/100	100.00
# Renter Households	0	0	0	92/100	0/0	92/100	100.00

Activity Locations

No Activity Locations found.

Other Funding Sources Budgeted - Detail No Other Match Funding Sources Found

Other Funding Sources

No Other Funding Sources Found Total Other Funding Sources



SNH-HMFA-03245-LMI-R5E SNH HMFA Saddlebrook Senior Housing LMI R5E

Activitiy Category:	Activity Status:
Affordable Rental Housing	Completed
Project Number:	Project Title:
S01RentHsgR5E	Rental Housing
Projected Start Date:	Projected End Date:
06/26/2017	09/30/2022
Benefit Type:	Completed Activity Actual End Date:
Direct Benefit (Households)	05/26/2020
National Objective:	Responsible Organization:
Low/Mod	New Jersey Housing Mortgage Finance Agency

Overall	Jul 1 thru Sep 30, 2020	To Date
Total Projected Budget from All Sources	N/A	\$1,000,000.00
Total Budget	\$0.00	\$1,000,000.00
Total Obligated	\$0.00	\$1,000,000.00
Total Funds Drawdown	\$0.00	\$1,000,000.00
Program Funds Drawdown	\$0.00	\$1,000,000.00
Program Income Drawdown	\$0.00	\$0.00
Program Income Received	\$0.00	\$0.00
Total Funds Expended	\$0.00	\$1,000,000.00
New Jersey Housing Mortgage Finance Agency	\$0.00	\$1,000,000.00
Most Impacted and Distressed Expended	\$0.00	\$1,000,000.00
Match Contributed	\$0.00	\$0.00

Activity Description:

Construction of 30 Special Needs units of affordable rental housing.

Location Description:

15-29 Caldwell Avenue, Saddlebrook, Bergen County, New Jersey, 07763

Activity Progress Narrative:

Opened for Administrative purposes.

	This Report Period	Cumulative Actual Total / Expected
	Total	Total
# of Properties	0	1/1



	This Report Period	Cumulative Actual Total / Expected
	Total	Total
# of Housing Units	0	30/30
# of Multifamily Units	0	30/30

		This Report Period		Cumula	Cumulative Actual Total / Expected		
	Low	Mod	Total	Low	Mod	Total	Low/Mod
# of Households	0	0	0	30/30	0/0	30/30	100.00
# Renter Households	0	0	0	30/30	0/0	30/30	100.00

Activity Locations

No Activity Locations found.

Other Funding Sources Budgeted - Detail

No Other Match Funding Sources Found

Other Funding Sources

No Other Funding Sources Found Total Other Funding Sources



SNH-HMFA-03291-LMI-R5E GLENDALE PLACE SUPPORTIVE HOUSING LMI R5E

Activitiy Category:	Activity Status:
Affordable Rental Housing	Completed
Project Number:	Project Title:
S01RentHsgR5E	Rental Housing
Projected Start Date:	Projected End Date:
06/25/2017	09/29/2022
Benefit Type:	Completed Activity Actual End Date:
Direct Benefit (Households)	09/24/2020
National Objective:	Responsible Organization:
Low/Mod	New Jersey Housing Mortgage Finance Agency

Overall	Jul 1 thru Sep 30, 2020	To Date
Total Projected Budget from All Sources	N/A	\$479,929.00
Total Budget	\$0.00	\$479,929.00
Total Obligated	\$0.00	\$479,929.00
Total Funds Drawdown	\$0.00	\$479,929.00
Program Funds Drawdown	\$0.00	\$479,929.00
Program Income Drawdown	\$0.00	\$0.00
Program Income Received	\$0.00	\$0.00
Total Funds Expended	\$0.00	\$479,929.00
New Jersey Housing Mortgage Finance Agency	\$0.00	\$479,929.00
Most Impacted and Distressed Expended	\$0.00	\$479,929.00
Match Contributed	\$0.00	\$0.00

Activity Description:

Construction of 1 LMI units of special needs housing.

Location Description:

1333 Glendale Place, Union Township, Union County, New Jersey, 07083

Activity Progress Narrative:

Opened for Administrative purposes.

	This Report Period	Cumulative Actual Total / Expected
	Total	Total
# of Properties	0	0/1



	This Report Period	Cumulative Actual Total / Expected
	Total	Total
# of Housing Units	0	0/1
# of Singlefamily Units	0	0/1

		This Report Period		Cumula	Cumulative Actual Total / Expected		
	Low	Mod	Total	Low	Mod	Total	Low/Mod
# of Households	0	0	0	0/1	0/0	0/1	0
# Renter Households	0	0	0	0/1	0/0	0/1	0

Activity Locations

No Activity Locations found.

Other Funding Sources Budgeted - Detail

No Other Match Funding Sources Found

Other Funding Sources

No Other Funding Sources Found Total Other Funding Sources



SNH-HMFA-03351-LMI-R5E Pleasant Valley Way Supportive Housing

Activitiy Category:

Affordable Rental Housing

Project Number:

S01RentHsgR5E

Projected Start Date:

06/25/2017

Benefit Type: Direct Benefit (Households)

National Objective: Low/Mod

Activity Status: Under Way Project Title: Rental Housing Projected End Date: 09/29/2022 Completed Activity Actual End Date:

Responsible Organization:

New Jersey Housing Mortgage Finance Agency

Overall	Jul 1 thru Sep 30, 2020	To Date
Total Projected Budget from All Sources	N/A	\$338,823.00
Total Budget	(\$2,163.00)	\$338,823.00
Total Obligated	(\$2,163.00)	\$338,823.00
Total Funds Drawdown	\$47,880.78	\$47,880.78
Program Funds Drawdown	\$47,880.78	\$47,880.78
Program Income Drawdown	\$0.00	\$0.00
Program Income Received	\$0.00	\$0.00
Total Funds Expended	\$47,880.78	\$47,880.78
New Jersey Housing Mortgage Finance Agency	\$47,880.78	\$47,880.78
Most Impacted and Distressed Expended	\$47,880.78	\$47,880.78
Match Contributed	\$0.00	\$0.00

Activity Description:

Construction of 1 LMI Units of Affordable Rental Housing for Special Needs individuals.

Location Description:

161 Pleasant Valley Way, West Orange Twp, New Jersey, 07052

Activity Progress Narrative:

Pleasant Valley Way Supportive Housing construction is 24% completed. The project expended \$47,880.78 this quarter.

	This Report Period	Cumulative Actual Total / Expected
	Total	Total
# of Properties	0	0/1
	This Report Period	Cumulative Actual Total / Expected
	Total	Total



# of Housing Units	0	0/1
# of Singlefamily Units	0	0/1

	This Report Period			Cumula	Cumulative Actual Total / Expected		
	Low	Mod	Total	Low	Mod	Total	Low/Mod
# of Households	0	0	0	0/1	0/0	0/1	0
# Renter Households	0	0	0	0/1	0/0	0/1	0

Activity Locations

No Activity Locations found.

Other Funding Sources Budgeted - Detail No Other Match Funding Sources Found

Other Funding Sources

No Other Funding Sources Found Total Other Funding Sources Amount

Community Development Systems Disaster Recovery Grant Reporting System (DRGR)



SNH-HMFA-03377-LMI-R5E SNH Camp Kilmer Phase B LMI R5E

Activitiy Category:

Affordable Rental Housing **Project Number:**

S01RentHsgR5E

Projected Start Date: 06/26/2017

Benefit Type:

Direct Benefit (Households) National Objective:

Low/Mod

Activity Status: Under Way Project Title: Rental Housing Projected End Date: 09/30/2022 Completed Activity Actual End Date:

Responsible Organization:

New Jersey Housing Mortgage Finance Agency

Overall	Jul 1 thru Sep 30, 2020	To Date
Total Projected Budget from All Sources	N/A	\$1,700,000.00
Total Budget	\$0.00	\$1,700,000.00
Total Obligated	\$0.00	\$1,700,000.00
Total Funds Drawdown	\$1,700,000.00	\$1,700,000.00
Program Funds Drawdown	\$1,700,000.00	\$1,700,000.00
Program Income Drawdown	\$0.00	\$0.00
Program Income Received	\$0.00	\$0.00
Total Funds Expended	\$1,700,000.00	\$1,700,000.00
New Jersey Housing Mortgage Finance Agency	\$1,700,000.00	\$1,700,000.00
Most Impacted and Distressed Expended	\$1,700,000.00	\$1,700,000.00
Match Contributed	\$0.00	\$0.00

Activity Description:

Construction of 11 LMI affordable rental units

Location Description:

111 Truman Drive, Edison, Middlesex, New Jersey

Activity Progress Narrative:

Camp Kilmer Phase B - construction is 100% completed and leasing efforts are underway. This project expended \$1,700,000.00 this quarter.

	This Report Period	Cumulative Actual Total / Expected
	Total	Total
# of Properties	0	0/1



	This Report Period	Cumulative Actual Total / Expected
	Total	Total
# of Housing Units	0	0/11
# of Multifamily Units	0	0/11

	This Report Period			Cumula	Cumulative Actual Total / Expected		
	Low	Mod	Total	Low	Mod	Total	Low/Mod
# of Households	0	0	0	0/11	0/0	0/11	0
# Renter Households	0	0	0	0/11	0/0	0/11	0

Activity Locations

No Activity Locations found.

Other Funding Sources Budgeted - Detail

No Other Match Funding Sources Found

Other Funding Sources

No Other Funding Sources Found Total Other Funding Sources



SNH-HMFA-05678-LMI-R5E SNH HMFA 05678 LMI R5E

Activitiy Category:

Affordable Rental Housing **Project Number:**

S01RentHsgR5E

Projected Start Date:

06/25/2017

Benefit Type: Direct Benefit (Households)

National Objective: Low/Mod

Activity Status: Under Way Project Title: Rental Housing Projected End Date: 09/29/2022 Completed Activity Actual End Date:

Responsible Organization:

New Jersey Housing Mortgage Finance Agency

Overall	Jul 1 thru Sep 30, 2020	To Date
Total Projected Budget from All Sources	N/A	\$6,048,368.21
Total Budget	\$2,163.00	\$6,048,368.21
Total Obligated	\$2,163.00	\$6,048,368.21
Total Funds Drawdown	\$7,903.00	\$111,980.99
Program Funds Drawdown	\$7,903.00	\$111,980.99
Program Income Drawdown	\$0.00	\$0.00
Program Income Received	\$0.00	\$0.00
Total Funds Expended	\$7,903.00	\$111,980.99
New Jersey Housing Mortgage Finance Agency	\$7,903.00	\$111,980.99
Most Impacted and Distressed Expended	\$7,903.00	\$111,980.99
Match Contributed	\$0.00	\$0.00

Activity Description:

Costs associated to provide multiple funding mechanisms to facilitate the creation of quality, affordable housing units to help New Jersey recover from the loss of special needs housing.

Location Description:

Counties: Atlantic, Bergen, Cape May, Essex, Hudson, Middlesex, Monmouth, Ocean, and Union.

Activity Progress Narrative:

Expenditures in this activity include the cost of producing Environmental Assessments, IT charges, and salaries for staff who support the Special Needs projects at NJ Housing and Mortgage Finance Agency (NJHMFA).

	This Report Period	Cumulative Actual Total / Expected
	Total	Total
# of Properties	0	0/0
	This Report Period	Cumulative Actual Total / Expected
	Total	Total



# of Housing Units	0	0/0
# of Multifamily Units	0	0/0

	This Report Period		Cumula	Cumulative Actual Total / Expected			
	Low	Mod	Total	Low	Mod	Total	Low/Mod
# of Households	0	0	0	0/0	0/0	0/0	0
# Renter Households	0	0	0	0/0	0/0	0/0	0

Activity Locations

No Activity Locations found.

Other Funding Sources Budgeted - Detail No Other Match Funding Sources Found

Other Funding Sources

No Other Funding Sources Found Total Other Funding Sources Amount

Community Development Systems Disaster Recovery Grant Reporting System (DRGR)



SRP-DCA-LMI-R5E

SMALL RENTAL PROPERTIES DCA LMI R5E

Activitiy Category:

Rehabilitation/reconstruction of residential structures

Project Number:

S01RentHsgR5E

Projected Start Date:

06/26/2017

Benefit Type: Direct Benefit (Households)

National Objective:

Low/Mod

Activity Status: Under Way Project Title: Rental Housing Projected End Date: 09/30/2022 Completed Activity Actual End Date:

Responsible Organization:

New Jersey Department of Community Affairs

Overall Total Projected Budget from All Sources	Jul 1 thru Sep 30, 2020 N/A	To Date \$2,742,505.82
Total Budget	\$0.00	\$2,742,505.82
Total Obligated	\$0.00	\$2,742,505.82
Total Funds Drawdown	(\$39,744.48)	\$1,544,455.18
Program Funds Drawdown	(\$39,744.48)	\$1,544,455.18
Program Income Drawdown	\$0.00	\$0.00
Program Income Received	\$0.00	\$0.00
Total Funds Expended	(\$102,180.39)	\$1,482,019.27
New Jersey Department of Community Affairs	(\$102,180.39)	\$1,482,019.27
Most Impacted and Distressed Expended	(\$101,567.37)	\$1,472,468.25
Match Contributed	\$0.00	\$0.00

Ancillary Activities

Responsible Organization	Activity Type	Project #	Grantee Activity #	Activity Title	Program Income Account
New Jersey Department of Community Affairs	Rehabilitation/reconstru ction of residential structures	S01RentHsgR1	SRP-DCA-LMI-R1	SMALL RENTAL PROPERTIES DCA LMI R1	General Account
New Jersey Department of Community Affairs	Rehabilitation/reconstru ction of residential structures	S01RentHsgR2	SRP-DCA-LMI-R2	SMALL RENTAL PROPERTIES DCA LMI R2	General Account
New Jersey Department of Community Affairs	Rehabilitation/reconstru ction of residential structures	S01RentHsgR3	SRP-DCA-LMI-R3	SMALL RENTAL PROPERTIES DCA LMI R3	General Account
New Jersey Department of Community Affairs	Rehabilitation/reconstru ction of residential structures	S01RentHsgR3E	SRP-DCA-LMI-R3E	SMALL RENTAL PROPERTIES DCA LMI R3E	General Account
New Jersey Department of Community Affairs	Rehabilitation/reconstru ction of residential structures	S01RentHsgR4	SRP-DCA-LMI-R4	SMALL RENTAL PROPERTIES DCA LMI R4	General Account

Activity Description:

The New Jersey Fund for the Landlord Rental Repair Program (the "Program" or "LRRP") is designed to restore small rental properties that were damaged by Superstorm Sandy and that are currently vacant. In addition to increasing the supply of affordable rental housing in areas that were damaged by the storm, the Program will also serve to help revitalize damaged neighborhoods by transforming blighted vacant residential buildings into newly renovated rental properties. The Program will help Landlords ("Landlords") whose residential rental



housing businesses were damaged by Superstorm Sandy to recover, enabling them to offer rental housing at affordable rates to low-to-moderate income households and contribute to the local economy through the purchase of goods and services necessary to operate their property.

Location Description:

Counties: Atlantic, Bergen, Burlington, Camden, Cape May, Cumberland, Essex, Gloucester, Hudson, Mercer, Middlesex, Monmouth, Ocean, Passaic, Somerset, Sussex and Union County.

Activity Progress Narrative:

The Landlord Rental Repair Program (LRRP) helps repair Sandy-damaged rental properties by providing grants of up to \$50,000 per unit, and requires that repaired units be leased at affordable rates to LMI tenants. Through the close of the 3rd Quarter of 2020, 370 properties (522 units) completed construction through the program, and 20 properties (representing 29 units) were under construction. Also, 458 of the completed housing units were leased at affordable rates to LMI tenants.

Accomplishments Performance Measures

	This Report Period	Cumulative Actual Total / Expected
	Total	Total
# of Properties	1	390/550
# of Substantially Rehabilitated	0	210/225
# of Elevated Structures	0	175/225

	This Report Period	Cumulative Actual Total / Expected
	Total	Total
# of Housing Units	1	551/600
# of Multifamily Units	-21	115/100
# of Singlefamily Units	22	436/500

Beneficiaries Performance Measures

	This Report Period			Cumula	Cumulative Actual Total / Expected			
	Low	Mod	Total	Low	Mod	Total	Low/Mod	
# of Households	1	0	1	436/400	115/200	551/600	100.00	
# Owner Households	0	0	0	0/0	0/0	0/0	0	
# Renter Households	1	0	1	436/400	115/200	551/600	100.00	

Activity Locations

No Activity Locations found.

Other Funding Sources Budgeted - Detail

No Other Match Funding Sources Found

Other Funding Sources

No Other Funding Sources Found Total Other Funding Sources Amount

Project # / S01SupSrvsR5E / Supportive Services

Grantee Activity Number:	HCS-DCA-AHA-LMI-R5E
Activity Title:	HCS DCA AHA LMI R5E

Activitiy Category: Public services Project Number: S01SupSrvsR5E Projected Start Date:

Activity Status: Under Way Project Title: Supportive Services Projected End Date:



06/26/2017

Benefit Type: Direct Benefit (Persons)

National Objective: Low/Mod

09/30/2022

Completed Activity Actual End Date:

Responsible Organization:

New Jersey Department of Community Affairs

Overall	Jul 1 thru Sep 30, 2020	To Date
Total Projected Budget from All Sources	N/A	\$1,060,191.00
Total Budget	\$0.00	\$1,060,191.00
Total Obligated	\$0.00	\$1,060,191.00
Total Funds Drawdown	\$110,926.29	\$671,672.79
Program Funds Drawdown	\$110,926.29	\$671,672.79
Program Income Drawdown	\$0.00	\$0.00
Program Income Received	\$0.00	\$0.00
Total Funds Expended	\$190,252.08	\$495,863.66
New Jersey Department of Community Affairs	\$190,252.08	\$495,863.66
Most Impacted and Distressed Expended	\$190,252.08	\$495,863.66
Match Contributed	\$0.00	\$0.00

Activity Description:

Department of Community Affairs (DCA) will provide housing counseling services through its existing network of Housing and Urban Development (HUD) certified housing counseling agencies. These housing counseling agencies will provide comprehensive counseling services for both homeowners and renters in order to identify all available homeowner and renter programs and other available resources and to assist with application processing and housing counseling, all in one stop locations in all nine of the most impacted counties (Atlantic, Bergen, Cape May, Essex, Hudson, Middlesex, Monmouth, Ocean, and Union). The counseling shall include financial literacy training, fair housing counseling including mobility counseling and fair housing rights, and any assistance needed to residents of public and assisted housing that are required to be relocated.

Location Description:

Counties: Monmouth and Ocean

Activity Progress Narrative:

Storm-impacted households are served through the Sandy Recovery Housing Counseling Program, which provides free HUDcertified housing guidance through community based non-profit housing counseling agencies on a wide array of issues, including foreclosure and homelessness prevention, budgeting, rental guidance, and utility help. This quarter 252 Sandyimpacted households received housing counseling services through the program and \$190,252.08 was drawn for expenses for Monmouth and Ocean counties.

Accomplishments Performance Measures

No Accomplishments Performance Measures

Beneficiaries Performance Measures

	This Report Period			Cumulative Actual Total / Expected			
	Low	Mod	Total	Low	Mod	Total	Low/Mod%
# of Cases opened	642	175	817	2522/2000	808/1000	3330/3000	100.00





# of Cases closed	642	175	817	2522/200	0 808/1000	3330/	3000	100.00
	This Report Period			Cumulative Actual Total / Expected				
Lo	N	Mod	Total	Low	Mod	Total	Low/Mod	
# of Persons 23	2	20	252	537/400	204/200	741/600	100.00	

Activity Locations

No Activity Locations found.

Other Funding Sources Budgeted - Detail

No Other Match Funding Sources Found

Other Funding Sources No Other Funding Sources Found Total Other Funding Sources



HCS-DCA-LMI-R5E HCS DCA LMI R5E

Activitiy Category:

Public services **Project Number:** S01SupSrvsR5E **Projected Start Date:** 06/26/2017 **Benefit Type:** Direct Benefit (Persons)

National Objective: Low/Mod

Activity Status:

Under Way **Project Title:** Supportive Services **Projected End Date:** 09/30/2022 **Completed Activity Actual End Date:**

Responsible Organization:

New Jersey Department of Community Affairs

Overall	Jul 1 thru Sep 30, 2020	To Date
Total Projected Budget from All Sources	N/A	\$2,201,264.20
Total Budget	\$0.00	\$2,201,264.20
Total Obligated	\$0.00	\$2,201,264.20
Total Funds Drawdown	\$28,479.85	\$777,636.96
Program Funds Drawdown	\$28,479.85	\$777,636.96
Program Income Drawdown	\$0.00	\$0.00
Program Income Received	\$0.00	\$0.00
Total Funds Expended	\$24,504.33	\$850,001.18
New Jersey Department of Community Affairs	\$24,504.33	\$850,001.18
Most Impacted and Distressed Expended	\$24,504.33	\$850,001.18
Match Contributed	\$0.00	\$0.00

Ancillary Activities

Responsible Organization	Activity Type	Project #	Grantee Activity #	Activity Title	Program Income Account
New Jersey Department of Community Affairs	Public services	S01SupSrvsR5E	HCS-DCA-AHA-LMI- R5E	HCS DCA AHA LMI R5E	General Account
New Jersey Department of Community Affairs	Public services	S01SupSrvsR1	HCS-DCA-LMI-R1	HCS DCA LMI R1	General Account
New Jersey Department of Community Affairs	Public services	S01SupSrvsR2	HCS-DCA-LMI-R2	HCS DCA LMI R2	General Account
New Jersey Department of Community Affairs	Public services	S01SupSrvsR3	HCS-DCA-LMI-R3	HCS DCA LMI R3	General Account
New Jersey Department of Community Affairs	Public services	S01SupSrvsR4	HCS-DCA-LMI-R4	HCS DCA LMI R4	General Account
New Jersey Department of Community Affairs	Public services	S01SupSrvsR5	HCS-DCA-LMI-R5	HCS DCA LMI R5	General Account
New Jersey Department of Community Affairs	Public services	S01SupSrvsR5E	HCS-DCA-NAVICORE- LMI-R5E	HCS DCA NAVICORE LMI R5E	General Account

Activity Description:

Department of Community Affairs (DCA) will provide housing counseling services through its existing network of Housing and Urban Development (HUD) certified housing counseling agencies. These housing counseling agencies will provide comprehensive counseling services for both homeowners and renters in order to identify all available homeowner and renter programs and other available resources and to assist with application processing and housing counseling, all in one stop locations in all nine of the most impacted counties (Atlantic, Bergen, Cape May, Essex, Hudson, Middlesex, Monmouth, Ocean, and Union). The counseling shall include



financial literacy training, fair housing counseling including mobility counseling and fair housing rights, and any assistance needed to residents of public and assisted housing that are required to be relocated.

Location Description:

Counties: Atlantic, Bergen, Cape May, Essex, Hudson, Middlesex, Monmouth, Ocean, and Union.

Activity Progress Narrative:

Storm-impacted households are served through the Sandy Recovery Housing Counseling Program, which provides free HUDcertified housing guidance through community based non-profit housing counseling agencies on a wide array of issues, including foreclosure and homelessness prevention, budgeting, rental guidance, and utility help. As September 30, 2020, 11,894 Low Mod Sandy-impacted households received housing counseling services through the program and approximately \$9.1 million was expended. This quarter, \$24,504.33 was expended for contracted services.

Accomplishments Performance Measures

No Accomplishments Performance Measures

Beneficiaries Performance Measures

		This Report Period			Cumulative Actual Total / Expected					
		Low	Mod	Тс	tal	Lo	w I	Vlod	Total	Low/Mod%
# of Cases opened		801	194		995	37695/3279	94 7628/10	0931 45323/	48591	100.00
# of Cases closed		801	194		995	37695/3279	94 7628/10)931 45323/	48591	100.00
		This Report Period			Cumulative Actual Total / Expected					
	Low		Mod	Total		Low	Mod	Tota	I Low/Mo	d
# of Persons	0		0	0	89 ²	19/12750	2182/4250	11101/17690) 100.0	00

Activity Locations

No Activity Locations found.

Other Funding Sources Budgeted - Detail

No Other Match Funding Sources Found

Other Funding Sources

No Other Funding Sources Found Total Other Funding Sources



HCS-DCA-NAVICORE-LMI-R5E HCS DCA NAVICORE LMI R5E

Activitiy Category:

Public services **Project Number:** S01SupSrvsR5E **Projected Start Date:** 06/26/2017 **Benefit Type:** Direct Benefit (Persons)

National Objective:

Activity Status: Under Way Project Title: Supportive Services Projected End Date: 09/30/2022 Completed Activity Actual End Date:

Responsible Organization:

New Jersey Department of Community Affairs

Overall	Jul 1 thru Sep 30, 2020	To Date	
Total Projected Budget from All Sources	N/A	\$425,000.00	
Total Budget	\$0.00	\$425,000.00	
Total Obligated	\$0.00	\$425,000.00	
Total Funds Drawdown	\$124,720.94	\$357,809.29	
Program Funds Drawdown	\$124,720.94	\$357,809.29	
Program Income Drawdown	\$0.00	\$0.00	
Program Income Received	\$0.00	\$0.00	
Total Funds Expended	\$89,984.34	\$505,843.39	
New Jersey Department of Community Affairs	\$89,984.34	\$505,843.39	
Most Impacted and Distressed Expended	\$89,984.34	\$505,843.39	
Match Contributed	\$0.00	\$0.00	

Activity Description:

Department of Community Affairs (DCA) will provide housing counseling services through its existing network of Housing and Urban Development (HUD) certified housing counseling agencies. These housing counseling agencies will provide comprehensive counseling services for both homeowners and renters in order to identify all available homeowner and renter programs and other available resources and to assist with application processing and housing counseling, all in one stop locations in all nine of the most impacted counties (Atlantic, Bergen, Cape May, Essex, Hudson, Middlesex, Monmouth, Ocean, and Union). The counseling shall include financial literacy training, fair housing counseling including mobility counseling and fair housing rights, and any assistance needed to residents of public and assisted housing that are required to be relocated.

Location Description:

Counties: Atlantic, Bergen, Cape May, Essex, Hudson, Middlesex, and Union.

Activity Progress Narrative:

Storm-impacted households are served through the Sandy Recovery Housing Counseling Program, which provides free HUDcertified housing guidance through community based non-profit housing counseling agencies on a wide array of issues, including foreclosure and homelessness prevention, budgeting, rental guidance, and utility help. This quarter 168 Sandyimpacted households received housing counseling services through the program and \$89,984.34 was expended in Atlantic, Bergen, Cape May, Essex, Hudson, Middlesex and Union counties.



Accomplishments Performance Measures

No Accomplishments Performance Measures

Beneficiaries Performance Measures

	This Report Period		Cumulative Actual Total / Expected					
	Low	Mod	Total	Low	Mod	٦	Fotal L	.ow/Mod%
# of Cases opened	0	0	0	158/50	50/50	22	1/100	94.12
# of Cases closed	0	0	0	158/50	50/50	22	1/100	94.12
	This	This Report Period			Cumulative Actual Total / Expected			
	Low	Mod	Total	Low	Mod	Total	Low/Mod	ł
# of Persons	153	15	168	266/50	55/50	321/100	100.00)

Activity Locations

No Activity Locations found.

Other Funding Sources Budgeted - Detail No Other Match Funding Sources Found

Other Funding Sources No Other Funding Sources Found Total Other Funding Sources Amount

Monitoring, Audit, and Technical Assistance

This Report Period	To Date
0	626
0	196
0	0
0	386
0	44
0	363
	0 0 0 0 0

