DRBC Water Audit Update: June 2015

- 2014 Calendar Year Reporting Status: 80% complete
- Water Audit Survey Results
- Next Steps
- Water Research Foundation DRBC audits
- USGS 2010 Water Use Trends

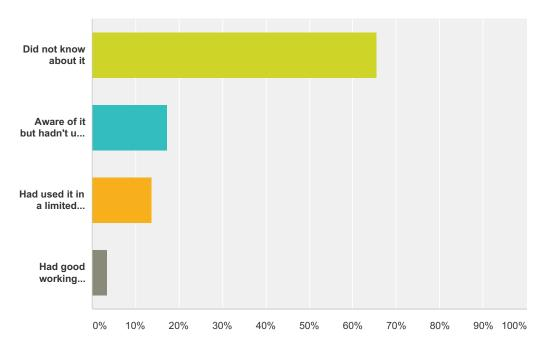


Si-o	Timo	Consultant?
Size	Time	Yes No
	Less than one day	
	Three days to one week	
	One to three days	
	One to three days	
<=0.25 Million gallons per day	Less than one day	
	One to three days	
	Less than one day	
	One to three days	
	One to three days	
	Less than one day	
	One to three days	
>0.25 - 0.5 Millon gallons per day	One to three days	
20.25 - 0.5 Millori galloris per day	Three days to one week	
	Less than one day	
	Less than one day	
	Three days to one week	
	One to three days	
	One to three days	
>0.5 - 1.0 Million gallons per day	Less than one day	
	Three days to one week	
	Three days to one week	
	One to three days	
	Less than one day	
>1.0 - 10 Million gallons per day	One to three days	
	More than one week	
	More than one week	
>10 Million gallons per day	Less than one day	
> 10 Million gallons per day	One to three days	
	One to three days	



Q1 Prior to learning about the DRBC water audit program, how aware were you of the AWWA water audit methodology?

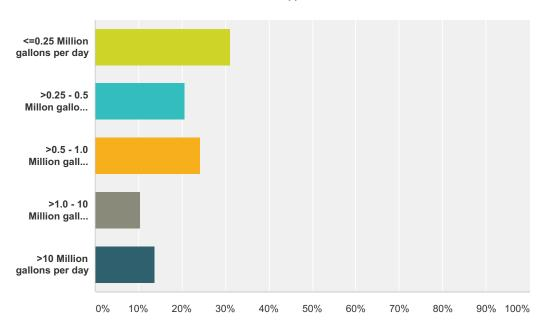
Answered: 29 Skipped: 0



Answer Choices	Responses	
Did not know about it	65.52%	19
Aware of it but hadn't used it	17.24%	5
Had used it in a limited manner	13.79%	4
Had good working knowledge of it	3.45%	1
Total		29

Q2 Please indicate the approximate combined size of your system(s) subject to the DRBC water audit program.

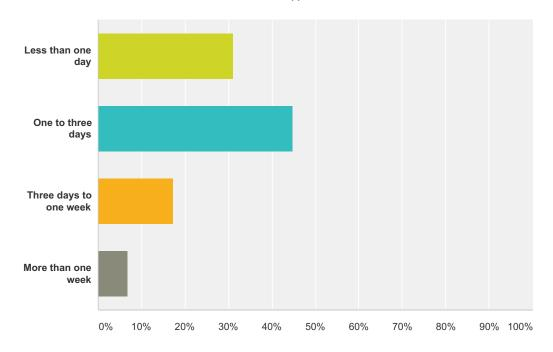
Answered: 29 Skipped: 0



Answer Choices	Responses	
<=0.25 Million gallons per day	31.03%	9
>0.25 - 0.5 Millon gallons per day	20.69%	6
>0.5 - 1.0 Million gallons per day	24.14%	7
>1.0 - 10 Million gallons per day	10.34%	3
>10 Million gallons per day	13.79%	4
Total	2	29

Q3 How much time did you spend completing the water audit (or average time for each water audit if you submitted more than one)? Please include only the additional time that it took you to collect information specific to the DRBC's water audit program.

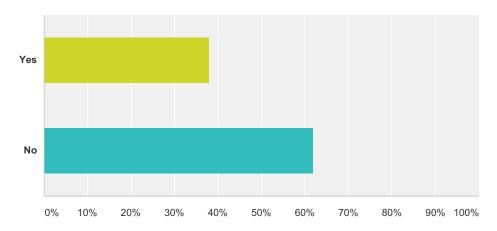




Answer Choices	Responses	
Less than one day	31.03%	9
One to three days	44.83%	13
Three days to one week	17.24%	5
More than one week	6.90%	2
Total		29

Q4 Did you need to bring in additional expertise (e.g., consultant) to complete the water audit?

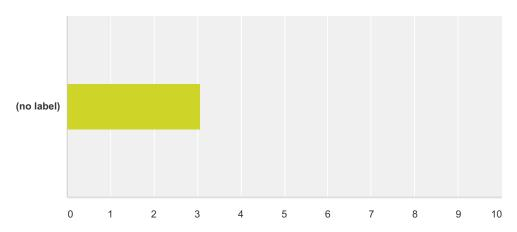




Answer Choices	Responses
Yes	37.93% 11
No	62.07% 18
Total	29

Q5 How useful was it to complete the water audit for your system(s)?

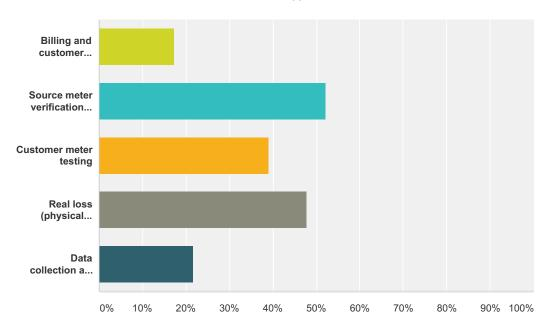
Answered: 29 Skipped: 0



	Not useful, I didn't learn anything new	(no label)	Somewhat useful	(no label)	Very useful, I learned a lot	Total	Weighted Average
(no	17.24%	13.79%	27.59%	27.59%	13.79%		
label)	5	4	8	8	4	29	3.07

Q6 Please indicate if you have taken action, or plan to take action, in any of the following areas as a result of completing the water audit (check all that apply):

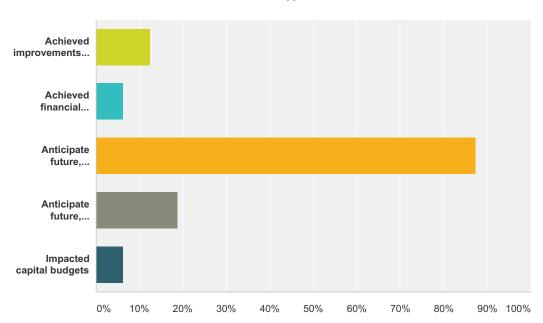




Answer Choices	Responses	
Billing and customer accounts	17.39%	4
Source meter verification and calibration	52.17%	12
Customer meter testing	39.13%	9
Real loss (physical leakage) reduction	47.83%	11
Data collection and coordination	21.74%	5
Total Respondents: 23		

Q7 Please indicate which of the following, if any, apply as a result of performing water audits under the DRBC program:

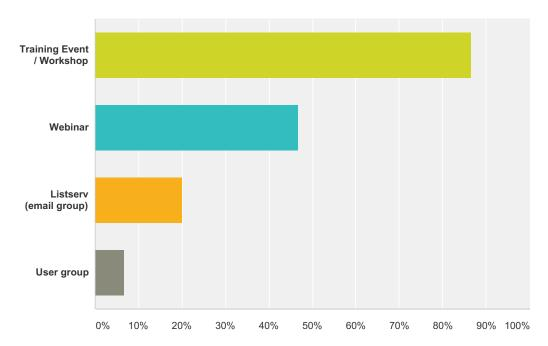
Answered: 16 Skipped: 13



Answer Choices	Responses	
Achieved improvements in system efficiency	12.50%	2
Achieved financial benefits	6.25%	1
Anticipate future, additional improvements in system efficiency	87.50%	14
Anticipate future, additional financial benefits	18.75%	3
Impacted capital budgets	6.25%	1
Total Respondents: 16		

Q8 Please indicate if you would be interested in any of the following (check all that apply)

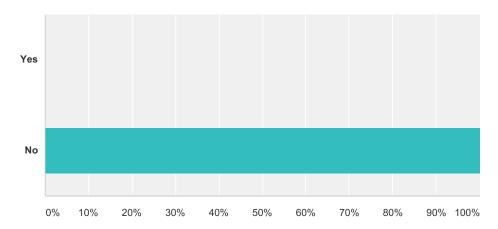
Answered: 15 Skipped: 14



Answer Choices	Responses	
Training Event / Workshop	86.67%	13
Webinar	46.67%	7
Listserv (email group)	20.00%	3
User group	6.67%	1
Total Respondents: 15		

Q9 I have a success story and would be willing to share some details. If you choose Yes please be sure to include contact details below





Answer Choices	Responses	
Yes	0.00%	0
No	100.00%	21
Total		21

Q10 Please provide any additional comments or suggestions in the space below. Optionally, you can include your name and contact details, otherwise your response will be anonymous:

Answered: 9 Skipped: 20