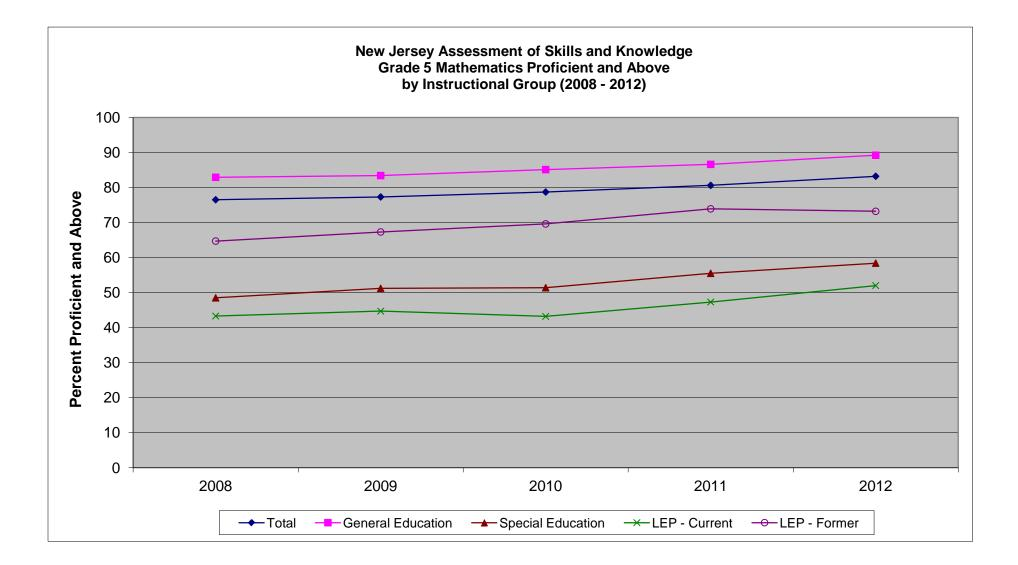


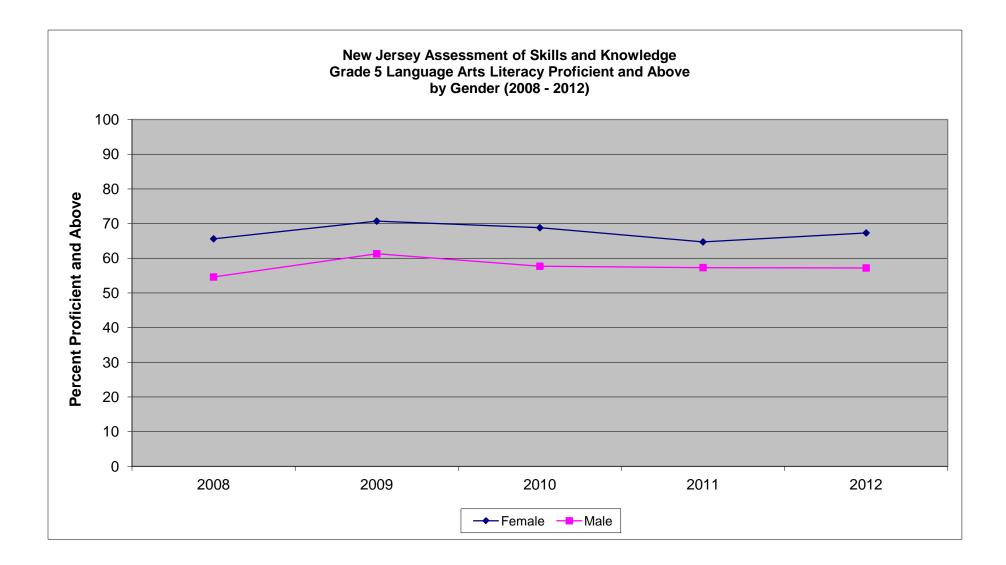
New Jersey Assessment of Skills and Knowledge Grade 5 Language Arts Literacy Proficient and Above by Instructional Group (2008 - 2012)

	2008	2009	2010	2011	2012
Total	59.9	65.8	63.1	60.9	62.1
General Education	67.9	74.0	70.9	68.3	70.0
Special Education	24.4	30.1	28.8	29.9	29.1
LEP - Current	16.6	18.7	20.8	17.9	18.3
LEP - Former	33.1	42.3	41.3	36.2	37.3



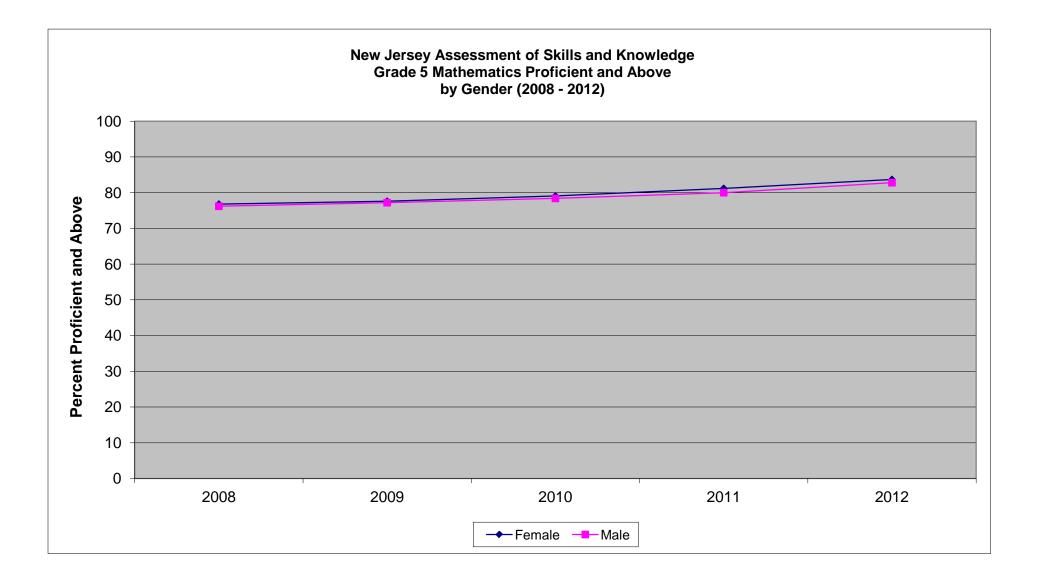
New Jersey Assessment of Skills and Knowledge Grade 5 Mathematics Proficient and Above by Instructional Group (2008 - 2012)

	2008	2009	2010	2011	2012
Total	76.5	77.3	78.7	80.6	83.2
General Education	82.9	83.4	85.1	86.6	89.2
Special Education	48.5	51.2	51.4	55.5	58.4
LEP - Current	43.3	44.7	43.2	47.3	52.0
LEP - Former	64.7	67.3	69.6	73.9	73.2



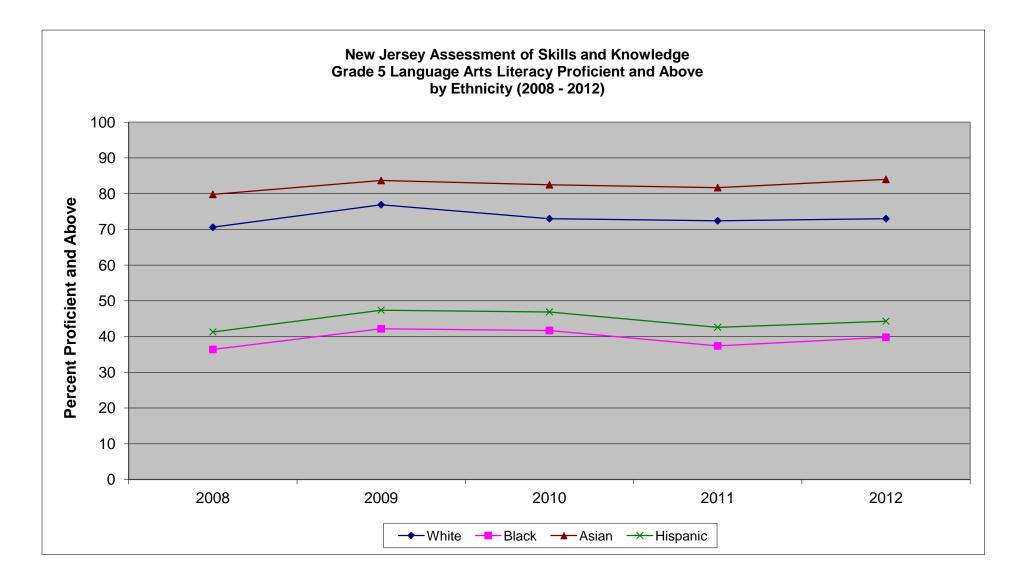
New Jersey Assessment of Skills and Knowledge Grade 5 Language Arts Literacy Proficient and Above by Gender (2008 - 2012)

	2008	2009	2010	2011	2012
Female	65.6	70.7	68.8	64.7	67.3
Male	54.6	61.3	57.7	57.3	57.2



New Jersey Assessment of Skills and Knowledge Grade 5 Mathematics Proficient and Above by Gender (2008 - 2012)

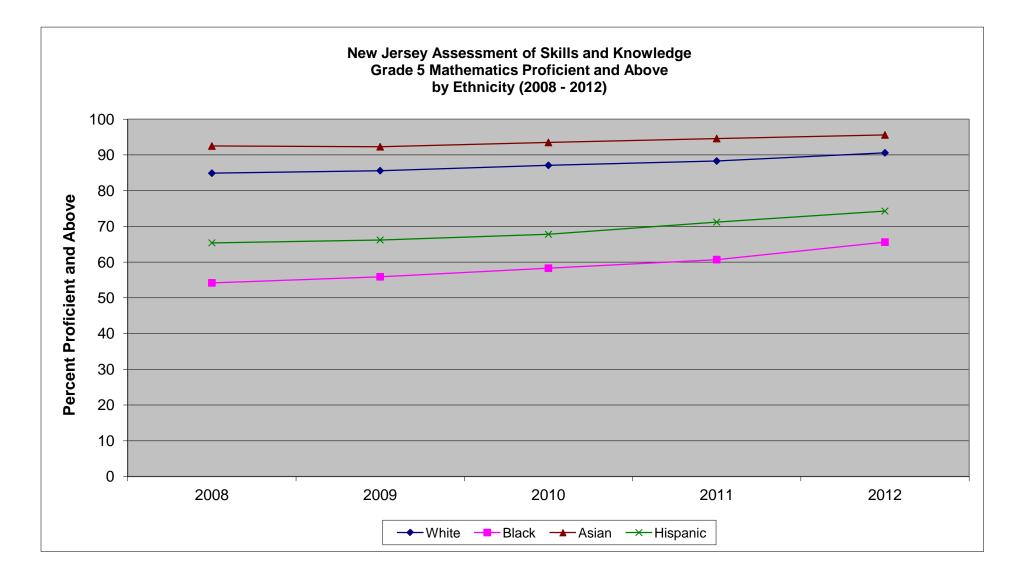
	2008	2009	2010	2011	2012
Female	76.8	77.6	79.1	81.2	83.7
Male	76.2	77.2	78.4	80.0	82.8



Ethnic codes Pacific Islander, American Indian/Alaskan Native and Other are not shown due to the small number of students in these categories.

New Jersey Assessment of Skills and Knowledge Grade 5 Language Arts Literacy Proficient and Above by Ethnicity (2008 - 2012)

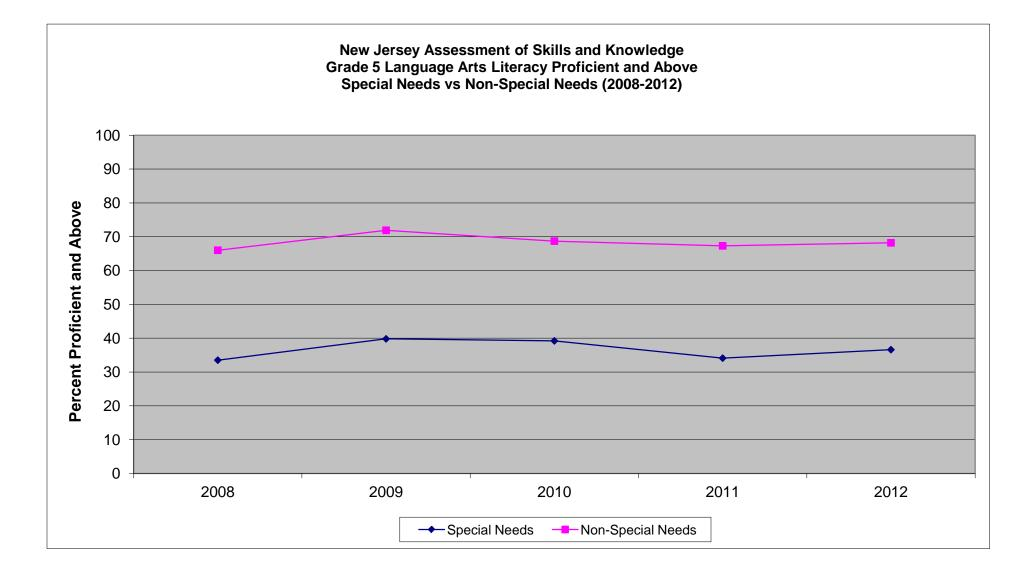
	2008	2009	2010	2011	2012
White	70.6	76.9	73.0	72.4	73.0
Black	36.4	42.2	41.7	37.4	39.8
Asian	79.8	83.7	82.5	81.7	84.0
Hispanic	41.3	47.4	46.9	42.6	44.3



Ethnic codes Pacific Islander, American Indian/Alaskan Native and Other are not shown due to the small number of students in these categories.

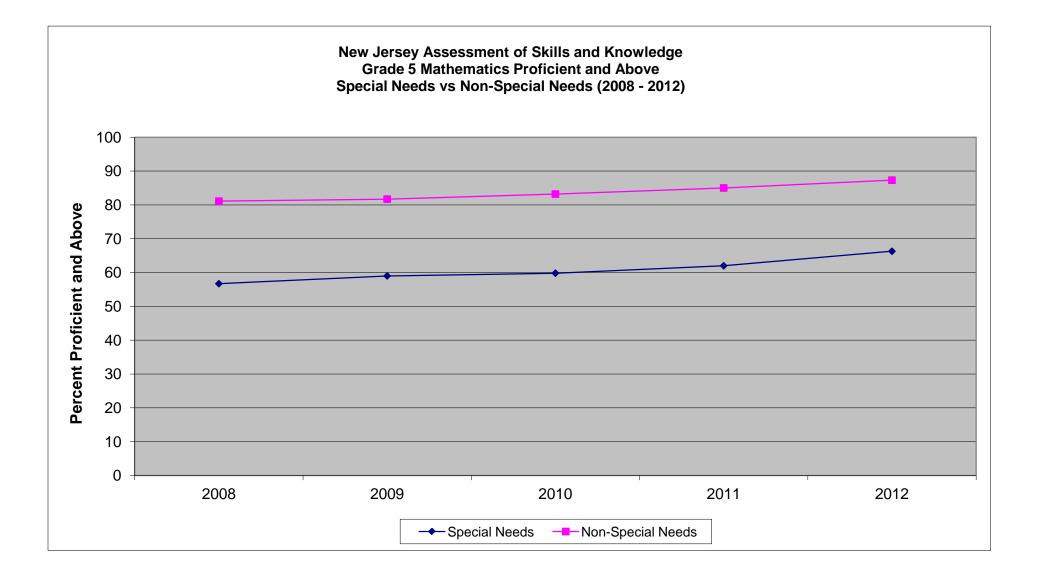
New Jersey Assessment of Skills and Knowledge Grade 5 Mathematics Proficient and Above by Ethnicity (2008 - 2012)

	2008	2009	2010	2011	2012
White	84.9	85.6	87.1	88.3	90.6
Black	54.2	55.9	58.3	60.7	65.6
Asian	92.5	92.3	93.5	94.6	95.6
Hispanic	65.4	66.2	67.8	71.2	74.3



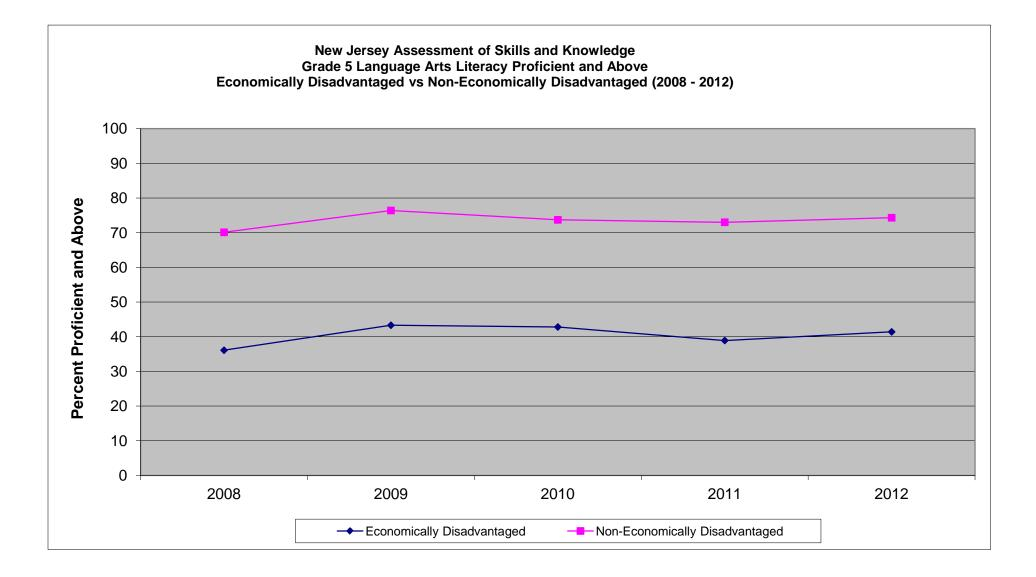
New Jersey Assessment of Skills and Knowledge Grade 5 Language Arts Literacy Proficient and Above Special Needs vs Non-Special Needs (2008-2012)

	2008	2009	2010	2011	2012
Special Needs	33.5	39.8	39.2	34.1	36.6
Non-Special Needs	66.0	71.9	68.7	67.3	68.2



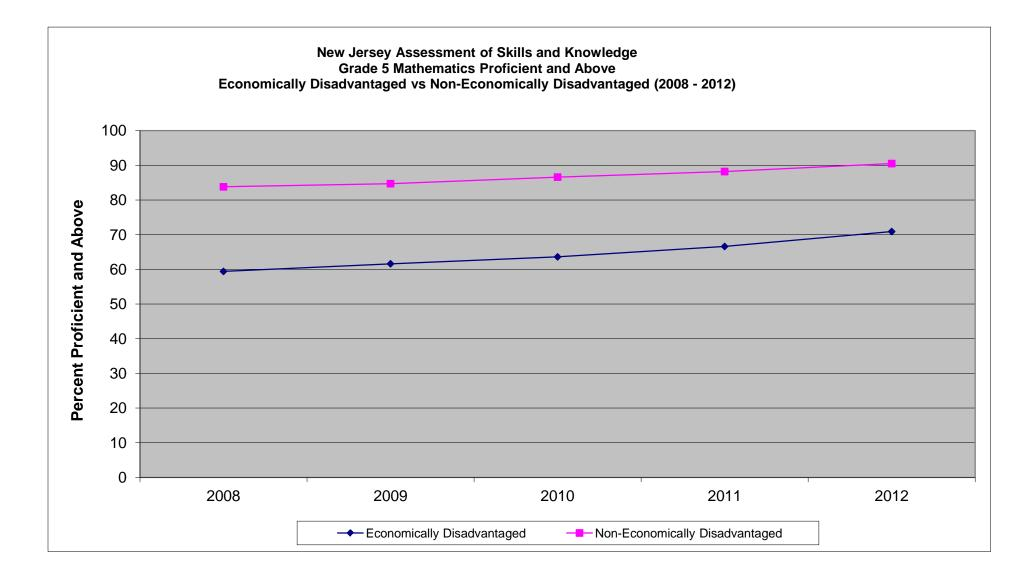
New Jersey Assessment of Skills and Knowledge Grade 5 Mathematics Proficient and Above Special Needs vs Non-Special Needs (2008 - 2012)

	2008	2009	2010	2011	2012
Special Needs	56.7	59.0	59.8	62.0	66.3
Non-Special Needs	81.1	81.7	83.2	85.0	87.3



New Jersey Assessment of Skills and Knowledge Grade 5 Language Arts Literacy Proficient and Above Economically Disadvantaged vs Non-Economically Disadvantaged (2008 - 2012)

	2008	2009	2010	2011	2012
Economically Disadvantaged	36.1	43.3	42.8	38.9	41.4
Non-Economically Disadvantaged	70.1	76.4	73.7	73.0	74.3



New Jersey Assessment of Skills and Knowledge Grade 5 Mathematics Proficient and Above Economically Disadvantaged vs Non-Economically Disadvantaged (2008 - 2012)

	2008	2009	2010	2011	2012
Economically Disadvantaged	59.4	61.6	63.6	66.6	70.9
Non-Economically Disadvantaged	83.8	84.7	86.6	88.2	90.5