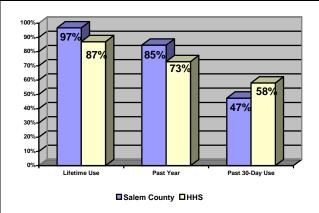
There were 279 Salem County residents who went through the IDRC Education and Evaluation program in 2004. The following tables and graphs give demographic information about these clients. Clients' reported alcohol and other drug use characteristics are also described. Information was gathered from a mandatory self-administered questionnaire given during the IDRC classes and the counselors' screening/evaluation scoring forms.

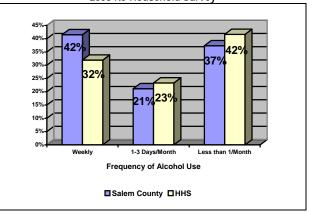
Salem County IDRC Client Demographics

Salem County IDRC Cheffit De	N	%
Gender		
Male	232	83.5
Female	46	16.6
Age		
<21 (16-20)	16	5.8
21-24	31	11.2
25-34	79	28.4
35-49	113	40.7
50 and Over	39	14.0
Race/Ethnicity		
White (non-Hispanic)	218	79.3
Black (non-Hispanic)	30	10.9
Hispanic	21	7.6
Other	6	2.2
Education		
Less than High School	44	16.4
High School Graduate	139	51.9
Some College	54	20.2
College Graduate or Higher	31	11.6
Marital Status		
Single	116	43.0
Married	70	25.9
Divorced/Separated/Other	84	31.1
Household Income		
Under \$24,999	88	32.2
\$25,000-34,999	36	13.2
\$35,000-49,999	54	19.8
Over \$50,000	9 5	34.8
Employment Status		
Full-Time	196	71.5
Part-Time	22	8.0
Unemployed/Other	56	20.4

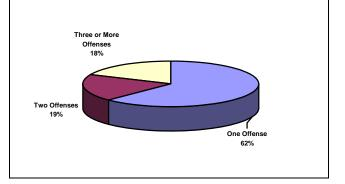
Alcohol Use by Salem County IDRC Clients Compared with 2004 NJ Household Survey



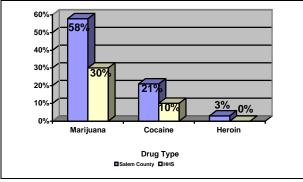
Frequency of Alcohol Use by Salem County Clients Compared with 2003 NJ Household Survey



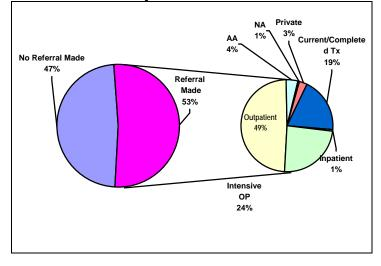
Number of Alcohol-Related Offenses on DMV Records of Salem County IDRC Clients



Lifetime Marijuana, Cocaine and Heroin Use by Salem County IDRC Clients Compared with 2003 NJ Household Survey



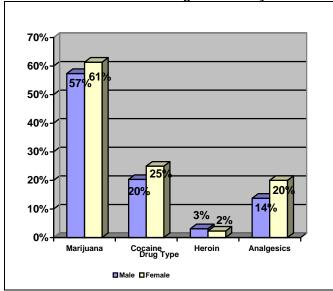
2004 Salem County Resident Referrals from IDRC



Clients' Treatment/Self-Help History by Screening Score and Referral Status

Treatment/Self-Help History	Ν	% Clients with Treatment History who Scored 9 or more*	% Clients with Treatment History who had Referral Made
AA in Lifetime	82	61.0	85.4
Currently in AA	34	61.8	97.1
NA Lifetime	38	76.3	92.1
Currently in NA	10	90.0	100.0
Treatment in Lifetime	76	61.8	92.1
Currently in Treatment	30	56.7	93.3

Salem County IDRC Clients' Lifetime Marijuana, Cocaine, Heroin & Analgesic Use, by Gender



* RIASI Screening Score (Research Institute on Addictions Self Inventory): A DUI offender screening instrument created for and used by the State of New York in its Stop DWI Programs. Included are 41 True/False questions and 8 multiple response questions, each worth 1 point each. The questions cover several factors of substance dependence: classic symptoms, family history, risk-taking behavior, psychological factors, interpersonal competence, health, and alcohol beliefs. II was considered a positive screen if the client scores a 9 or above.

Alcohol & Drug Abuse/Dependence by Demographics

Alconol & Drug	g Abuse/Dependence by Demographics			
	% Alcohol Abuse	% Alcohol Dependence	% Drug Abuse	% Drug Dependence
GENDER Male	57.3	14.7	11.6	3.0
Female	58.7	15.2	4.4	2.2
AGE <21	68.8	31.3	25.0	18.8
21-24	74.2	9.7	16.1	0.0
25-34	53.2	20.3	10.1	2.5
35-49	49.6	12.4	8.0	2.7
50 and Over	71.8	7.7	7.7	0.0
EDUCATION Less than high school	50.0	13.6	15.9	0.0
High school graduate	56.8	13.7	13.0	5.0
Some college	57.4	20.4	3.7	0.0
College graduate or higher	67.7	16.1	3.2	3.2
RACE/ETHNICITY White	59.2	15.1	9.2	2.3
Black	46.7	10.0	16.7	6.7
Hispanic	57.1	14.3	14.3	0.0
Other	66.7	16.7	16.7	0.0
EMPLOYMENT STATUS Employed Full-time	59.2	11.7	8.2	1.5
Employed part-time	50.0	18.2	27.3	4.6
Unemployed/other	53.6	23.2	12.5	5.4
INCOME Under \$10,000	76.0	8.0	24.0	0.0
\$10,000-24,999	44.4	15.9	4.8	1.6
\$25,000-34,999	47.2	19.4	19.4	5.6
\$35,000-49,999	64.8	7.4	9.3	0.0
\$50,000 +	62.1	16.8	7.4	4.2
OFFENSES 1 Lifetime Alcohol Offense on DMV Record	65.3	15.6	12.7	3.5
2 Lifetime Alcohol Offenses on DMV Record	49.1	9.4	7.6	0.0
3 or More Lifetime Alcohol Offenses on DMV Record	39.2	17.7	5.9	3.9

Salem County IDRC Clients' Self-Reported Illicit Drug Use

	Lifetime	Past Year	Past 30 days
Marijuana	57.8	13.5	2.6
Cocaine	21.0	4.4	0.4
Heroin	3.0	0.8	0.0
Analgesic	15.1	6.3	1.9
Hallucinogen	8.5	0.7	0.0
Club Drugs	3.3	0.7	0.0
Tranquilizer	3.3	0.4	0.0
Sedative	6.6	2.6	1.9
Stimulant	6.3	0.7	0.4
Inhalant	4.7	0.7	0.0
Methamphetamine	11.1	0.4	0.4
Anabolic Steroids	0.7	0.7	0.0