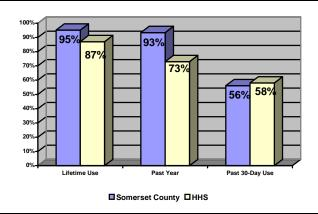
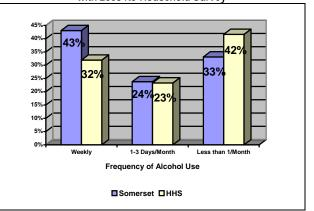
There were 627 Somerset County residents who went through the IDRC Education and Evaluation program in 2004. The following tables and graphs give demographic information about these clients. Clients' reported alcohol and other drug use characteristics are also described. Information was gathered from a mandatory self-administered questionnaire given during the IDRC classes and the counselors' screening/evaluation scoring forms.

Somerset County IDRC Chefit I	N	%	
Gender	IN	70	
Male	508	81.3	
Female	117	18.7	
	117	10.7	
Age (21 (14 20)	59	0.4	
<21 (16-20) 21-24		9.4 13.6	
25-34			
	167	26.7	
35-49	228	36.5	
50 and Over	86	13.8	
Race/Ethnicity	107	70 7	
White (non-Hispanic)	437	70.7	
Black (non-Hispanic)	38	6.2	
Hispanic	114	18.5	
Other	29	4.7	
Education			
Less than High School	61	10.1	
High School Graduate	204	33.7	
Some College	171	28.2	
College Graduate or Higher	170	28.1	
Marital Status			
Single	305	49.9	
Married	165	27.0	
Divorced/Separated/Other	141	23.1	
Household Income			
Under \$24,999	171	28.9	
\$25,000-34,999	68	11.5	
\$35,000-49,999	92	15.6	
Over \$50,000	260	44.0	
Employment Status			
Full-Time	424	69.6	
Part-Time	56	9.2	
Unemployed/Other	129	21.2	

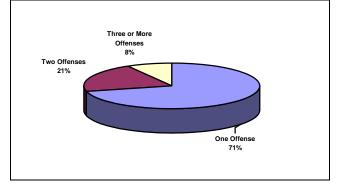
Alcohol Use by Somerset County IDRC Clients Compared with 2004 NJ Household Survey

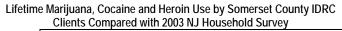


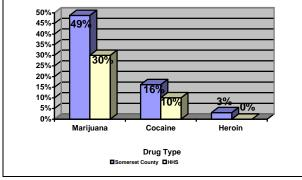
Frequency of Alcohol Use by Somerset County Clients Compared with 2003 NJ Household Survey



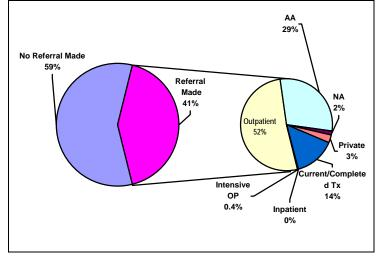
Number of Alcohol-Related Offenses on DMV Records of Somerset County IDRC Clients







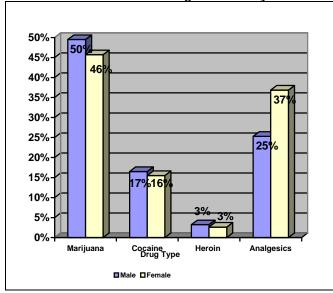
2004 Somerset County Resident Referrals from IDRC



Clients' Treatment/Self-Help History by Screening Score and Referral Status

Treatment/Self-Help History	Ν	% Clients with Treatment History who Scored 9 or more*	% Clients with Treatment History who had Referral Made
AA in Lifetime	167	63.5	73.7
Currently in AA	74	70.3	85.1
NA Lifetime	55	83.6	69.1
Currently in NA	22	77.3	63.6
Treatment in Lifetime	123	66.7	76.4
Currently in Treatment	51	56.9	76.5

Somerset County IDRC Clients' Lifetime Marijuana, Cocaine, Heroin & Analgesic Use, by Gender



* RIASI Screening Score (Research Institute on Addictions Self Inventory): A DUI offender screening instrument created for and used by the State of New York in its Stop DWI Programs. Included are 41 True/False questions and 8 multiple response questions, each worth 1 point each. The questions cover several factors of substance dependence: classic symptoms, family history, risk-taking behavior, psychological factors, interpersonal competence, health, and alcohol beliefs. It was considered a positive screen if the client scores a 9 or above.

Alcohol & Drug Abuse/Dependence by Demographics

Alconol & Drug	g Abuse/Dependence by Demographics			
	% Alcohol Abuse	% Alcohol Dependence	% Drug Abuse	% Drug Dependence
GENDER Male	65.0	17.5	8.9	3.0
Female	83.8	7.7	7.7	1.7
AGE <21	76.3	17.0	25.4	3.4
21-24	75.3	14.1	7.1	3.5
25-34	70.1	13.8	8.4	3.0
35-49	65.8	15.4	4.8	3.1
50 and Over	60.5	20.9	9.3	0.0
EDUCATION Less than high school	47.5	21.3	8.2	0.0
High school graduate	71.6	12.8	11.3	4.4
Some college	71.4	15.2	9.9	3.5
College graduate or higher	71.8	18.2	3.5	1.2
RACE/ETHNICITY White	70.3	15.8	9.2	2.8
Black	65.8	26.3	15.8	10.5
Hispanic	62.3	14.9	7.0	0.9
Other	72.4	6.9	0.0	0.0
EMPLOYMENT STATUS Employed Full-time	71.5	13.4	7.3	1.9
Employed part-time	66.1	16.1	19.6	5.4
Unemployed/other	62.8	24.0	9.3	4.7
INCOME Under \$10,000	56.2	28.8	9.6	8.2
\$10,000-24,999	64.3	12.2	10.2	1.0
\$25,000-34,999	69.1	11.8	10.3	0.0
\$35,000-49,999	66.3	16.3	10.9	5.4
\$50,000 +	76.5	14.2	6.9	1.9
OFFENSES 1 Lifetime Alcohol Offense on DMV Record	72.4	14.2	8.1	2.5
2 Lifetime Alcohol Offenses on DMV Record	63.1	16.2	8.5	3.1
3 or More Lifetime Alcohol Offenses on DMV Record	46.2	28.9	13.5	3.9

Somerset County IDRC Clients' Self-Reported Illicit Drug Use

	Lifetime	Past Year	Past 30 days
Marijuana	48.8	22.3	3.6
Cocaine	16.3	7.3	0.9
Heroin	3.1	2.7	0.5
Analgesic	27.4	29.3	11.3
Hallucinogen	7.0	2.5	0.0
Club Drugs	5.4	2.2	0.5
Tranquilizer	8.4	11.0	3.9
Sedative	12.6	14.0	4.5
Stimulant	4.7	5.1	1.0
Inhalant	3.3	2.5	1.0
Methamphetamine	4.3	1.0	0.0
Anabolic Steroids	1.1	2.0	2.0