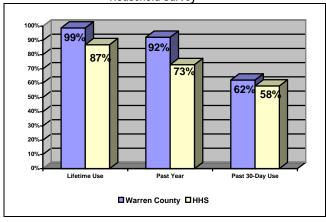
There were 323 Warren County residents who went through the IDRC Education and Evaluation program in 2004. The following tables and graphs give demographic information about these clients. Clients' reported alcohol and other drug use characteristics are also described. Information was gathered from a mandatory self-administered questionnaire given during the IDRC classes and the counselors' screening/evaluation scoring forms.

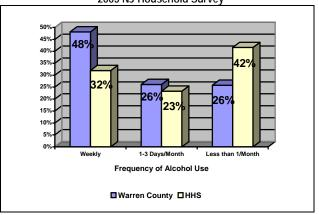
Warren County IDRC Client Demographics

warren County IDRC Client D		
	N	%
Gender		
Male	259	80.2
Female	64	19.8
Age		
<21 (16-20)	29	9.0
21-24	57	17.7
25-34	78	24.2
35-49	130	40.3
50 and Over	29	9.0
Race/Ethnicity		
White (non-Hispanic)	274	86.2
Black (non-Hispanic)	7	2.2
Hispanic	30	9.4
Other	7	2.2
Education		
Less than High School	51	15.9
High School Graduate	155	48.3
Some College	73	22.7
College Graduate or Higher	42	13.1
Marital Status		
Single	156	49.4
Married	84	26.6
Divorced/Separated/Other	76	24.1
Household Income		
Under \$24,999	100	32.0
\$25,000-34,999	42	13.4
\$35,000-49,999	62	19.8
Over \$50,000	109	34.8
Employment Status		
Full-Time	231	73.1
Part-Time	26	8.2
Unemployed/Other	59	18.7

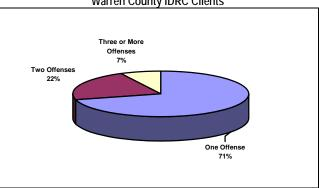
Alcohol Use by Warren County IDRC Clients Compared with 2004 NJ Household Survey



Frequency of Alcohol Use by Warren County Clients Compared with 2003 NJ Household Survey

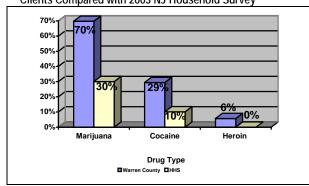


Number of Alcohol-Related Offenses on DMV Records of Warren County IDRC Clients

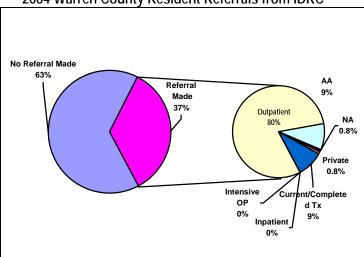


Lifetime Marijuana, Cocaine and Heroin Use by Warren County IDRC

Clients Compared with 2003 NJ Household Survey



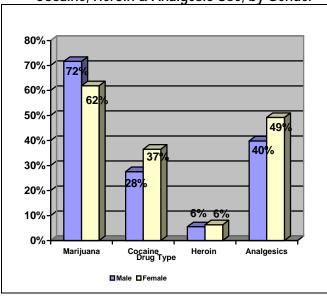
2004 Warren County Resident Referrals from IDRC



Clients' Treatment/Self-Help History by Screening Score and Referral Status

Treatment/Self-Help History	N	% Clients with Treatment History who Scored 9 or more*	% Clients with Treatment History who had Referral Made
AA in Lifetime	94	69.2	60.6
Currently in AA	35	74.3	74.3
NA Lifetime	35	85.7	62.9
Currently in NA	13	92.3	46.2
Treatment in Lifetime	57	82.5	57.9
Currently in Treatment	17	82.4	64.7

Warren County IDRC Clients' Lifetime Marijuana, Cocaine, Heroin & Analgesic Use, by Gender



^{*} RIASI Screening Score (Research Institute on Addictions Self Inventory): A DUI offender screening instrument created for and used by the State of New York in its Stop DWI Programs. Included are 41 True/False questions and 8 multiple response questions, each worth 1 point each. The questions cover several factors of substance dependence: classic symptoms, family history, risk-taking behavior, psychological factors, interpersonal competence, health, and alcohol beliefs. It was considered a positive screen if the client scores a 9 or above.

Alcohol & Drug Abuse/Dependence by Demographics

	% Alcohol Abuse	% Alcohol Dependence	% Drug Abuse	% Drug Dependence
GENDER Male	60.2	22.8	12.4	4.3
Female	62.5	20.3	20.3	3.1
AGE <21	72.4	20.7	24.1	6.9
21-24	63.2	17.5	19.3	3.5
25-34	57.7	28.2	16.7	9.0
35-49	60.0	19.2	10.0	1.5
50 and Over	55.2	31.0	3.5	0.0
EDUCATION Less than high school	64.7	15.7	15.7	5.9
High school graduate	57.4	21.9	16.8	2.6
Some college	65.8	20.6	13.7	4.1
College graduate or higher	57.1	35.7	2.4	7.1
RACE/ETHNICITY White	60.6	22.6	13.5	3.3
Black	28.6	28.6	14.3	0.0
Hispanic	70.0	16.7	16.7	13.3
Other	71.4	14.3	0.0	0.0
EMPLOYMENT STATUS Employed Full-time	63.6	21.7	13.0	5.2
Employed part-time	53.9	26.9	19.2	0.0
Unemployed/other	54.2	22.0	13.6	1.7
INCOME Under \$10,000	53.3	20.0	16.7	10.0
\$10,000-24,999	64.3	14.3	17.1	2.9
\$25,000-34,999	69.1	19.1	23.8	4.8
\$35,000-49,999	58.1	29.0	9.7	4.8
\$50,000 +	61.5	23.9	9.2	1.8
OFFENSES 1 Lifetime Alcohol Offense on DMV Record	59.2	23.3	14.9	4.0
2 Lifetime Alcohol Offenses on DMV Record	64.3	18.6	8.6	5.7
3 or More Lifetime Alcohol Offenses on DMV Record	62.5	25.0	20.8	0.0

Warren County IDRC Clients' Self-Reported Illicit Drug Use

	Lifetime	Past Year	Past 30 days
Marijuana	69.7	21.5	4.6
Cocaine	29.3	2.0	0.0
Heroin	5.7	1.7	0.4
Analgesic	41.7	19.9	4.7
Hallucinogen	14.9	0.4	0.0
Club Drugs	10.3	1.2	0.4
Tranquilizer	12.0	4.1	1.6
Sedative	19.6	7.8	2.9
Stimulant	12.1	2.9	1.2
Inhalant	7.6	0.8	0.4
Methamphetamine	8.9	0.4	0.0
Anabolic Steroids	1.6	0.4	0.0