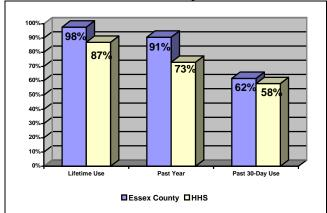
2006 ESSEX COUNTY INTOXICATED DRIVING RESOURCE CENTER STATISTICAL QUICK SHEET

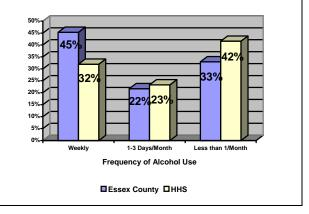
There were 776 Essex County residents who went through the IDRC Education and Evaluation program in 2006. The following tables and graphs give demographic information about these clients. Clients' reported alcohol and other drug use characteristics are also described. Information was gathered from a mandatory self-administered questionnaire given during the IDRC classes and the counselors' screening/evaluation scoring forms.

Essex County IDRC Client Demographics			
	N	%	
Gender			
Male	658	84.8	
Female	118	15.2	
Age			
<21 (16-20)	48	6.2	
21-24	109	14.1	
25-34	216	27.8	
35-49	279	36.0	
50 and Over	124	16.0	
Race/Ethnicity			
White (non-Hispanic)	348	49.7	
Black (non-Hispanic)	140	20.0	
Hispanic	183	26.1	
Other	29	4.1	
Education			
Less than High School	112	16.1	
High School Graduate	252	36.1	
Some College	167	23.9	
College Graduate or Higher	167	23.9	
Marital Status			
Single	350	50.2	
Married	186	26.7	
Divorced/Separated/Other	161	23.1	
Household Income			
Under \$25,000	239	34.3	
\$25,000-34,999	78	11.2	
\$35,000-49,999	102	14.6	
Over \$50,000	278	39.9	
Employment Status			
Full-Time	495	70.1	
Part-Time	58	8.2	
Unemployed/Other	153	21.7	

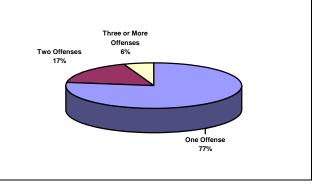
Alcohol Use by Essex County IDRC Clients Compared with 2003 NJ Household Survey



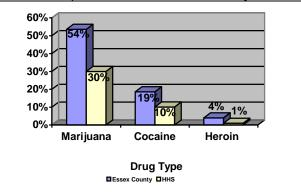
Frequency of Alcohol Use by Essex County Clients Compared with 2003 NJ Household Survey

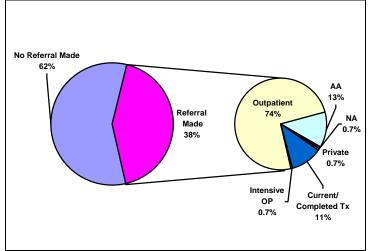


Number of Alcohol-Related Offenses on DMV Records of Essex County IDRC Clients



Lifetime Marijuana, Cocaine and Heroin Use by Essex County IDRC Clients Compared with 2003 NJ Household Survey



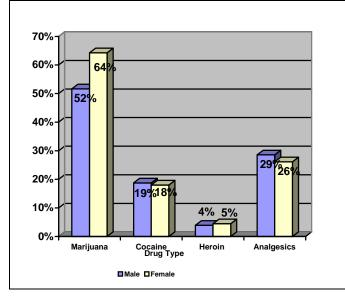


# 2006 Essex County Resident Referrals from IDRC

## Clients' Treatment/Self-Help History by Screening Score and Referral Status

Treatment/Self-Help History	Ν	% Clients with Treatment History who Scored 9 or more*	% Clients with Treatment History who had Referral Made
AA in Lifetime	157	73.9	76.4
Currently in AA	65	86.2	84.6
NA Lifetime	71	78.9	77.5
Currently in NA	22	90.9	86.4
Treatment in Lifetime	91	79.1	84.6
Currently in Treatment	28	75.0	64.3

## Essex County IDRC Clients' Lifetime Marijuana, Cocaine, Heroin & Analgesic Use, by Gender



\* RIASI Screening Score (Research Institute on Addictions Self Inventory): A DUI offender screening instrument created for and used by the State of New York in its Stop DWI Programs. Included are 41 TrueFalse questions and 8 multiple response questions, each worth 1 point each. The questions cover several factors of substance dependence: classic symptoms, family history, risk-taking behavior, psychological factors, interpersonal competence, health, and alcohol beliefs. It was considered a positive screen if the client scores a 9 or above.

#### Alcohol & Drug Abuse/Dependence by Demographics

AICONOL & DIUY	Ig Abuse/Dependence by Demographics   % Alcohol % Alcohol % Drug % Drug			
	Abuse	Dependence	Abuse	Dependence
GENDER Male	57.6	17.0	12.5	3.5
Female	62.7	21.2	9.3	1.7
<b>AGE</b> <21	56.3	12.5	22.9	6.3
21-24	70.6	13.8	21.1	2.8
25-34	53.7	23.2	10.7	4.6
35-49	56.3	16.5	9.0	2.5
50 and Over	61.3	16.1	8.9	1.6
EDUCATION Less than high school	60.7	17.9	14.3	3.6
High school graduate	59.9	18.7	13.9	3.2
Some college	62.9	19.8	15.0	4.8
College graduate or higher	67.1	19.2	8.4	1.8
RACE/ETHNICITY White	62.1	22.7	12.1	5.2
Black	65.0	15.0	17.9	2.1
Hispanic	62.4	16.9	11.5	1.6
Other	59.6	10.3	6.9	3.5
EMPLOYMENT STATUS Employed Full-time	62.4	18.6	10.7	3.0
Employed part-time	60.3	24.1	22.4	5.2
Unemployed/other	62.8	19.0	14.4	4.6
INCOME Under \$10,000	59.7	22.4	20.9	9.0
\$10,000-24,999	59.3	19.8	11.1	3.5
\$25,000-34,999	56.4	21.8	12.8	0.0
\$35,000-49,999	61.8	17.7	15.7	3.9
\$50,000 +	65.8	18.0	10.4	3.2
OFFENSES 1 Lifetime Alcohol Offense on DMV Record	59.2	15.4	13.0	2.8
2 Lifetime Alcohol Offenses on DMV Record	61.4	21.2	9.1	3.8
3 or More Lifetime Alcohol Offenses on DMV Record	40.9	36.4	6.8	4.6

#### Essex County IDRC Clients' Self-Reported Illicit Drug Use

	Lifetime	Past Year	Past 30 days
Marijuana	53.6	15.6	5.2
Cocaine	18.6	4.6	1.3
Heroin	4.0	0.9	0.4
Analgesic	28.2	18.2	8.3
Hallucinogen	8.5	0.9	0.0
Club Drugs	6.7	2.1	0.2
Tranquilizer	6.7	2.7	1.3
Sedative	12.2	7.3	4.0
Stimulant	3.2	0.5	0.2
Inhalant	3.3	1.1	0.7
Methamphetamine	2.5	0.4	0.0
Anabolic Steroids	2.5	1.3	0.4