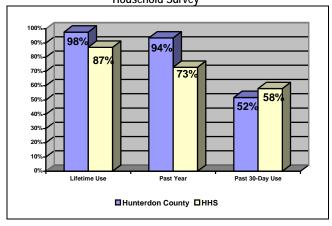
There were 347 Hunterdon County residents who went through the IDRC Education and Evaluation program in 2006. The following tables and graphs give demographic information about these clients. Clients' reported alcohol and other drug use characteristics are also described. Information was gathered from a mandatory self-administered questionnaire given during the IDRC classes and the counselors' screening/evaluation scoring forms.

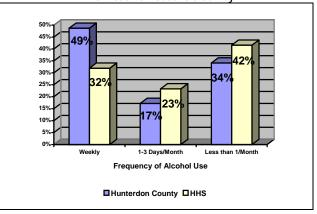
Hunterdon County IDRC Client Demographics

Hunterdon County IDRC Client Demographics			
	N	%	
Gender			
Male	263	75.8	
Female	84	24.2	
Age			
<21 (16-20)	42	12.1	
21-24	60	17.3	
25-34	76	21.9	
35-49	115	33.1	
50 and Over	54	15.6	
Race/Ethnicity			
White (non-Hispanic)	293	85.7	
Black (non-Hispanic)	3	0.9	
Hispanic	39	11.4	
Other	7	2.1	
Education			
Less than High School	34	10.2	
High School Graduate	129	38.7	
Some College	91	27.3	
College Graduate or Higher	79	23.7	
Marital Status			
Single	162	48.4	
Married	97	29.0	
Divorced/Separated/Other	76	22.7	
Household Income			
Under \$25,000	102	30.2	
\$25,000-34,999	43	12.7	
\$35,000-49,999	46	13.6	
Over \$50,000	147	43.5	
Employment Status			
Full-Time	242	70.8	
Part-Time	34	9.9	
Unemployed/Other	66	19.3	

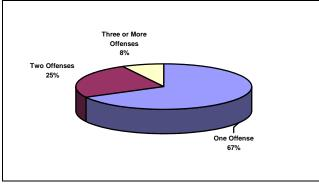
Alcohol Use by Hunterdon County IDRC Clients Compared with 2003 NJ Household Survey



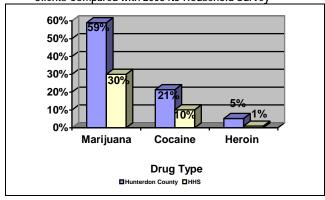
Frequency of Alcohol Use by Hunterdon County Clients Compared with 2003 NJ Household Survey



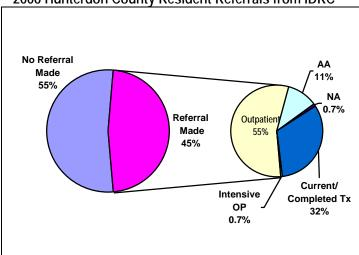
Number of Alcohol-Related Offenses on DMV Records of Hunterdon County IDRC Clients



Lifetime Marijuana, Cocaine and Heroin Use by Hunterdon County IDRC Clients Compared with 2003 NJ Household Survey



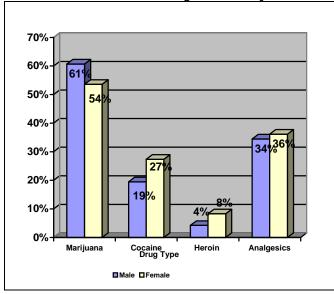
2006 Hunterdon County Resident Referrals from IDRC



Clients' Treatment/Self-Help History by Screening Score and Referral Status

Treatment/Self-Help History	N	% Clients with Treatment History who Scored 9 or more*	% Clients with Treatment History who had Referral Made
AA in Lifetime	119	71.4	79.0
Currently in AA	57	77.2	87.7
NA Lifetime	36	91.7	88.9
Currently in NA	14	92.9	92.9
Treatment in Lifetime	85	72.9	90.6
Currently in Treatment	41	75.6	78.1

Hunterdon County IDRC Clients' Lifetime Marijuana, Cocaine, Heroin & Analgesic Use, by Gender



^{*} RIASI Screening Score (Research Institute on Addictions Self Inventory): A DUI offender screening instrument created for and used by the State of New York in its Stop DWI Programs. Included are 41 True/False questions and 8 multiple response questions, each worth 1 point each. The questions cover several factors of substance dependence: classic symptoms, family history, risk-taking behavior, psychological factors, interpersonal competence, health, and alcohol beliefs. It was considered a positive screen if the client scores a 9 or above.

Alcohol & Drug Abuse/Dependence by Demographics

Alconol & Drug	g Abuse/Dependence by Demographics			
	% Alcohol Abuse	% Alcohol Dependence	% Drug Abuse	% Drug Dependence
GENDER Male	62.4	21.3	8.0	5.7
Female	61.9	31.0	10.7	6.0
AGE <21	66.7	28.6	16.7	7.1
21-24	63.3	31.7	8.3	11.7
25-34	56.6	22.4	9.2	4.0
35-49	59.1	18.3	7.0	3.5
50 and Over	72.2	24.1	5.6	5.6
EDUCATION Less than high school	52.9	32.4	8.8	8.8
High school graduate	66.7	19.4	10.1	3.9
Some college	53.9	30.8	7.7	12.1
College graduate or higher	69.6	20.3	7.6	1.3
RACE/ETHNICITY White	64.9	22.2	8.2	6.5
Black	33.3	0.0	33.3	0.0
Hispanic	46.2	33.3	10.3	2.6
Other	71.4	28.6	14.3	0.0
EMPLOYMENT STATUS Employed Full-time	67.4	18.6	6.2	5.4
Employed part-time	55.9	29.4	2.9	2.9
Unemployed/other	50.0	36.4	21.2	9.1
INCOME Under \$10,000	55.3	29.0	13.2	13.2
\$10,000-24,999	59.4	29.7	12.5	6.3
\$25,000-34,999	44.2	27.9	7.0	11.6
\$35,000-49,999	71.7	15.2	8.7	2.2
\$50,000 +	68.7	19.7	6.1	3.4
OFFENSES 1 Lifetime Alcohol Offense on DMV Record	67.0	24.0	10.3	6.9
2 Lifetime Alcohol Offenses on DMV Record	62.8	22.1	4.7	4.7
3 or More Lifetime Alcohol Offenses on DMV Record	22.2	22.2	7.4	0.0

Hunterdon County IDRC Clients' Self-Reported Illicit Drug Use

	Lifetime	Past Year	Past 30 days
Marijuana	59.0	18.0	4.4
Cocaine	21.4	8.0	1.1
Heroin	5.2	2.2	0.0
Analgesic	34.9	22.2	9.2
Hallucinogen	11.3	2.2	0.0
Club Drugs	9.3	3.9	1.1
Tranquilizer	10.8	6.5	2.2
Sedative	14.0	8.3	3.7
Stimulant	8.1	4.0	2.2
Inhalant	5.5	2.6	1.1
Methamphetamine	5.0	1.1	0.0
Anabolic Steroids	1.2	0.7	0.0