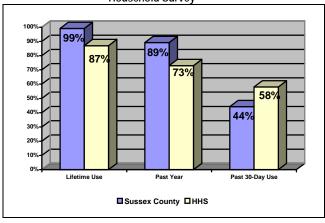
There were 533 Sussex County residents who went through the IDRC Education and Evaluation program in 2006. The following tables and graphs give demographic information about these clients. Clients' reported alcohol and other drug use characteristics are also described. Information was gathered from a mandatory self-administered questionnaire given during the IDRC classes and the counselors' screening/evaluation scoring forms.

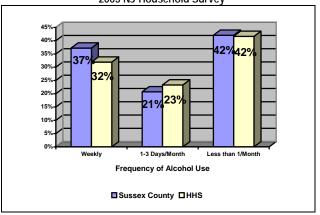
Sussex County IDRC Client Demographics

Sussex County IDRC Client D		
	N	%
Gender		
Male	417	78.2
Female	116	21.8
Age		
<21 (16-20)	65	12.2
21-24	89	16.7
25-34	114	21.4
35-49	196	36.8
50 and Over	69	13.0
Race/Ethnicity		
White (non-Hispanic)	465	88.7
Black (non-Hispanic)	11	2.1
Hispanic	36	6.9
Other	12	2.3
Education		
Less than High School	56	11.1
High School Graduate	242	47.7
Some College	110	21.7
College Graduate or Higher	99	19.5
Marital Status		
Single	256	48.9
Married	150	28.6
Divorced/Separated/Other	118	22.5
Household Income		
Under \$24,999	143	27.9
\$25,000-34,999	55	10.7
\$35,000-49,999	75	14.7
Over \$50,000	239	46.7
Employment Status		
Full-Time	333	64.2
Part-Time	62	12.0
Unemployed/Other	124	23.9

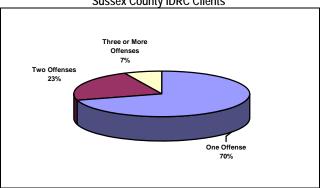
Alcohol Use by Sussex County IDRC Clients Compared with 2003 NJ Household Survey



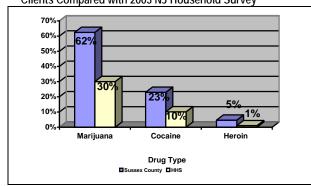
Frequency of Alcohol Use by Sussex County Clients Compared with 2003 NJ Household Survey



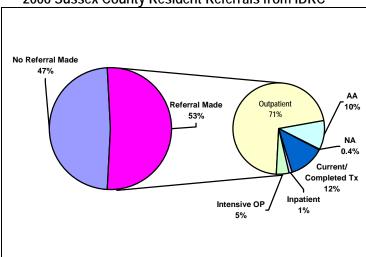
Number of Alcohol-Related Offenses on DMV Records of Sussex County IDRC Clients



Lifetime Marijuana, Cocaine and Heroin Use by Sussex County IDRC Clients Compared with 2003 NJ Household Survey



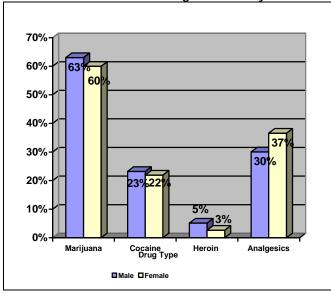
2006 Sussex County Resident Referrals from IDRC



Clients' Treatment/Self-Help History by Screening Score and Referral Status

Treatment/Self-Help History	N	% Clients with Treatment History who Scored 9 or more*	% Clients with Treatment History who had Referral Made
AA in Lifetime	178	59.0	84.8
Currently in AA	81	58.0	85.2
NA Lifetime	74	66.2	83.8
Currently in NA	26	69.2	84.6
Treatment in Lifetime	119	65.6	86.6
Currently in Treatment	37	75.7	81.1

Sussex County IDRC Clients' Lifetime Marijuana, Cocaine, Heroin & Analgesic Use, by Gender



^{*} RIASI Screening Score (Research Institute on Addictions Self Inventory): A DUI offender screening instrument created for and used by the State of New York in its Stop DWI Programs. Included are 41 True/False questions and 8 multiple response questions, each worth 1 point each. The questions cover several factors of substance dependence: classic symptoms, family history, risk-taking behavior, psychological factors, interpersonal competence, health, and alcohol beliefs. It was considered a positive screen if the client scores a 9 or above.

Alcohol & Drug Abuse/Dependence by Demographics

	% Alcohol Abuse	% Alcohol Dependence	% Drug Abuse	% Drug Dependence
GENDER Male	66.0	15.6	11.5	2.4
Female	68.1	16.4	6.9	6.9
AGE <21	76.9	15.4	20.0	7.7
21-24	70.8	18.0	14.6	4.5
25-34	66.7	15.8	7.0	2.6
35-49	60.2	14.3	8.7	3.1
50 and Over	68.1	17.4	7.3	0.0
EDUCATION Less than high school	64.3	19.6	21.4	3.6
High school graduate	66.5	14.1	11.6	5.8
Some college	70.9	11.8	6.4	1.8
College graduate or higher	67.7	22.2	5.1	0.0
RACE/ETHNICITY White	66.9	16.3	10.5	3.0
Black	81.8	9.1	9.1	9.1
Hispanic	72.2	8.3	8.3	2.8
Other	33.3	33.3	8.3	16.7
EMPLOYMENT STATUS Employed Full-time	68.2	14.1	9.0	2.4
Employed part-time	69.4	14.5	11.3	3.2
Unemployed/other	64.5	21.8	14.5	5.7
INCOME Under \$10,000	59.4	18.8	15.6	10.9
\$10,000-24,999	64.6	15.2	15.2	1.3
\$25,000-34,999	67.3	16.4	12.7	3.6
\$35,000-49,999	72.0	12.0	13.3	2.7
\$50,000 +	69.5	15.9	6.3	2.1
OFFENSES 1 Lifetime Alcohol Offense on DMV Record	72.9	12.2	11.7	3.5
2 Lifetime Alcohol Offenses on DMV Record	54.6	22.7	10.9	1.7
3 or More Lifetime Alcohol Offenses on DMV Record	41.7	30.6	0.0	2.8

Sussex County IDRC Clients' Self-Reported Illicit Drug Use

	Lifetime	Past Year	Past 30 days
Marijuana	62.4	16.2	1.8
Cocaine	22.9	4.4	0.0
Heroin	4.6	1.7	0.0
Analgesic	31.5	17.7	7.3
Hallucinogen	11.3	1.7	0.0
Club Drugs	6.3	0.9	0.0
Tranquilizer	7.9	3.6	1.2
Sedative	14.5	8.6	3.1
Stimulant	5.4	0.7	0.5
Inhalant	3.8	1.0	0.0
Methamphetamine	4.1	0.5	0.0
Anabolic Steroids	1.3	0.7	0.5