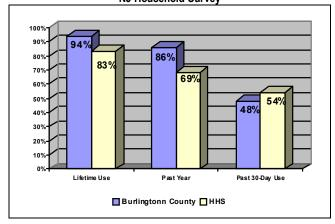
Data were collected on 1541 clients in 2010 who went through the Burlington County Intoxicated Driver Resource Center program or were monitored by the Burlington County IDRC. The following tables and graphs give demographic information about these clients. Clients' reported alcohol and other drug use characteristics are also described. Information was gathered from a mandatory self-administered questionnaire given during the IDRC classes and the counselors' screening/evaluation scoring forms.

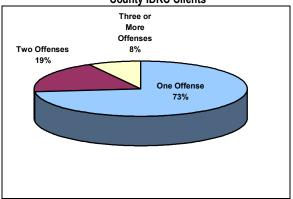
Burlington County IDRC Client Demographics

Burnington County IDAC Chefit	N	%
Gender	14	/0
Male	1119	72.6
Female	422	27.4
Age	422	21.4
<21 (16-20)	110	7 7
21-24	232	7.7 16.2
25-34	426	29.7
35-49	444	31.0
50 and Over	222	15.5
Race/Ethnicity	1000	=0.4
White (non-Hispanic)	1002	72.1
Black (non-Hispanic)	239	17.2
Hispanic	114	8.2
Other	35	2.5
Education		
Less than High School	79	5.7
High School Graduate	458	33.0
Some College	508	36.6
College Graduate or Higher	344	24.8
Marital Status		
Single	802	56.8
Married	181	12.8
Divorced/Separated/Other	428	30.3
Household Income		
Under \$25,000	293	21.4
\$25,000-34,999	155	11.3
\$35,000-49,999	221	16.2
Over \$50,000	699	51.1
Employment Status		
Full-Time	761	55.7
Part-Time	122	8.9
Unemployed/Other	483	35.4
Unemployed/Other	483	35.4

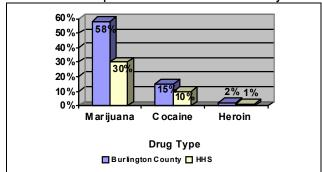
Alcohol Use by Burlington County IDRC Clients Compared with 2009 NJ Household Survey



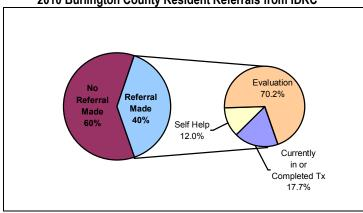
Number of Alcohol-Related Offenses on DMV Records of Burlington County IDRC Clients



Lifetime Marijuana, Cocaine and Heroin Use by Burlington County IDRC Clients Compared with 2009 NJ Household Survey



2010 Burlington County Resident Referrals from IDRC

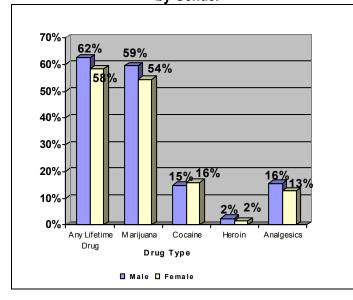


Clients' Treatment/Self-Help History by Screening Score and Referral Status

Treatment/Self-Help History	N	% Clients with Treatment or Self Help History who Scored 9 or more*	% Clients with Treatment or Self Help History who had Referral Made		
AA in Lifetime	340	57.7	85.9		
Currently in AA	146	54.1	94.5		
NA Lifetime	125	64.8	92.0		
Currently in NA	39	61.5	94.9		
Treatment in Lifetime	256	57.4	91.4		
Currently in Treatment	69	58.0	97.1		

^{*}Screening score cutoff

Burlington County IDRC Clients' Lifetime Drug Use including Marijuana, Cocaine, Heroin & Analgesic Use, by Gender



Burlington County IDRC Clients' Demographic Criteria by Referral, Lifetime Drug Use, Two or More Offenses, Tobacco Use and Screening Score Cutoff

Screening Score Cutoff					
	% Referral Made	% Lifetime Drug	% 2 or more Offenses	% Use Tobacco Products	% Screening Score Above Cutoff of 9
GENDER Male	42.8	62.5	29.9	50.4	36.6
Female	32.2	58.4	18.1	55.2	28.9
AGE <21	23.6	67.3	4.6	56.4	54.6
21-24	26.3	60.3	12.9	53.0	34.5
25-34	34.3	60.3	25.2	55.2	35.5
35-49	50.9	63.4	37.7	51.4	36.0
50 and Over	49.1	57.3	36.4	41.6	36.5
EDUCATION Less than high school	45.6	57.0	33.3	74.0	50.6
High school graduate	46.9	65.9	32.4	61.3	44.8
Some college	37.6	63.4	25.6	51.8	35.8
College graduate or higher	32.6	56.7	22.0	32.8	27.6
RACE/ETHNICITY White	41.0	64.1	27.5	54.1	38.6
Black	41.0	58.6	31.8	43.3	33.9
Hispanic	35.1	55.3	23.7	52.3	36.0
Other	28.6	54.3	17.1	38.2	31.4
EMPLOYMENT STATUS Employed Full-time	36.0	60.2	25.5	46.0	33.1
Employed part-time	39.3	69.7	24.4	55.7	42.6
Unemployed/other	47.4	61.0	31.9	58.2	43.5
INCOME Under \$25,000	52.6	65.2	33.1	67.7	46.4
\$25,000-34,999	43.2	65.6	30.7	56.5	37.4
\$35,000-49,999	38.0	60.2	25.9	53.9	40.3
\$50,000 +	34.2	61.1	24.3	42.8	33.2

Burlington County IDRC Clients' Self-Reported Illicit Drug Use

	% Lifetime	% Past Year	% Past 30 days
Marijuana	58.1	13.4	2.9
Cocaine	15.2	2.2	0.3
Heroin	2.2	0.9	0.1
Analgesic	14.8	5.8	2.3
Hallucinogen	9.6	0.7	0.1
Club Drugs	5.4	0.6	0.1
Tranquilizer	5.9	1.6	0.5
Sedative	9.6	4.3	1.9
Stimulant	4.0	0.7	0.2
Inhalant	3.7	0.4	0.0
Methamphetamine	4.9	0.4	0.1
Anabolic Steroids	0.7	0.2	0.1

2010 Burlington County IDRC Clients' City of Residence

Municipality	Number	Percent	Number Age 18-25	Percent
Barrington	1	0.1	1	0.3
Bayville	1	0.1	0	0
Bensalem	7	0.5	2	0.6
Beverly	17	1.1	3	0.9
Blackwood	1	0.1	0	0
Blue Anchor	1	0.1	0	0
Bordentown	55	3.6	14	4.2
Brick	1	0.1	0	0
Browns Mills	84	5.5	16	4.8
Burlington	129	8.4	21	6.2
Burlington City	2	0.1	0	0
Burlington Township	1	0.1	0	0
Canajoharie	1	0.1	0	0
Chatsworth	8	0.5	3	0.9
Cherry Hill	3	0.5	0	0
Chester	1	0.1	0	0
Chesterfield	7	0.5	2	0.6
Churchville	1	0.1	1	0.3
Cinnaminson	49	3.2	11	3.3
Cliffwood Beach	1	0.1	0	0
Coatesville	1	0.1	0	0
Collingdale	1	0.1	0	0
Collingswood	1	0.1	0	0
Columbus	17	1.1	6	1.8
Cookstown	5	0.3	1	0.3
Crosswicks	3	0.2	1	0.3
Croydon	1	0.1	0	0
Darby	1	0.1	1	0.3
Delanco	13	0.8	3	0.9
Delran	47	3.1	15	4.5
East Brunswick	1	0.1	0	0
Eastampton	17	1.1	9	2.7
Edgewater	2	0.1	1	0.3
Edgewater Park	17	1.1	2	0.6
Elizabeth	1	0.1	0	0
Evesham	1	0.1	0	0
Feasterville	2	0.1	0	0
Florence	21	1.4	3	0.9
Fort Dix	5	0.3	1	0.3
Glenside	1	0.1	0	0
Hainesport	20	1.3	2	0.6
Hamilton Square	1	0.1	1	0.3
Harleysville	1	0.1 0.1	0	0
Hatboro Hatfield	1		0	0
	1	0.1 0.1	0	0
High Point	1		0	0
Indian Mills Jobstown	1	0.1 0.1	0	0
		0.1	0	0
Juliustown Langhorne	3	0.1	0	0
	7	0.2	1	0.3
Levittown	43	2.8	11	3.3
Lumberton	1		0	0
Manchester Mansfield	1 1	0.1 0.1	0	0
IVIAIISII C IU	<u> </u>	U. I	U	U

Municipality	Number	Percent	Number	Percent
			Age 18-25	
Maple Shade	60	3.9	12	3.6
Marlton	124	8.0	24	7.1
McGuire AFB	11	0.7	9	2.7
Medford	73	4.7	25	7.4
Medford Lakes	11	0.7	5	1.5
Merion Station	1	0.1	1	0.3
Mickleton	1	0.1	0	0
Moorestown	48	3.1	12	3.6
Morristown	1	0.1	0	0
Morrisville	2	0.1	0	0
Mount Holly	47	3.0	16	4.7
Mount Laurel	119	7.7	32	9.5
New Gretna	2	0.1	0	0
New Haven	1	0.1	0	0
New Lisbon	1	0.1	0	0
Oaklyn	1	0.1	0	0
Palmyra	24	1.6	2	0.6
Pemberton	32	2.1	4	1.2
Philadelphia	1	0.1	0	0
Portland	1	0.1	0	0
Rancocas	1	0.1	0	0
Riverside	38	2.5	3	0.9
Riverton	8	0.5	2	0.6
Roebling	11	0.7	4	1.2
San Diego	1	0.1	0	0
Shamong	15	1.0	4	1.2
Southampton	40	2.6	9	2.7
Tabernacle	34	2.2	8	2.4
Vincentown	8	0.5	2	0.6
Voorhees	3	0.2	1	0.3
Warminster	1	0.1	0	0
Warrington	2	0.1	0	0
West Berlin	1	0.1	0	0
Westampton	32	2.1	14	4.5
Westwood	1	0.1	0	0
Willingboro	119	7.7	12	3.6
Wrightstown	17	1.1	2	0.6
Wynnewood	1	0.1	0	0
Yardville	1	0.1	1	0.3
	†			2.0
Total	1541		337	