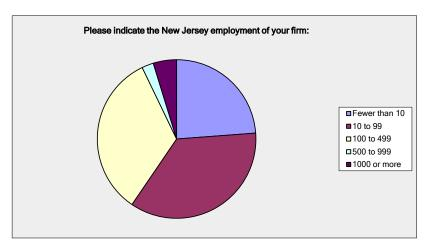
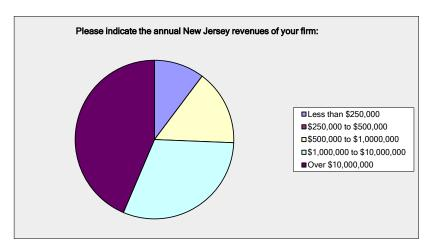
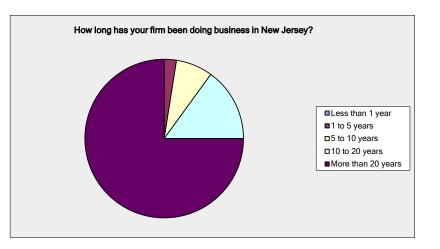
| Please indicate the New Jersey employment of your firm: | | |
|---|---------------------|-------------------|
| Answer Options | Response Percent | Response Count |
| Fewer than 10 | 23.81% | 10 |
| 10 to 99 | 35.71% | 15 |
| 100 to 499 | 33.33% | 14 |
| 500 to 999 | 2.38% | 1 |
| 1000 or more | 4.76% | 2 |
| | Answered | 42 |
| | Skipped | 0 |



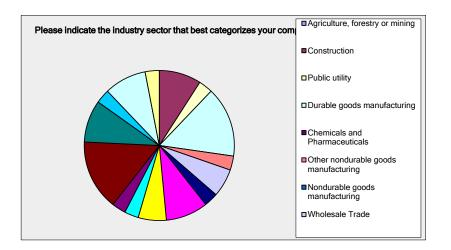
| Please indicate the annual New Jersey revenues of your firm: | | |
|--|---------------------|-------------------|
| Answer Options | Response Percent | Response Count |
| Less than \$250,000 | 10.26% | 4 |
| \$250,000 to \$500,000 | 0.00% | 0 |
| \$500,000 to \$1,0000,000 | 15.38% | 6 |
| \$1,000,000 to \$10,000,000 | 30.77% | 12 |
| Over \$10,000,000 | 43.59% | 17 |
| | Answered | 39 |
| | Skipped | 3 |



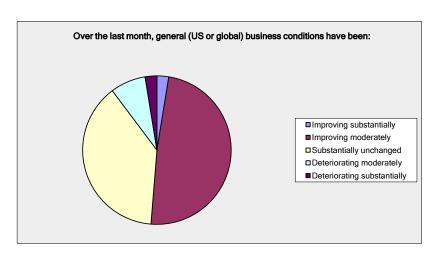
| How long has your firm been doing business in New Jersey? | | |
|---|---------------------|-------------------|
| Answer Options | Response Percent | Response Count |
| Less than 1 year | 0.00% | 0 |
| 1 to 5 years | 2.50% | 1 |
| 5 to 10 years | 7.50% | 3 |
| 10 to 20 years | 15.00% | 6 |
| More than 20 years | 75.00% | 30 |
| | Answered | 40 |
| | Skipped | 2 |



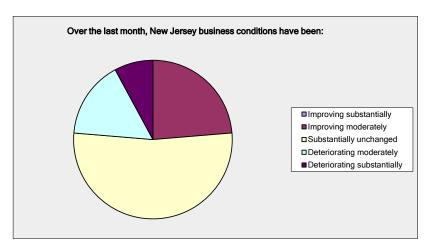
| Please indicate the industry sector that best categorizes your company: | | |
|---|---------------------|-------------------|
| Answer Options | Response Percent | Response Count |
| Agriculture, forestry or mining | 0.00% | 0 |
| Construction | 7.32% | 3 |
| Public utility | 2.44% | 1 |
| Durable goods manufacturing | 12.20% | 5 |
| Chemicals and Pharmaceuticals | 0.00% | 0 |
| Other nondurable goods manufacturing | 2.44% | 1 |
| Nondurable goods manufacturing | 0.00% | 0 |
| Wholesale Trade | 4.88% | 2 |
| Retail Trade | 2.44% | 1 |
| Transportation and warehousing | 7.32% | 3 |
| Information (including broadcasting and telecommur | 4.88% | 2 |
| Finance and Insurance | 2.44% | 1 |
| Real Estate | 2.44% | 1 |
| Professional, scientific and technical services | 12.20% | 5 |
| Consulting | 7.32% | 3 |
| Administrative and office services (including waste n | 0.00% | 0 |
| Education | 2.44% | 1 |
| Health Care and social services | 7.32% | 3 |
| Arts, entertainment and recreation | 0.00% | 0 |
| Accommodation and food services | 2.44% | 1 |
| Other | 19.51% | 8 |
| | Answered | 41 |
| | Skipped | 1 |
| | | |



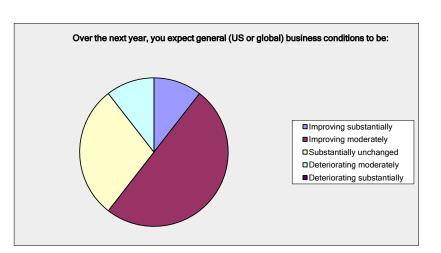
| Over the last month, general (US or global) business conditions have been: | | |
|--|---------------------|-------------------|
| Answer Options | Response Percent | Response Count |
| Improving substantially | 2.56% | 1 |
| Improving moderately | 48.72% | 19 |
| Substantially unchanged | 38.46% | 15 |
| Deteriorating moderately | 7.69% | 3 |
| Deteriorating substantially | 2.56% | 1 |
| | Answered | 39 |
| | Skipped | 3 |



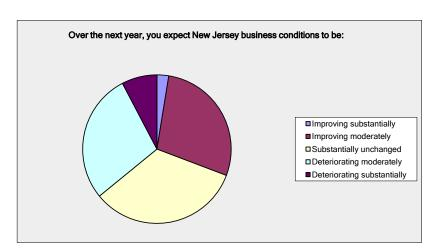
| Over the last month, New Jersey business conditions have been: | | |
|--|---------------------|-------------------|
| Answer Options | Response Percent | Response Count |
| Improving substantially | 0.00% | 0 |
| Improving moderately | 23.68% | 9 |
| Substantially unchanged | 52.63% | 20 |
| Deteriorating moderately | 15.79% | 6 |
| Deteriorating substantially | 7.89% | 3 |
| | Answered | 38 |
| | Skipped | 4 |



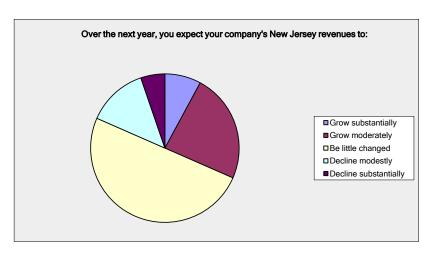
| Over the next year, you expect general (US or global) business conditions to be: | | |
|--|---------------------|-------------------|
| Answer Options | Response Percent | Response Count |
| Improving substantially | 10.53% | 4 |
| Improving moderately | 50.00% | 19 |
| Substantially unchanged | 28.95% | 11 |
| Deteriorating moderately | 10.53% | 4 |
| Deteriorating substantially | 0.00% | 0 |
| | Answered | 38 |
| | Skipped | 4 |



| Over the next year, you expect New Jersey business conditions to be: | | |
|--|---------------------|-------------------|
| Answer Options | Response Percent | Response Count |
| Improving substantially | 2.56% | 1 |
| Improving moderately | 28.21% | 11 |
| Substantially unchanged | 33.33% | 13 |
| Deteriorating moderately | 28.21% | 11 |
| Deteriorating substantially | 7.69% | 3 |
| | Answered | 39 |
| | Skipped | 3 |

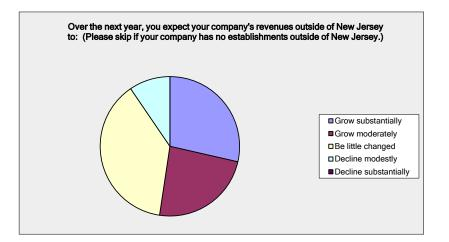


| Over the next year, you expect your company's New Jersey revenues to: | | |
|---|---------------------|-------------------|
| Answer Options | Response Percent | Response Count |
| Grow substantially | 7.89% | 3 |
| Grow moderately | 23.68% | 9 |
| Be little changed | 50.00% | 19 |
| Decline modestly | 13.16% | 5 |
| Decline substantially | 5.26% | 2 |
| | Answered | 38 |
| | Skipped | 4 |



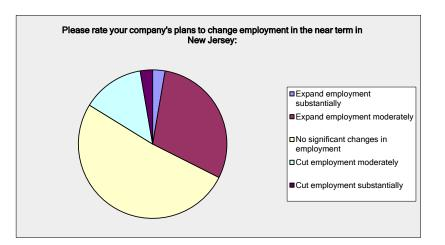
Over the next year, you expect your company's revenues outside of New Jersey to: (Please skip if your company has no establishments outside of New Jersey.)

| Answer Options | Response Percent | Response Count |
|-----------------------|---------------------|-------------------|
| Grow substantially | 28.57% | 6 |
| Grow moderately | 23.81% | 5 |
| Be little changed | 38.10% | 8 |
| Decline modestly | 9.52% | 2 |
| Decline substantially | 0.00% | 0 |
| | Answered | 21 |
| | Skipped | 21 |



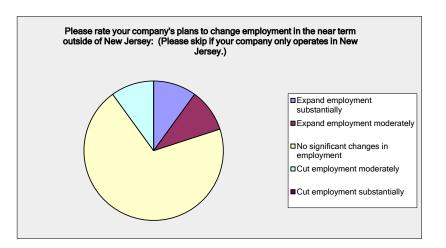
Please rate your company's plans to change employment in the near term in New Jersey:

| Answer Options | Response Percent | Response Count |
|--------------------------------------|---------------------|-------------------|
| Expand employment substantially | 2.70% | 1 |
| Expand employment moderately | 29.73% | 11 |
| No significant changes in employment | 51.35% | 19 |
| Cut employment moderately | 13.51% | 5 |
| Cut employment substantially | 2.70% | 1 |
| | Answered | 37 |
| | Skipped | 5 |

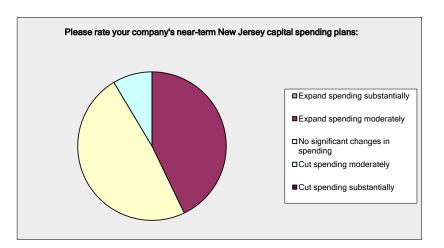


Please rate your company's plans to change employment in the near term outside of New Jersey: (Please skip if your company only operates in New Jersey.)

| Answer Options | Response Percent | Response Count |
|--------------------------------------|---------------------|-------------------|
| Expand employment substantially | 10.00% | 2 |
| Expand employment moderately | 10.00% | 2 |
| No significant changes in employment | 70.00% | 14 |
| Cut employment moderately | 10.00% | 2 |
| Cut employment substantially | 0.00% | 0 |
| | Answered | 20 |
| | Skipped | 22 |

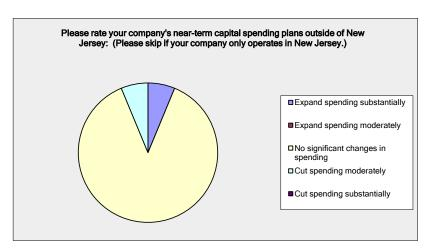


| Please rate your company's near-term New Jersey capital spending plans: | | |
|---|---------------------|-------------------|
| Answer Options | Response Percent | Response Count |
| Expand spending substantially | 0.00% | 0 |
| Expand spending moderately | 42.86% | 15 |
| No significant changes in spending | 48.57% | 17 |
| Cut spending moderately | 8.57% | 3 |
| Cut spending substantially | 0.00% | 0 |
| | Answered | 35 |
| | Skipped | 7 |



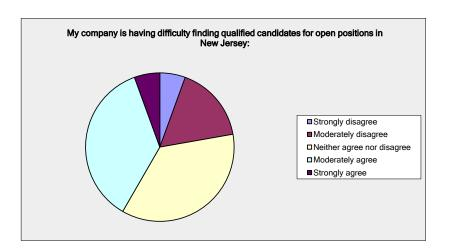
Please rate your company's near-term capital spending plans outside of New Jersey: (Please skip if your company only operates in New Jersey.)

| Answer Options | Response Percent | Response Count |
|------------------------------------|---------------------|-------------------|
| Expand spending substantially | 6.25% | 1 |
| Expand spending moderately | 0.00% | 0 |
| No significant changes in spending | 87.50% | 14 |
| Cut spending moderately | 6.25% | 1 |
| Cut spending substantially | 0.00% | 0 |
| | Answered | 16 |
| | Skipped | 26 |



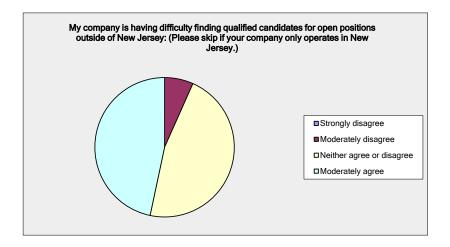
My company is having difficulty finding qualified candidates for open positions in New Jersey:

| Answer Options | Response Percent | Response Count |
|----------------------------|---------------------|-------------------|
| Strongly disagree | 5.56% | 2 |
| Moderately disagree | 16.67% | 6 |
| Neither agree nor disagree | 36.11% | 13 |
| Moderately agree | 36.11% | 13 |
| Strongly agree | 5.56% | 2 |
| | Answered | 36 |
| | Skipped | 6 |

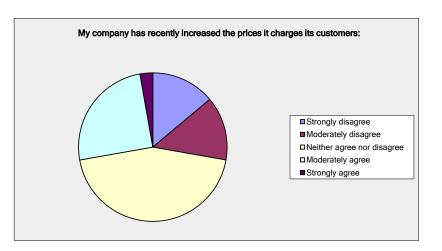


My company is having difficulty finding qualified candidates for open positions outside of New Jersey: (Please skip if your company only operates in New Jersey.)

| Answer Options | Response Percent | Response Count |
|---------------------------|---------------------|-------------------|
| Strongly disagree | 0.00% | 0 |
| Moderately disagree | 6.67% | 1 |
| Neither agree or disagree | 46.67% | 7 |
| Moderately agree | 46.67% | 7 |
| Strongly agree | 0.00% | 0 |
| | Answered | 15 |
| | Skipped | 27 |



| My company has recently increased the prices it charges its customers: | | |
|--|---------------------|-------------------|
| Answer Options | Response Percent | Response Count |
| Strongly disagree | 13.89% | 5 |
| Moderately disagree | 13.89% | 5 |
| Neither agree nor disagree | 44.44% | 16 |
| Moderately agree | 25.00% | 9 |
| Strongly agree | 2.78% | 1 |
| | Answered | 36 |
| | Skipped | 6 |



| My company has recently paid more for the products and services it uses: | | |
|--|---------------------|-------------------|
| Answer Options | Response Percent | Response Count |
| Strongly disagree | 0.00% | 0 |
| Moderately disagree | 2.86% | 1 |
| Neither agree nor disagree | 34.29% | 12 |
| Moderately agree | 48.57% | 17 |
| Strongly agree | 14.29% | 5 |
| | Answered | 35 |
| | Skipped | 7 |

